
MIDODRINE HYDROCHLORIDE TABLETS, USP

Warning: Because midodrine can cause marked elevation of supine blood pressure, it should be used in patients whose lives are considerably impaired despite standard clinical care. The indication for use of midodrine in the treatment of symptomatic orthostatic hypotension is based primarily on a change in a surrogate marker of effectiveness, an increase in systolic blood pressure measured one minute after standing, a surrogate marker considered likely to correspond to a clinical benefit. At present, however, clinical benefits of midodrine, principally improved ability to carry out activities of daily living, have not been verified.

DESCRIPTION

Name: Midodrine hydrochloride tablets, USP

Dosage Form: 2.5 mg, 5 mg and 10 mg tablets for oral administration **Active Ingredient:**Midodrine hydrochloride, USP 2.5 mg, 5 mg and 10 mg

Inactive Ingredients: Microcrystalline cellulose, crospovidone, hydroxypropyl cellulose, colloidal silicon dioxide and magnesium stearate.

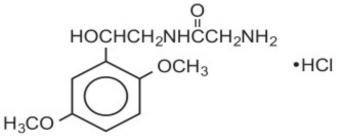
Pharmacological Classification: Vasopressor/Antihypotensive

Chemical Names (USAN: Midodrine Hydrochloride): (1) Acetamide, 2-amino-*N*-[2-(2,5-dimethoxyphenyl)-2-hydroxyethyl]-monohydrochloride, (±)-;

(2) (±)-2-amino-N-(ß-hydroxy-2,5-dimethoxyphenethyl)acetamide monohydrochloride

BAN, INN, JAN: Midodrine

Structural Formula:



Molecular Formula: C₁₂H₁₈N₂O₄HCl

Molecular Weight: 290.7

Organoleptic Properties: Odorless, white to off-white powder

Solubility: Soluble in water, sparingly soluble in methanol

pKa: 7.8 (0.3% aqueous solution)

pH: 3.5 to 5.5 (5% aqueous solution)

Melting Range: 200 to 203°C

CLINICAL PHARMACOLOGY

Mechanism of Action: Midodrine forms an active metabolite, desglymidodrine, that is an alpha₁-agonist, and exerts its actions via activation of the alpha-adrenergic receptors of the arteriolar and venous vasculature, producing an increase in vascular tone and elevation of blood pressure. Desglymidodrine does not stimulate cardiac beta-adrenergic receptors. Desglymidodrine diffuses poorly across the blood-brain barrier, and is therefore not associated with effects on the central nervous system.

Administration of midodrine results in a rise in standing, sitting, and supine systolic and diastolic blood pressure in patients with orthostatic hypotension of various etiologies. Standing systolic blood pressure is elevated by approximately 15 to 30 mmHg at 1 hour after a 10 mg dose of midodrine, with some effect persisting for 2 to 3 hours. Midodrine has no clinically significant effect on standing or supine pulse rates in patients with autonomic failure.

Pharmacokinetics: Midodrine is a prodrug, i.e., the therapeutic effect of orally administered midodrine is due to the major metabolite desglymidodrine, formed by deglycination of midodrine. After oral administration, midodrine is rapidly absorbed. The plasma levels of the prodrug peak after about half an hour, and decline with a half-life of approximately 25 minutes, while the metabolite reaches peak blood concentrations about 1 to 2 hours after a dose of midodrine (measured as desglymidodrine) is 93%. The bioavailability of midodrine is not affected by food. Approximately the same amount of desglymidodrine is formed after intravenous and oral administration of midodrine. Neither midodrine nor desglymidodrine is bound to plasma proteins to any significant extent.

Metabolism and Excretion: Thorough metabolic studies have not been conducted, but it appears that deglycination of midodrine to desglymidodrine takes place in many tissues, and both compounds are metabolized in part by the liver. Neither midodrine nor desglymidodrine is a substrate for monoamine oxidase.

Renal elimination of midodrine is insignificant. The renal clearance of desglymidodrine is of the order of 385 mL/minute, most, about 80%, by active renal secretion. The actual mechanism of active secretion has not been studied, but it is possible that it occurs by the base-secreting pathway responsible for the secretion of several other drugs that are bases (see also **Potential for Drug Interactions**).

Clinical Studies

Midodrine has been studied in 3 principal controlled trials, one of 3-weeks duration and 2 of 1 to 2 days duration. All studies were randomized, double-blind and parallel-design trials in patients with orthostatic hypotension of any etiology and supine-to-standing fall of systolic blood pressure of at least 15 mmHg accompanied by at least moderate

dizziness/lightheadedness. Patients with pre-existing sustained supine hypertension above 180/110 mmHg were routinely excluded. In a 3-week study in 170 patients, most previously untreated with midodrine, the midodrine-treated patients (10 mg t.i.d., with the last dose not later than 6 P.M.) had significantly higher (by about 20 mmHg) 1minute standing systolic pressure 1 hour after dosing (blood pressures were not measured at other times) for all 3 weeks. After week 1, midodrine-treated patients had small improvements in dizziness/lightheadedness/unsteadiness scores and global evaluations, but these effects were made difficult to interpret by a high early drop-out rate (about 25%vs 5% on placebo). Supine and sitting blood pressure rose 16/8 and 20/10 mmHg, respectively, on average.

In a 2-day study, after open-label midodrine, known midodrine responders received midodrine 10 mg or placebo at 0, 3, and 6 hours. One-minute standing systolic blood pressures were increased 1 hour after each dose by about 15 mmHg and 3 hours after each dose by about 12mmHg; 3-minute standing pressures were increased also at 1, but not 3, hours after dosing. There were increases in standing time seen intermittently 1 hour after dosing, but not at 3 hours.

In a 1-day, dose-response trial, single doses of 0, 2.5, 10, and 20 mg of midodrine were given to 25 patients. The 10 and 20 mg doses produced increases in standing 1-minute systolic pressure of about 30 mmHg at 1 hour; the increase was sustained in part for 2 hours after 10 mg and 4 hours after 20 mg. Supine systolic pressure was \geq 200 mmHg in 22% of patients on 10 mg and 45% of patients on 20 mg; elevated pressures often lasted 6 hours or more.

Special Populations

A study with 16 patients undergoing hemodialysis demonstrated that midodrine is removed by dialysis.

INDICATIONS AND USAGE

Midodrine hydrochloride tablets are indicated for the treatment of symptomatic orthostatic hypotension (OH). Because midodrine hydrochloride tablets can cause marked elevation of supine blood pressure (BP>200 mmHg systolic), it should be used in patients whose lives are considerably impaired despite standard clinical care, including non-pharmacologic treatment (such as support stockings), fluid expansion, and lifestyle alterations. The indication is based on midodrine's effect on increases in 1-minute standing systolic blood pressure, a surrogate marker considered likely to correspond to a clinical benefit. At present, however, clinical benefits of midodrine hydrochloride tablets, principally improved ability to perform life activities, have not been established. Further clinical trials are underway to verify and describe the clinical benefits of midodrine hydrochloride tablets.

After initiation of treatment, midodrine hydrochloride tabletsshould be continued only for patients who report significant symptomatic improvement.

CONTRAINDICATIONS

Midodrine hydrochloride tablets are contraindicated in patients with severe organic heart disease, acute renal disease, urinary retention, pheochromocytoma or thyrotoxicosis.

Midodrine should not be used in patients with persistent and excessive supine hypertension.

WARNINGS

Supine Hypertension: The most potentially serious adverse reaction associated with midodrine therapy is marked elevation of supine arterial blood pressure (supine hypertension). Systolic pressure of about 200 mmHg were seen overall in about 13.4% of patients given 10 mg of midodrine. Systolic elevations of this degree were most likely to be observed in patients with relatively elevated pre-treatment systolic blood pressures (mean 170 mmHg). There is no experience in patients with initial supine systolic pressure above 180 mmHg, as those patients were excluded from the clinical trials. Use of midodrine in such patients is not recommended. Sitting blood pressures were also elevated by midodrine therapy. It is essential to monitor supine and sitting blood pressures in patients maintained on midodrine. Uncontrolled hypertension increases the risk of cardiovascular events, particularly stroke.

PRECAUTIONS

General

The potential for supine and sitting hypertension should be evaluated at the beginning of midodrine therapy. Supine hypertension can often be controlled by preventing the patient from becoming fully supine, i.e., sleeping with the head of the bed elevated. The patient should be cautioned to report symptoms of supine hypertension immediately. Symptoms may include cardiac awareness, pounding in the ears, headache, blurred vision, etc. The patient should be advised to discontinue the medication immediately if supine hypertension persists.

Blood pressure should be monitored carefully when midodrine is used concomitantly with other agents that cause vasoconstriction, such as phenylephrine, ephedrine, dihydroergotamine, phenylpropanolamine, or pseudoephedrine.

A slight slowing of the heart rate may occur after administration of midodrine, primarily due to vagal reflex. Caution should be exercised when midodrine is used concomitantly with cardiac glycosides (such as digitalis), psychopharmacologic agents, beta blockers or other agents that directly or indirectly reduce heart rate. Patients who experience any signs or symptoms suggesting bradycardia (pulse slowing, increased dizziness, syncope, cardiac awareness) should be advised to discontinue midodrine and should be re-evaluated.

Midodrine should be used cautiously in patients with urinary retention problems, as desglymidodrine acts on the alpha-adrenergic receptors of the bladder neck.

Midodrine should be used with caution in orthostatic hypotensive patients who are also diabetic, as well as those with a history of visual problems who are also taking fludrocortisone acetate, which is known to cause an increase in intraocular pressure and glaucoma.

Midodrine use has not been studied in patients with renal impairment. Because

desglymidodrine is eliminated via the kidneys, and higher blood levels would be expected in such patients, midodrine should be used with caution in patients with renal impairment, with a starting dose of 2.5 mg (see **DOSAGE AND ADMINISTRATION**). Renal function should be assessed prior to initial use of midodrine.

Midodrine use has not been studied in patients with hepatic impairment. Midodrine should be used with caution in patients with hepatic impairment, as the liver has a role in the metabolism of midodrine.

Information for Patients

Patients should be told that certain agents in over-the-counter products, such as cold remedies and diet aids, can elevate blood pressure, and therefore, should be used cautiously with midodrine, as they may enhance or potentiate the pressor effects of midodrine (see **Drug Interactions**). Patients should also be made aware of the possibility of supine hypertension. They should be told to avoid taking their dose if they are to be supine for any length of time, i.e., they should take their last daily dose of midodrine 3 to 4 hours before bedtime to minimize nighttime supine hypertension.

Laboratory Tests

Since desglymidodrine is eliminated by the kidneys and the liver has a role in its metabolism, evaluation of the patient should include assessment of renal and hepatic function prior to initiating therapy and subsequently, as appropriate.

Drug Interactions

When administered concomitantly with midodrine, cardiac glycosides may enhance or precipitate bradycardia, A.V. block or arrhythmia.

The risk of hypertension increases with concomitant administration of drugs that increase blood pressure (phenylephrine, pseudoephedrine, ephedrine, dihydroergotamine, thyroid hormones, or droxidopa). Avoid concomitant use of drugs that increase blood pressure. If concomitant use cannot be avoided, monitor blood pressure closely.

Avoid use of MAO inhibitors or linezolid with midodrine.

Midodrine has been used in patients concomitantly treated with salt-retaining steroid therapy (i.e., fludrocortisone acetate), with or without salt supplementation. The potential for supine hypertension should be carefully monitored in these patients and may be minimized by either reducing the dose of fludrocortisone acetate or decreasing the salt intake prior to initiation of treatment with midodrine. Alpha-adrenergic blocking agents, such as prazosin, terazosin, and doxazosin, can antagonize the effects of midodrine.

Potential for Drug Interaction

It appears possible, although there is no supporting experimental evidence, that the high renal clearance of desyglymidodrine (a base) is due to active tubular secretion by the base-secreting system also responsible for the secretion of such drugs as metformin, cimetidine, ranitidine, procainamide, triamterene, flecainide, and quinidine. Thus there may be a potential for drug-drug interactions with these drugs.

Carcinogenesis, Mutagenesis, Impairment of Fertility

Long-term studies have been conducted in rats and mice at dosages 3 to 4 times the maximum recommended daily human dose on a mg/m² basis, with no indication of carcinogenic effects related to midodrine. Studies investigating the mutagenic potential of midodrine revealed no evidence of mutagenicity. Other than the dominant lethal assay in male mice, where no impairment of fertility was observed, there have been no studies on the effects of midodrine on fertility.

Pregnancy

Midodrine increased the rate of embryo resorption, reduced fetal body weight in rats and rabbits, and decreased fetal survival in rabbits when given in doses 13 (rat) and 7 (rabbit) times the maximum human dose based on body surface area (mg/m²). There are no adequate and well-controlled studies in pregnant women. Midodrine should be used during pregnancy only if the potential benefit justifies the potential risk to the fetus. No teratogenic effects have been observed in studies in rats and rabbits.

Nursing Mothers

It is not known whether this drug is excreted in human milk. Because many drugs are excreted in human milk, caution should be exercised when midodrine is administered to a nursing woman.

Pediatric Use

Safety and effectiveness in pediatric patients have not been established.

ADVERSE REACTIONS

The most frequent adverse reactions seen in controlled trials were supine and sitting hypertension; paresthesia and pruritus, mainly of the scalp; goosebumps; chills; urinary urge; urinary retention and urinary frequency.

The frequency of these events in a 3-week placebo-controlled trial is shown in the following table:

Adverse Events

	Placebo n=88		Midodrine n=82	
Event	# of reports	% of patients	# of reports	% of patients
Total # of reports	22	-	77	
Paresthesia ¹	4	4.5	15	18.3
Piloerection	0	0	11	13.4
Dysuria ²	0	0	11	13.4
Pruritis ³	2	2.3	10	12.2
Supine hypertension ⁴	0	0	6	7.3
Chills	0	0	4	4.9

Pain ⁵	0	0	4	4.9
Rash	1	1.1	2	2.4

¹ Includes hyperesthesia and scalp paresthesia

² Includes dysuria (1), increased urinary frequency (2), impaired urination (1), urinary retention (5), urinary urgency (2)

³ Includes scalp pruritus

⁴ Includes patients who experienced an increase in supine hypertension

⁵ Includes abdominal pain and pain increase

Less frequent adverse reactions were headache; feeling of pressure/fullness in the head; vasodilation/flushing face; confusion/thinking abnormality; dry mouth; nervousness/anxiety and rash. Other adverse reactions that occurred rarely were visual field defect; dizziness; skin hyperesthesia; insomnia; somnolence; erythema multiforme; canker sore; dry skin; dysuria; impaired urination; asthenia; backache; pyrosis; nausea; gastrointestinal distress; flatulence and leg cramps.

The most potentially serious adverse reaction associated with midodrine therapy is supine hypertension. The feelings of paresthesia, pruritus, piloerection and chills are pilomotor reactions associated with the action of midodrine on the alpha-adrenergic receptors of the hair follicles. Feelings of urinary urgency, retention and frequency are associated with the action of midodrine on the alpha-receptors of the bladder neck.

To report SUSPECTED ADVERSE REACTIONS, contact FDA at 1-800-FDA-1088 or www.fda.gov/medwatch.

OVERDOSAGE

Symptoms of overdose could include hypertension, piloerection (goosebumps), a sensation of coldness and urinary retention. There are 2 reported cases of overdosage with midodrine, both in young males. One patient ingested midodrine drops, 250 mg, experienced systolic blood pressure greater than 200 mmHg, was treated with an IV injection of 20 mg of phentolamine, and was discharged the same night without any complaints. The other patient ingested 205 mg of midodrine (41 5-mg tablets), and was found lethargic and unable to talk, unresponsive to voice but responsive to painful stimuli, hypertensive and bradycardic. Gastric lavage was performed, and the patient recovered fully by the next day without sequelae.

The single doses that would be associated with symptoms of overdosage or would be potentially life-threatening are unknown. The oral LD_{50} is approximately 30 to 50 mg/kg in rats, 675 mg/kg in mice, and 125 to 160 mg/kg in dogs.

Desglymidodrine is dialyzable.

Recommended general treatment, based on the pharmacology of the drug, includes induced emesis and administration of alpha-sympatholytic drugs (e.g., phentolamine).

DOSAGE AND ADMINISTRATION

The recommended dose of midodrine hydrochloride tablet is 10 mg, 3 times daily. Dosing should take place during the daytime hours when the patient needs to be upright, pursuing the activities of daily living. A suggested dosing schedule of approximately 4-hour intervals is as follows: shortly before, or upon arising in the morning, midday and late afternoon (not later than 6 P.M.). Doses may be given in 3-hour intervals, if required, to control symptoms, but not more frequently. Single doses as high as 20 mg have been given to patients, but severe and persistent systolic supine hypertension occurs at a high rate (about 45%) at this dose. In order to reduce the potential for supine hypertension during sleep, midodrine hydrochloride tabletsshould not be given after the evening meal or less than 4 hours before bedtime. Total daily doses greater than 30 mg have been tolerated by some patients, but their safety and usefulness have not been studied systematically or established. Because of the risk of supine hypertension, midodrine hydrochloride tabletsshould be continued only in patients who appear to attain symptomatic improvement during initial treatment.

The supine and standing blood pressure should be monitored regularly, and the administration of midodrine hydrochloride tabletsshould be stopped if supine blood pressure increases excessively.

Because desglymidodrine is excreted renally, dosing in patients with abnormal renal function should be cautious; although this has not been systematically studied, it is recommended that treatment of these patients be initiated using 2.5 mg doses.

Dosing in children has not been adequately studied.

Blood levels of midodrine and desglymidodrine were similar when comparing levels in patients 65 or older vs. younger than 65 and when comparing males vs. females, suggesting dose modifications for these groups are not necessary.

HOW SUPPLIED

Midodrine hydrochloride tablets, USP are available as 2.5 mg, 5 mg and 10 mg tablets for oral administration.

Midodrine hydrochloride tablets USP, 2.5 mg having functional scoring are white to offwhite round, flat-faced, beveled edge, scored tablets debossed with 'L' above the score and plain on below the score on one side of the tablet and '584' on the other side.

Bottle of 100 tablets with child resistant closure, NDC 46708-338-31

Bottle of 500 tablets

NDC 46708-338-71

Midodrine hydrochloride tablets USP, 5 mg having functional scoring are white to offwhite round, flat-faced, beveled edge, scored tablets debossed with 'L' above the score and plain on below the score on one side of the tablet and '585' on the other side.

Bottle of 100 tablets with child resistant closure, NDC 46708-339-31

Bottle of 500 tablets

NDC 46708-339-71

Midodrine hydrochloride tablets USP, 10 mg having functional scoring are white to off-

white round, flat-faced, beveled edge, scored tablets debossed with 'L' above the score and plain on below the score on one side of the tablet and '586' on the other side.

Bottle of 100 tablets with child resistant closure, NDC 46708-340-31

Bottle of 500 tablets

NDC 46708-340-71

Store at 25°C (77°F); excursions permitted to 15° to 30°C (59° to 86°F) [see USP Controlled Room Temperature].

Rx only

Manufactured by: Alembic Pharmaceuticals Limited (Formulation Division) Village Panelav, P. O. Tajpura, Near Baska, Taluka-Halol, Panchmahal 389350, Gujarat, India.

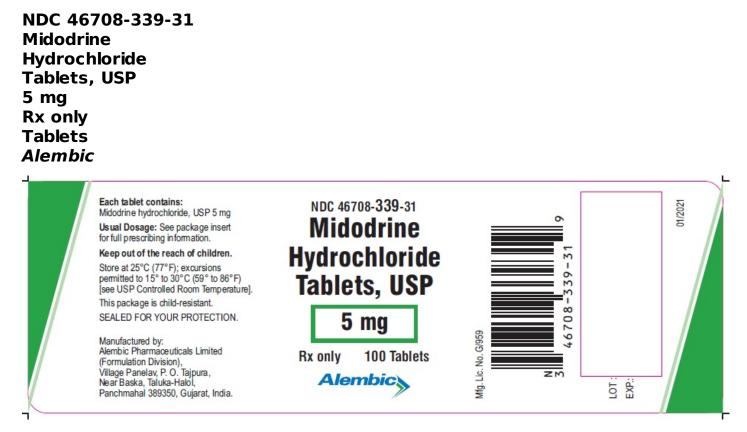
Revised: 06/2020

PACKAGE LABEL.PRINCIPAL DISPLAY PANEL 2.5 mg strength

NDC 46708-338-31 Midodrine Hydrochloride Tablets, USP 2.5 mg Rx only 100 Tablets *Alembic*

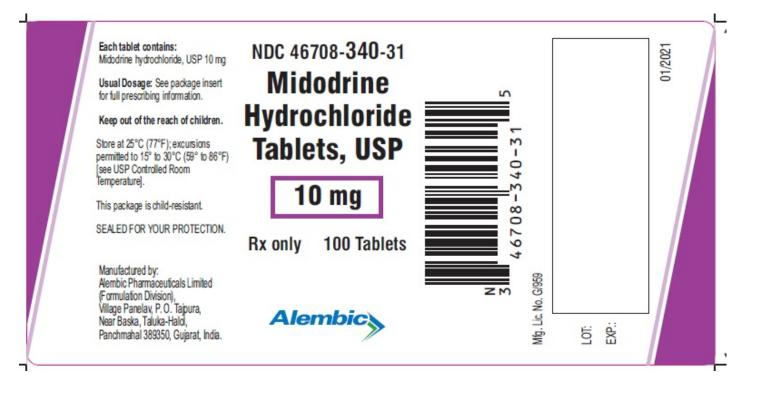


PACKAGE LABEL.PRINCIPAL DISPLAY PANEL 5 mg strength



PACKAGE LABEL.PRINCIPAL DISPLAY PANEL 10 mg strength

NDC 46708-340-31 Midodrine Hydrochloride Tablets, USP 10 mg Rx only Tablets *Alembic*



MIDODRINE HYDROCHLORIDE

midodrine hydrochloride tablet

Product Information

Product Type	HUMAN PRESCRIPTION DRUG	Item Code (Source)	NDC:46708-338
Route of Administration	ORAL		

Active Ingredient/Active Moiety		
Ingredient Name	Basis of Strength	Strength
MIDODRINE HYDROCHLORIDE (UNII: 59JV96YTXV) (MIDODRINE - UNII:6YE7PBM15H)	MIDODRINE HYDROCHLORIDE	2.5 mg

Inactive IngredientsStrengthIngredient NameStrengthMICROCRYSTALLINE CELLULOSE (UNII: OP1R32D61U)CROSPOVIDONE, UNSPECIFIED (UNII: 2S7830E561)HYDROXYPROPYL CELLULOSE (110000 WAMW) (UNII: 5Y0974F5PW)SILICON DIOXIDE (UNII: ETJ7Z6XBU4)MAGNESIUM STEARATE (UNII: 70097M6130)

Product CharacteristicsColorWHITE (white to off-white)Score2 piecesShapeROUNDSize7mmFlavorImprint CodeL;584ContainsStateState

#	Item Code	Package Description	Marketing Start Date	Marketing End Date
	NDC:46708-338- 31	100 in 1 BOTTLE; Type 0: Not a Combination Product	01/22/2021	
~	NDC:46708-338- 71	500 in 1 BOTTLE; Type 0: Not a Combination Product	01/22/2021	
	Marketing	Application Number or Monograph	Marketing Start Date	Marketing End Date
	Category	Citation	Dutt	Date
ANI		Citation ANDA214734	01/22/2021	Date

Product Information			
Product Type	HUMAN PRESCRIPTION DRUG	Item Code (Source)	NDC:46708-339
Route of Administration	ORAL		

Active Ingredient/Active Moiety		
Ingredient Name	Basis of Strength	Strength
MIDODRINE HYDROCHLORIDE (UNII: 59JV96YTXV) (MIDODRINE - UNII:6YE7PBM15H)	MIDODRINE HYDROCHLORIDE	5 mg

Inactive Ingredients					
	Ingredient Nam	e	Strength		
MICROCRYSTALI	LINE CELLULOSE (UNII: OP1R32D61U)				
CROSPOVIDONE	, UNSPECIFIED (UNII: 2S7830E561)				
HYDROXYPROPY	L CELLULOSE (110000 WAMW) (UNII: 5	5Y0974F5PW)			
SILICON DIOXID	E (UNII: ETJ7Z6XBU4)				
MAGNESIUM STE	EARATE (UNII: 70097M6I30)				
Product Cha	racteristics				
Color	WHITE (white to off-white)	Score	2 pieces		
Shape	ROUND	Size	9mm		
Flavor		Imprint Code	L;585		
Contains					
Packaging					

#	Item Code	Package Description	Marketing Start Date	Marketing End Date	
1	NDC:46708-339- 31	100 in 1 BOTTLE; Type 0: Not a Combination Product	01/22/2021		
2	NDC:46708-339- 71	5708-339- Product 500 in 1 BOTTLE; Type 0: Not a Combination 01/22/2021			
Μ	larketing l	nformation			
M	larketing Marketing Category	Application Number or Monograph Citation	Marketing Start Date	Marketing End Date	
	Marketing	Application Number or Monograph	-		

MIDODRINE midodrine hydrod	_						
Product Infor	mation						
Product Type		HUMAN PRESCRIPTION DRUG Item Code (Source) NI			NDC	IDC:46708-340	
Route of Admini	stration						
Active Ingredi	ent/Active	Moiety					
	Ingre	dient Name		Basis of St	rength	Strength	
MIDODRINE HYDRO UNII:6YE7PBM15H)	DCHLORIDE (U	INII: 59JV96YTXV) (MIDODRINE -		MIDODRINE HYDROCHLORID	E	10 mg	
Inactive Ingre	dients						
		Ingredient Name				Strength	
MICROCRYSTALLIN	NE CELLULOSI	E (UNII: OP1R32D61U)					
CROSPOVIDONE, U	JNSPECIFIED	(UNII: 2S7830E561)					
		L10000 WAMW) (UNII: 5Y0974F5F	PW)				
SILICON DIOXIDE							
MAGNESIUM STEA	RATE (UNII: 70	097M6I30)					
Product Chara	cteristics						
Color	WHITE (white	to off-white)	Score		2	pieces	
Shape	ROUND		Size		11	mm	
Flavor			Imprint	Code	L;5	586	
Contains							
Packaging							
# Item Code	Pa	ckage Description		ting Start Date		eting End Date	
NDC:46708-340-	100 in 1 BOTT	LE; Type 0: Not a Combination	01/22/202	1			

▲ 31	Product	01/22/2021	
2 NDC:46708-340- 71	500 in 1 BOTTLE; Type 0: Not a Combination Product	01/22/2021	
Marketing	Information		
Marketing Marketing Category	Information Application Number or Monograph Citation	Marketing Start Date	Marketing End Date
Marketing	Application Number or Monograph	-	-

Labeler - Alembic Pharmaceuticals Limited (650574663)

Establishment					
Name	Address	ID/FEI	Business Operations		
Alembic Pharmaceuticals Limited		650574671	MANUFACTURE(46708-338, 46708-339, 46708-340)		

Revised: 1/2023

Alembic Pharmaceuticals Limited