# **HEPARIN SODIUM-** heparin sodium injection, solution Hospira, Inc.

-----

#### HIGHLIGHTS OF PRESCRIBING INFORMATION

These highlights do not include all the information needed to use HEPARIN SODIUM IN SODIUM CHLORIDE INJECTION safely and effectively. See full prescribing information for HEPARIN SODIUM IN SODIUM CHLORIDE INJECTION.

HEPARIN SODIUM IN SODIUM CHLORIDE INJECTION, for intravenous use Initial U.S. Approval: 1939

----- INDICATIONS AND USAGE

HEPARIN SODIUM IN SODIUM CHLORIDE INJECTION is indicated for: (1)

- Prophylaxis and treatment of venous thrombosis and pulmonary embolism
- Prophylaxis and treatment of thromboembolic complications associated with atrial fibrillation
- Treatment of acute and chronic consumption coagulopathies (disseminated intravascular coagulation)
- Prevention of clotting in arterial and cardiac surgery
- Prophylaxis and treatment of peripheral arterial embolism
- Anticoagulant use in blood transfusions, extracorporeal circulation and dialysis procedures

## ----- DOSAGE AND ADMINISTRATION

Recommended Adult Dosages:

• Therapeutic Anticoagulant Effect with Full-Dose Heparin\* (2.3)

Intermittent Intravenous	Initial Dose	10,000 Units	
Injection	Every 4 to 6 hours	5,000 Units to 10,000 Units	
Continuous Introveneus Infusion	Initial Dose	5,000 Units	
Continuous Intravenous Infusion	Continuous	20,000 Units to 40,000 Units/24 hours	
*Posed on 150 lb (CO kg) noticet			

\*Based on 150 lb (68 kg) patient.

Cardiovascular Surgery (2.5)

Intravascular via Total Body	III III IAI I JOSE	Not less than 150 units/kg; adjust for
Perfusion		longer procedures

• Extracorporeal Dialysis (2.8)

Intravascular via Extracorporeal Dialysis	Follow equipment manufacturer's operating directions carefully.	
For pediatric dosing see section 2.4 of full prescribing information.		

#### ----- DOSAGE FORMS AND STRENGTHS ------

Heparin sodium is available as: (3)

- Injection: 100 USP Units/mL in Sodium Chloride clear solution (25,000 USP Units/250 mL) in singledose flexible plastic container
- Injection: 50 USP Units/mL in Sodium Chloride clear solution (12,500 USP Units/250 mL) in singledose flexible plastic container
- Injection: 50 USP Units/mL in Sodium Chloride clear solution (25,000 USP Units/500 mL) in single-dose flexible plastic container

#### ------CONTRAINDICATIONS ------

- History of Heparin-induced Thrombocytopenia (ΗΠ) (With or Without Thrombosis) (4)
- Known hypersensitivity to heparin or pork products (4)
- In whom suitable blood coagulation tests cannot be performed at appropriate intervals (4)
- With an uncontrollable active bleeding state, except when treating disseminated intravascular coagulation (4)

#### ----- WARNINGS AND PRECAUTIONS

- Fatal Medication Errors: Confirm choice of correct strength prior to administration (5.1)
- Hemorrhage: Fatal cases have occurred. Use caution in conditions with increased risk of hemorrhage (5.2)
- HIT (With or Without Thrombosis): Monitor for signs and symptoms and discontinue if indicative of HIT (With or Without Thrombosis) (5.3)
- Monitoring: Blood coagulation tests guide therapy for full-dose heparin.

  Monitor platelet count and hematocrit in all patients receiving heparin (5.5)

#### ----- ADVERSE REACTIONS

Most common adverse reactions are hemorrhage, thrombocytopenia, HIT (With or Without Thrombosis), local irritation, hypersensitivity reactions, and elevations of aminotransferase levels. (6.1)

To report SUSPECTED ADVERSE REACTIONS, contact Pfizer Inc. at 1-800-438-1985 or FDA at 1-800-FDA-1088 or www.fda.gov/medwatch.

#### ------ DRUG INTERACTIONS ------

Drugs that interfere with coagulation, platelet aggregation or drugs that counteract coagulation may induce bleeding. (7)

See 17 for PATIENT COUNSELING INFORMATION.

Revised: 3/2022

#### **FULL PRESCRIBING INFORMATION: CONTENTS\***

#### 1 INDICATIONS AND USAGE

#### 2 DOSAGE AND ADMINISTRATION

- 2.1 Preparation for Administration
- 2.2 Laboratory Monitoring for Efficacy and Safety
- 2.3 Therapeutic Anticoagulant Effect with Full-Dose Heparin
- 2.4 Pediatric Use
- 2.5 Cardiovascular Surgery
- 2.6 Converting to Warfarin
- 2.7 Converting to Oral Anticoagulants other than Warfarin
- 2.8 Extracorporeal Dialysis

#### **3 DOSAGE FORMS AND STRENGTHS**

#### 4 CONTRAINDICATIONS

## **5 WARNINGS AND PRECAUTIONS**

- 5.1 Fatal Medication Errors
- 5.2 Hemorrhage
- 5.3 Heparin-induced Thrombocytopenia (HIT) (With or Without Thrombosis)
- 5.4 Thrombocytopenia
- 5.5 Coagulation Testing and Monitoring
- 5.6 Heparin Resistance
- 5.7 Hypersensitivity Reactions

#### **6 ADVERSE REACTIONS**

6.1 Postmarketing Experience

## **7 DRUG INTERACTIONS**

- 7.1 Oral Anticoagulants
- 7.2 Platelet Inhibitors
- 7.3 Other Interactions
- 7.4 Drug/Laboratory Tests Interactions

#### **8 USE IN SPECIFIC POPULATIONS**

- 8.1 Pregnancy
- 8.2 Lactation
- 8.4 Pediatric Use

8.5 Geriatric Use

**10 OVERDOSAGE** 

11 DESCRIPTION

#### 12 CLINICAL PHARMACOLOGY

- 12.1 Mechanism of Action
- 12.2 Pharmacodynamics
- 12.3 Pharmacokinetics

#### 13 NONCLINICAL TOXICOLOGY

13.1 Carcinogenesis, Mutagenesis, Impairment of Fertility

#### 16 HOW SUPPLIED/STORAGE AND HANDLING

#### 17 PATIENT COUNSELING INFORMATION

\* Sections or subsections omitted from the full prescribing information are not listed.

#### **FULL PRESCRIBING INFORMATION**

#### 1 INDICATIONS AND USAGE

HEPARIN SODIUM IN SODIUM CHLORIDE INJECTION is indicated for:

- Prophylaxis and treatment of venous thrombosis and pulmonary embolism;
- Prophylaxis and treatment of thromboembolic complications associated with atrial fibrillation;
- Treatment of acute and chronic consumption coagulopathies (disseminated intravascular coagulation);
- Prevention of clotting in arterial and cardiac surgery;
- Prophylaxis and treatment of peripheral arterial embolism;
- Anticoagulant use in blood transfusions, extracorporeal circulation, and dialysis procedures.

#### 2 DOSAGE AND ADMINISTRATION

#### 2.1 Preparation for Administration

Confirm the selection of the correct formulation and strength prior to administration of the drug.

Do not use HEPARIN SODIUM IN SODIUM CHLORIDE INJECTION as a "catheter lock flush" product.

Administer this product by intravenous infusion.

Do not admix with other drugs.

This product should not be infused under pressure.

Parenteral drug products should be inspected visually for particulate matter and discoloration prior to administration, whenever solution and container permit.

Do not administer unless the solution is clear and container is undamaged.

Discard unused portion

To Open

Tear outer wrap and remove solution container. For PVC bags, some opacity of the plastic due to moisture absorption during the sterilization process may be observed. This is normal and does not affect the solution quality or safety. The opacity will diminish gradually.

(Use aseptic technique)

- 1. Close flow control clamp of administration set.
- 2. Remove cover from outlet port at bottom of container.
- 3. Insert piercing pin of administration set into port with a twisting motion until the set is firmly seated.
  - NOTE: See full directions on administration set carton.
- 4. Suspend container from hanger.
- 5. Squeeze and release drip chamber to establish proper fluid level in chamber.
- 6. Open flow control clamp and clear air from set. Close clamp.
- 7. Attach set to venipuncture device. If device is not indwelling, prime and make venipuncture.
- 8. Regulate rate of administration with flow control clamp.

Warning: Do not use flexible container in series connections.

## 2.2 Laboratory Monitoring for Efficacy and Safety

The dosage of heparin sodium should be adjusted according to the patient's coagulation test results. When heparin is given by continuous intravenous infusion, the coagulation time should be determined approximately every 4 hours in the early stages of treatment. When the drug is administered intermittently by intravenous injection, coagulation tests should be performed before each injection during the early stages of treatment and at appropriate intervals thereafter. Dosage is considered adequate when the activated partial thromboplastin time (APTT) is 1.5 to 2 times normal or when the whole blood clotting time is elevated approximately 2.5 to 3 times the control value.

Periodic platelet counts, hematocrits, and tests for occult blood in stool are recommended during the entire course of heparin therapy.

## 2.3 Therapeutic Anticoagulant Effect with Full-Dose Heparin

The dosing recommendations in Table 1 are based on clinical experience. Although dosage must be adjusted for the individual patient according to the results of suitable laboratory tests, the following dosage schedules may be used as guidelines:

Table 1: Recommended Adult Full-Dose Heparin Regimens for Therapeutic Anticoagulant Effect

Method of Administration	Frequency	Recommended Dose*
Intermittent	Initial Dose	10,000 Units
Intravenous Injection	Every 4 to 6 hours	5,000 Units to 10,000 Units
Continuous	Initial Dose	5,000 Units by intravenous injection
Intravenous Infusion	Continuous	20,000 Units to 40,000 Units/24 hours

<sup>\*</sup> Based on 150 lb. (68 kg) patient.

#### 2.4 Pediatric Use

There are no adequate and well controlled studies on heparin use in pediatric patients.

Pediatric dosing recommendations are based on clinical experience. In general, the following dosage schedule may be used as a guideline in pediatric patients:

Initial Dose	75 units to 100 units/kg (intravenous bolus over 10 minutes)
Maintenance Dose	Infants: 25 units/kg/hour to 30 units/kg/hour; Infants less than 2 months have the highest requirements (average 28 units/kg/hour) Children greater than 1 year of age: 18 units/kg/hour to 20 units/kg/hour; Older children may require less heparin, similar to weight-adjusted adult dosage
Monitoring	Adjust heparin to maintain APTT of 60 seconds to 85 seconds, assuming this reflects an anti-Factor Xa level of 0.35 to 0.70.

## 2.5 Cardiovascular Surgery

Patients undergoing total body perfusion for open-heart surgery should receive an initial dose of not less than 150 units of heparin sodium per kilogram of body weight. Frequently, a dose of 300 units per kilogram is used for procedures estimated to last less than 60 minutes or 400 units per kilogram for those estimated to last longer than 60 minutes.

## 2.6 Converting to Warfarin

To ensure continuous anticoagulation when converting from heparin sodium to warfarin, continue full heparin therapy for several days until the INR (prothrombin time) has reached a stable therapeutic range. Heparin therapy may then be discontinued without tapering [see Drug Interactions (7.4)].

## 2.7 Converting to Oral Anticoagulants other than Warfarin

For patients currently receiving intravenous heparin, stop intravenous infusion of heparin sodium immediately after administering the first dose of oral anticoagulant; or for intermittent intravenous administration of heparin sodium, start oral anticoagulant 0 to 2 hours before the time that the next dose of heparin was to have been administered.

## 2.8 Extracorporeal Dialysis

Follow equipment manufacturer's operating directions carefully. A dose of 25 units/kg to 30 units/kg followed by an infusion rate of 1,500 units/hour to 2,000 units/hour is suggested based on pharmacodynamic data if specific manufacturers' recommendations are not available.

#### **3 DOSAGE FORMS AND STRENGTHS**

HEPARIN SODIUM IN SODIUM CHLORIDE INJECTION is available as:

- Injection: 100 USP Units/mL in Sodium Chloride clear solution (25,000 USP Units/250 mL) in single-dose flexible plastic container
- Injection: 50 USP Units/mL in Sodium Chloride clear solution (12,500 USP Units/250 mL) in single-dose flexible plastic container

Injection: 50 USP Units/mL in Sodium Chloride clear solution (25,000 USP Units/500 mL) in single-dose flexible plastic container

#### **4 CONTRAINDICATIONS**

The use of heparin sodium is contraindicated in patients:

- With history of heparin-induced thrombocytopenia (HIT) (With or Without Thrombosis) [see Warnings and Precautions (5.3)]
- With a known hypersensitivity to heparin or pork products (e.g., anaphylactoid reactions) [see Adverse Reactions (6.1)]
- In whom suitable blood coagulation tests e.g., the whole blood clotting time, partial thromboplastin time, etc., cannot be performed at appropriate intervals (this contraindication refers to full-dose heparin; there is usually no need to monitor coagulation parameters in patients receiving low-dose heparin) [see Warnings and Precautions (5.5)]
- With an uncontrollable active bleeding state [see Warnings and Precautions (5.5)], except when treating disseminated intravascular coagulation

#### **5 WARNINGS AND PRECAUTIONS**

#### **5.1 Fatal Medication Errors**

Do not use this product as a "catheter lock flush" product. Heparin is supplied in various strengths. Fatal hemorrhages have occurred due to medication errors. Carefully examine all heparin products to confirm the correct container choice prior to administration of the drug.

#### **5.2 Hemorrhage**

Hemorrhage, including fatal events, has occurred in patients receiving heparin sodium. Avoid using heparin in the presence of major bleeding, except when the benefits of heparin therapy outweigh the potential risks.

Hemorrhage can occur at virtually any site in patients receiving heparin. Adrenal hemorrhage (with resultant acute adrenal insufficiency), ovarian hemorrhage, and retroperitoneal hemorrhage have occurred during anticoagulant therapy with heparin [see Adverse Reactions (6.1)]. A higher incidence of bleeding has been reported in patients, particularly women, over 60 years of age [see Clinical Pharmacology (12.3)]. These patients may require a lower dose. An unexplained fall in hematocrit or fall in blood pressure should lead to serious consideration of a hemorrhagic event.

Use heparin sodium with caution in disease states in which there is increased risk of hemorrhage, including:

- Cardiovascular Subacute bacterial endocarditis. Severe hypertension.
- Surgical During and immediately following (a) spinal tap or spinal anesthesia or (b) major surgery, especially involving the brain, spinal cord or eye.
- Hematologic Conditions associated with increased bleeding tendencies, such as hemophilia, thrombocytopenia and some vascular purpuras.
- Patients with hereditary antithrombin III deficiency receiving concurrent antithrombin III therapy – The anticoagulant effect of heparin is enhanced by concurrent treatment with antithrombin III (human) in patients with hereditary antithrombin III deficiency. To reduce the risk of bleeding, reduce the heparin dose

- during concomitant treatment with antithrombin III (human).
- Gastrointestinal Ulcerative lesions and continuous tube drainage of the stomach or small intestine.
- Other Menstruation, liver disease with impaired hemostasis.

## 5.3 Heparin-induced Thrombocytopenia (HIT) (With or Without Thrombosis)

HIT is a serious immune-mediated reaction resulting from irreversible aggregation of platelets. HIT may progress to the development of venous and arterial thromboses, a condition known as HIT with thrombosis. Thrombotic events may also be the initial presentation for HIT. These serious thromboembolic events include deep vein thrombosis, pulmonary embolism, cerebral vein thrombosis, limb ischemia, stroke, myocardial infarction, thrombus formation on a prosthetic cardiac valve, mesenteric thrombosis, renal arterial thrombosis, skin necrosis, gangrene of the extremities that may lead to amputation, and fatal outcomes.

Once HIT (with or without thrombosis) is diagnosed or strongly suspected, all heparin sodium sources (including heparin flushes) should be discontinued and an alternative anticoagulant used. Future use of heparin sodium, especially within 3 to 6 months following the diagnosis of HIT (with or without thrombosis), and while patients test positive for HIT antibodies, should be avoided.

Thrombocytopenia of any degree should be monitored closely. If the platelet count falls below 100,000/mm<sup>3</sup> or if recurrent thrombosis develops, the heparin product should be promptly discontinued and alternative anticoagulants considered if patients require continued anticoagulation.

**Delayed Onset of HIT (With or Without Thrombosis):** Heparin-induced Thrombocytopenia (HIT) (With or Without Thrombosis) can occur up to several weeks after the discontinuation of heparin therapy. Patients presenting with thrombocytopenia or thrombosis after discontinuation of heparin should be evaluated for HIT (With or Without Thrombosis).

## 5.4 Thrombocytopenia

Thrombocytopenia has been reported to occur in patients receiving heparin with a reported incidence of up to 30%. It can occur 2 to 20 days (average 5 to 9) following the onset of heparin therapy. Platelet counts should be obtained at baseline and periodically during heparin administration. Mild thrombocytopenia (count greater than 100,000/mm3) may remain stable or reverse even if heparin is continued. However, thrombocytopenia of any degree should be monitored closely. If the count falls below 100,000/mm³ or if recurrent thrombosis develops, the heparin product should be discontinued, and, if necessary, an alternative anticoagulant administered [see Warnings and Precautions (5.3)].

## 5.5 Coagulation Testing and Monitoring

When heparin sodium is administered in therapeutic amounts, its dosage should be monitored by frequent blood coagulation tests. If the coagulation test is unduly prolonged or if hemorrhage occurs, heparin sodium should be discontinued promptly [see Overdosage (10)]. Periodic platelet counts, hematocrits and tests for occult blood in stool are recommended during the entire course of heparin therapy [see Dosage and Administration (2.2)].

## **5.6 Heparin Resistance**

Increased resistance to heparin is frequently encountered in fever, thrombosis, thrombophlebitis, infections with thrombosing tendencies, myocardial infarction, cancer and in postsurgical patients, and patients with antithrombin III deficiency. Close monitoring of coagulation tests is recommended in these cases. Adjustment of heparin doses based on anti-Factor Xa levels may be warranted.

## 5.7 Hypersensitivity Reactions

Patients with documented hypersensitivity to heparin should be given the drug only in clearly life-threatening situations [see Adverse Reactions (6.1)].

Because heparin sodium is derived from animal tissue, monitor for signs and symptoms of hypersensitivity when it is used in patients with a history of allergy.

#### **6 ADVERSE REACTIONS**

The following clinically significant adverse reactions are described elsewhere in the labeling:

- Fatal Medication Errors [see Warnings and Precautions (5.1)]
- Hemorrhage [see Warnings and Precautions (5.2)]
- Heparin-induced Thrombocytopenia (HIT) (With or Without Thrombosis) [see Warnings and Precautions (5.3)]
- Thrombocytopenia [see Warnings and Precautions (5.4)]
- Heparin Resistance [see Warnings and Precautions (5.6)]
- Hypersensitivity Reactions [see Warnings and Precautions (5.7)]

## **6.1 Postmarketing Experience**

The following adverse reactions have been identified during post-approval use of heparin sodium. Because these reactions are reported voluntarily from a population of uncertain size, it is not always possible to reliably estimate their frequency or establish a causal relationship to drug exposure.

## Hemorrhage

Hemorrhage is the chief complication that may result from heparin therapy [see Warnings and Precautions (5.2)]. An overly prolonged clotting time or minor bleeding during therapy can usually be controlled by withdrawing the drug [see Overdosage (10)]. Gastrointestinal or urinary tract bleeding during anticoagulant therapy may indicate the presence of an underlying occult lesion. Bleeding can occur at any site but certain specific hemorrhagic complications may be difficult to detect:

- a. Adrenal hemorrhage, with resultant acute adrenal insufficiency, has occurred during anticoagulant therapy. Therefore, such treatment should be discontinued in patients who develop signs and symptoms of acute adrenal hemorrhage and insufficiency. Initiation of corrective therapy should not depend on laboratory confirmation of the diagnosis, since any delay in an acute situation may result in the patient's death.
- b. Ovarian (corpus luteum) hemorrhage developed in a number of women of reproductive age receiving short- or long-term anticoagulant therapy. This complication if unrecognized may be fatal.
- c. Retroperitoneal hemorrhage.

## Without Thrombosis) and Delayed Onset of HIT (With or Without

**Thrombosis)**: [see Warnings and Precautions (5.3, 5.4)]

#### **Local Irritation**

Local irritation, erythema, mild pain, hematoma or ulceration may follow deep subcutaneous (intrafat) injection of heparin sodium. These complications are much more common after intramuscular use, and such use is not recommended.

## Hypersensitivity

Generalized hypersensitivity reactions have been reported with chills, fever, and urticaria as the most usual manifestations, and asthma, rhinitis, lacrimation, headache, nausea and vomiting, and anaphylactoid reactions, including shock, occurring more rarely. Itching and burning, especially on the plantar site of the feet, may occur [see Warnings and Precautions (5.7)].

Episodes of painful, ischemic, and cyanosed limbs have been reported with heparin use.

#### **Elevations of Serum Aminotransferases**

Significant elevations of aspartate aminotransferase (AST) and alanine aminotransferase (ALT) levels have occurred in a high percentage of patients (and healthy subjects) who have received heparin.

#### **Others**

Osteoporosis following long-term administration of high-doses of heparin, cutaneous necrosis after systemic administration, suppression of aldosterone synthesis, delayed transient alopecia, priapism, and rebound hyperlipemia on discontinuation of heparin sodium have also been reported.

Reactions which may occur because of the solution or the technique of administration include febrile response, infection at the site of injection, venous thrombosis or phlebitis extending from the site of injection, extravasation, and hypervolemia.

#### 7 DRUG INTERACTIONS

## 7.1 Oral Anticoagulants

Heparin sodium may prolong the one-stage prothrombin time. Therefore, when heparin sodium is given with dicumarol or warfarin sodium, a period of at least 5 hours after the last intravenous dose or 24 hours after the last subcutaneous dose should elapse before blood is drawn if a valid prothrombin time is to be obtained.

#### 7.2 Platelet Inhibitors

Drugs such as acetylsalicylic acid, dextran, phenylbutazone, ibuprofen, indomethacin, dipyridamole, hydroxychloroquine and others that interfere with platelet-aggregation reactions (the main hemostatic defense of heparinized patients) may induce bleeding and should be used with caution in patients receiving heparin sodium.

#### 7.3 Other Interactions

Digitalis, tetracyclines, nicotine, or antihistamines, or intravenous nitroglycerin may partially counteract the anticoagulant action of heparin sodium. Intravenous nitroglycerin administered to heparinized patients may result in a decrease of the partial thromboplastin time with subsequent rebound effect upon discontinuation of

nitroglycerin. Careful monitoring of partial thromboplastin time and adjustment of heparin dosage are recommended during coadministration of heparin and intravenous nitroglycerin.

## 7.4 Drug/Laboratory Tests Interactions

Prothrombin time – Heparin sodium may prolong the one-stage prothrombin time. Therefore, when heparin sodium is given with warfarin, allow a period of at least 5 hours after the last intravenous dose or 24 hours after the last subcutaneous dose of heparin to elapse before blood is drawn to obtain a valid prothrombin time.

## Hyperaminotransferasemia

Significant elevations of aminotransferase AST (SGOT) and ALT (SGPT) levels have occurred in a high percentage of patients (and healthy subjects) who have received heparin. Since aminotransferase determinations are important in the differential diagnosis of myocardial infarction, liver disease and pulmonary emboli, rises that might be caused by drugs (like heparin) should be interpreted with caution.

#### **8 USE IN SPECIFIC POPULATIONS**

## 8.1 Pregnancy

## Risk Summary

There are no available data on HEPARIN SODIUM IN SODIUM CHLORIDE INJECTION use in pregnant women to inform a drug-associated risk of major birth defects and miscarriage. In published reports, heparin exposure during pregnancy did not show evidence of an increased risk of adverse maternal or fetal outcomes in humans. No teratogenicity, but early embryo-fetal death was observed in animal reproduction studies with administration of heparin sodium to pregnant rats and rabbits during organogenesis at doses up to 10,000 USP units/kg/day, approximately 10 times the maximum recommended human dose (MRHD) of 40,000 USP units/24 hours infusion (see Data). Consider the benefits and risks of HEPARIN SODIUM IN SODIUM CHLORIDE INJECTION to a pregnant woman and possible risks to the fetus when prescribing HEPARIN SODIUM IN SODIUM CHLORIDE INJECTION.

The estimated background risk of major birth defects and miscarriage for the indicated population is unknown. All pregnancies have a risk of birth defect, loss, or other adverse outcomes. In the U.S. general population, the estimated background risk of major birth defects and miscarriage in clinically recognized pregnancies is 2-4% and 15-20%, respectively.

#### Data

#### Human Data

The maternal and fetal outcomes associated with uses of heparin via various dosing methods and administration routes during pregnancy have been investigated in numerous studies. These studies generally reported normal deliveries with no maternal or fetal bleeding and no other complications.

#### Animal Data

In a published study conducted in rats and rabbits, pregnant animals received heparin intravenously during organogenesis at a dose of 10,000 USP units/kg/day, approximately 10 times the maximum human daily dose based on body weight. The

number of early resorptions increased in both species. There was no evidence of teratogenic effects.

#### 8.2 Lactation

## Risk Summary

There is no information regarding the presence of HEPARIN SODIUM IN SODIUM CHLORIDE INJECTION in human milk, the effects on the breastfed child, or the effects on milk production. Due to its large molecular weight, heparin is not likely to be excreted in human milk, and any heparin in milk would not be orally absorbed by a nursing child. The developmental and health benefits of breastfeeding should be considered along with the mother's clinical need for HEPARIN SODIUM IN SODIUM CHLORIDE INJECTION and any potential adverse effects on the breastfed child from HEPARIN SODIUM IN SODIUM CHLORIDE INJECTION or from the underlying maternal condition [see Use in Specific Populations (8.4)].

#### 8.4 Pediatric Use

There are no adequate and well controlled studies on heparin use in pediatric patients. Pediatric dosing recommendations are based on clinical experience [see Dosage and Administration (2.4)].

#### 8.5 Geriatric Use

A higher incidence of bleeding has been reported in patients over 60 years of age, especially women [see Warnings and Precautions (5.2)]. Lower doses of heparin may be indicated in these patients [see Clinical Pharmacology (12.3)].

#### 10 OVERDOSAGE

#### **Symptoms**

Bleeding is the chief sign of heparin overdosage. Nosebleeds, blood in urine or tarry stools may be noted as the first sign of bleeding. Easy bruising or petechial formations may precede frank bleeding.

#### **Treatment**

Neutralization of heparin effect:

When clinical circumstances (bleeding) require reversal of heparinization, protamine sulfate (1% solution) by slow infusion will neutralize heparin sodium. **No more than 50 mg** should be administered, **very slowly** in any 10 minute period. Each mg of protamine sulfate neutralizes approximately 100 USP Heparin Units. The amount of protamine required decreases over time as heparin is metabolized. Although the metabolism of heparin is complex, it may, for the purpose of choosing a protamine dose, be assumed to have a half-life of about ½ hour after intravenous injection.

Administration of protamine sulfate can cause severe hypotensive and anaphylactoid reactions. Because fatal reactions often resembling anaphylaxis have been reported, the drug should be given only when resuscitation techniques and treatment of anaphylactoid shock are readily available.

For additional information, the labeling of Protamine Sulfate Injection, USP products should be consulted.

#### 11 DESCRIPTION

Heparin is a heterogeneous group of straight-chain anionic mucopolysaccharides, called glycosaminoglycans possessing anticoagulant properties. It is composed of polymers of alternating derivations of  $\alpha$ -D-glucosamido (N-Sulfated O-Sulfated or N-acetylated) and O-sulfated uronic acid ( $\alpha$ -L-iduronic acid or  $\beta$ -D-glucoronic acid).

Structure of Heparin Sodium (representative subunits):

HEPARIN SODIUM IN SODIUM CHLORIDE INJECTION is a sterile preparation of heparin sodium (derived from porcine intestinal mucosa) for intravenous administration. It contains no bacteriostatic or antimicrobial agent or added buffer. The solution may contain sodium hydroxide and/or hydrochloric acid for pH adjustment. The pH range is 6.1~(5.0-7.5) and the osmolarity mOsmol/L (calc.) is 155. The potency is determined by a biological assay using a USP reference standard based on units of heparin activity per milligram.

Each mL of the 50 USP units per mL preparations contains: 50 USP units of heparin sodium, 4.5 mg sodium chloride and 0.1 mg edetate disodium, anhydrous added as a stabilizer.

Each mL of the 100 USP units per mL preparations contains: 100 USP units of heparin sodium, 4.5 mg sodium chloride and 0.1 mg edetate disodium, anhydrous added as a stabilizer.

#### 12 CLINICAL PHARMACOLOGY

#### 12.1 Mechanism of Action

Heparin inhibits reactions that lead to the clotting of blood and the formation of fibrin clots both *in vitro* and *in vivo*. Heparin acts at multiple sites in the normal coagulation system. Small amounts of heparin in combination with antithrombin III (heparin cofactor) can inhibit thrombosis by inactivating activated Factor X and inhibiting the conversion of prothrombin to thrombin. Once active thrombosis has developed, larger amounts of heparin can inhibit further coagulation by inactivating thrombin and preventing the conversion of fibrinogen to fibrin. Heparin also prevents the formation of a stable fibrin clot by inhibiting the activation of the fibrin stabilizing factor. Heparin does not have fibrinolytic activity; therefore, it will not lyse existing clots.

## 12.2 Pharmacodynamics

Bleeding time is usually unaffected by heparin. Clotting time is prolonged by full therapeutic doses of heparin; in most cases it is not measurably affected by low doses of heparin.

#### 12.3 Pharmacokinetics

## **Absorption**

Heparin is not absorbed through gastrointestinal tract and therefore administered via parenteral route. Peak plasma concentration and the onset of action are achieved immediately after intravenous administration.

#### **Distribution**

Heparin is highly bound to antithrombin, fibrinogens, globulins, serum proteases and lipoproteins. The volume of distribution is 0.07 L/kg.

#### Elimination

Metabolism

Heparin does not undergo enzymatic degradation.

#### Excretion

Heparin is mainly cleared from the circulation by liver and reticuloendothelial cells mediated uptake into extravascular space. Heparin undergoes biphasic clearance, a) rapid saturable clearance (zero order process due to binding to proteins, endothelial cells and macrophage) and b) slower first order elimination. The plasma half-life is dosedependent, and it ranges from 0.5 to 2 h.

## **Specific Populations**

Geriatric patients

Patients over 60 years of age, following similar doses of heparin, may have higher plasma levels of heparin and longer activated partial thromboplastin times (APTTs) compared with patients under 60 years of age [see Use in Specific Populations (8.5)].

#### 13 NONCLINICAL TOXICOLOGY

## 13.1 Carcinogenesis, Mutagenesis, Impairment of Fertility

Long term studies in animals to evaluate the carcinogenic potential, reproduction studies in animals to determine effects on fertility of males and females, and the studies to determine mutagenic potential have not been conducted.

#### 16 HOW SUPPLIED/STORAGE AND HANDLING

Intravenous solutions with HEPARIN SODIUM IN SODIUM CHLORIDE INJECTION are supplied in single-dose flexible plastic containers in varied sizes and concentrations as shown in the accompanying Table.

Unit of Sale	Concentration
NDC 0409-7650-62	25,000 USP units/250 mL
Case of 24 Single-dose flexible plastic containers	(100 USP units/mL)

NDC 0409-7650-30 Case of 30 Single-dose flexible plastic containers	25,000 USP units/250 mL (100 USP units/mL)
NDC 0409-7651-62 Case of 24 Single-dose flexible plastic	12,500 USP units/250 mL (50 USP units/mL)
containers <b>NDC 0409-0012-30</b>	12,500 USP units/250 mL
Case of 30 Single-dose flexible plastic containers	(50 USP units/mL)
NDC 0409-7651-03	25,000 USP units/500 mL
Case of 24 Single-dose flexible plastic containers	(50 USP units/mL)
NDC 0409-3150-20	25,000 USP units/500 mL
Case of 20 Single-dose flexible plastic containers	(50 USP units/mL)

Store at 20°C to 25°C (68°F to 77°F). [See USP Controlled Room Temperature.] Protect from freezing.

#### 17 PATIENT COUNSELING INFORMATION

## Hemorrhage

Inform patients that it may take them longer than usual to stop bleeding, that they may bruise and/or bleed more easily when they are treated with heparin, and that they should report any unusual bleeding or bruising to their physician. Hemorrhage can occur at virtually any site in patients receiving heparin. Fatal hemorrhages have occurred [see Warnings and Precautions (5.2)].

## **Prior to Surgery**

Advise patients to inform physicians and dentists that they are receiving heparin before any surgery is scheduled [see Warnings and Precautions (5.2)].

## **Heparin-Induced Thrombocytopenia**

Inform patients of the risk of heparin-induced thrombocytopenia (HIT). HIT may progress to the development of venous and arterial thromboses, a condition known as heparin-induced thrombocytopenia and thrombosis (HITT). HIT (With or Without Thrombosis) can occur up to several weeks after the discontinuation of heparin therapy [see Warnings and Precautions (5.3, 5.4)].

## Hypersensitivity

Inform patients that generalized hypersensitivity reactions have been reported. Necrosis of the skin has been reported at the site of subcutaneous injection of heparin [see Warnings and Precautions (5.7), Adverse Reactions (6.1)].

#### Other Medications

Because of the risk of hemorrhage, advise patients to inform their physicians and dentists of all medications they are taking, including non-prescription medications, and before starting any new medication [see Drug Interactions (7.2)].

This product's labeling may have been updated. For the most recent prescribing information, please visit <u>www.pfizer.com.</u>



Distributed by Hospira, Inc., Lake Forest, IL 60045 USA LAB-1392-3.0

## PRINCIPAL DISPLAY PANEL - 250 mL Bag Label - 7650

250 mL NDC 0409-7650-52

#### **HEPARIN SODIUM**

25,000 USP Units per 250 mL (100 USP Units/mL) in 0.45% Sodium Chloride Injection

EACH 100 mL CONTAINS HEPARIN
SODIUM 10,000 USP UNITS (PORCINE
INTESTINAL MUCOSA); SODIUM
CHLORIDE 0.45 g; EDETATE DISODIUM,
ANHYDROUS 10 mg ADDED AS STABILIZER.
MAY CONTAIN SODIUM HYDROXIDE
AND/OR HYDROCHLORIC ACID FOR pH
ADJUSTMENT. STERILE. NOT MADE WITH
NATURAL RUBBER LATEX.
USUAL DOSAGE: SEE INSERT.

ADDITIVES SHOULD NOT BE MADE TO THIS SOLUTION.

SINGLE DOSE CONTAINER. DISCARD UNUSED PORTION. FOR INTRAVENOUS USE ONLY.

Rx only

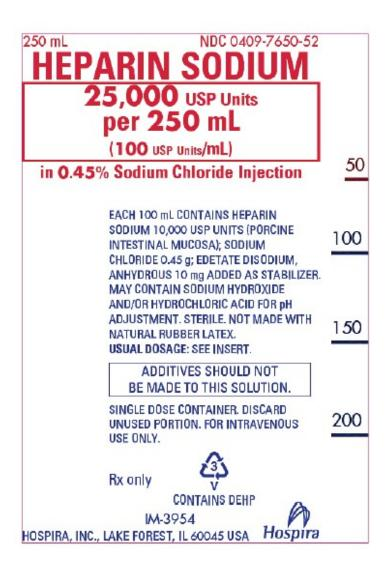
3

V

**CONTAINS DEHP** 

IM-3954

HOSPIRA, INC., LAKE FOREST, IL 60045 USA



## PRINCIPAL DISPLAY PANEL - 250 mL Bag Overwrap - 7650

#### 2 HDPE

#### TO OPEN TEAR AT NOTCH

DO NOT REMOVE FROM OVERWRAP UNTIL READY FOR USE. AFTER REMOVING THE OVERWRAP, CHECK FOR MINUTE LEAKS BY SQUEEZING CONTAINER FIRMLY. IF LEAKS ARE FOUND, DISCARD SOLUTION AS STERILITY MAY BE IMPAIRED. RECOMMENDED STORAGE: ROOM TEMPERATURE (25°C). AVOID EXCESSIVE HEAT. PROTECT FROM FREEZING. SEE INSERT.

98-4321-R14-3/98

## TO OPEN TEAR AT NOTCH



DO NOT REMOVE FROM OVERWRAP UNTIL READY FOR USE. AFTER REMOVING THE OVERWRAP, CHECK FOR MINUTE LEAKS BY SQUEEZING CONTAINER FIRMLY. IF LEAKS ARE FOUND, DISCARD SOLUTION AS STERILITY MAY BE IMPAIRED. RECOMMENDED STORAGE: ROOM TEMPERATURE (25°C). AVOID EXCESSIVE HEAT. PROTECT FROM FREEZING. SEE INSERT. 98-4321-R14-3/98

## PRINCIPAL DISPLAY PANEL - 250 mL Bag Label - 7651

250 mL NDC 0409-7651-52

12,500 USP Units / 250 mL (50 USP Units / mL)

**Heparin Sodium in** 0.45% **Sodium Chloride Injection** 

EACH 100 mL CONTAINS HEPARIN SODIUM 5,000 USP UNITS (PORCINE INTESTINAL MUCOSA); SODIUM CHLORIDE 0.45 g; EDETATE DISODIUM, ANHYDROUS 10 mg ADDED AS STABILIZER. MAY CONTAIN SODIUM HYDROXIDE AND/OR HYDROCHLORIC ACID FOR pH ADJUSTMENT. STERILE. NOT MADE WITH NATURAL RUBBER LATEX. **USUAL DOSAGE:** SEE INSERT.

ADDITIVES SHOULD NOT BE MADE TO THIS SOLUTION.

SINGLE DOSE CONTAINER. DISCARD UNUSED PORTION. FOR INTRAVENOUS USE ONLY.

**RX ONLY** 

3

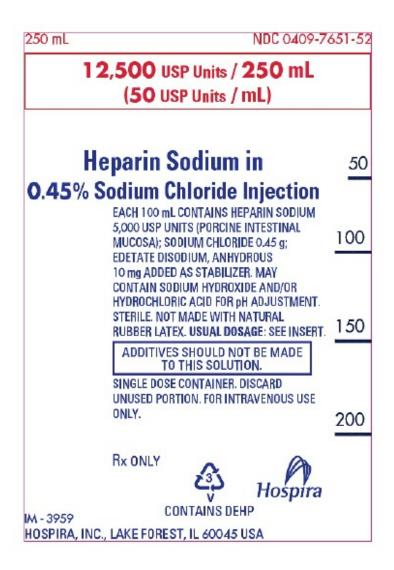
V

**CONTAINS DEHP** 

## Hospira

IM-3959

HOSPIRA, INC., LAKE FOREST, IL 60045 USA



## PRINCIPAL DISPLAY PANEL - 250 mL Bag Overwrap - 7651

## 2 HDPE

#### TO OPEN TEAR AT NOTCH

DO NOT REMOVE FROM OVERWRAP UNTIL READY FOR USE. AFTER REMOVING THE OVERWRAP, CHECK FOR MINUTE LEAKS BY SQUEEZING CONTAINER FIRMLY. IF LEAKS ARE FOUND, DISCARD SOLUTION AS STERILITY MAY BE IMPAIRED. RECOMMENDED STORAGE: ROOM TEMPERATURE (25°C). AVOID EXCESSIVE HEAT. PROTECT FROM FREEZING. SEE INSERT.

98-4321-R14-3/98

## TO OPEN TEAR AT NOTCH



DO NOT REMOVE FROM OVERWRAP UNTIL READY FOR USE. AFTER REMOVING THE OVERWRAP, CHECK FOR MINUTE LEAKS BY SQUEEZING CONTAINER FIRMLY. IF LEAKS ARE FOUND, DISCARD SOLUTION AS STERILITY MAY BE IMPAIRED. RECOMMENDED STORAGE: ROOM TEMPERATURE (25°C). AVOID EXCESSIVE HEAT. PROTECT FROM FREEZING. SEE INSERT. 98-4321-R14-3/98

## PRINCIPAL DISPLAY PANEL - 500 mL Bag Label - 7651

500 mL **25,000 USP Units / 500 mL (50 USP Units / mL)** NDC 0409-7651-13

# Heparin Sodium in 0.45% Sodium Chloride Injection

EACH 100 mL CONTAINS HEPARIN SODIUM 5,000 USP UNITS (PORCINE INTESTINAL MUCOSA); SODIUM CHLORIDE 0.45 g; EDETATE DISODIUM, ANHYDROUS 10 mg ADDED AS STABILIZER. MAY CONTAIN SODIUM HYDROXIDE AND/OR HYDROCHLORIC ACID FOR pH ADJUSTMENT. STERILE. NOT MADE WITH NATURAL RUBBER LATEX. **USUAL DOSAGE:** SEE INSERT.

ADDITIVES SHOULD NOT BE MADE TO THIS SOLUTION.

SINGLE DOSE CONTAINER. DISCARD UNUSED PORTION. FOR INTRAVENOUS USE ONLY.

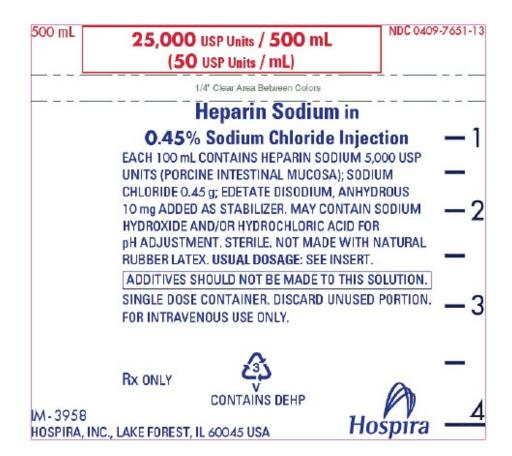
**RX ONLY** 

3 V

**CONTAINS DEHP** 

IM-3958

HOSPIRA, INC., LAKE FOREST, IL 60045 USA



## PRINCIPAL DISPLAY PANEL - 500 mL Bag Overwrap - 7651

## 2 HDPE

#### TO OPEN TEAR AT NOTCH

DO NOT REMOVE FROM OVERWRAP UNTIL READY FOR USE. AFTER REMOVING THE OVERWRAP, CHECK FOR MINUTE LEAKS BY SQUEEZING CONTAINER FIRMLY. IF LEAKS ARE FOUND, DISCARD SOLUTION AS STERILITY MAY BE IMPAIRED. RECOMMENDED STORAGE: ROOM TEMPERATURE (25°C). AVOID EXCESSIVE HEAT. PROTECT FROM FREEZING. SEE INSERT.

98-4321-R14-3/98



## PRINCIPAL DISPLAY PANEL - 500 mL Bag Label - 3150

500mL NDC 0409-3150-05

25,000 USP Units / 500 mL (50 USP Units / mL)

Heparin Sodium 25,000 USP Units / 500 mL

(50 USP Units / mL)

in 0.45% Sodium Chloride Injection

Each 100 mL contains Heparin Sodium 5,000 USP Units (Porcine Intestinal Mucosa); Sodium Chloride 0.45 g; Edetate Disodium, Anhydrous 10 mg added as stabilizer. May contain Sodium Hydroxide and/or Hydrochloric Acid for pH adjustment. Sterile. Not made with natural rubber latex. Recommended dosage: See prescribing information. Additives should not be made to this solution. Single dose container. Discard unused portion. For Intravenous Use only. Inspect bag by squeezing firmly. If leaks are found, discard. Store at 20°C to 25°C (68°F to 77°F). [See USP Controlled Room Temperature.] Protect from freezing. Do not remove from overwrap until ready for use.

**RX ONLY** 

5 PP

Distributed by Hospira, Inc., Lake Forest, IL 60045 USA



## PRINCIPAL DISPLAY PANEL - 250 mL Bag Label - 7650

250mL NDC 0409-7650-05

## Heparin Sodium 25,000 USP Units / 250 mL

(100 USP Units / mL)

in 0.45% Sodium Chloride Injection

Each 100 mL contains Heparin Sodium 10,000 USP Units (Porcine Intestinal Mucosa); Sodium Chloride 0.45 g; Edetate Disodium, Anhydrous 10 mg added as stabilizer. May contain Sodium Hydroxide and/or Hydrochloric Acid for pH adjustment.

Sterile. Not made with natural rubber latex.

Recommended dosage: See prescribing information.

Additives should not be made to this solution.

Single dose container. Discard unused portion.

For Intravenous Use only.

Check for minute leaks. If leaks are found, discard.

Store at 20°C to 25°C (68°F to 77°F). [See USP Controlled Room

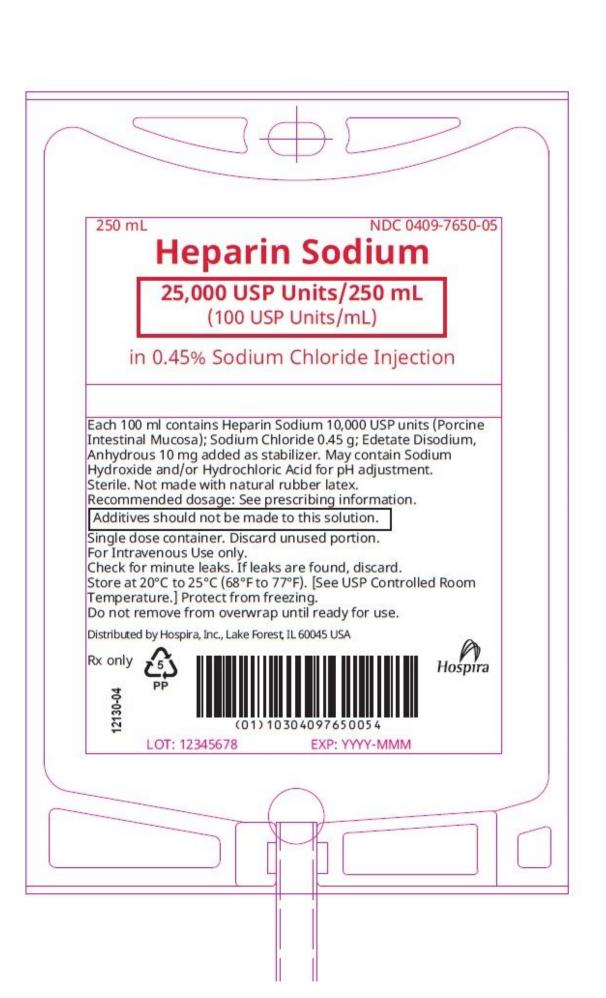
Temperature.] Protect from freezing.

Do not remove from overwrap until ready for use.

Distributed by Hospira, Inc., Lake Forest, IL 60045 USA

**Rx ONLY** 

5 PP



## PRINCIPAL DISPLAY PANEL - 250 mL Bag Label - 0012

250mL NDC 0409-0012-02

#### 12,500 USP Units / 250 mL

(50 USP Units / mL)

#### **Heparin Sodium** in

0.45% Sodium Chloride Injection

Each 100 mL contains Heparin Sodium 5,000 USP Units (Porcine Intestinal Mucosa); Sodium Chloride 0.45 g; Edetate Disodium, Anhydrous 10 mg added as stabilizer. May contain Sodium Hydroxide and/or Hydrochloric Acid for pH adjustment.

Sterile. Not made with natural rubber latex.

Recommended dosage: See prescribing information.

Additives should not be made to this solution.

Single dose container. Discard unused portion.

For Intravenous Use only.

Check for minute leaks. If leaks are found, discard.

Store at 20°C to 25°C (68°F to 77°F). [See USP Controlled

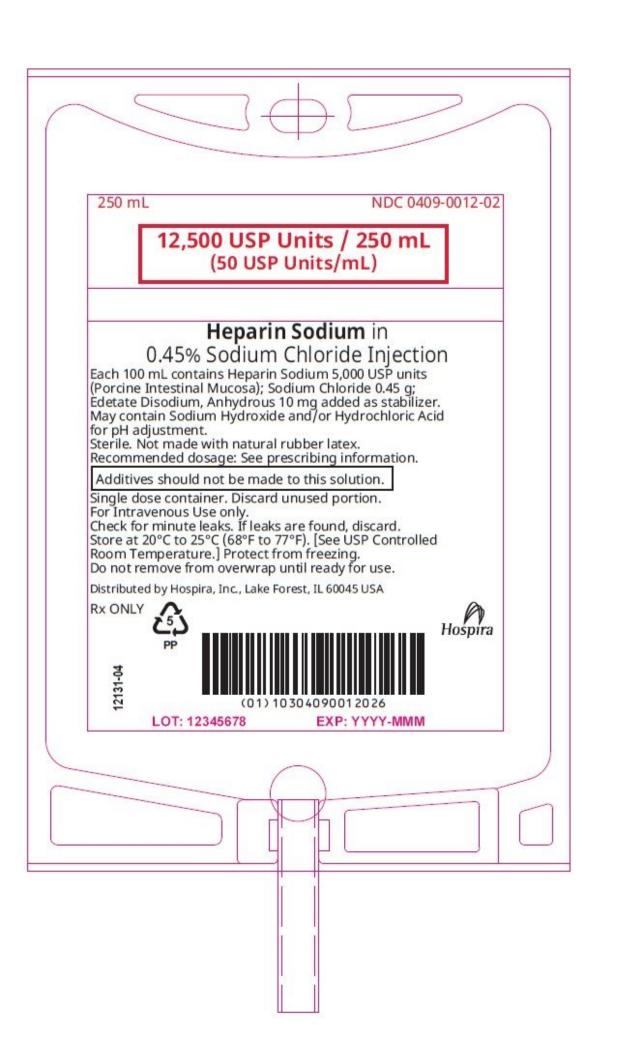
Room Temperature.] Protect from freezing.

Do not remove from overwrap until ready for use.

Distributed by Hospira, Inc., Lake Forest, IL 60045 USA

**RX ONLY** 

5 PP



## **HEPARIN SODIUM**

heparin sodium injection, solution

Product	Intorm	STION
PIUUULL		alivii

Product Type	HUMAN PRESCRIPTION DRUG	Item Code (Source)	NDC:0409-7650
--------------	-------------------------	--------------------	---------------

Route of Administration INTRAVENOUS

Active Ingredient/Active Moiety			
Ingredient Name	Basis of Strength	Strength	
HEPARIN SODIUM (UNII: ZZ45AB24CA) (HEPARIN - UNII:T2410KM04A)	HEPARIN	10000 [USP'U] in 100 mL	

Inactive Ingredients			
Ingredient Name	Strength		
SODIUM CHLORIDE (UNII: 451W47IQ8X)	0.45 g in 100 mL		
EDETATE DISODIUM ANHYDROUS (UNII: 8NLQ36F6MM)	10 mg in 100 mL		
SODIUM HYDROXIDE (UNII: 55X04QC32I)			
HYDROCHLORIC ACID (UNII: QTT17582CB)			
WATER (UNII: 059QF0KO0R)			

P	Packaging				
#	Item Code	Package Description	Marketing Start Date	Marketing End Date	
1	NDC:0409-7650- 62	24 in 1 CASE	06/30/2005		
1		1 in 1 POUCH			
1	NDC:0409-7650- 52	250 mL in 1 BAG; Type 0: Not a Combination Product			
2	NDC:0409-7650- 30	30 in 1 CASE	01/30/2023		
2		1 in 1 POUCH			
2	NDC:0409-7650- 05	250 mL in 1 BAG; Type 0: Not a Combination Product			

Marketing Information				
Marketing Application Number or Monograph Marketing Start Marketing End Category Citation Date Date				
NDA	NDA018916	06/30/2005		

## **HEPARIN SODIUM**

heparin sodium injection, solution

Product Information					
Product Type	HUMAN PRESCRIPTION DRUG	Item Code (Source)	NDC:0409-7651		
Route of Administration	INTRAVENOUS				

Active Ingredient/Active Moiety			
Ingredient Name	<b>Basis of Strength</b>	Strength	
HEPARIN SODIUM (UNII: ZZ45AB24CA) (HEPARIN - UNII:T2410KM04A)	HEPARIN	5000 [USP'U] in 100 mL	

Inactive Ingredients				
Ingredient Name	Strength			
SODIUM CHLORIDE (UNII: 451W47IQ8X)	0.45 g in 100 mL			
EDETATE DISODIUM ANHYDROUS (UNII: 8NLQ36F6MM)	10 mg in 100 mL			
SODIUM HYDROXIDE (UNII: 55X04QC32I)				
HYDROCHLORIC ACID (UNII: QTT17582CB)				
WATER (UNII: 059QF0KO0R)				

P	Packaging				
#	Item Code	Package Description	Marketing Start Date	Marketing End Date	
1	NDC:0409-7651- 62	24 in 1 CASE	08/01/2005	06/01/2023	
1		1 in 1 POUCH			
1	NDC:0409-7651- 52	250 mL in 1 BAG; Type 0: Not a Combination Product			
2	NDC:0409-7651- 03	24 in 1 CASE	06/21/2005	05/01/2023	
2		1 in 1 POUCH			
2	NDC:0409-7651- 13	500 mL in 1 BAG; Type 0: Not a Combination Product			

Marketing Information				
Marketing Application Number or Monograph Marketing Start Marketing End Category Citation Date Date				
NDA	NDA018916	06/21/2005	06/01/2023	

## **HEPARIN SODIUM**

heparin sodium injection, solution

Product Information				
Product Type	HUMAN PRESCRIPTION DRUG	Item Code (Source)	NDC:0409-0012	
Route of Administration	INTRAVENOUS			

Active Ingredient/Active Moiety				
Ingredient Name	<b>Basis of Strength</b>	Strength		

Inactive Ingredients				
Ingredient Name	Strength			
SODIUM CHLORIDE (UNII: 451W47IQ8X)	0.45 g in 100 mL			
EDETATE DISODIUM ANHYDROUS (UNII: 8NLQ36F6MM)	10 mg in 100 mL			
SODIUM HYDROXIDE (UNII: 55X04QC32I)				
HYDROCHLORIC ACID (UNII: QTT17582CB)				
WATER (UNII: 059QF0KO0R)				

P	Packaging				
#	Item Code	Package Description	Marketing Start Date	Marketing End Date	
1	NDC:0409-0012- 30	30 in 1 CASE	02/27/2023		
1		1 in 1 POUCH			
1	NDC:0409-0012- 02	250 mL in 1 BAG; Type 0: Not a Combination Product			

Marketing Information				
Marketing Application Number or Monograph Marketing Start Marketing End Category Citation Date Date				
NDA	NDA018916	02/27/2023		

## **HEPARIN SODIUM**

heparin sodium injection, solution

Product Information					
Product Type	HUMAN PRESCRIPTION DRUG	Item Code (Source)	NDC:0409-3150		
Route of Administration	INTRAVENOUS				

Active Ingredient/Active Moiety			
Ingredient Name	<b>Basis of Strength</b>	Strength	
HEPARIN SODIUM (UNII: ZZ45AB24CA) (HEPARIN - UNII:T2410KM04A)	HEPARIN	5000 [USP'U] in 100 mL	

Inactive Ingredients				
Ingredient Name	Strength			
SODIUM CHLORIDE (UNII: 451W47IQ8X)	0.45 g in 100 mL			
EDETATE DISODIUM ANHYDROUS (UNII: 8NLQ36F6MM)	10 mg in 100 mL			
SODIUM HYDROXIDE (UNII: 55X04QC32I)				
HYDROCHLORIC ACID (UNII: QTT17582CB)				
WATER (UNII: 059QF0KO0R)				

Packaging					
#	Item Code	Package Description	Marketing Start Date	Marketing End Date	
1	NDC:0409-3150- 20	20 in 1 CASE	01/03/2023		
1		1 in 1 POUCH			
1	NDC:0409-3150- 05	500 mL in 1 BAG; Type 0: Not a Combination Product			

Marketing Information				
Marketing Category	Application Number or Monograph Citation	Marketing Start Date	Marketing End Date	
NDA	NDA018916	01/03/2023		

# Labeler - Hospira, Inc. (141588017)

Establishment			
Name	Address	ID/FEI	Business Operations
Hospira, Inc.		827731089	ANALYSIS(0409-7650, 0409-7651, 0409-0012, 0409-3150)

Establishment			
Name	Address	ID/FEI	Business Operations
Hospira, Inc.		093132819	ANALYSIS(0409-7650, 0409-7651) , LABEL(0409-7650, 0409-7651) , MANUFACTURE(0409-7650, 0409-7651) , PACK(0409-7650, 0409-7651)

Establishment			
Name	Address	ID/FEI	Business Operations
Hospira, Inc.		030606222	ANALYSIS(0409-7650, 0409-7651, 0409-0012, 0409-3150)

Revised: 1/2024 Hospira, Inc.