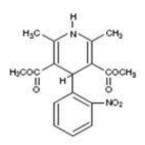
NIFEDIPINE- nifedipine capsule Lupin Pharmaceuticals Inc

Nifedipine Capsules

DESCRIPTION

Nifedipine is an antianginal drug belonging to a class of pharmacological agents, the calcium channel blockers. Nifedipine is 3,5-pyridinedicarboxylic acid, 1,4-dihydro-2,6-dimethyl-4-(2-nitrophenyl)-, dimethyl ester, C ₁₇H ₁₈N ₂O ₆, and has the structural formula:



Nifedipine is a yellow crystalline substance, practically insoluble in water but soluble in ethanol. It has a molecular weight of 346.3. Nifedipine capsules are formulated as soft gelatin capsules for oral administration each containing 10 mg nifedipine.

Inert ingredients in the formulation are: FD&C blue number 1 lake, gelatin, glycerin, isobutyl alcohol, menthol, polyethylene glycol, polyvinylpyrrolidone, red iron oxide, shellac, sorbitol, sorbitans, titanium dioxide and water.

CLINICAL PHARMACOLOGY

Nifedipine is a calcium ion influx inhibitor (slow-channel blocker or calcium ion antagonist) and inhibits the transmembrane influx of calcium ions into cardiac muscle and smooth muscle. The contractile processes of cardiac muscle and vascular smooth muscle are dependent upon the movement of extracellular calcium ions into these cells through specific ion channels. Nifedipine selectively inhibits calcium ion influx across the cell membrane of cardiac muscle and vascular smooth muscle without changing serum calcium concentrations.

Mechanism of Action

The precise means by which this inhibition relieves angina has not been fully determined, but includes at least the following two mechanisms:

1) Relaxation and Prevention of Coronary Artery Spasm

Nifedipine dilates the main coronary arteries and coronary arterioles, both in normal and ischemic regions, and is a potent inhibitor of coronary artery spasm, whether spontaneous or ergonovine-induced. This property increases myocardial oxygen delivery in patients with coronary artery spasm, and is responsible for the effectiveness of nifedipine in vasospastic (Prinzmetal's or variant) angina. Whether this effect plays any role in classical angina is not clear, but studies of exercise tolerance have not shown an increase in the maximum exercise rate-pressure product, a widely accepted measure of oxygen utilization. This suggests that, in general, relief of spasm or dilation of coronary arteries is not an important factor in classical angina.

2) Reduction of Oxygen Utilization

Nifedipine regularly reduces arterial pressure at rest and at a given level of exercise by dilating peripheral arterioles and reducing the total peripheral resistance (afterload) against which the heart works. This unloading of the heart reduces myocardial energy consumption and oxygen requirements and probably accounts for the effectiveness of nifedipine in chronic stable angina.

Pharmacokinetics and Metabolism

Nifedipine is rapidly and fully absorbed after oral administration. The drug is detectable in serum 10 minutes after oral administration, and peak blood levels occur in approximately 30 minutes. Bioavailability is proportional to dose from 10 to 30 mg; half-life does not change significantly with dose. There is little difference in relative bioavailability when nifedipine capsules are given orally and either swallowed whole, bitten and swallowed, or bitten and held sublingually. However, biting through the capsule prior to swallowing does result in slightly earlier plasma concentrations (27 ng/mL 10 minutes after 10 mg) than if capsules are swallowed intact. It is highly bound by serum proteins. Nifedipine is extensively converted to inactive metabolites and approximately 80 percent of nifedipine and metabolites are eliminated via the kidneys. The half-life of nifedipine in plasma is approximately two hours. Since hepatic biotransformation is the predominant route for the disposition of nifedipine, the pharmacokinetics may be altered in patients with chronic liver disease. Patients with hepatic impairment (liver cirrhosis) have a longer disposition half-life and higher bioavailability of nifedipine than healthy volunteers. The degree of serum protein binding of nifedipine is high (92–98%). Protein binding may be greatly reduced in patients with renal or hepatic impairment.

In healthy subjects, the elimination half-life of a BID sustained release nifedipine formulation [that was neither Nifedipine Capsules nor Nifedipine Extended Release Tablets] was longer in elderly subjects (6.7 h) compared to young subjects (3.8 h) following oral administration. A decreased clearance was also observed in the elderly (348 mL/min) following intravenous administration.

Co-administration of nifedipine with grapefruit juice resulted in approximately a 2-fold increase in nifedipine AUC and Cmax with no change in half-life. The increased plasma concentrations are most likely due to inhibition of CYP 3A4 related first-pass metabolism.

Hemodynamics

Like other slow-channel blockers, nifedipine exerts a negative inotropic effect on isolated myocardial tissue. This is rarely, if ever, seen in intact animals or man, probably because of reflex responses to its vasodilating effects. In man, nifedipine causes decreased peripheral vascular resistance and a fall in systolic and diastolic pressure, usually modest (5–10mm Hg systolic), but sometimes larger. There is usually a small increase in heart rate, a reflex response to vasodilation. Measurements of cardiac function in patients with normal ventricular function have generally found a small increase in cardiac index without major effects on ejection fraction, left ventricular end diastolic pressure (LVEDP) or volume (LVEDV). In patients with impaired ventricular function, most acute studies have shown some increase in ejection fraction and reduction in left ventricular filling pressure.

Electrophysiologic Effects

Although, like other members of its class, nifedipine decreases sinoatrial node function and atrioventricular conduction in isolated myocardial preparations, such effects have not been seen in studies in intact animals or in man. In formal electrophysiologic studies, predominantly in patients with normal conduction systems, nifedipine has had no tendency to prolong atrioventricular conduction, prolong sinus node recovery time, or slow sinus rate.

INDICATIONS AND USAGE

I. Vasospastic Angina

Nifedipine is indicated for the management of vasospastic angina confirmed by any of the following

criteria: 1) classical pattern of angina at rest accompanied by ST segment elevation, 2) angina or coronary artery spasm provoked by ergonovine, or 3) angiographically demonstrated coronary artery spasm. In those patients who have had angiography, the presence of significant fixed obstructive disease is not incompatible with the diagnosis of vasospastic angina, provided that the above criteria are satisfied. Nifedipine may also be used where the clinical presentation suggests a possible vasospastic component but where vasospasm has not been confirmed, e.g., where pain has a variable threshold on exertion or when angina is refractory to nitrates and/or adequate doses of beta blockers.

II. Chronic Stable Angina (Classical Effort-Associated Angina)

Nifedipine is indicated for the management of chronic stable angina (effort-associated angina) without evidence of vasospasm in patients who remain symptomatic despite adequate doses of beta blockers and/or organic nitrates or who cannot tolerate those agents. In chronic stable angina (effort-associated angina) nifedipine has been effective in controlled trials of up to eight weeks duration in reducing angina frequency and increasing exercise tolerance, but confirmation of sustained effectiveness and evaluation of long-term safety in these patients are incomplete. Controlled studies in small numbers of patients suggest concomitant use of nifedipine and betablocking agents may be beneficial in patients with chronic stable angina, but available information is not sufficient to predict with confidence the effects of concurrent treatment, especially in patients with compromised left ventricular function or cardiac conduction abnormalities. When introducing such concomitant therapy, care must be taken to monitor blood pressure closely since severe hypotension can occur from the combined effects of the drugs. (See WARNINGS).

CONTRAINDICATIONS

Known hypersensitivity reaction to nifedipine.

WARNINGS

Excessive Hypotension

Although, in most patients, the hypotensive effect of nifedipine is modest and well tolerated, occasional patients have had excessive and poorly tolerated hypotension. These responses have usually occurred during initial titration or at the time of subsequent upward dosage adjustment. Although patients have rarely experienced excessive hypotension on nifedipine alone, this may be more common in patients on concomitant beta-blocker therapy. Although not approved for this purpose, nifedipine and other immediate-release nifedipine capsules have been used (orally and sublingually) for acute reduction of blood pressure. Several well-documented reports describe cases of profound hypotension, myocardial infarction, and death when immediate-release nifedipine was used in this way. **Nifedipine capsules should not be used for the acute reduction of blood pressure.**

Nifedipine and other immediate-release nifedipine capsules have also been used for the long-term control of essential hypertension, although no properly-controlled studies have been conducted to define an appropriate dose or dose interval for such treatment. **Nifedipine capsules should not be used for the control of essential hypertension.**

Several well-controlled, randomized trials studied the use of immediate-release nifedipine in patients who had just sustained myocardial infarctions. In none of these trials did immediate-release nifedipine appear to provide any benefit. In some of the trials, patients who received immediate-release nifedipine had significantly worse outcomes than patients who received placebo. **Nifedipine capsules should not be administered within the first week or two after myocardial infarction, and they should also be avoided in the setting of acute coronary syndrome (when infarction may be imminent).**

Severe hypotension and/or increased fluid volume requirements have been reported in patients receiving nifedipine together with a beta-blocking agent who underwent coronary artery bypass surgery using high dose fentanyl anesthesia. The interaction with high dose fentanyl appears to be due to the

combination of nifedipine and a beta blocker, but the possibility that it may occur with nifedipine alone, with low doses of fentanyl, in other surgical procedures, or with other narcotic analgesics cannot be ruled out. In nifedipine treated patients where surgery using high dose fentanyl anesthesia is contemplated, the physician should be aware of these potential problems and, if the patient's condition permits, sufficient time (at least 36 hours) should be allowed for nifedipine to be washed out of the body prior to surgery.

Increased Angina and/or Myocardial Infarction

Rarely, patients, particularly those who have severe obstructive coronary artery disease, have developed well documented increased frequency, duration and/or severity of angina or acute myocardial infarction on starting nifedipine or at the time of dosage increase. The mechanism of this effect is not established.

Beta Blocker Withdrawal

Patients recently withdrawn from beta blockers may develop a withdrawal syndrome with increased angina, probably related to increased sensitivity to catecholamines. Initiation of nifedipine treatment will not prevent this occurrence and might be expected to exacerbate it by provoking reflex catecholamine release. There have been occasional reports of increased angina in a setting of beta blocker withdrawal and nifedipine initiation. It is important to taper beta blockers if possible, rather than stopping them abruptly before beginning nifedipine.

Congestive Heart Failure

Rarely, patients, usually receiving a beta blocker, have developed heart failure after beginning nifedipine. Patients with tight aortic stenosis may be at greater risk for such an event, as the unloading effect of nifedipine would be expected to be of less benefit to these patients, owing to their fixed impedance to flow across the aortic valve.

PRECAUTIONS

General

Hypotension

Because nifedipine decreases peripheral vascular resistance, careful monitoring of blood pressure during the initial administration and titration of nifedipine is suggested. Close observation is especially recommended for patients already taking medications that are known to lower blood pressure. (See WARNINGS).

Peripheral Edema

Mild to moderate peripheral edema, typically associated with arterial vasodilation and not due to left ventricular dysfunction, occurs in about one in ten patients treated with nifedipine. This edema occurs primarily in the lower extremities and usually responds to diuretic therapy. With patients whose angina is complicated by congestive heart failure, care should be taken to differentiate this peripheral edema from the effects of increasing left ventricular dysfunction.

Laboratory Tests

Rare, usually transient, but occasionally significant elevations of enzymes such as alkaline phosphatase, CPK, LDH, SGOT and SGPT have been noted. The relationship to nifedipine therapy is uncertain in most cases, but probable in some. These laboratory abnormalities have rarely been associated with clinical symptoms; however, cholestasis with or without jaundice has been reported. Rare instances of allergic hepatitis have been reported.

Nifedipine, like other calcium channel blockers, decreases platelet aggregation *in vitro*. Limited clinical studies have demonstrated a moderate but statistically significant decrease in platelet aggregation and an

increase in bleeding time in some nifedipine patients. This is thought to be a function of inhibition of calcium transport across the platelet membrane. No clinical significance for these findings has been demonstrated.

Positive direct Coombs Test with/without hemolytic anemia has been reported but a causal relationship between nifedipine administration and positivity of this laboratory test, including hemolysis, could not be determined.

Although nifedipine has been used safely in patients with renal dysfunction and has been reported to exert a beneficial effect, in certain cases, rare, reversible elevations in BUN and serum creatinine have been reported in patients with pre-existing chronic renal insufficiency. The relationship to nifedipine therapy is uncertain in most cases but probable in some.

Drug Interactions

Beta-adrenergic blocking agents

(See INDICATIONS AND USAGE and WARNINGS). Experience in over 1400 patients in a noncomparative clinical trial has shown that concomitant administration of nifedipine and beta-blocking agents is usually well tolerated, but there have been occasional literature reports suggesting that the combination may increase the likelihood of congestive heart failure, severe hypotension or exacerbation of angina.

Long-acting nitrates

Nifedipine may be safely co-administered with nitrates, but there have been no controlled studies to evaluate the antianginal effectiveness of this combination.

Digitalis

Since there have been isolated reports of patients with elevated digoxin levels, and there is a possible interaction between digoxin and nifedipine, it is recommended that digoxin levels be monitored when initiating, adjusting, and discontinuing nifedipine to avoid possible over- or under-digitalization.

Quinidine

There have been rare reports of an interaction between quinidine and nifedipine (with a decreased plasma level of quinidine).

Coumarin anticoagulants

There have been rare reports of increased prothrombin time in patients taking coumarin anticoagulants to whom nifedipine was administered. However, the relationship to nifedipine therapy is uncertain.

Cimetidine

A study in six healthy volunteers has shown a significant increase in peak nifedipine plasma levels (80%) and area-under-the-curve (74%) after a one week course of cimetidine at 1000 mg per day and nifedipine at 40 mg per day. Ranitidine produced smaller, non-significant increases. The effect may be mediated by the known inhibition of cimetidine on hepatic cytochrome P-450, the enzyme system probably responsible for the first-pass metabolism of nifedipine. If nifedipine therapy is initiated in a patient currently receiving cimetidine, cautious titration is advised.

Other Interactions

Grapefruit Juice

Co-administration of nifedipine with grapefruit juice resulted in approximately a 2-fold increase in nifedipine AUC and Cmax with no change in half-life. The increased plasma concentrations are most likely due to inhibition of CYP 3A4 related first-pass metabolism. Co-administration of nifedipine with grapefruit juice is to be avoided.

Carcinogenesis, Mutagenesis, Impairment of Fertility

Nifedipine was administered orally to rats for two years and was not shown to be carcinogenic. When given to rats prior to mating, nifedipine caused reduced fertility at a dose approximately 30 times the maximum recommended human dose. There is a literature report of reversible reduction in the ability of human sperm obtained from a limited number of infertile men taking recommended doses of nifedipine to bind to and fertilize an ovum *in vitro*. *In vivo* mutagenicity studies were negative.

Pregnancy

Pregnancy Category C

Nifedipine has been shown to produce teratogenic findings in rats and rabbits, including digital anomalies similar to those reported for phenytoin. Digital anomalies have been reported to occur with other members of the dihydropyridine class and are possibly a result of compromised uterine blood flow. Nifedipine administration was associated with a variety of embryotoxic, placentotoxic, and fetotoxic effects, including stunted fetuses (rats, mice, rabbits), rib deformities (mice), cleft palate (mice), small placentas and underdeveloped chorionic villi (monkeys), embryonic and fetal deaths (rats, mice, rabbits), and prolonged pregnancy/decreased neonatal survival (rats; not evaluated in other species). On a mg/kg basis, all of the doses associated with the teratogenic embryotoxic or fetotoxic effects in animals were higher (3.5 to 42 times) than the maximum recommended human dose of 120 mg/day. On a mg/m² basis, some doses were higher and some were lower than the maximum recommended human dose but all are within an order of magnitude of it. The doses associated with placentotoxic effects in monkeys were equivalent to or lower than the maximum recommended human dose on a mg/m² basis.

There are no adequate and well-controlled studies in pregnant women. Nifedipine should be used during pregnancy only if the potential benefit justifies the potential risk to the fetus.

Pediatric Use

Safety and effectiveness in pediatric patients have not been established. Use in pediatric population is not recommended.

Geriatric Use

Although small pharmacokinetic studies have identified an increased half-life and increased Cmax and AUC (See CLINICAL PHARMACOLOGY: Pharmacokinetics and Metabolism), clinical studies of nifedipine did not include sufficient numbers of subjects aged 65 and over to determine whether they respond differently from younger subjects. Other reported clinical experience has not identified differences in response between the elderly and younger patients. In general, dose selection for an elderly patient should be cautious, usually starting at the low end of the dosing range, reflecting the greater frequency of decreased hepatic, renal or cardiac function, and of concomitant disease or other drug therapy.

ADVERSE REACTIONS

In multiple-dose U.S. and foreign controlled studies in which adverse reactions were reported spontaneously, adverse effects were frequent but generally not serious and rarely required discontinuation of therapy or dosage adjustment. Most were expected consequences of the vasodilator effects of nifedipine.

Nifedipine (%)		Placebo (%)
Adverse Effect	(N=226)	(N=235)
Dizziness, lightheadedness, giddiness	27	15
Flushing, heat sensation	25	8

Headache	23	20
Weakness	12	10
Nausea, heartburn	11	8
Muscle cramps, tremor	8	3
Peripheral edema	7	1
Nervousness, mood changes	7	4
Palpitation	7	5
Dyspnea, cough, wheezing	6	3
Nasal congestion, sore throat	6	8

There is also a large uncontrolled experience in over 2100 patients in the United States. Most of the patients had vasospastic or resistant angina pectoris, and about half had concomitant treatment with beta-adrenergic blocking agents. The most common adverse events were:

Incidence Approximately 10%

Cardiovascular: peripheral edema

Central Nervous System: dizziness or lightheadedness

Gastrointestinal: nausea

Systemic: headache and flushing, weakness

Incidence Approximately 5%

Cardiovascular: transient hypotension

Incidence 2% or Less

Cardiovascular: palpitation

Respiratory: nasal and chest congestion, shortness of breath

Gastrointestinal: diarrhea, constipation, cramps, flatulence

Musculoskeletal: inflammation, joint stiffness, muscle cramps

Central Nervous System: shakiness, nervousness, jitteriness, sleep disturbances, blurred vision, difficulties in balance

Other: dermatitis, pruritus, urticaria, fever, sweating, chills, sexual difficulties

Incidence Approximately 0.5%

Cardiovascular: syncope (mostly with initial dosing and/or an increase in dose), erythromelalgia

Incidence Less Than 0.5%

Hematologic: thrombocytopenia, anemia, leukopenia, purpura

Gastrointestinal: allergic hepatitis

Face and Throat: angioedema (mostly oropharyngeal edema with breathing difficulty in a few patients),

gingival hyperplasia

CNS: depression, paranoid syndrome

Special Senses: transient blindness at the peak of plasma level, tinnitus

Urogenital: nocturia, polyuria

Other: arthritis with ANA (+), exfoliative dermatitis, gynecomastia

Musculoskeletal: myalgia

Several of these side effects appear to be dose related. Peripheral edema occurred in about one in 25 patients at doses less than 60 mg per day and in about one patient in eight at 120 mg per day or more. Transient hypotension, generally of mild to moderate severity and seldom requiring discontinuation of therapy, occurred in one of 50 patients at less than 60 mg per day and in one of 20 patients at 120 mg per day or more.

Very rarely, introduction of nifedipine therapy was associated with an increase in anginal pain, possibly due to associated hypotension. Transient unilateral loss of vision has also occurred.

In addition, more serious adverse events were observed, not readily distinguishable from the natural history of the disease in these patients. It remains possible, however, that some or many of these events were drug related. Myocardial infarction occurred in about 4% of patients and congestive heart failure or pulmonary edema in about 2%. Ventricular arrhythmias or conduction disturbances each occurred in fewer than 0.5% of patients.

In a subgroup of over 1000 patients receiving nifedipine with concomitant beta blocker therapy, the pattern and incidence of adverse experiences was not different from that of the entire group of nifedipine treated patients. (See PRECAUTIONS). In a subgroup of approximately 250 patients with a diagnosis of congestive heart failure as well as angina pectoris (about 10% of the total patient population), dizziness or lightheadedness, peripheral edema, headache or flushing each occurred in one in eight patients. Hypotension occurred in about one in 20 patients. Syncope occurred in approximately one patient in 250. Myocardial infarction or symptoms of congestive heart failure each occurred in about one patient in 15. Atrial or ventricular dysrhythmias each occurred in about one patient in 150.

In post-marketing experience, there have been rare reports of exfoliative dermatitis caused by nifedipine. There have been rare reports of exfoliative or bullous skin adverse events (such as erythema multiforme, Stevens-Johnson Syndrome, and toxic epidermal necrolysis) and photosensitivity reactions.

OVERDOSAGE

Experience with nifedipine overdosage is limited. Generally, overdosage with nifedipine leading to pronounced hypotension calls for active cardiovascular support including monitoring of cardiovascular and respiratory function, elevation of extremities, and judicious use of calcium infusion, pressor agents and fluids. Clearance of nifedipine would be expected to be prolonged in patients with impaired liver function. Since nifedipine is highly protein bound, dialysis is not likely to be of any benefit; however, plasmapheresis may be beneficial.

DOSAGE AND ADMINISTRATION

The dosage of nifedipine needed to suppress angina and that can be tolerated by the patient must be established by titration. Excessive doses can result in hypotension.

Therapy should be initiated with the 10 mg capsule. The starting dose is one 10 mg capsule, swallowed whole, 3 times/day. The usual effective dose range is 10–20 mg three times daily. Some patients, especially those with evidence of coronary artery spasm, respond only to higher doses, more frequent administration, or both. In such patients, doses of 20–30 mg three or four times daily may be effective. Doses above 120 mg daily are rarely necessary. More than 180 mg per day is not recommended.

In most cases, nifedipine titration should proceed over a 7–14 day period so that the physician can assess the response to each dose level andmonitor the blood pressure before proceeding to higher doses.

If symptoms so warrant, titration may proceed more rapidly provided that the patient is assessed frequently. Based on the patient's physical activity level, attack frequency, and sublingual nitroglycerin consumption, the dose of nifedipine may be increased from 10 mg t.i.d. to 20 mg t.i.d. and then to 30 mg t.i.d. over a three-day period.

In hospitalized patients under close observation, the dose may be increased in 10 mg increments over four- to six-hour periods as required to control pain and arrhythmias due to ischemia. A single dose should rarely exceed 30 mg.

Co-administration of nifedipine with grapefruit juice is to be avoided (See CLINICAL PHARMACOLOGY and PRECAUTIONS: Other Interactions).

No "rebound effect" has been observed upon discontinuation of nifedipine. However, if discontinuation of nifedipine is necessary, sound clinical practice suggests that the dosage should be decreased gradually with close physician supervision.

Co-Administration with Other Antianginal Drugs

Sublingual nitroglycerin may be taken as required for the control of acute manifestations of angina, particularly during nifedipine titration. See PRECAUTIONS, Drug Interactions, for information on coadministration of nifedipine with beta blockers or long-acting nitrates.

HOW SUPPLIED

Nifedipine soft gelatin capsules are reddish-brown soft gelatin capsules, imprinted IMI 10 with white ink and are supplied in:

Bottles of 100: 10 mg (NDC 43386-440-24)

The capsules should be protected from light and moisture and stored at controlled room temperature 20° to25°C (68° to 77°F) in the manufacturer's original container.

[See USP Controlled Room Temperature]

Rx only


PI4400000202

March 2018

Manufactured by: International Vitamin Corporation

Irvington, NJ 07111

Distributed by: Lupin Pharmaceuticals, Inc. Baltimore, MD 21202



not shown an increase in the maximum exercise rate-pressure product, a widely accepted measure of oxygen utilization. This suggests that, in general, relief of spasm or dilation of coronary arteries is not an important factor in classical angina

2) Reduction of Oxygen Utilization

Nifedipine regularly reduces arterial pressure at rest and at a given level of exercise by dilating pe-Introdumine regularity reduces arterial pressure at rest and at a given revel or exercise by unamy per ripheral arterioles and reducing the total peripheral resistance (afferbada) against which the heart works. This unloading of the heart reduces myocardial energy consumption and oxygen require-ments and probably accounts for the effectiveness of nifedipine in chronic stable angina.

Pharmacokinetics and Metabolism

Nifedipine is rapidly and fully absorbed after oral administration. The drug is detectable in serum 10 Misdiprine is rapidly and July absorbed after oral administration. The drug is detectable in serum 10 minutes after oral administration, and peak blood levels occur in approximately 30 minutes. Bioavain-ability is proportional to dose from 10 to 30 mg, half-like dose not change significantly with dose. There is fitted difference in relative bioavailability when Intedionic expoulses are given orally and either swallowed whole, bitten and swallowed, or bitten and held sublingually. However, bitting through the capsule prior to swallowing does result in slightly earlier plasma concentrations (27 ng/mL 10 minutes after 10 mg) finan I capsules are swallowed intact. It is highly bound by serum proteins. Nitediptine and metabolites are eliminated via the kindwys. The half-like of Integritien in plasma is approximately voo hours. Since head is charastomation is the predominant route for the disposition of integritien, the nate-horamations. Those, since legate or unable inflations in the proof matching of the integrity of medphane, the pharmacokinetics may be altered in patients with chronic liver disease. Patients with herbic impair-ment (liver cirrhosis) have a longer disposition hall-life and higher bioaxialability of infedpine than healthy volunteess. The degree of serum protein binding of infedpine is high (92–98%). Protein bind-ing may be greatly reduced in patients with renal or healtic impairment.

In healthy subjects, the elimination half-life of a BID sustained release nifedipine formulation [that was In meaning subjects, the eminimation manihold of a bit substance relation to the submitted of the sub-mether N Mediptice Gassules nor NHedrijone Extended Relates Tablets) was longer in alderly subjects (6.7 h) compared to young subjects (3.8 h) following onl administration. A decreased clearance was also observed in the elderly (348 mL/min) following intravenous administration.

Co-administration of nifedipine with grapefuit juice resulted in approximately a 2-fold increase in nifedipine AUC and Cmax with no change in half-life. The increased plasma concentrations are most likely due to inhibition of CYP 3A4 related first-pass metabolism.

Hemodynamics

Nifedipine Capsules

Code 2D

Nifedipine Capsules

Rx only


March 2018

ਣ

only

03/

-



Electrophysiologic Effects

Although, like other members of its class, nifedipine decreases sinoatrial node function and atrioventricular conduction in isolated myocardial preparations, such effects have not been seen in stud-ies in intact animals or in man. In formal electrophysiologics studies, predominantly in patients with normal conduction systems, nitedipine has had no bendency to prolong atrioventricular conduction, prolong sinus node recovery time, or slow sinus rate.

INDICATIONS AND USAGE

I. Vasospastic Angina

Nifedpine is indicated for the management of vasospastic angina confirmed by any of the following ofteria: 1) classical pattern of angina at rest accompanied by ST segment elevation, 2) angina or coronary artery spasm provoked by ergonovine, or 3) angiographically demonstrated coronary artery spasm. In those patients who have had angiography, the presence of significant fixed obstructive disease is not incompatible with the diagnosis of vasospastic angina, provided that the above criteusease is non-incompanies with the linguists of vasospanic angula, provide that the above of the rin are satisfied. Milediphier may also be used where the chinical presentation suggests a possible va-sospasic component but where vasospasm has not been confirmed, e.g., where pain has a variable threshold on exertion or when angina is refractory to nitrates and/or adequate doses of beta blockers.

II. Chronic Stable Angina (Classical Effort-Associated Angina)

Nifedipine is indicated for the management of chronic stable angina (effort-associated angina) with-out evidence of vasospasm in patients who remain symptomatic despite adequate doses of beta blockers and/or organic nitrates or who cannot tolerate those agents.

In chronic stable angina (effort-associated angina) nifedipine has been effective in controlled trials of up to eight weeks duration in reducing angina frequency and increasing exercise tolerance, but conawing winnow uses or inemany, in one sungical processors, or wint one national analysis can not be ruled out. In infedipine freated patients where surgery using high dose fentanyl anesthesia is contemplated, the physician should be aware of these potential problems and, if the patient's condi-tion permits, sufficient time (at least 36 hours) should be allowed for nifedipine to be washed out of the body prior to surgery.

Increased Angina and/or Myocardial Infarction

Release Anguna and/or improve that in a taking Rarely patients, particularly those who have severe obstructive coronary artery disease, have devel-oped well documented increased frequency, duration and/or severity of angina or acute myocardial infraction on starting nifedipine or at the time of dosage increase. The mechanism of this effect is not established

Beta Blocker Withdrawal

Data broucker withui data Patients recently withdrawn from beta blockers may develop a withdrawal syndrome with increased angina, probably related to increased sensitivity to catecholamines. Initiation of infedgione treatment will not prevent this occurrence and might be expected to exacerbate it by provoking reflex cate-cholamine release. There have been occasional reports of increased angina in a setting of beta blocker. withdrawal and nifedipine initiation. It is important to taper beta blockers if possible, rather than stop ping them abrup ty before beginning nifedipine.

Congestive Heart Failure

Congestive hear railure Rarely, patients, usually receiving a beta blocker, have developed heart failure after beginning nifedip-ine. Patients with light aortic stenosis may be at greater risk for such an event, as the unloading ef-fect of nifedipine would be expected to be of less benefit to these patients, owing to their fixed impedance to flow across the aortic valve.

PRECAUTIONS

General

Hypotension

representation because nitedipine decreases peripheral vascular resistance, careful monitoring of blood pressure during the initial administration and titration of nitedipine is suggested. Close observation is especially recommended for patients already taking medications that are known to lower blood pressure. (See WARNINGS).

Peripheral Edema

Mild to moderate peripheral edema, typically associated with arterial vasodilation and not due to left ventricular dysfunction, occurs in about one in ten patients treated with nifedipine. This edema oc volucional dysarried of the second curs primarily in the lower actimenties and usually responds to during the therapy. While the second second

Laboratory Tests

Rare, usually transient, but occasionally significant elevations of enzymes such as alkaline phos-phatase, CPK, LDH, SGOT and SGPT have been noted. The relationship to nifedipine therapy is un-certain in most cases, but probable in some. These laboratory abnormalities have rarely been associated with clinical symptoms; however, cholestasis with or without jaundice has been reported Rare instances of allergic hepatitis have been reported.

Nifedipine, like other calcium channel blockers, decreases platelet aggregation *in vitro*. Limited clin-ical studies have demonstrated a moderate but statistically significant decrease in platelet aggrega-tion and an increase in bleeding time in some nifedipine patients. This is thought to be a function of inibition of calcium transport across the platelet membrane. No clinical significance for these limits ings has been demonstrated.

Positive direct Coombs Test with/without hemolytic anemia has been reported but a causal relationship between nifedipine administration and positivity of this laboratory test, including hemolysis, could not be determined

Although nifedipine has been used safely in patients with renal dystunction and has been reported to exert a beneficial effect, in certain cases, rare, reversible elevations in BUN and serum creatinine have been reported in patients with pre-existing chronic renal insufficiency. The relationship to nifedipine therapy is uncertain in most cases but probable in some.

Drug Interactions

Beta-adrenergic blocking agents

(See <u>INDICATIONS AND USAGE</u> and <u>WARNINGS</u>). Experience in over 1400 patients in a non-comparative clinical trial has shown that concomitant administration of nifedipine and beta-blocking agents i usually well tolerated, but there have been occasional liferature reports suggesting that the combination may increase the likelihood of congestive heart failure, severe hypotension or exacer-bation of angina.

Long-acting nitrates

Unigracing invokes Nitediptine may be safely co-administered with nitrates, but there have been no controlled studies to evaluate the antianginal effectiveness of this combination.

03/14/2018 04:40 PM / NP Item#1VC-NP_39857 / page 1 of 2

NP Item#: IVC-NP_39857	Size: 11×8.5 (fold	led: 1.125×1.375)	Type size: 6 pt
PO No.:	Item Iss./Rev. Date:	March 2018	Cust. Part No.: 900597-01
Customer: International Vitamin Corporation	Private Lupin	Description: Nifedip	ine Caps
Bar code details: Type: Code:			
Notes:			

Digitalis

nce there have been isolated reports of patients with elevated digoxin levels, and there is a possi-Since marking and biological and interest with elevated upport evens, and there is a possi-ble interaction between digoxin and nitedipine, it is recommended that digoxin levels be monitored when initiating, adjusting, and discontinuing nitedipine to avoid possible over- or under-digitalization.

Quinidine

There have been rare reports of an interaction between quinidine and nifedipine (with a decreased plasma level of quinidine)

Coumarin anticoagulants

There have been rare reports of increased prothrombin time in patients taking cournarin anticoagulants to whom nifedipine was administered. However, the relationship to nifedipine therapy is uncertain.

Cimetidine

Cunctuation A study in six healthy volunteers has shown a significant increase in peak nifedipine plasma levels (90%) and area-under-the-curve (74%) after a one week course of cimetidine at 1000 mg per day and nifedipine at 40 mg per day. Ranitidine produced smaller, non-significant increases. The effect may be mediated by the known inhibition of cimetidine on hepacic cytochrome P-450, the enzyme system probably responsible for the first-pass metabolism of infedipine. If nifedipine therapy is initiated in a patient currently receiving cimetidine, cautious titration is advised.

Other Interactions Grapefruit Juice

Graphini duce Co-administration of nifedipine with grapefruit juice resulted in approximately a 2-fold increase in nifedipine AUC and Crmax with no change in hall-life. The increased plasma concentrations are most likely due to inhibition of CYP 3A4 related first-pass metabolism. Co-administration of nifedipine with grapefruit juice is to be avoided.

Carcinogenesis, Mutagenesis, Impairment of Fertility

Nifedipine was administered orally to rats for two years and was not shown to be carcinogenic. When given to rate prior to maling, nitedipine caused reduced fertility at a dose approximately 30 times the maximum recommended human dose. There is a literature report of reversible reduction in the abil-ity of human sperm obtained form a limited number of intertile men taking recommended doses of nitedipine to bind to and fertilize an ovum *in vitro. In vivo* mutagenicity studies were negative.

Pregnancy Category C

Nifedipine has been shown to produce teratogenic findings in rats and rabbits, including digital anomalies similar to those reported for phenytoin. Digital anomalies have been reported to occur with other alles similar to those reported for phenyton. Jugital atomales have been reported to occur with other members of the dihydropydified class and are possibly a result of compromised uterine hold flow. Nifedipine administration was associated with a variety of embryotoxic, placentotoxic, and fetotoxic effects, including sturted tetuses (rats, mice, rabbits), inb deformities (mice), delt palate (mice), small placentes and underdwarboed chonorio: util (monkeys), embryonic and fetal deaths (rats, mice, rabbits), and prolonged pregnancy/decreased neonatal survival (rats; not evaluated in other species). On a mg/kg basis, all of the doses associated with the teratogenic embryotoxic or fetotoxic species), on a migrig basis, and on ne obset associated with the relatigence entroyouxie of relocate effects in animals werehigher (5.5 to 42 times) than the maximum recommended human does of 120 mg/day. On a mg/m² basis, some dosas were higher and some were lower than the maximum rec-ommended human dosa but all are within an order of magnitude of it. The doses associated with placentotoxic effects in monkays were equivalent to or lower than the maximum recommended human dose on a mg/m² basis.

There are no adequate and well-controlled studies in pregnant women. Nifedipine should be used during pregnancy only if the potential benefit justifies the potential risk to the fetus

Pediatric Use

Safety and effectiveness in pediatric patients have not been established. Use in pediatric population is not recommended.

Geriatric Use

Although small pharmacokinetic studies have identified an increased half-life and increased Cmax Although small pharmacokinetic studies have identified an increased half-life and increased cmax and AUC (See CIENCAL PHARMACOLOGY-Pharmacokinetics and Metabolism), clinical studies of nifedipine did not include sufficient numbers of subjects aged 65 and over to determine whether they respond differently from younger subjects. Other good 65 and over to determine whether they etaly patient should be cautious, usually starting at the low and the dosing range, reflecting the group during the requency of decreased hepatic, renal or cardiac function, and of concomitant disease or other and the set of the set drug therapy

ADVERSE REACTIONS

In multiple-dose U.S. and foreign controlled studies in which adverse reactions were reported spon-In mouse does not set the relevant of the set of the se of nifedipine

Nifedinine /0

Nileuipille (76)	FIGGEDU (70)	
Adverse Effect	(N=226)	(N=235)
Dizziness, lightheadedness, giddiness	27	15
Flushing, heat sensation	25	8
Headache	23	20
Weakness	12	10
Nausea, heartburn	11	8
Muscle cramps, tremor	8	3
Peripheral edema	7	1
Nervousness, mood changes	7	4
Palpitation	7	5
Dyspnea, cough, wheezing	6	3
Nasal congestion, sore throat	6	8

There is also a large uncontrolled experience in over 2100 patients in the United States. Most of the batients had vasospastic or resistant angina pectors, and about half had concomitant treatment beta-adrenergic blocking agents. The most common adverse events were:

Incidence Approximately 10%

Cardiovascular: peripheral edema Central Nervous System: dizziness or lightheadedness

Gastrointestinal: nausea

Systemic: headache and flushing, weakness

Incidence Annroximately 5% Cardiovascular: transient hypotension

Incidence 2% or Less

Indidence 2% or Less Cardiovascutar: papination Respiratory: nasal and chest congestion, shortness of breath Gastrointestinat: diarritea, constipation, cramps, Italulence Musculoskeleta: Inflarmation, joint stiffness, muscle cramps Central Nervous System: shakiness, nervousness, jitterness, sleep disturbances, blurred vision, dif-

ficulties in balance

Other: dermatitis, pruritus, urticaria, fever, sweating, chills, sexual difficulties

Incidence Approximately 0.5% Cardiovascular: syncope (mostly with initial dosing and/or an increase in dose), erythromelalgia

Incidence Less Than 0.5%

Hematologic: them over *Hematologic:* thembodychopenia, anemia, leukopenia, purpura *Gastrointestinat*: allergic hepatitis *Face and Throas:* angloedram (mostly oropharyngeal edema with breathing difficulty in a few pa-tients), gingival hyperplasia

CNS: depression, paranoid syndrome Special Senses: transient blindness at the peak of plasma level, tinnitus

Urogenital: nocturia, polvuria

Other: arthritis with ANA (+), exfoliative dermatitis, gynecomastia Musculoskeletal: myalgia

Several of these side effects appear to be dose related. Peripheral ederna occurred in about one in 25 patients at doses less than 60 mg per day and in about one patient in eight at 120 mg per day or more. Transient hypotension, generally of mild to moderate severity and seldom requiring discontinuation of therapy, occurred in one of 50 patients at less than 60 mg per day and in one of 20 patients at 120 mg mg per day or more.

Very rarely, introduction of nifedipine therapy was associated with an increase in anginal pain, possibly due to associated hypotension. Transient unilateral loss of vision has also occurred

Indigition, more serious adverse events were observed, not readily distinguishable from the natu-ral history of the disease in these patients. It remains possible, however, that some or many of these events were drug related. Myocardial infarction occurred in about 4% of patients and congestive hear failure or pulmonary edem in about 2%. Ventricular arrhythmias or conduction disturbances each occurred in fewer than 0.5% of patients.

In a subgroup of over 1000 patients receiving nifedipine with concomitant beta blocker therapy, the pattern and incidence of adverse experiences was not different from that of the entire group of nifedipine treated patients. (See PRECAUTIONS).

In a subgroup of approximately 250 patients with a diagnosis of congestive heart failure as well as In a suggroup of approximately cooperations with a diaglicos of congestive rical failure as well as angina pectors (about 10% of the total patient population), dizzinasso i lighthaedediness, penpheral adema, headache or flushing each occurred in one in eight patients. Hypotension occurred in about one in 20 patients. Syncope occurred in approximately one patient in 250. Myocardial infarction or symptoms of congestive heart failure each occurred in about one patient in 155. Atrial or ventricular dys rhy thmias each occurred in about one patient in 150.

In post-marketing experience, there have been rare reports of extoliative dermatitis caused by nifedipine. There have been rare reports of exfoliative or bullous skin adverse events (such as en/th tiforme, Stevens-Johnson Syndrome, and toxic epidermal necrolysis) and photosensitivity reactions OVERDOSAGE

Experience with nifedipine overdosage is limited. Generally, overdosage with nifedipine leading to pronounced hypotension calls for active cardiovascular support including monitoring of cardiovas-cular and respiratory function, elevation of extremities, and judicious use of calcium influsion, pres-sor agents and fuldis Clearance on indelpine would be expected to be prolonged in patents with impaired liver function. Since nifedipine us highly protein bound, dialysis is not likely to be of any benefit; however, plasmapheresis may be beneficial

DOSAGE AND ADMINISTRATION

The dosage of nifedinine needed to suppress anging and that can be tolerated by the natient must be established by titration. Excessive doses can result in hypotension.

Therapy should be initiated with the 10 mg capsule. The starting does is one 10 mg capsule, swallowed whole, 3 times/day. The usual effective dose range is 10–20 mg three times daily. Some patients, es-pecially those with evidence of coronary artery spasm, respond only to higher doese, more frequent administration, or both. In such valents, doese of 20–30 mg three or four times daily may be effec-tive. Doses above 120 mg daily are rarely necessary. More than 180 mg per day is not recommended.

In most cases, nifedipine titration should proceed over a 7-14 day period so that the physician can assess the response to each dose level and monitor the blood pressure before proceeding to higher doses.

If symptoms so warrant, titration may proceed more rapidly provided that the patient is assessed In symptoms so warrant, intation may proceed into a particip provided into a patient seasons of frequently. Based on the patient's physical activity level, attack frequency, and subling usabling an attroglyc-erin consumption, the dose of niledipine may be increased from 10 mg Li.d. to 20 mg Li.d. and then to 30 mg Li.d. over a three-day period.

In hospitalized patients under close observation, the dose may be increased in 10 mg increments over tour- to six-hour periods as required to control pain and arrhythmias due to ischemia. A single dose should rarely exceed 30 mg.

Co-administration of nifedipine with grapefruit juice is to be avoided (See CLINICAL PHARMACOL OGY and PRECAUTIONS: Other Interactions).

No "rebound effect" has been observed upon discontinuation of nifedipine. However, if discontinuagradually with close physician supervision.

Co-Administration with Other Antianginal Drugs Sublingual nitroglycerin may be taken as required for the control of acute manifestations of angina particularly during nifedipine titration. See <u>PRECAUTIONS</u>. Drug <u>Interactions</u>, for information on co-administration of infedipine with beta blockers of long-acting nitrates.

HOW SUPPLIED

Nifedipine soft gelatin capsules are reddish-brown soft gelatin capsules, imprinted IMI 10 with white ink and are supplied in:

Bottles of 100: 10 mg (NDC 43386-440-24)

The capsules should be protected from light and moisture and stored at controlled room temperature 20° to 25°C (68° to 77°F) in the manufacturer's original container [See USP Controlled Room Temperature]

Rx only PI4400000202 March 2018

Manufactured by:

Manufactured for:

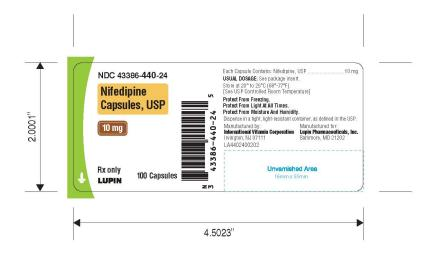
International Vitamin Corporation Irvington, NJ 07111 Lupin Pharmaceuticals, Inc. Baltimore, MD 21202



900597-01

03/14/2018 04:40 PM / NP Item#1VC-NP 39857 / page 2 of 2





INTERNATIONAL VITAMIN CORPORATION		COLORS:			Quality Control • Label Compliance • 732-625-7220			
In House Creative Services Department 500 Halls Mill Boad • Freehold • NJ 07728				Laser printout is for reference		Approved	Not Approved	Date
	CMYK	F MS	PMS 141	only and may not actually reflect true PMS colors. Refer to a PMS	Label Coordinator			
Folder: Customers/IVCBRANDED/LABELS Files: 137552 NIFEDINE Capsules 2.0001x4.5023				color swatch book for actual colors.	Label Coordinator			
Prepared by: na 7/1/16	PMS 375	PMS 000	PMS 000	CAUTION: It is the vendors	Manager Label Compliance			
5th Revise: na 8/2/16				responsibility to print a scannable UPC code from either		<u> </u>		
Fonts: Helvetica Family, Futura Family,				our artwork or your alternative	Creative Director			
	PINS	PMS 000	PMS 000	UPC method.	Marketing			
					Customer			

NIFEDIPINE			
nifedipine capsule			
Product Information			
Product T ype	HUMAN PRESCRIPTION DRUG	Item Code (Source)	NDC:43386-440
Route of Administration	ORAL		
Active Ingredient/Active Moie	ety		
Ingr	Basis of Streng	gth Strength	
NIFEDIPINE (UNII: 19ZF7L6G2L) (NIFE)	DIPINE - UNII:19ZF7L6G2L)	NIFEDIPINE	10 mg
Inactive Ingradiants			
Inactive Ingredients	Ingredient Name		
	Strength		
POLYETHYLENE GLYCOL (UNII: 3W	JQ0SDW1A)		
MENTHOL (UNII: L7T10EIP3A)			
GLYCERIN (UNII: PDC6A3C0OX)			
WATER (UNII: 059QF0KO0R)			

	5T60A25R)			
SORBITAN (UNII: 609				
GELATIN (UNII: 2G86				
FERRIC OXIDE RED (
SHELLAC (UNII: 46 N1				
POVIDONE K30 (UNI				
FD&C BLUE NO. 1 (U	NII: H3R47K3TBD)			
TITANIUM DIO XIDE ((UNII: 15FIX9V2JP)			
Product Characte				
Color	red, brown	Score		no score
Shape	CAPSULE	Size		10 mm
Flavor		Imprint Code		IMI;10
Contains				
Packaging				
# Item Code	-	escription	Marketing Start Date	Marketing End Date
1 NDC:43386-440-24	100 in 1 BOTTLE; Type 0: N	Not a Combination Product	09/01/2009	
				,
		IMI-1(

Registrant - Intergel Pharmaceuticals Inc (964464114)

Establishment

Name	Address	ID/FEI	Business Operations
Intergel Pharmaceuticals Inc		964464114	manufacture(43386-440), analysis(43386-440), repack(43386-440)

Revised: 9/2018

Lupin Pharmaceuticals Inc