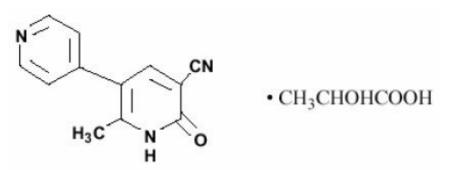
MILRINONE LACTATE- milrinone lactate injection, solution Shandong New Time Pharmaceutical Co., Ltd.

Milrinone Lactate Injection, USP

DESCRIPTION

Milrinone lactate injection is a member of a class of bipyridine inotropic/vasodilator agents with phosphodiesterase inhibitor activity, distinct from digitalis glycosides or catecholamines. Milrinone lactate is designated chemically as 1,6-dihydro-2-methyl-6-oxo-[3,4'-bipyridine]-5-carbonitrile lactate and has the following structure:



Milrinone is an off-white to tan crystalline compound with a molecular weight of 211.2 and an empirical formula of C $_{12}$ H $_9$ N $_3$ O. It is slightly soluble in methanol, and very slightly soluble in chloroform and in water. As the lactate salt, it is stable and colorless to pale yellow in solution. Milrinone lactate is available as sterile aqueous solutions of the lactate salt of milrinone for injection or infusion intravenously.

<u>Sterile, single-dose vials</u>: Single-dose vials of 10 and 20 mL contain in each mL milrinone lactate equivalent to 1 mg milrinone and 47 mg Dextrose, Anhydrous, USP, in Water for Injection, USP. The pH is adjusted to between 3.2 and 4.0 with lactic acid or sodium hydroxide. The total concentration of lactic acid can vary between 0.95 mg/mL and 1.29 mg/mL. These vials require preparation of dilutions prior to administration to patients intravenously.

CLINICAL PHARMACOLOGY

Milrinone lactate is a positive inotrope and vasodilator, with little chronotropic activity different in structure and mode of action from either the digitalis glycosides or catecholamines.

Milrinone lactate, at relevant inotropic and vasorelaxant concentrations, is a selective inhibitor of peak III cAMP phosphodiesterase isozyme in cardiac and vascular muscle. This inhibitory action is consistent with cAMP mediated increases in intracellular ionized calcium and contractile force in cardiac muscle, as well as with cAMP dependent contractile protein phosphorylation and relaxation in vascular muscle. Additional experimental evidence also indicates that milrinone lactate is not a beta-adrenergic agonist nor does it inhibit sodium-potassium adenosine triphosphatase activity as do the digitalis glycosides.

Clinical studies in patients with congestive heart failure have shown that milrinone lactate

produces dose-related and plasma drug concentration-related increases in the maximum rate of increase of left ventricular pressure. Studies in normal subjects have shown that milrinone lactate produces increases in the slope of the left ventricular pressure-dimension relationship, indicating a direct inotropic effect of the drug. Milrinone lactate also produces dose-related and plasma concentration-related increases in forearm blood flow in patients with congestive heart failure, indicating a direct arterial vasodilator activity of the drug.

Both the inotropic and vasodilatory effects have been observed over the therapeutic range of plasma milrinone concentrations of 100 ng/mL to 300 ng/mL.

In addition to increasing myocardial contractility, milrinone lactate improves diastolic function as evidenced by improvements in left ventricular diastolic relaxation.

The acute administration of intravenous milrinone has also been evaluated in clinical trials in excess of 1600 patients, with chronic heart failure, heart failure associated with cardiac surgery, and heart failure associated with myocardial infarction. The total number of deaths, either on therapy or shortly thereafter (24 hours) was 15, less than 0.9%, few of which were thought to be drug-related.

PHARMACOKINETICS

Following intravenous injections of 12.5 mcg/kg to 125 mcg/kg to congestive heart failure patients, milrinone lactate had a volume of distribution of 0.38 liters/kg, a mean terminal elimination half-life of 2.3 hours, and a clearance of 0.13 liters/kg/hr. Following intravenous infusions of 0.2 mcg/kg/min to 0.7 mcg/kg/min to congestive heart failure patients, the drug had a volume of distribution of about 0.45 liters/kg, a mean terminal elimination half-life of 2.4 hours, and a clearance of 0.14 liters/kg/hr. These pharmacokinetic parameters were not dose-dependent, and the area under the plasma concentration versus time curve following injections was significantly dose-dependent.

Milrinone lactate has been shown (by equilibrium dialysis) to be approximately 70% bound to human plasma protein.

The primary route of excretion of milrinone lactate in man is via the urine. The major urinary excretions of orally administered milrinone lactate in man are milrinone (83%) and its 0-glucuronide metabolite (12%). Elimination in normal subjects via the urine is rapid, with approximately 60% recovered within the first two hours following dosing and approximately 90% recovered within the first eight hours following dosing. The mean renal clearance of milrinone lactate is approximately 0.3 liters/min, indicative of active secretion.

Pharmacodynamics

In patients with heart failure due to depressed myocardial function, milrinone lactate produced a prompt dose and plasma concentration related increase in cardiac output and decreases in pulmonary capillary wedge pressure and vascular resistance, which were accompanied by mild-to-moderate increases in heart rate. Additionally, there is no increased effect on myocardial oxygen consumption. In uncontrolled studies, hemodynamic improvement during intravenous therapy with milrinone lactate was accompanied by clinical symptomatic improvement, but the ability of milrinone lactate to relieve symptoms has not been evaluated in controlled clinical trials. The great majority of patients experience improvements in hemodynamic function within 5 to 15 minutes of the initiation of therapy.

In studies in congestive heart failure patients, milrinone lactate when administered as a loading injection followed by a maintenance infusion produced significant mean initial increases in cardiac index of 25 percent, 38 percent, and 42 percent at dose regimens of 37.5 mcg/kg/0.375 mcg/kg/min, 50 mcg/kg/0.5 mcg/kg/min, and 75 mcg/kg/0.75 mcg/kg/min, respectively. Over the same range of loading injections and maintenance infusions, pulmonary capillary wedge pressure significantly decreased by 20 percent, 23 percent, and 36 percent, respectively, while systemic vascular resistance significantly decreased by 17 percent, 21 percent, and 37 percent. Mean arterial pressure fell by up to 5 percent at the two lower dose regimens, but by 17 percent at the highest dose. Patients evaluated for 48 hours maintained improvements in hemodynamic function, with no evidence of diminished response (tachyphylaxis). A smaller number of patients have received infusions of milrinone lactate for periods up to 72 hours without evidence of tachyphylaxis.

The duration of therapy should depend upon patient responsiveness.

Milrinone lactate has a favorable inotropic effect in fully digitalized patients without causing signs of glycoside toxicity. Theoretically, in cases of atrial flutter/fibrillation, it is possible that milrinone lactate may increase ventricular response rate because of its slight enhancement of AV node conduction. In these cases, digitalis should be considered prior to the institution of therapy with milrinone lactate.

Improvement in left ventricular function in patients with ischemic heart disease has been observed. The improvement has occurred without inducing symptoms or electrocardiographic signs of myocardial ischemia.

The steady-state plasma milrinone concentrations after approximately 6 to 12 hours of unchanging maintenance infusion of 0.5 mcg/kg/min are approximately 200 ng/mL. Near maximum favorable effects of milrinone lactate on cardiac output and pulmonary capillary wedge pressure are seen at plasma milrinone concentrations in the 150 ng/mL to 250 ng/mL range.

INDICATIONS AND USAGE

Milrinone Lactate Injection is indicated for the short-term intravenous treatment of patients with acute decompensated heart failure. Patients receiving milrinone lactate should be observed closely with appropriate electrocardiographic equipment. The facility for immediate treatment of potential cardiac events, which may include life threatening ventricular arrhythmias, must be available. The majority of experience with intravenous milrinone lactate has been in patients receiving digoxin and diuretics.

CONTRAINDICATIONS

Milrinone Lactate Injection is contraindicated in patients who are hypersensitive to it.

WARNINGS

Whether given orally or by continuous or intermittent intravenous infusion, milrinone lactate has not been shown to be safe or effective in the longer

(greater than 48 hours) treatment of patients with heart failure. In a multicenter trial of 1088 patients with Class III and IV heart failure, long-term oral treatment with milrinone lactate was associated with no improvement in symptoms and an increased risk of hospitalization and death. In this study, patients with Class IV symptoms appeared to be at particular risk of lifethreatening cardiovascular reactions. There is no evidence that milrinone lactate given by long-term continuous or intermittent infusion does not carry a similar risk.

The use of milrinone lactate both intravenously and orally has been associated with increased frequency of ventricular arrhythmias, including nonsustained ventricular tachycardia. Long-term oral use has been associated with an increased risk of sudden death. Hence, patients receiving milrinone lactate should be observed closely with the use of continuous electrocardiographic monitoring to allow the prompt detection and management of ventricular arrhythmias.

PRECAUTIONS

General

Milrinone lactate should not be used in patients with severe obstructive aortic or pulmonic valvular disease in lieu of surgical relief of the obstruction. Like other inotropic agents, it may aggravate outflow tract obstruction in hypertrophic subaortic stenosis.

Supraventricular and ventricular arrhythmias have been observed in the high-risk population treated. In some patients, injections of milrinone lactate and oral milrinone lactate have been shown to increase ventricular ectopy, including nonsustained ventricular tachycardia. The potential for arrhythmia, present in congestive heart failure itself, may be increased by many drugs or combinations of drugs. Patients receiving milrinone lactate should be closely monitored during infusion.

Milrinone lactate produces a slight shortening of AV node conduction time, indicating a potential for an increased ventricular response rate in patients with atrial flutter/fibrillation which is not controlled with digitalis therapy.

During therapy with milrinone lactate, blood pressure and heart rate should be monitored and the rate of infusion slowed or stopped in patients showing excessive decreases in blood pressure.

If prior vigorous diuretic therapy is suspected to have caused significant decreases in cardiac filling pressure, milrinone lactate should be cautiously administered with monitoring of blood pressure, heart rate, and clinical symptomatology.

There is no experience in controlled trials with infusions of milrinone for periods exceeding 48 hours. Cases of infusion site reaction have been reported with intravenous milrinone therapy (see **ADVERSE REACTIONS**). Consequently, **careful monitoring of the infusion site should be maintained** to avoid possible extravasation.

Use in Acute Myocardial Infarction

No clinical studies have been conducted in patients in the acute phase of post myocardial infarction. Until further clinical experience with this class of drugs is gained,

milrinone lactate is not recommended in these patients.

Laboratory Tests

Fluid and Electrolytes: Fluid and electrolyte changes and renal function should be carefully monitored during therapy with milrinone lactate. Improvement in cardiac output with resultant diuresis may necessitate a reduction in the dose of diuretic. Potassium loss due to excessive diuresis may predispose digitalized patients to arrhythmias. Therefore, hypokalemia should be corrected by potassium supplementation in advance of or during use of milrinone lactate.

Drug Interactions

No untoward clinical manifestations have been observed in limited experience with patients in whom milrinone lactate was used concurrently with the following drugs: digitalis glycosides; lidocaine, quinidine; hydralazine, prazosin; isosorbide dinitrate, nitroglycerin; chlorthalidone, furosemide, hydrochlorothiazide, spironolactone; captopril; heparin, warfarin, diazepam, insulin; and potassium supplements.

Chemical Interactions

There is an immediate chemical interaction which is evidenced by the formation of a precipitate when furosemide is injected into an intravenous line of an infusion of milrinone lactate. Therefore, furosemide should not be administered in intravenous lines containing milrinone lactate.

Carcinogenesis, Mutagenesis, Impairment of Fertility

Twenty-four months of oral administration of milrinone lactate to mice at doses up to 40 mg/kg/day (about 50 times the human oral therapeutic dose in a 50 kg patient) was unassociated with evidence of carcinogenic potential. Neither was there evidence of carcinogenic potential when milrinone lactate was orally administered to rats at doses up to 5 mg/kg/day (about 6 times the human oral therapeutic dose) for twenty-four months or at 25 mg/kg/day (about 30 times the human oral therapeutic dose) for up to 18 months in males and 20 months in females. Whereas the Chinese Hamster Ovary Chromosome Aberration Assay was positive in the presence of a metabolic activation system, results from the Ames Test, the Mouse Lymphoma Assay, the Micronucleus Test, and the in vivo Rat Bone Marrow Metaphase Analysis indicated an absence of mutagenic potential. In reproductive performance studies in rats, milrinone lactate had no effect on male or female fertility at oral doses up to 32 mg/kg/day.

Animal Toxicity

Oral and intravenous administration of toxic dosages of milrinone lactate to rats and dogs resulted in myocardial degeneration/fibrosis and endocardial hemorrhage, principally affecting the left ventricular papillary muscles. Coronary vascular lesions characterized by periarterial edema and inflammation have been observed in dogs only. The myocardial/endocardial changes are similar to those produced by beta-adrenergic receptor agonists such as isoproterenol, while the vascular changes are similar to those produced by minoxidil and hydralazine. Doses within the recommended clinical dose range (up to 1.13 mg/kg/day) for congestive heart failure patients have not produced significant adverse effects in animals.

Pregnancy

Oral administration of milrinone lactate to pregnant rats and rabbits during organogenesis produced no evidence of teratogenicity at dose levels up to 40 mg/kg/day and 12 mg/kg/day, respectively. Milrinone lactate did not appear to be teratogenic when administered intravenously to pregnant rats at doses up to 3 mg/kg/day (about 2.5 times the maximum recommended clinical intravenous dose) or pregnant rabbits at doses up to 12 mg/kg/day, although an increased resorption rate was apparent at both 8 mg/kg/day and 12 mg/kg/day (intravenous) in the latter species. There are no adequate and well-controlled studies in pregnant women. Milrinone lactate should be used during pregnancy only if the potential benefit justifies the potential risk to the fetus.

Nursing Mothers

Caution should be exercised when milrinone lactate is administered to nursing women, since it is not known whether it is excreted in human milk.

Pediatric Use

Safety and effectiveness in pediatric patients have not been established.

Use in Elderly Patients

There are no special dosage recommendations for the elderly patient. Ninety percent of all patients administered milrinone lactate in clinical studies were within the age range of 45 to 70 years, with a mean age of 61 years. Patients in all age groups demonstrated clinically and statistically significant responses. No age-related effects on the incidence of adverse reactions have been observed. Controlled pharmacokinetic studies have not disclosed any age-related effects on the distribution and elimination of milrinone lactate.

ADVERSE REACTIONS

Cardiovascular Effects

In patients receiving milrinone lactate in Phase II and III clinical trials, ventricular arrhythmias were reported in 12.1%: Ventricular ectopic activity, 8.5%; nonsustained ventricular tachycardia, 2.8%; sustained ventricular tachycardia, 1% and ventricular fibrillation, 0.2% (2 patients experienced more than one type of arrhythmia). Holter recordings demonstrated that in some patients injection of milrinone lactate increased ventricular ectopy, including nonsustained ventricular tachycardia. Life-threatening arrhythmias were infrequent and when present have been associated with certain underlying factors such as preexisting arrhythmias, metabolic abnormalities (e.g. hypokalemia), abnormal digoxin levels and catheter insertion. Milrinone lactate was not shown to be arrhythmogenic in an electrophysiology study. Supraventricular arrhythmias were reported in 3.8% of the patients receiving milrinone lactate. The incidence of both supraventricular and ventricular arrhythmias has not been related to the dose or plasma milrinone concentration.

Other cardiovascular adverse reactions include hypotension, 2.9% and angina/chest pain, 1.2%.

In the post marketing experience, there have been rare cases of "torsades de pointes" reported.

CNS Effects

Headaches, usually mild to moderate in severity, have been reported in 2.9% of patients receiving milrinone lactate.

Other Effects

Other adverse reactions reported, but not definitely related to the administration of milrinone lactate include hypokalemia, 0.6%; tremor, 0.4%; and thrombocytopenia, 0.4%.

Isolated spontaneous reports of bronchospasm and anaphylactic shock have been received; and in the post-marketing experience, liver function test abnormalities and skin reactions such as rash have been reported.

Post-Marketing Adverse Event Reports

In addition to adverse events reported from clinical trials, the following events have been reported from worldwide post-marketing experience with milrinone: Isolated spontaneous reports of bronchospasm and anaphylactic shock. Liver function test abnormalities and skin reactions such as rash. Administration site conditions: Infusion site reaction. To report SUSPECTED ADVERSE REACTIONS, contact Shandong New Time Pharmaceutical Co., Ltd., at 1-866-XXX-XXXX or FDA at 1-800-FDA-1088 or www.fda.gov/medwatch.

OVERDOSAGE

Doses of milrinone lactate may produce hypotension because of its vasodilator effect. If this occurs, administration of milrinone lactate should be reduced or temporarily discontinued until the patient's condition stabilizes. No specific antidote is known, but general measures for circulatory support should be taken.

DOSAGE AND ADMINISTRATION

Milrinone Lactate Injection, USP should be administered with a loading dose followed by a continuous infusion (maintenance dose) according to the following guidelines:

LOADING DOSE

50 mcg/kg: Administer slowly over 10 minutes

The table below shows the loading dose in milliliters (mL) of milrinone lactate (1mg/mL) by patient body weight (kg).

	Loadin	g Dose	(mL) U	sing 1	mg/mL (Concen	tration				
	Patient	Body	Weight	(kg)							
kg	30	40	50	60	70	80	90	100	110	120	
mL	1.5	2	2.5	3	3.5	4	4.5	5	5.5	6	

The loading dose may be given undiluted, but diluting to a rounded total volume of 10 or 20 mL (see Maintenance Dose for diluents) may simplify the visualization of the injection rate.

MAINTENANCE DOSE

Infusion Rate	Total Daily Dose (24 Hours)	
Minimum 0.375 mcg/kg/min	0.59 mg/kg	
Standard 0.5 mcg/kg/min	0.77 mg/kg	Administer as a continuous intravenous infusion
0.75 Maximum mcg/kg/min	1.13 mg/kg	

Milrinone lactate drawn from vials should be diluted prior to maintenance dose administration. The diluents that may be used are 0.45% Sodium Chloride Injection USP, 0.9% Sodium Chloride Injection USP, or 5% Dextrose Injection USP. The table below shows the volume of diluent in milliliters (mL) that must be used to achieve 200 mcg/mL concentration for infusion, and the resultant total volumes.

Desired Infusion Concentration mcg/mL	Milrinone Lactate Injection 1 mg/mL (mL)	Diluent (mL)	Total Volume (mL)
200	10	40	50
200	20	80	100

The infusion rate should be adjusted according to hemodynamic and clinical response. Patients should be closely monitored. In controlled clinical studies, most patients showed an improvement in hemodynamic status as evidenced by increases in cardiac output and reductions in pulmonary capillary wedge pressure.

Note: See **Dosage Adjustment in Renally Impaired Patients**. Dosage may be titrated to the maximum hemodynamic effect and should not exceed 1.13 mg/kg/day. Duration of therapy should depend upon patient responsiveness.

The maintenance dose in mL/hr by patient body weight (kg) may be determined by reference to the following table.

Milrinone Infusion Rate (mL/hr) Using 200 mcg/mL Concentration

Maintenance Dose (mcg/kg/min)	Patie	nt Boo	dy We	eight (kg)				
Maintenance Dose (mcg/kg/min)	30 40	50	60	70	80	90	100	110	120
0.375	3.4 4.5	5.6	6.8	7.9	9	10.1	11.3	12.4	13.5
0.4	3.6 4.8	6	7.2	8.4	9.6	10.8	12	13.2	14.4
0.5	4.5 6	7.5	9	10.5	12	13.5	15	16.5	18
0.6	5.4 7.2	9	10.8	12.6	14.4	16.2	18	19.8	21.6
0.7	6.3 8.4	10.5	12.6	14.7	16.8	18.9	21	23.1	25.2

When administering milrinone lactate by continuous infusion, it is advisable to use a calibrated electronic infusion device.

Intravenous drug products should be inspected visually and should not be used if particulate matter or discoloration is present.

Dosage Adjustment in Renally Impaired Patients

Data obtained from patients with severe renal impairment (creatinine clearance = 0 to 30 mL/min) but without congestive heart failure have demonstrated that the presence of renal impairment significantly increases the terminal elimination half-life of milrinone lactate. Reductions in infusion rate may be necessary in patients with renal impairment. For patients with clinical evidence of renal impairment, the recommended infusion rate can be obtained from the following table:

Creatinine Clearance (mL/min/1.73m ²)	Infusion Rate (mcg/kg/min)
5	0.2
10	0.23
20	0.28
30	0.33
40	0.38
50	0.43

HOW SUPPLIED

Milrinone Lactate Injection, USP is supplied as 10 mL single-dose vials in a box of 10, NDC 42677-313-10; as 20 mL single-dose vials box of 10, NDC 42677-314-10, containing a sterile, clear, colorless to pale yellow solution. Each mL contains milrinone lactate equivalent to 1 mg milrinone.

Store at 20° to 25°C (68° to 77°F) [See USP Controlled Room Temperature]. Avoid freezing.

Discard unused portion.

Manufactured by: Shandong New Time Pharmaceutical Co., Ltd., No. 1, North Outer Ring Road, Feixian, Shandong 273400, China. Revised: 08/2022 LBL 128

PRINCIPAL DISPLAY PANEL -10 mL Vial Container and Carton

10 mL Vial Container

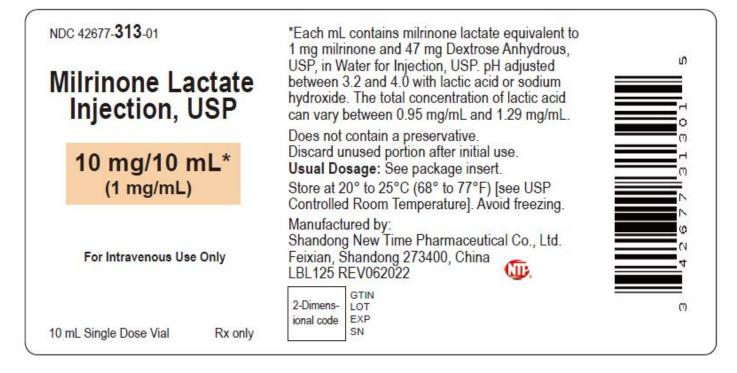
Milrinone Lactate Injection

10 mg/ 10 mL (1 mg/mL)

NDC 42677-313-01

Rx only

For Intravenous Use Only



10 mL Vial Carton


Milrinone	Lactate	Injection
-----------	---------	-----------

10		10		/1			١
τU	mg/	τU	IIIL	(Τ	mg/	IIIL)

NDC 42677-313-10

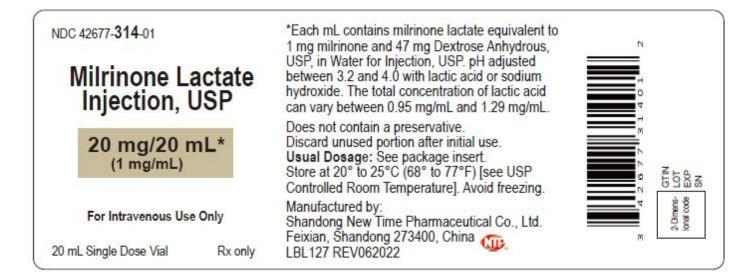
Rx only

For Intravenous Use Only



PRINCIPAL DISPLAY PANEL -20 mL Vial Container and Carton

20 mL Vial Container Milrinone Lactate Injection 20 mg/ 20 mL (1 mg/mL) NDC 42677-314-01 Rx only For Intravenous Use Only



20 mL Vial Carton Milrinone Lactate Injection 20 mg/ 20 mL (1 mg/mL) NDC 42677-314-10 Rx only For Intravenous Use Only

	10 x 20 mL Single Dose	Vials
	tate Injection, USP	
20		
(1	mg/20 mL* mg/mL)	
Rx only	For Intravenous Use C	nly
3	6 7 7 ⁰ 31 41 0	Milrinone Lactate Injection, USP 20 mg/20 mL* (1 mg/mL)
Dextrose Anhydrous, USP, in Wate 4.0 with lactic acid or sodium hydro vary between 0.95 mg/mL and 1.29 Does not contain a preservative. Usual Dosage: See package inser Discard Unused Portion. Store at 20° to 25°C (68° to 77°F) USP Controlled Room Temperature Avoid freezing. NDC 42677-314-10 Milrinone Lac 20	r for Injection, USP. pH adjusted between 3.2 a xide. The total concentration of lactic acid can img/mL. Manufactured by: t. Shandong New Time Pharmaceutical Co., Ltd. [see Feixian, Shandong 273400, China]. LBL128 REV102021 10 x 20 mL Single Dose ctate Injection, USP mg/20 mL* mg/mL)	Vials
	(1 Rx only *Each mL contains miltrinone lactate Dextrose Anhydrous, USP, in Water 4.0 with lactic acid or sodium hydro vary between 0.95 mg/mL and 1.29 Does not contain a preservative. Usual Dosage: See package inser Discard Unused Portion. Store at 20° to 25°C (68° to 77°F) USP Controlled Room Temperature Avoid freezing. NDC 42677-314-10 Milrinone Lactate (1	(1 mg/mL) Rx only For Intravenous Use O

	MILR	RINONI	E LACT	ATE
--	------	--------	--------	-----

milrinone lactate injection, solution

HUMAN PRESCRIPTION DRUG	ltem Co	ode (Sou	rce)	NDC:42	677-313
INTRAVENOUS					
Majaty					
Molety					
dient Name		Basis o	f Strengt	h St	trength
R81MO8) (MILRINONE - UNII:JU9YAX0	4C7)	MILRINONE	1	1 m	g in 1 mL
ngredient Name			St	trengt	h
SLOG7ROOK)			47 mg in 1	. mL	
	INTRAVENOUS Moiety dient Name	INTRAVENOUS Moiety dient Name R81MO8) (MILRINONE - UNII:JU9YAX04C7)	INTRAVENOUS Moiety dient Name Basis or R81M08) (MILRINONE - UNII: JU9YAX04C7) MILRINONE	INTRAVENOUS Moiety dient Name Basis of Strengt MilRiNONE - UNII:JU9YAX04C7) MilRiNONE St	INTRAVENOUS Moiety dient Name Basis of Strength I m Strengt Strengt

SODIUM HYDRO	XIDE (UNII:	55X04Q	C32I)						
NATER (UNII: 05	9QF0KO0R)								
Packaging									
# Item Code	2	Pack	age Description			eting Sta Date	rt		eting End Date
1 NDC:42677-31	³⁻ 10 in 1	CARTON		03	3/01/202	3			
1 NDC:42677-31 01	3- 10 mL i Product		Type 0: Not a Combination						
Marketing	g Infor	matio	on						
Marketing Category	Ар	plicati	on Number or Monogra Citation	ph	Mar	keting St Date	art	Marl	keting End Date
ANDA	ANDA	216373			02/28/2	2023			
			tion						
Product Info		n	tion HUMAN PRESCRIPTION DRUG		ltem C	ode (Sou	rce)	NDC	2:42677-314
Product Info Product Type	ormation	n ł			ltem C	ode (Sou	rce)	NDC	2:42677-314
Product Info Product Type Route of Admi	ormation	n 	HUMAN PRESCRIPTION DRUG NTRAVENOUS		ltem C	ode (Sou	rce)	NDC	2:42677-314
Product Info Product Type Route of Admi	ormation inistration dient/Ac	n n I	HUMAN PRESCRIPTION DRUG NTRAVENOUS		ltem C	ode (Sou Basis o			:42677-314 Strength
Product Info Product Type Route of Admi Active Ingre	ormation inistration dient/Ac	n n :tive M Ingred	HUMAN PRESCRIPTION DRUG NTRAVENOUS Ioiety				f Strer	ngth	
Product Info Product Type Route of Admi Active Ingre MILRINONE LAC	ormation inistratio dient/Ac I TATE (UNIII	n I n I tive M Ingred : 9K8XR8	HUMAN PRESCRIPTION DRUG NTRAVENOUS Ioiety ient Name			Basis o	f Strer	ngth	Strength
Product Info Product Type Route of Admi Active Ingre MILRINONE LAC	ormation inistratio dient/Ac TATE (UNII: redients	n I ctive M Ingred : 9K8XR8	HUMAN PRESCRIPTION DRUG NTRAVENOUS Ioiety ient Name 11M08) (MILRINONE - UNII:JUS			Basis o MILRINONE	f Strer	ngth Stre	Strength 1 mg in 1 m ngth
Product Info Product Type Route of Admi Active Ingre MILRINONE LAC	ormation inistration dient/Ac TATE (UNIII: redients XTROSE (U	n Ingred : 9K8XR8	HUMAN PRESCRIPTION DRUG NTRAVENOUS Ioiety ient Name 11M08) (MILRINONE - UNII:JUS			Basis o MILRINONE	f Strer	ngth Stre	Strength 1 mg in 1 m ngth
Product Info Product Type Route of Admi Active Ingre MILRINONE LAC Inactive Ingr ANHYDROUS DE LACTIC ACID (UP	ormation inistration dient/Ac TATE (UNII: redients XTROSE (U NII: 33X04X/	n I n I tive M Ingred : 9K8XR8 S Ing JNII: 5SL ASAT)	HUMAN PRESCRIPTION DRUG NTRAVENOUS Ioiety ient Name PIMO8) (MILRINONE - UNII:JUS Iredient Name 0G 7R0OK)			Basis o MILRINONE	f Strer	ngth Stre	Strength 1 mg in 1 m ngth
Product Info Product Type Route of Admi Active Ingre MILRINONE LAC Inactive Ingr ANHYDROUS DE LACTIC ACID (UP SODIUM HYDRO	ormation inistratio dient/Ac TATE (UNII: redients XTROSE (U NII: 33X04X/ XIDE (UNII:	n I n I ctive M Ingred : 9K8XR8 JNII: 5SL ASAT) : 55X04Q	HUMAN PRESCRIPTION DRUG NTRAVENOUS Ioiety ient Name PIMO8) (MILRINONE - UNII:JUS Iredient Name 0G 7R0OK)			Basis o MILRINONE	f Strer	ngth Stre	Strength 1 mg in 1 m ngth
milrinone lactat Product Info Product Type Route of Admi Active Ingre MILRINONE LAC Inactive Ingr ANHYDROUS DE LACTIC ACID (UN SODIUM HYDRO WATER (UNII: 05)	ormation inistratio dient/Ac TATE (UNII: redients XTROSE (U NII: 33X04X/ XIDE (UNII:	n I n I ctive M Ingred : 9K8XR8 JNII: 5SL ASAT) : 55X04Q	HUMAN PRESCRIPTION DRUG NTRAVENOUS Ioiety ient Name PIMO8) (MILRINONE - UNII:JUS Iredient Name 0G 7R0OK)			Basis o MILRINONE	f Strer	ngth Stre	Strength 1 mg in 1 m ngth
Product Info Product Type Route of Admi Active Ingre MILRINONE LAC Inactive Ingr ANHYDROUS DE LACTIC ACID (UP SODIUM HYDRO	ormation inistratio dient/Ac TATE (UNII: redients XTROSE (U NII: 33X04X/ XIDE (UNII:	n I n I ctive M Ingred : 9K8XR8 JNII: 5SL ASAT) : 55X04Q	HUMAN PRESCRIPTION DRUG NTRAVENOUS Ioiety ient Name PIMO8) (MILRINONE - UNII:JUS Iredient Name 0G 7R0OK)			Basis o MILRINONE	f Strer	ngth Stre	Strength 1 mg in 1 m ngth

#	ltem Code	Package Description	Marketing Start Date	Marketing End Date
1	NDC:42677-314- 10	10 in 1 CARTON	03/01/2023	
1	NDC:42677-314- 01	20 mL in 1 VIAL; Type 0: Not a Combination Product		

Marketing Information						
Marketing Category	Application Number or Monograph Citation	Marketing Start Date	Marketing End Date			
ANDA	ANDA216373	03/01/2023				

Labeler - Shandong New Time Pharmaceutical Co., Ltd. (545298254)

Establishment

Name	Address	ID/FEI	Business Operations
Shandong New Time Pharmaceutical Co., Ltd.		545298254	manufacture(42677-313, 42677-314)

Revised: 1/2024

Shandong New Time Pharmaceutical Co., Ltd.