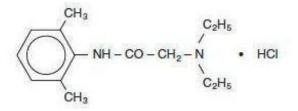
GENERAL SURGERY KIT- tray, surgical Centurion Medical Products

General Surgery Kit

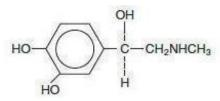
Description

Xylocaine (lidocaine HCl) Injections are sterile, nonpyrogenic, aqueous solutions that contain a local anesthetic agent with or without epinephrine and are administered parenterally by injection. See INDICATIONS for specific uses.

Xylocaine solutions contain lidocaine HCl, which is chemically designated as acetamide, 2-(diethylamino)-N-(2,6-dimethylphenyl)-, monohydrochloride and has the molecular wt. 270.8. Lidocaine HCl (C14H22N2O • HCl) has the following structural formula:



Epinephrine is (-) -3, 4-Dihydroxy-α-[(methylamino) methyl] benzyl alcohol and has the molecular wt. 183.21. Epinephrine (C9H13NO3) has the following structural formula:



Dosage forms listed as Xylocaine-MPF indicate single dose solutions that are Methyl Paraben Free (MPF).

Xylocaine MPF is a sterile, nonpyrogenic, isotonic solution containing sodium chloride. Xylocaine in multiple dose vials: Each mL also contains 1 mg methylparaben as antiseptic preservative. The pH of these solutions is adjusted to approximately 6.5 (5.0 to 7.0) with sodium hydroxide and/or hydrochloric acid.

Xylocaine MPF with Epinephrine is a sterile, nonpyrogenic, isotonic solution containing sodium chloride. Each mL contains lidocaine hydrochloride and epinephrine, with 0.5 mg sodium metabisulfite as an antioxidant and 0.2 mg citric acid as a stabilizer. Xylocaine with Epinephrine in multiple dose vials: Each mL also contains 1 mg methylparaben as antiseptic preservative. The pH of these solutions is adjusted to approximately 4.5 (3.3 to 5.5) with sodium hydroxide and/or hydrochloric acid. Filled under nitrogen.

For Infiltration and Nerve Block

Rx only

CLINICAL PHARMACOLOGY

Mechanism of Action

Lidocaine HCl stabilizes the neuronal membrane by inhibiting the ionic fluxes required for the initiation and conduction of

impulses thereby effecting local anestethic action.

Hemodynamics

Excessive blood levels may cause changes in cardiac output, total peripheral resistance, and mean arterial pressure. With central neural blockade these changes may be attributable to block of autonomic fibers, a direct depressant effect of the local anesthetic agent on various components of the cardiovascular system, and/or the beta-adrenergic receptor stimulating action of epinephrine when present. The net effect is normally a modest hypotension when the recommended dosages are not exceeded.

Pharmacokinetics and Metabolism

Information derived from diverse formulations, concentrations and usages reveals that lidocaine HCl is completely absorbed following parenteral administration, its rate of absorption depending, for example, upon various factors such as the site of administration and the presence or absence of a vasoconstrictor agent. Except for intravascular administration, the highest blood levels are obtained following intercostal nerve block and the lowest after subcutaneous administration.

The plasma binding of lidocaine HCl is dependent on drug concentration, and the fraction bound decreases with increasing concentration. At concentrations of 1 to 4 mcg of free base per mL 60 to 80 percent of lidocaine HCl is protein bound. Binding is also dependent on the plasma concentration of the alpha-1-acid glycoprotein.

Lidocaine HCl crosses the blood-brain and placental barriers, presumably by passive diffusion.

Lidocaine HCl is metabolized rapidly by the liver, and metabolites and unchanged drug are excreted by the kidneys. Biotransformation includes oxidative N-dealkylation, ring hydroxylation, cleavage of the amide linkage, and conjugation. N-dealkylation, a major pathway of biotransformation, yields the metabolites monoethylglycinexylidide and glycinexylidide. The pharmacological/toxicological actions of these metabolites are similar to, but less potent than, those of lidocaine HCl. Approximately 90% of lidocaine HCl administered is excreted in the form of various metabolites, and less than 10% is excreted unchanged. The primary metabolite in urine is a conjugate of 4-hydroxy-2,6-dimethylaniline.

The elimination half-life of lidocaine HCl following an intravenous bolus injection is typically 1.5 to 2 hours. Because of the rapid rate at which lidocaine HCl is metabolized, any condition that affects liver function may alter lidocaine HCl kinetics. The half-life may be prolonged two-fold or more in patients with liver dysfunction. Renal dysfunction does not affect lidocaine HCl kinetics but may increase the accumulation of metabolites.

Factors such as acidosis and the use of CNS stimulants and depressants affect the CNS levels of lidocaine HCl required to produce overt systemic effects. Objective adverse manifestations become increasingly apparent with increasing venous plasma levels above 6 mcg free base per mL. In the rhesus monkey arterial blood levels of 18 to 21 mcg/mL have been shown to be threshold for convulsive activity.

INDICATIONS AND USAGE

Xylocaine (lidocaine HCl) Injections are indicated for production of local or regional anesthesia by infiltration techniques such as percutaneous injection and intravenous regional anesthesia by peripheral nerve block techniques such as brachial plexus and intercostal and by central neural techniques such as lumbar and caudal epidural blocks, when the accepted procedures for these techniques as described in standard textbooks are observed.

CONTRAINDICATIONS

Lidocaine HCl is contraindicated in patients with a known history of hypersensitivity to local

WARNINGS

XYLOCAINE INJECTIONS FOR INFILTRATION AND NERVE BLOCK SHOULD BE EMPLOYED ONLY BY CLINICIANS WHO ARE WELL VERSED IN DIAGNOSIS AND MANAGEMENT OF DOSE-RELATED TOXICITY AND OTHER ACUTE EMERGENCIES THAT MIGHT ARISE FROM THE BLOCK TO BE EMPLOYED AND THEN ONLY AFTER ENSURING THE IMMEDIATE AVAILABILITY OF OXYGEN, OTHER RESUSCITATIVE DRUGS, CARDIOPULMONARY EQUIPMENT AND THE PERSONNEL NEEDED FOR PROPER MANAGEMENT OF TOXIC REACTIONS AND RELATED EMERGENCIES (see also ADVERSE REACTIONS and PRECAUTIONS). DELAY IN PROPER MANAGEMENT OF DOSE-RELATED TOXICITY, UNDERVENTILATION FROM ANY CAUSE AND/OR ALTERED SENSITIVITY MAY LEAD TO THE DEVELOPMENT OF ACIDOSIS, CARDIAC ARREST AND, POSSIBLY, DEATH.

Intra-articular infusions of local anesthetics following arthroscopic and other surgical procedures is an unapproved use, and there have been post-marketing reports of chondrolysis in patients receiving such infusions. The majority of reported cases of chondrolysis have involved the shoulder joint; cases of gleno-humeral chondrolysis have been described in pediatric and adult patients following intra-articular infusions of local anesthetics with and without epinephrine for periods of 48 to 72 hours. There is insufficient information to determine whether shorter infusion periods are not associated with these findings. The time of onset of symptoms, such as joint pain, stiffness and loss of motion can be variable, but may begin as early as the 2nd month after surgery. Currently, there is no effective treatment for chondrolysis; patients who experienced chondrolysis have required additional diagnostic and therapeutic procedures and some required arthroplasty or shoulder replacement.

To avoid intravascular injection, aspiration should be performed before the local anesthetic solution is injected. The needle must be repositioned until no return of blood can be elicited by aspiration. Note, however, that the absence of blood in the syringe does not guarantee that intravascular injection has been avoided.

Local anesthetic solutions containing antimicrobial preservatives (eg, methylparaben) should not be used for epidural or spinal anesthesia because the safety of these agents has not been established with regard to intrathecal injection, either intentional or accidental.

Xylocaine with epinephrine solutions contain sodium metabisulfite, a sulfite that may cause allergictype reactions including anaphylactic symptoms and life-threatening or less severe asthmatic episodes in certain susceptible people. The overall prevalence of sulfite sensitivity in the general population is unknown and probably low. Sulfite sensitivity is seen more frequently in asthmatic than in non-asthmatic people.

PRECAUTIONS

General

The safety and effectiveness of lidocaine HCl depend on proper dosage, correct technique, adequate precautions, and readiness for emergencies. Standard textbooks should be consulted for specific techniques and precautions for various regional anesthetic procedures.

Resuscitative equipment, oxygen, and other resuscitative drugs should be available for immediate use (see WARNINGS and ADVERSE REACTIONS). The lowest dosage that results in effective anesthesia should be used to avoid high plasma levels and serious adverse effects. Syringe aspirations should also be performed before and during each supplemental injection when using indwelling catheter techniques. During the administration of epidural anesthesia, it is recommended that a test dose be administered initially and that the patient be monitored for central nervous system toxicity and cardiovascular toxicity, as well as for signs of unintended intrathecal administration, before proceeding.

When clinical conditions permit, consideration should be given to employing local anesthetic solutions that contain epinephrine for the test dose because circulatory changes compatible with epinephrine may also serve as a warning sign of unintended intravascular injection. An intravascular injection is still possible even if aspirations for blood are negative. Repeated doses of lidocaine HCl may cause significant increases in blood levels with each repeated dose because of slow accumulation of the drug or its metabolites. Tolerance to elevated blood levels varies with the status of the patient. Debilitated, elderly patients, acutely ill patients, and children should be given reduced doses commensurate with their age and physical condition. Lidocaine HCl should also be used with caution in patients with severe shock or heart block.

Lumbar and caudal epidural anesthesia should be used with extreme caution in persons with the following conditions: existing neurological disease, spinal deformities, septicemia, and severe hypertension.

Local anesthetic solutions containing a vasoconstrictor should be used cautiously and in carefully circumscribed quantities in areas of the body supplied by end arteries or having otherwise compromised blood supply. Patients with peripheral vascular disease and those with hypertensive vascular disease may exhibit exaggerated vasoconstrictor response. Ischemic injury or necrosis may result. Preparations containing a vasoconstrictor should be used with caution in patients during or following the administration of potent general anesthetic agents, since cardiac arrhythmias may occur under such conditions.

Careful and constant monitoring of cardiovascular and respiratory (adequacy of ventilation) vital signs and the patient's state of consciousness should be accomplished after each local anesthetic injection. It should be kept in mind at such times that restlessness, anxiety, tinnitus, dizziness, blurred vision, tremors, depression or drowsiness may be early warning signs of central nervous system toxicity.

Since amide-type local anesthetics are metabolized by the liver, Xylocaine Injection should be used with caution in patients with hepatic disease. Patients with severe hepatic disease, because of their inability to metabolize local anesthetics normally, are at greater risk of developing toxic plasma concentrations. Xylocaine Injection should also be used with caution in patients with impaired cardiovascular function since they may be less able to compensate for functional changes associated with the prolongation of A-V conduction produced by these drugs.

Many drugs used during the conduct of anesthesia are considered potential triggering agents for familial malignant hyperthermia. Since it is not known whether amide-type local anesthetics may trigger this reaction and since the need for supplemental general anesthesia cannot be predicted in advance, it is suggested that a standard protocol for the management of malignant hyperthermia should be available. Early unexplained signs of tachycardia, tachypnea, labile blood pressure and metabolic acidosis may precede temperature elevation. Successful outcome is dependent on early diagnosis, prompt discontinuance of the suspect triggering agent(s) and institution of treatment, including oxygen therapy, indicated supportive measures and dantrolene (consult dantrolene sodium intravenous package insert before using).

Proper tourniquet technique, as described in publications and standard textbooks, is essential in the performance of intravenous regional anesthesia. Solutions containing epinephrine or other vasoconstrictors should not be used for this technique.

Lidocaine HCl should be used with caution in persons with known drug sensitivities. Patients allergic to para-aminobenzoic acid derivatives (procaine, tetracaine, benzocaine, etc.) have not shown cross-sensitivity to lidocaine HCl.

Use in the Head and Neck Area

Small doses of local anesthetics injected into the head and neck area, including retrobulbar, dental and stellate ganglion blocks, may produce adverse reactions similar to systemic toxicity seen with unintentional intravascular injections of larger doses. Confusion, convulsions, respiratory depression

and/or respiratory arrest, and cardiovascular stimulation or depression have been reported. These reactions may be due to intra-arterial injection of the local anesthetic with retrograde flow to the cerebral circulation. Patients receiving these blocks should have their circulation and respiration monitored and be constantly observed. Resuscitative equipment and personnel for treating adverse reactions should be immediately available. Dosage recommendations should not be exceeded (see DOSAGE AND ADMINISTRATION).

Information for Patients

When appropriate, patients should be informed in advance that they may experience temporary loss of sensation and motor activity, usually in the lower half of the body, following proper administration of epidural anesthesia.

Clinically Significant Drug Interactions

The administration of local anesthetic solutions containing epinephrine or norepinephrine to patients receiving monoamine oxidase inhibitors or tricyclic antidepressants may produce severe, prolonged hypertension.

Phenothiazines and butyrophenones may reduce or reverse the pressor effect of epinephrine.

Concurrent use of these agents should generally be avoided. In situations when concurrent therapy is necessary, careful patient monitoring is essential.

Concurrent administration of vasopressor drugs (for the treatment of hypotension related to obstetric blocks) and ergot-type oxytocic drugs may cause severe, persistent hypertension or cerebrovascular accidents.

Drug/Laboratory Test Interactions

The intramuscular injection of lidocaine HCl may result in an increase in creatine phosphokinase levels. Thus, the use of this enzyme determination, without isoenzyme separation, as a diagnostic test for the presence of acute myocardial infarction may be compromised by the intramuscular injection of lidocaine HCl.

Carcinogenesis, Mutagenesis, Impairment of Fertility

Studies of lidocaine HCl in animals to evaluate the carcinogenic and mutagenic potential or the effect of fertility have not

been conducted.

Pregnancy

Teratogenic Effects: Pregnancy Category B.

Reproduction studies have been performed in rats at doses up to 6.6 times the human dose and have revealed no evidence of harm to the fetus caused by lidocaine HCl. There are, however, no adequate and well-controlled studies in pregnant women. Animal reproduction studies are not always predictive of human response. General consideration should be given to this fact before administering lidocaine HCl to women of childbearing potential, especially during early pregnancy when maximum organogenesis takes place.

Labor and Delivery

Local anesthetics rapidly cross the placenta and when used for epidural, paracervical, pudendal or caudal block anesthesia, can cause varying degrees of maternal, fetal and neonatal toxicity (see CLINICAL PHARMACOLOGY, Pharmacokinetics and Metabolism). The potential for toxicity depends upon the procedure performed, the type and amount of drug used, and the technique of drug administration. Adverse reactions in the parturient, fetus and neonate involve alterations of the central

nervous system, peripheral vascular tone and cardiac function.

Maternal hypotension has resulted from regional anesthesia. Local anesthetics produce vasodilation by blocking sympathetic nerves. Elevating the patient's legs and positioning her on her left side will help prevent decreases in blood pressure.

The fetal heart rate also should be monitored continuously, and electronic fetal monitoring is highly advisable.

Epidural, spinal, paracervical, or pudendal anesthesia may alter the forces of parturition through changes in uterine contractility or maternal expulsive efforts. In one study, paracervical block anesthesia was associated with a decrease in the mean duration of first stage labor and facilitation of cervical dilation. However, spinal and epidural anesthesia have also been reported to prolong the second stage of labor by removing the parturient's reflex urge to bear down or by interfering with motor function. The use of obstetrical anesthesia may increase the need for forceps assistance.

The use of some local anesthetic drug products during labor and delivery may be followed by diminished muscle strength and tone for the first day or two of life. The long-term significance of these observations is unknown. Fetal bradycardia may occur in 20 to 30 percent of patients receiving paracervical nerve block anesthesia with the amide-type local anesthetics and may be associated with fetal acidosis. Fetal heart rate should always be monitored during paracervical anesthesia. The physician should weigh the possible advantages against risks when considering a paracervical block in prematurity, toxemia of pregnancy, and fetal distress. Careful adherence to recommended dosage is of the utmost importance in obstetrical paracervical block. Failure to achieve adequate analgesia with recommended doses should arouse suspicion of intravascular or fetal intracranial injection. Cases compatible with unintended fetal intracranial injection of local anesthetic solution have been reported following intended paracervical or pudendal block or both. Babies so affected present with unexplained neonatal depression at birth, which correlates with high local anesthetic serum levels, and often manifest seizures within six hours. Prompt use of supportive measures combined with forced urinary excretion of the local anesthetic has been used successfully to manage this complication.

Case reports of maternal convulsions and cardiovascular collapse following use of some local anesthetics for paracervical block in early pregnancy (as anesthesia for elective abortion) suggest that systemic absorption under these circumstances may be rapid. The recommended maximum dose of each drug should not be exceeded. Injection should be made slowly and with frequent aspiration. Allow a 5-minute interval between sides.

Nursing Mothers

It is not known whether this drug is excreted in human milk. Because many drugs are excreted in human milk, caution should be exercised when lidocaine HCl is administered to a nursing woman.

Pediatric Use

Dosages in children should be reduced, commensurate with age, body weight and physical condition (see DOSAGE AND ADMINISTRATION).

ADVERSE REACTIONS

Systemic

Adverse experiences following the administration of lidocaine HCl are similar in nature to those observed with other amide local anesthetic agents. These adverse experiences are, in general, dose-related and may result from high plasma levels caused by excessive dosage, rapid absorption or inadvertent intravascular injection, or may result from a hypersensitivity, idiosyncrasy or diminished tolerance on the part of the patient. Serious adverse experiences are generally systemic in nature. The following types are those most commonly reported:

Central Nervous System

CNS manifestations are excitatory and/or depressant and may be characterized by lightheadedness, nervousness, apprehension, euphoria, confusion, dizziness, drowsiness, tinnitus, blurred or double vision, vomiting, sensations of heat, cold or numbness, twitching, tremors, convulsions, unconsciousness, respiratory depression and arrest. The excitatory manifestations may be very brief or may not occur at all, in which case the first manifestation of toxicity may be drowsiness merging into unconsciousness and respiratory arrest.

Drowsiness following the administration of lidocaine HCl is usually an early sign of a high blood level of the drug and may occur as a consequence of rapid absorption.

Cardiovas cular Sys tem

Cardiovascular manifestations are usually depressant and are characterized by bradycardia, hypotension, and cardiovascular collapse, which may lead to cardiac arrest.

Allergic

Allergic reactions are characterized by cutaneous lesions, urticaria, edema or anaphylactoid reactions. Allergic reactions may occur as a result of sensitivity either to local anesthetic agents or to the methylparaben used as a preservative in the multiple dose vials. Allergic reactions as result of sensitivity to lidocaine HCl are extremely rare and, if they occur, should be managed by conventional means. The detection of sensitivity by skin testing is of doubtful value.

Neurologic

The incidences of adverse reactions associated with the use of local anesthetics may be related to the total dose of local anesthetic administered and are also dependent upon the particular drug used, the route of administration and the physical status of the patient. In a prospective review of 10,440 patients who received lidocaine HCl for spinal anesthesia, the incidences of adverse reactions were reported to be about 3 percent each for positional headaches, hypotension and backache; 2 percent for shivering; and less than 1 percent each for peripheral nerve symptoms, nausea, respiratory inadequacy and double vision. Many of these observations may be related to local anesthetic techniques, with or without a contribution from the local anesthetic.

In the practice of caudal or lumbar epidural block, occasional unintentional penetration of the subarachnoid space by the catheter may occur. Subsequent adverse effects may depend partially on the amount of drug administered subdurally. These may include spinal block of varying magnitude (including total spinal block), hypotension secondary to spinal block, loss of bladder and bowel control, and loss of perineal sensation and sexual function. Persistent motor, sensory and/or autonomic (sphincter control) deficit of some lower spinal segments with slow recovery (several months) or incomplete recovery have been reported in rare instances when caudal or lumbar epidural block has been attempted. Backache and headache have also been noted following use of these anesthetic procedures.

There have been reported cases of permanent injury to extraocular muscles requiring surgical repair following retrobulbar administration.

OVERDOSAGE

Acute emergencies from local anesthetics are generally related to high plasma levels encountered during therapeutic use of local anesthetics or to unintended subarachnoid injection of local anesthetic solution (see ADVERSE REACTIONS, WARNINGS, and PRECAUTIONS).

Management of Local Anesthetic Emergencies

The first consideration is prevention, best accomplished by careful and constant monitoring of cardiovascular and respiratory vital signs and the patient's state of consciousness after each local

anesthetic injection. At the first sign of change, oxygen should be administered.

The first step in the management of convulsions, as well as underventilation or apnea due to unintended subarachnoid injection of drug solution, consists of immediate attention to the maintenance of a patent airway and assisted or controlled ventilation with oxygen and a delivery system capable of permitting immediate positive airway pressure by mask. Immediately after the institution of these ventilatory measures, the adequacy of the circulation should be evaluated, keeping in mind that drugs used to treat convulsions sometimes depress the circulation when administered intravenously. Should convulsions persist despite adequate respiratory support, and if the status of the circulation permits, small increments of an ultra-short acting barbiturate (such as thiopental or thiamylal) or a benzodiazepine (such as diazepam) may be administered intravenously. The clinician should be familiar, prior to the use of local anesthetics, with these anticonvulsant drugs. Supportive treatment of circulatory depression may require administration of intravenous fluids and, when appropriate, a vasopressor as directed by the clinical situation (eg, ephedrine).

If not treated immediately, both convulsions and cardiovascular depression can result in hypoxia, acidosis, bradycardia, arrhythmias and cardiac arrest. Underventilation or apnea due to unintentional subarachnoid injection of local anesthetic solution may produce these same signs and also lead to cardiac arrest if ventilatory support is not instituted. If cardiac arrest should occur, standard cardiopulmonary resuscitative measures should be instituted.

Endotracheal intubation, employing drugs and techniques familiar to the clinician, may be indicated, after initial administration of oxygen by mask, if difficulty is encountered in the maintenance of a patent airway or if prolonged ventilatory support (assisted or controlled) is indicated.

Dialysis is of negligible value in the treatment of acute overdosage with lidocaine HCl.

The oral LD50 of lidocaine HCl in non-fasted female rats is 459 (346 to 773) mg/kg (as the salt) and 214 (159 to 324) mg/kg (as the salt) in fasted female rats.

DOSAGE AND ADMINISTRATION

Table 1 (Recommended Dosages) summarizes the recommended volumes and concentrations of Xylocaine Injection for various types of anesthetic procedures. The dosages suggested in this table are for normal healthy adults and refer to the use of epinephrine-free solutions. When larger volumes are required, only solutions containing epinephrine should be used except in those cases where vasopressor drugs may be contraindicated.

There have been adverse event reports of chondrolysis in patients receiving intra-articular infusions of local anesthetics following arthroscopic and other surgical procedures. Xylocaine is not approved for this use (see WARNINGS and DOSAGE AND ADMINISTRATION).

These recommended doses serve only as a guide to the amount of anesthetic required for most routine procedures. The actual volumes and concentrations to be used depend on a number of factors such as type and extent of surgical procedure, depth of anesthesia and degree of muscular relaxation required, duration of anesthesia required, and the physical condition of the patient. In all cases the lowest concentration and smallest dose that will produce the desired result should be given. Dosages should be reduced for children and for the elderly and debilitated patients and patients with cardiac and/or liver disease.

The onset of anesthesia, the duration of anesthesia and the degree of muscular relaxation are proportional to the volume and concentration (ie, total dose) of local anesthetic used. Thus, an increase in volume and concentration of Xylocaine Injection will decrease the onset of anesthesia, prolong the duration of anesthesia, provide a greater degree of muscular relaxation and increase the segmental spread of anesthesia. However, increasing the volume and concentration of Xylocaine Injection may result in a more profound fall in blood pressure when used in epidural anesthesia. Although the incidence of side effects with lidocaine HCl is quite low, caution should be exercised when employing

large volumes and concentrations, since the incidence of side effects is directly proportional to the total dose of local anesthetic agent injected.

For intravenous regional anesthesia, only the 50 mL single dose vial containing Xylocaine (lidocaine HCl) 0.5% Injection should be used.

Epidural Anesthesia

For epidural anesthesia, only the following dosage forms Xylocaine Injection are recommended:

1% without epinephrine 10 mL Plastic Ampule

1% without epinephrine 30 mL single dose solutions

1% with epinephrine 1:200,000 30 mL single dose solutions

1.5% without epinephrine 10 mL Plastic Ampule

1.5% without epinephrine 20 mL Plastic Ampule

1.5% with epinephrine 1:200,000 30 mL ampules, 30 mL single dose solutions

2% without epinephrine 10 mL Plastic Ampule

2% with epinephrine 1:200,000 20 mL ampules, 20 mL single dose solutions

Although these solutions are intended specifically for epidural anesthesia, they may also be used for infiltration and peripheral nerve block, provided they are employed as single dose units. These solutions contain no bacteriostatic agent.

In epidural anesthesia, the dosage varies with the number of dermatomes to be anesthetized (generally 2 to 3 mL of the indicated concentration per dermatome).

Caudal and Lumbar Epidural Block

As a precaution against the adverse experience sometimes observed following unintentional penetration of the subarachnoid space, a test dose such as 2 to 3 mL of 1.5% lidocaine HCl should be administered at least 5 minutes prior to injecting the total volume required for a lumbar or caudal epidural block. The test dose should be repeated if the patient is moved in a manner that may have displaced the catheter. Epinephrine, if contained in the test dose (10 to 15 mcg have been suggested), may serve as a warning of unintentional intravascular injection. If injected into a blood vessel, this amount of epinephrine is likely to produce a transient "epinephrine response" within 45 seconds, consisting of an increase in heart rate and systolic blood pressure, circumoral pallor, palpitations and nervousness in the unsedated patient. The sedated patient may exhibit only a pulse rate increase of 20 or more beats per minute for 15 or more seconds. Patients on beta blockers may not manifest changes in heart rate, but blood pressure monitoring can detect an evanescent rise in systolic blood pressure. Adequate time should be allowed for onset of anesthesia after administration of each test dose. The rapid injection of a large volume of Xylocaine Injection through the catheter should be avoided, and, when feasible, fractional doses should be administered.

In the event of the known injection of a large volume of local anesthetic solution into the subarachnoid space, after suitable resuscitation and if the catheter is in place, consider attempting the recovery of drug by draining a moderate amount of cerebrospinal fluid (such as 10 mL) through the epidural catheter.

MAXIMUM RECOMMENDED DOSAGES

Adults

For normal healthy adults, the individual maximum recommended dose of lidocaine HCl with epinephrine should not exceed 7 mg/kg (3.5 mg/lb) of body weight, and in general it is recommended that the maximum total dose not exceed 500 mg. When used without epinephrine the maximum individual

dose should not exceed 4.5 mg/kg (2 mg/lb) of body weight, and in general it is recommended that the maximum total dose does not exceed 300 mg. For continuous epidural or caudal anesthesia, the maximum recommended dosage should not be administered at intervals of less than 90 minutes. When continuous lumbar or caudal epidural anesthesia is used for non-obstetrical procedures, more drug may be administered if required to produce adequate anesthesia.

The maximum recommended dose per 90 minute period of lidocaine hydrochloride for paracervical block in obstetrical patients and non-obstetrical patients is 200 mg total. One half of the total dose is usually administered to each side. Inject slowly, five minutes between sides (see also discussion of paracervical block in PRECAUTIONS).

For intravenous regional anesthesia, the dose administered should not exceed 4 mg/kg in adults.

Children

It is difficult to recommend a maximum dose of any drug for children, since this varies as a function of age and weight. For children over 3 years of age who have a normal lean body mass and normal body development, the maximum dose is determined by the child's age and weight. For example, in a child of 5 years weighing 50 lbs the dose of lidocaine HCl should not exceed 75 to 100 mg (1.5 to 2 mg/lb). The use of even more dilute solutions (ie, 0.25 to 0.5%) and total dosages not to exceed 3 mg/kg (1.4 mg/lb) are recommended for induction of intravenous regional anesthesia in children.

In order to guard against systemic toxicity, the lowest effective concentration and lowest effective dose should be used at all times. In some cases it will be necessary to dilute available concentrations with 0.9% sodium chloride injection in order to obtain the required final concentration.

NOTE: Parenteral drug products should be inspected visually for particulate matter and discoloration prior to administration whenever the solution and container permit. The Injection is not to be used if its color is pinkish or darker than slightly yellow or if it contains a precipitate.

Procedure	Xylocaine (lidocaine hydrochloride) Injection (without epinephrine)		
Conc (%)	Vol (mL)	Total Dose (mg)	
Infiltration			
Percutaneous	0.5 or 1	1 to 60	5 to 300
Intravenous regional	0.5	10 to 60	50 to 300
Peripheral Nerve Blocks, eg,			
Brachial	1.5	15 to 20	225 to 300
Dental	2	1 to 5	20 to 100
Intercostal	1	3	30
Paravertebral	1	3 to 5	30 to 50
Pudendal (each side)	1	10	100
Paracervical			
Obstetrical analgesia			
(each side)	1	10	100
Sympathetic Nerve Blocks, eg,			
Cervical (stellate ganglion)	1	5	50
Lumbar	1	5 to 10	50 to 100
Central Neural Blocks			
Epidural*			
Thoracic	1	20 to 30	200 to 300

Table 1: Recommended Dosages

Lumbar			
Analgesia	1	25 to 30	250 to 300
Anesthesia	1.5	15 to 20	225 to 300
	2	10 to 15	200 to 300
Caudal			
Obstetrical analgesia	1	20 to 30	200 to 300
Surgical anesthesia	1.5	15 to 20	225 to 300

*Dose determined by number of dermatomes to be anesthetized (2 to 3 mL/dermatome).

THE ABOVE SUGGESTED CONCENTRATIONS AND VOLUMES SERVE ONLY AS A GUIDE. OTHER VOLUMES AND CONCENTRATIONS MAY BE USED PROVIDED THE TOTAL MAXIMUM RECOMMENDED DOSE IS NOT EXCEEDED.

STERILIZATION, STORAGE AND TECHNICAL PROCEDURES

Disinfecting agents containing heavy metals, which cause release of respective ions (mercury, zinc, copper, etc) should not be used for skin or mucous membrane disinfection as they have been related to incidents of swelling and edema. When chemical disinfection of multi-dose vials is desired, either isopropyl alcohol (91%) or ethyl alcohol (70%) is recommended. Many commercially available brands of rubbing alcohol, as well as solutions of ethyl alcohol not of USP grade, contain denaturants which are injurious to rubber and therefore are not to be used.

Dosage forms listed as Xylocaine-MPF indicate single dose solutions that are Methyl Paraben Free (MPF).

Xylocaine-MPF										Xylocaine						
Xylocaine Epinephrine (lidocaine HCI) Dilution Concentration (if present)		Ampul	es (mL)	Am	stic oule* nL)						Multiple Dose Vials (mL)				
	2	5	20	30	10	20	2	5	10	20	30	50	10	20	50	
0.5%													Х			X
0.5%	1:200,000		6	8			80 92 88 92						6 5	2	8 0	X
1%		Х	Х		Х	Х		Х	Х			Х		Х	Х	Х
1%	1:100,000		4										s 5	Х	Х	X
1%	1:200,000				Х					Х		Х				
1.5%	260			1		Х	Х									
1.5%	1:200,000		Х	8	Х	22 14	20 - 8 13 - 14			X		X	2	8	2	2
2%	-	Х				Х		Х	Х					Х	Х	Х
2%	1:100,000		2	81 5	5	2							24 C	8 5	Х	X
2%	1:200,000			Х						Х	Х			-		

HOW SUPPLIED

*Product manufactured for APP Pharmaceuticals, LLC.

All solutions should be stored at 20° to 25°C (68° to 77°F) [see USP Controlled Room Temperature]. Protect from light.

XYLOCAINE is a tradmark of APP Pharmaceuticals, LLC.



Revised: May 2011

General Surgery Kit Primary Label

CENTURION®

032312G

Reorder

XXXXXXXXX

Example General Surgery Tray

CONTENTS:

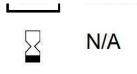
1 STERILE EXAMPLE GENERAL SURGERY TRAY

1 STERILE LIDOCAINE HCI SOLUTION

Example Only - Components & Title May Vary

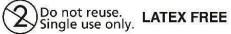


0000000000





NOTES: Store between 20-25°C (68-77°F).



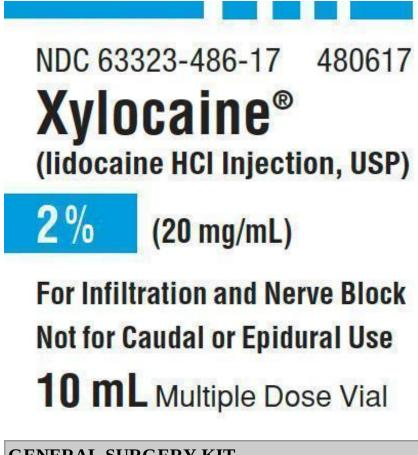
TEX FREE

CAUTION: Federal law (USA) restricts this device to sale by or on the order of a physician.

Consult

CENTURION MEDICAL PRODUCTS CORP. | WILLIAMSTON | MI | 48895 USA | 800.248.4058 | www.centurionmp.com

Xylocaine Label



GENERAL SURGERY KIT tray, surgical kit

Packaging t Icon Code Package Description Marketing Start Date Marketing End Date NHRIC:24840-1506-2 ID In I CASE ID ID I I TASE ID ID I I I PACKAGE COMBINATION Quantity of Parts Quantity of Parts Quantity of Parts Part I Package Quantity Part I of 1 XYLOCAINE KOUTE IN Product Information NEELINE Start Date NDC:63323-486 Route of Administration NEELINE ADD ID I	Product Information	n									
Item Code Package Description Marketing Start Date Marketing End Date NHRC:24840-1506-2 10 in 1 CASE Ioin 1 CASE Marketing Start Date Marketing End Date NIRIC:24840-1506-1 1 in 1 PACKAGE, COMBINATION Ioin 1 CASE Ioin 1 CASE Ioin 1 CASE Part I Package Quantity Total Product Quantity Total Product Quantity Ioin 1 Part I 1 VML, MULTFDOSE 10 mL Ioin I Ioin I Part I 1 MDC:63323-486 Ioin I Ioin I Ioin I Route of Administration INFELTRATION, PERINEURAL Ioin II Ioin IIIIIIIIIIIIIIIIIIIIIIIIIIIIIIIIIII	Product T ype	MEDICAL I	DEVICE	Item Code (S	Source)	NHRIC:24840-150	6				
Item Code Package Description Marketing Start Date Marketing End Date NHRC:24840-1506-2 10 in 1 CASE Ioin 1 CASE Marketing Start Date Marketing End Date NIRIC:24840-1506-1 1 in 1 PACKAGE, COMBINATION Ioin 1 CASE Ioin 1 CASE Ioin 1 CASE Part I Package Quantity Total Product Quantity Total Product Quantity Ioin 1 Part I 1 VML, MULTFDOSE 10 mL Ioin I Ioin I Part I 1 MDC:63323-486 Ioin I Ioin I Ioin I Route of Administration INFELTRATION, PERINEURAL Ioin II Ioin IIIIIIIIIIIIIIIIIIIIIIIIIIIIIIIIIII											
NHRIC:24840-1506-2 10 in 1 CASE NHRIC:24840-1506-1 1 in 1 PACKAGE, COMBINATION Quantity of Parts Part 1 Package Quantity Total Product Quantity Part 1 1 VIAL. MULTI-DOSE Part 1 of 1 XYLOCAINE ktocaine hydrochloride injection, solution Product Information kteen Code (Source) NEC:63323-486 Roule of Administration NFILTRATION, PERINEURAL Xetive Ingredient/Active Moiety Ingredient/Ration NFILTRATION, PERINEURAL Xetive Ingredient/Active Moiety Ingredient Name Basis of Strength Strengt NINESPED0987) Ingredient Name Strength	Packaging										
NHRG:24840-1506-1 In 1 PACKAGE, COMBINATION Quantity of Parts Part # Package Quantity Total Product Quantity Part 1 1 VIAL, MULTHDOSE 10 mL Part 1 of 1 XYLOCAINE Product Information Rem Code (Source) NDC:63323-486 Roue of Administration NPLTRATION, PERINEURAL Ctive Ingredient/Active Moiety Ingredient/Active Moiety Ingredient/Active Moiety Ingredient/Active Moiety Ingredient/Active Moiety Ingredient Name Rasis of Strength Ingredient Source) Ingredient Name Ingredient Name Ingredient Name Product Information Ingredient Name Product Ingredients Part I I UNE VID007241A) (LIDOCAINE - LIDOCAINE INVDROCHLORIDE (UNE VID007241A) (LIDOCAINE - LIDOCAINE INVDROCHLORIDE (UNE VID007241A) (LIDOCAINE - NOCINE (UNE ADBOR) (UN	# Item Code	Pa	ckage Description	n N	Aarketing Start Date	Marketing	End Date				
Quantity of Parts Section of the se	1 NHRIC:24840-1506-2	10 in 1 CAS	SE								
Total Product Quantity Total Product Quantity Part 1 I VIAL, MULTEDOSE 10 mL Part 1 of 1 XYLOCAINE KYLOCAINE Kidocaine hydrochloride injection, solution Product Information INDC:63323-486 Route of Administration INPILTRATION, PERINEURAL Active Ingredient/Active Molety Ingredient Name IDOCAINE HYDROCHLORIDE (UNIE VI30077241A) (LIDOCAINE - LIDOCAINE HYDROCHLORIDE (UNIE SUBJECTION) Ingredient Name Basis of Strength Strength IND CAINE HYDROCHLORIDE (UNIE VI30077241A) (LIDOCAINE - LIDOCAINE HYDROCHLORIDE (UNIE SUBJECTION) 20 mg IND CAINE HYDROCHLORIDE (UNIE 451W471Q8X) 6 mg in 1mL 20 mg Indicate UNIE 451W471Q8X) 6 mg in 1mL 20 mg IOULM CHLORIDE (UNIE 451W471Q8X) 6 mg in 1mL 20 mg IOULM HYDROXIDE (UNIE 428/C7HDT) 1 mg in 1mL 20 UNIE 451W471Q8X) ISO DUM HYDROXIDE (UNIE 428/C7HDT) 1 mg in 1 mL 20 UNIE 451W471Q8X) ISO DUM HYDROXIDE (UNIE 428/C7HDT) 1 mg in 1 mL 20 UNIE 451W471Q8X) ISO DUM HYDROXIDE (UNIE 428/C7HDT) 1 mg in 1 mL 20 UNIM HYDROXIDE (UNIE 428/C7HDT) S	NHRIC:24840-1506-1	1 in 1 PACE	KAGE, COMBINATIO	N							
Total Product Quantity Total Product Quantity Part 1 I VIAL, MULTEDOSE 10 mL Part 1 of 1 XYLOCAINE KYLOCAINE Kidocaine hydrochloride injection, solution Product Information INDC:63323-486 Route of Administration INPILTRATION, PERINEURAL Active Ingredient/Active Molety Ingredient Name IDOCAINE HYDROCHLORIDE (UNIE VI30077241A) (LIDOCAINE - LIDOCAINE HYDROCHLORIDE (UNIE SUBJECTION) Ingredient Name Basis of Strength Strength IND CAINE HYDROCHLORIDE (UNIE VI30077241A) (LIDOCAINE - LIDOCAINE HYDROCHLORIDE (UNIE SUBJECTION) 20 mg IND CAINE HYDROCHLORIDE (UNIE 451W471Q8X) 6 mg in 1mL 20 mg Indicate UNIE 451W471Q8X) 6 mg in 1mL 20 mg IOULM CHLORIDE (UNIE 451W471Q8X) 6 mg in 1mL 20 mg IOULM HYDROXIDE (UNIE 428/C7HDT) 1 mg in 1mL 20 UNIE 451W471Q8X) ISO DUM HYDROXIDE (UNIE 428/C7HDT) 1 mg in 1 mL 20 UNIE 451W471Q8X) ISO DUM HYDROXIDE (UNIE 428/C7HDT) 1 mg in 1 mL 20 UNIE 451W471Q8X) ISO DUM HYDROXIDE (UNIE 428/C7HDT) 1 mg in 1 mL 20 UNIM HYDROXIDE (UNIE 428/C7HDT) S											
Part 1 I VIAL, MULTHOSE 10 mL Part 1 of 1 XYLOCAINE KART 1 of 1 XYLOCAINE Reduct Information NDC:63323-486 Reduce of Administration NDC:63323-486 Reduce of Administration NPRITRATION, PERINEURAL Vietive Ingredient/Active Moiety Ingredient Name Ingredient Name Basis of Strength INDE:089870 NIE (UNI: V13007Z41A) (LIDOCAINE - Indicative Ingredients Ingredient Name Indicative Ingredients Strength Indicative Ingredients Ingredient Name Indicative Ingredients Ingredient Name Indicative Ingredients Ingredient Name Indicative Ingredients Ingredient Name Strength Strength Indicative Ingredients Ingredient Name Indicative Ingredients Ingredient Name Strength 6 mg in 1 mL Ing in 1 mL Ing in 1 mL Strength Ing in 1 mL	Quantity of Parts										
Part 1 I VIAL, MULTHOSE 10 mL Part 1 of 1 XYLOCAINE KART 1 of 1 XYLOCAINE Reduct Information NDC:63323-486 Reduce of Administration NDC:63323-486 Reduce of Administration NPRITRATION, PERINEURAL Vietive Ingredient/Active Moiety Ingredient Name Ingredient Name Basis of Strength INDE:089870 NIE (UNI: V13007Z41A) (LIDOCAINE - Indicative Ingredients Ingredient Name Indicative Ingredients Strength Indicative Ingredients Ingredient Name Indicative Ingredients Ingredient Name Indicative Ingredients Ingredient Name Indicative Ingredients Ingredient Name Strength Strength Indicative Ingredients Ingredient Name Indicative Ingredients Ingredient Name Strength 6 mg in 1 mL Ing in 1 mL Ing in 1 mL Strength Ing in 1 mL	- 0	ackage Qua	ntity		Total Produc	t Quantity					
Part 1 of 1 XYLOCAINE idocaine hydrochloride injection, solution Product Information INDC-63323-486 Route of Administration INFILTRATION, PERINEURAL Active Ingredient/Active Moiety LipocAINE HYDROCHLORIDE (UNIE V13007Z41A) (LIDOCAINE - ANIYDROUS Ingredient Name Strength Ingredient Name Strength Ingredient Name Strength ANIYDROUS Ingredient Name Strength Strength <td colspa<="" td=""><td></td><td>_</td><td>V</td><td>10 mL</td><td></td><td>2 5</td><td></td></td>	<td></td> <td>_</td> <td>V</td> <td>10 mL</td> <td></td> <td>2 5</td> <td></td>		_	V	10 mL		2 5				
idocaine hydrochloride injection, solution Product Information Route of Administration INFILTRATION, PERINEURAL Route of Administration INFILTRATION, PERINEURAL Active Ingredient/Active Moiet Ingredient Name Basis of Strength 20 mg in 1 mL 20 mg in 1 m	Part 1 of 1										
idocaine hydrochloride injection, solution Product Information Route of Administration INFILTRATION, PERINEURAL Route of Administration INFILTRATION, PERINEURAL Active Ingredient/Active Moiet Ingredient Name Basis of Strength 20 mg in 1 mL 20 mg in 1 m	XYLOCAINE										
Product Information NDC:63323-486 Route of Administration INFELTRATION, PERINEURAL Route of Administration INFELTRATION, PERINEURAL Active Ingredient/Active Moiety Ingredient/Active Moiety Ingredient Name Basis of Strength Strength IDO CAINE HYDRO CHLO RIDE (UNIE V13007Z41A) (LIDO CAINE - NINE:98PI200987) LIDO CAINE HYDRO CHLO RIDE 20 mg in 1 mL Ingredients Ingredient Name Strength Strength Strength Strength Ingredient Name Strength		e injection s	olution								
Item Code (Source) NDC:63323-486 Route of Administration INFILTRATION, PERINEURAL Restance of Administration Restance of Administration Restance of Administration INFILTRATION, PERINEURAL Restance of Administration Ingredient/Active Molecure Ingredient/Active Molecure Strength Strength Ingredient/Active Molecure Strength Strength Ingredient Name Strength Strength Ingredient Name Strength Strength Strength <th colspan="4" strength<="" t<="" th=""><th></th><th>e injection, s</th><th></th><th></th><th></th><th></th><th></th></th>	<th></th> <th>e injection, s</th> <th></th> <th></th> <th></th> <th></th> <th></th>					e injection, s					
Item Code (Source) NDC:63323-486 Route of Administration INFILTRATION, PERINEURAL Restance of Administration Restance of Administration Restance of Administration INFILTRATION, PERINEURAL Restance of Administration Ingredient/Active Molecure Ingredient/Active Molecure Strength Strength Ingredient/Active Molecure Strength Strength Ingredient Name Strength Strength Ingredient Name Strength Strength Strength <th colspan="4" strength<="" t<="" td=""><td></td><td></td><td></td><td></td><td></td><td></td><td></td></th>	<td></td> <td></td> <td></td> <td></td> <td></td> <td></td> <td></td>										
Route of Administration INFILTRATION, PERINEURAL Active Ingredient/Active Moiety Tingredient Name Basis of Strengt Strengt NIE98P1200987) IDO CAINE HYDROCHLORIDE (UNIE V13007Z41A) (LIDOCAINE - ANHYDROUS	Product Information	n									
Route of Administration INFILTRATION, PERINEURAL Active Ingredient/Active Moiety Tingredient Name Basis of Strengt Strengt NIE98P1200987) IDO CAINE HYDROCHLORIDE (UNIE V13007Z41A) (LIDOCAINE - ANHYDROUS	Item Code (Source)		NDC:63323-486								
Active Ingredient/Active Moiety Ingredient Name Basis of Strength Strength JDO CAINE HYDRO CHLO RIDE (UNIE V13007Z41A) (LIDOCAINE - ANHYDROUS LIDOCAINE HYDROCHD RIDE (UNIE 20 mg ANHYDROUS 20 mg in 1 mL Strength 20 mg ANHYDROUS Strength 20 mg in 1 mL Strength 20 mg in 1 mL Strength 20 mg in 1 mL Strength Strength Strength		n	INFILTRATION PERI								
Ingredient Name Basis of Strength Strength LDO CAINE HYDRO CHL O RIDE (UNIE: V13007Z41A) (LIDOCAINE - LIDOCAINE HYDROCHLORIDE (ORDE ORDE ORDE ORDE ORDE ORDE ORDE ORDE											
Ingredient Name Basis of Strength Strength LDO CAINE HYDRO CHL O RIDE (UNIE: V13007Z41A) (LIDOCAINE - LIDOCAINE HYDROCHLORIDE (ORDE ORDE ORDE ORDE ORDE ORDE ORDE ORDE	Active Ingredient/A	ctive Moie	tv								
LDO CAINE HYDRO CHLO RIDE (UNII: V13007Z41A) (LIDOCAINE - JNIE98 PI200987) LIDOCAINE HYDROCHLO RIDE 20 mg an HYDROUS In active Ingredients Ingredient Name Strength In active Ingredients 6 mg in 1 mL GO DIUM CHLORIDE (UNII: 451W47IQ8X) 6 mg in 1 mL Ingredient Name 1 mg in 1 mL GO DIUM CHLORIDE (UNII: 4218/C7H19T) 1 mg in 1 mL GO DIUM HYDROXIDE (UNII: 55X04QC321) 1 mg in 1 mL FYDRO CHLORIC ACID (UNII: 0TT17582CB)	0		•		Basis of S	trength	Strength				
inactive Ingredients Ingredient Name Strength GODIUM CHLORIDE (UNII: 451W47IQ8X) AETHYLPARABEN (UNII: 4218C7H19T) GODIUM HYDROXIDE (UNII: 55X04QC32I) HYDROCHLORIC ACID (UNII: 55X04QC32I) HYDROCHLORIC ACID (UNII: QTT17582CB) Packaging I tem Code Package Description Marketing Start Date Marketing End Date NDC:63323-486-17 10 mL in 1 VIAL, MULTI-DOSE		-		CAINE -	LIDOCAINE HYDROC	0	20 mg				
Ingredient Name Strength 6 mg in 1 mL 6 mg in 1 mL 4ETHYLPARABEN (UNII: 4218 C7H19T) 1 mg in 1 mL 6 DIUM HYDRO XIDE (UNII: 55X0 4QC321) 1 mg in 1 mL 6YDRO CHLO RIC ACID (UNII: 0TT17582CB) 1 FYDRO CHLO RIC ACID (UNII: 0TT17582CB) 1 MC:63323-486-17 10 mL in 1 VIAL, MULTI-DOSE	,										
Ingredient Name Strength 6 mg in 1 mL 6 mg in 1 mL 4ETHYLPARABEN (UNII: 4218 C7H19T) 1 mg in 1 mL 6 DIUM HYDRO XIDE (UNII: 55X0 4QC321) 1 mg in 1 mL 6YDRO CHLO RIC ACID (UNII: 0TT17582CB) 1 FYDRO CHLO RIC ACID (UNII: 0TT17582CB) 1 MC:63323-486-17 10 mL in 1 VIAL, MULTI-DOSE	Inactive Ingredients	3									
GODIUM CHLORIDE (UNI: 451W47IQ8X) 6 mg in 1 mL METHYLPARABEN (UNI: 4218C7H19T) 1 mg in 1 mL GODIUM HYDROXIDE (UNI: 55X04QC32)	inactive ingretients		Ingredient Name			Strer	ngth				
AETHYLPARABEN (UNII: A218 C7H19T) 1 mg in 1 mL AETHYLPARABEN (UNII: A218 C7H19T) 1 mg in 1 mL AETHYLPARABEN (UNII: A218 C7H19T) 1 mg in 1 mL AETHYLPARABEN (UNII: S5X04QC321) 1 mg in 1 mL AETHYLPARABEN (UNII: S5X04QC321) 1 mg in 1 mL AFDO CHLORIC ACID (UNII: QTT17582CB) 1 mg in 1 mL Packaging Item Code Package Description Marketing Start Date Marketing End Date NDC:63323-486-17 10 mL in 1 VIAL, MULTI-DOSE	SODIUM CHLORIDE (UN		-								
BODIUM HYDROXIDE (UNII: 55X04QC32I) Image: space s)								
Package Description Marketing Start Date NDC:63323-486-17 10 mL in 1 VIAL, MULTI-DOSE			321)								
Item Code Package Description Marketing Start Date Marketing End Date NDC:63323-486-17 10 mL in 1 VIAL, MULTI-DOSE 10 mL in 1 VIAL, MULTI-DOSE 10 mL in 1 VIAL, MULTI-DOSE											
Item Code Package Description Marketing Start Date Marketing End Date NDC:63323-486-17 10 mL in 1 VIAL, MULTI-DOSE 10 mL in 1 VIAL, MULTI-DOSE 10 mL in 1 VIAL, MULTI-DOSE											
NDC:63323-486-17 10 mL in 1 VIAL, MULTI-DOSE	Packaging										
	# Item Code	Pac	kage Description	Ma	rketing Start Date	Marketing	End Date				
Aarkating Information	1 NDC:63323-486-17	10 mL in 1 V	IAL, MULTI-DOSE								
Aarketing Information											
Anthropy Information											
	Marketing Inform	mation									

Marketing Category	Application Number or Monograph Citation	Marketing Start Date	Marketing End Date
NDA	NDA006488	08/12/2010	
Marketing Info	rmation		
0			
Marketing Category	Application Number or Monograph Citation	Marketing Start Date	Marketing End Date
	Application Number or Monograph Citation	Marketing Start Date 0 1/0 1/20 13	Marketing End Date

Labeler - Centurion Medical Products (017246562)

Establishment			
Name	Address	ID/FEI	Business Operations
Centurion Medical Products		017246562	manufacture, repack
Establishment			
Name	Address	ID/FEI	Business Operations
Centurion Medical Products		148522279	manufacture, repack
Establishment			
Name	Address	ID/FEI	Business Operations
Centurion Medical Products		626660810	manufacture, repack
Establishment			

Name	Address	ID/FEI	Business Operations
APP Pharmaceuticals, LLC		023648251	manufacture

Revised: 10/2013

Centurion Medical Products