FAMILY WELLNESS LICE TREATMENT KIT- piperonyl butoxide, pyrethrum extract Family Dollar Services Inc

Disclaimer: Most OTC drugs are not reviewed and approved by FDA, however they may be marketed if they comply with applicable regulations and policies. FDA has not evaluated whether this product complies.

Family Dollar Services, Inc. Lice Treatment Kit Drug Facts

Active ingredients

Piperonyl butoxide 4% Pyrethrum extract (equivalent to 0.33% pyrethrins)

Purpose

Lice treatment

Uses

treats head, pubic (crab), and body lice

Warnings

For external use only

Do not use

- near eyes
- inside nose, mouth, or vagina
- onlice in eyebrows or eyelashes. See a doctor if lice are present in these areas.

Ask a doctor before use if you are

allergic to ragweed. May cause breathing difficulty or an asthmatic attack.

When using this product

- keep eyes tightly closed and protect eyes with a washcloth or towel
- if product gets in eyes, flush with water right away
- scalp itching or redness may occur

Stop use and ask a doctor if

- breathing difficulty occurs
- eye irritation occurs
- skin or scalp irritation continues or infection occurs

Keep out of reach of children.

If swallowed, get medical help or contact a Poison Control Center right away (1-800-222-1222).

Directions

• Important: Read warnings before use Adults and children 2 years and over:

Inspect

- check each household member with a magnifying glass in bright light for lice/nits (eggs)
- look for tiny nits near scalp, beginning at back of neck and behind ears
- examine small sections of hair at a time
- unlike dandruff which moves when touched, nits stick to the hair
- if either lice or nits are found, treat with this product

Treat

- shake well before using
- apply thoroughly to **DRY HAIR** or other affected area. For head lice, first apply behind ears and to back of neck.
- allow product to remain for 10 minutes, but no longer
- use warm water to form a lather, shampoo, then thoroughly rinse
- for head lice, towel dry hair and comb out tangles

Remove lice and their eggs (nits)

- use a fine-tooth or special lice/nit comb. Remove any remaining nits by hand (using a throw-away glove).
- hair should remain slightly damp while removing nits
- if hair dries during combing, dampen slightly with water
- for head lice, part hair into sections. Do one section at a time starting on top of head. Longer hair may take 1 to 2 hours.
- lift a 1- to 2-inch wide strand of hair. Place comb as close to scalp as possible and comb with a firm, even motion away from scalp.
- pin back each strand of hair after combing
- clean comb often. Wipe nits away with tissue and discard in a plastic bag. Seal bag and discard to prevent lice from coming back.
- after combing, thoroughly recheck for lice/nits. Repeat combing if necessary.
- check daily for any lice/nits that you missed
- a second treatment must be done in 7 to 10 days to kill any newly hatched lice
- if infestation continues, see a doctor for other treatments

Children under 2 years: ask a doctor

Other information

- store at 20-25°C (68-77°F)
- avoid excessive heat
- keep carton for important product information
- see Consumer Information Insert for additional information

Inactive ingredients

benzyl alcohol, C13-C14 isoparaffin, fragrance, polyoxyethylene (1,1,3,3-tetramethyl butyl) phenyl ether, purified water, xanthan gum

Questions or comments?

1-800-719-9260

Consumer Information

3-STEP PROCESS FOR LICE TREATMENT

See carton for complete product information.

Step 1 • Treat

Apply Lice Killing Shampoo

See Usage Guidelines to estimate how much product you will need.

NOTE:

- Shake well before using.
- Use towels to protect child's eyes from treatment and prevent clothes from getting wet.
- Apply Lice Killing Shampoo thoroughly to **DRY HAIR** or other affected area.
- Wetting the hair dilutes the treatment making it less effective.
- Also, lice can hold their breath when immersed in water making it difficult for the active ingredient to penetrate the lice.



• For head lice, thoroughly massage shampoo into scalp, behind the ears and to the back of the neck. Lice can crawl up and down the shaft of the hair very quickly so it is important to apply the treatment from the roots to the ends of the hair.



• Allow product to remain on the hair (or other affected area) for 10 minutes, but no longer.



- Add warm water and massage to form a lather.
- Rinse thoroughly.



- For head lice, towel dry hair and comb out tangles.
- Proceed to Step 2.
- A second treatment must be done in 7 to 10 days to kill any newly hatched lice.

Usage	Hair	Short		Medium		Long	
Guidelines	Length	(ear length or shorter)		(shoulder length)		(past shoulder length)	
	Approximate	First	1 oz – 2 oz	First	2 oz – 3 oz	First	3 oz – 4 oz
	Amount for 1	Application:		Application:		Application:	
	Adult/Child	Second	1 oz – 2 oz	Second	2 oz – 3 oz	Second	3 oz – 4 oz
		Application:		Application:		Application:	
		Total:	2 oz – 4 oz	Total:	4 oz – 6 oz	Total:	6 oz – 8

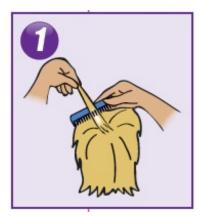
Step 2 • Remove

Comb out lice and eggs with lice comb or other fine-tooth comb and Lice & Egg Comb-Out Spray

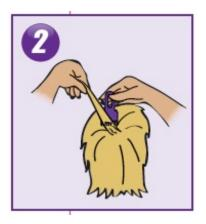
This product should be used **AFTER** Lice Killing Shampoo (Step 1). Combing is an important step to remove eggs.

NOTE:

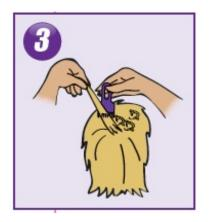
- A fine-toothed comb or the special lice/nit removing comb (included) must be used to remove lice, eggs, and nits from hair.
- Before starting have on hand:
 - extra towels
 - bobby pins or hair clips
 - facial tissues or paper towels
 - regular comb for parting and detangling hair
 - throw-away gloves
- Find a distraction for your child (e.g. books, TV, game).
- Comb out damp hair with a regular wide-tooth comb to take out snarls and tangles.



Apply a small amount of Lice & Egg Comb-Out Spray and use a wide-tooth comb to remove any tangles.



Lift a 1-2" section of hair. Start as close to scalp as possible, slowly comb section all the way to ends of hair with lice comb, using additional Lice & Egg Comb-Out Spray to remove tangles as needed. Use a tissue or paper towel to wipe any lice or eggs off comb.



Pin back this section of hair. Continue to comb out one 1-2" section at a time until entire head has been combed and pinned.



Remove pins and rinse thoroughly with warm water. You may use your regular shampoo now if desired.

Combs should be disinfected for reuse by soaking in hot water (above 130°F) for 10 minutes.

Step 3 • Control

Treat the home with Home Lice, Bedbug & Dust Mite Spray

Use Home Lice, Bedbug & Dust Mite Spray to kill lice and their eggs on mattresses, furniture, car interiors and other non-washable items.

Not for use on humans.

Additional Tips for Success

- Be sure to complete all three steps in the Lice Treatment process. This includes a second shampooing between 7-10 days after the initial treatment, but no sooner. If any eggs were not initially combed out, lice may hatch and can be killed with the second treatment. Newly hatched lice are not mature enough to lay new eggs.
- Carefully inspect infested family members daily for at least 2 weeks after the second shampooing. If you see eggs or nits, consult your doctor.
- Teach children not to share personal items, such as hats, combs and brushes and to avoid

prolonged contact with a person who has lice.

Did You Know?

HEAD LICE

- Lay small white eggs (nits) on hair shaft close to scalp.
- Nits are most easily found on back of neck or behind ears.
- Disinfect hats, hair ribbons, scarves, coats, towels, and bed linens by machine washing in hot water (above 54°C (130°F)), then using hottest dryer cycle for at least 20 minutes.
- Items that cannot be washed (bedspreads, blankets, pillows, stuffed toys, etc.) should be drycleaned or sealed in a plastic bag for 4 weeks, then removed outdoors and shaken out very hard before using again.
- Items that cannot be washed, dry-cleaned, or stored may be sprayed with a product designed for this purpose.
- Soak all combs and brushes in hot water (above 54°C (130°F)) for at least 10 minutes.
- Vacuum all carpets, mattresses, upholstered furniture, and car seats that may have been used by affected people.

PUBIC (CRAB) LICE

- May be transmitted by sexual contact. Sexual partners should be treated simultaneously to avoid reinfestation.
- Lice are very small and look like brown or grey dots on skin.
- Usually cause intense itching and lay small white eggs (nits) on the hair shaft generally close to the skin surface.
- May be present on the short hairs of groin, thighs, trunk, and underarms, and occasionally on the beard and mustache.
- Disinfect underwear by machine washing in hot water (above 54°C (130°F)), then using hottest dryer cycle for at least 20 minutes.

BODY LICE

- Body lice and their eggs (nits) are generally found in the seams of clothing particularly in waistline and armpit area.
- Body lice feed on skin then return to clothing to lay their eggs.
- Disinfect clothing by machine washing in hot water (above 54°C (130°F)), then using hottest dryer cycle for at least 20 minutes.
- Do not seal clothing in a plastic bag because nits can remain dormant for up to 30 days.

Save this insert for future reference

Distributed By Perrigo® Allegan, MI 49010 : 6Y600 00 J1 **Keep carton for in**

Keep carton for important product information.

Lice Killing Shampoo

Drug Facts

Active ingredients

Piperonyl butoxide 4%

Pyrethrum extract (equivalent to 0.33% pyrethrins)

Purpose

Lice treatment

Uses

treats head, pubic (crab), and body lice

Warnings

For external use only

Do not use

- near eyes
- inside nose, mouth, or vagina
- on lice in eyebrows or eyelashes. See a doctor if lice are present in these areas.

Ask a doctor before use if you are allergic to ragweed. May cause breathing difficulty or an asthmatic attack.

When using this product

- keep eyes tightly closed and protect eyes with a washcloth or towel
- if product gets in eyes, flush with water right away
- scalp itching or redness may occur

Stop use and ask a doctor if

- breathing difficulty occurs
- eye irritation occurs
- skin or scalp irritation continues or infection occurs

Keep out of reach of children. If swallowed, get medical help or contact a Poison Control Center right away (1-800-222-1222).

Directions

- Important: Read warnings before use Adults and children 2 years and over: Inspect
- check each household member with a magnifying glass in bright light for lice/nits (eggs)
- look for tiny nits near scalp, beginning at back of neck and behind ears
- examine small sections of hair at a time
- unlike dandruff which moves when touched, nits stick to the hair
- if either lice or nits are found, treat with this product
 - Treat
- shake well before using
- apply thoroughly to **DRY HAIR** or other affected area. For head lice, first apply behind ears and to back of neck.

- allow product to remain for 10 minutes, but no longer
- use warm water to form a lather, shampoo, then thoroughly rinse
- for head lice, towel dry hair and comb out tangles
 Remove lice and their eggs (nits)
- use a fine-tooth or special lice/nit comb. Remove any remaining nits by hand (using a throw- away glove).
- hair should remain slightly damp while removing nits
- if hair dries during combing, dampen slightly with water
- for head lice, part hair into sections. Do one section at a time starting on top of head. Longer hair may take 1 to 2 hours.
- lift a 1- to 2-inch wide strand of hair. Place comb as close to scalp as possible and comb with a firm, even motion away from scalp.
- pin back each strand of hair after combing
- clean comb often. Wipe nits away with tissue and discard in a plastic bag. Seal bag and discard to prevent lice from coming back.
- after combing, thoroughly recheck for lice/nits. Repeat combing if necessary.
- check daily for any lice/nits that you missed
- a second treatment must be done in 7 to 10 days to kill any newly hatched lice
- if infestation continues, see a doctor for other treatments

Children under 2 years: ask a doctor

Other information

• store at 20-25°C (68-77°F). Avoid excessive heat.

Inactive ingredients benzyl alcohol, C13-C14 isoparaffin, fragrance, polyoxyethylene (1,1,3,3-tetramethyl butyl) phenyl ether, purified water, xanthan gum

Questions? 800-719-9260

Lice & Egg Comb-Out Spray

Product Information

Use detangles hair in order to make lice and egg comb-out easier

Warnings

For external use only. Keep out of reach of children. Avoid contact with eyes.

Directions for use

- use AFTER shampooing with a lice killing shampoo
- towel dry hair. Apply a small amount of this product and use a wide-toothed comb to remove any tangles.
- comb out the dead lice, eggs and nits, one small section at a time, with the enclosed lice comb. **This step is very important.**
- use additional product to remove tangles, if needed, during the comb-out process
- after you have combed entire head, rinse hair thoroughly with warm water. Disinfect combs with hot water (130°F).

Ingredients purified water, polysorbate 20, glycerin, propylene glycol, phenoxyethanol, amodimethicone, fragrance, DL-panthenol, trideceth-12, cetrimonium chloride,

methylchloroisothiazolinone, methylisothiazolinone

Home Lice, Bedbug & Dust Mite Spray

Not for use on humans.

ACTIVE INGREDIENT:

†Permethrin	0.50%
††OTHER INGREDIENTS:	<u>99.50%</u>

100.00%

†Cis/trans ratio: Max. 55% (+/-) cis and Min. 45% (+/-) trans.

††Contains petroleum distillate.

FIRST AID

If on skin or clothing:

- Take off contaminated clothing.
- Rinse skin immediately with plenty of water for 15-20 minutes.
- Call a poison control center or doctor for treatment advice.

If in eyes:

- Hold eye open and rinse slowly and gently with water for 15-20 minutes.
- Remove contact lenses, if present, after the first 5 minutes, then continue rinsing eye.
- Call a poison control center or doctor for treatment advice.

If swallowed:

- Immediately call a poison control center or doctor.
- Do not induce vomiting unless told to do so by a poison control center or doctor.
- Do not give any liquid to the person.
- Do not give anything by mouth to an unconscious person.

If inhaled:

- Move person to fresh air.
- If person is not breathing, call 911 or an ambulance, then give artificial respiration, preferably by mouth-to-mouth, if possible.

HOT LINE NUMBER

Have the product container or label with you when calling a poison control center or doctor, or going for treatment. For additional information on this product (including health concerns, medical emergencies or pesticide incidents), you may call 1-800-222-1222.

NOTE TO PHYSICIAN

Contains petroleum distillate – vomiting may cause aspiration pneumonia.

PRECAUTIONARY STATEMENTS

Hazards To Humans & Domestic Animals

CAUTION: Harmful if absorbed through skin. Avoid inhalation of spray mist. Causes moderate eye

irritation. Avoid contact with skin, eyes or clothing. Wash thoroughly with soap and water after handling and before eating, drinking, chewing gum, or using tobacco or the toilet. Remove and wash contaminated clothing before reuse.

PHYSICAL OR CHEMICAL HAZARDS

Contents under pressure. Do not use or store near heat or open flame. Do not puncture or incinerate container. Exposure to temperatures above 130°F (54°C) may cause bursting.

DIRECTIONS FOR USE

It is a violation of Federal law to use this product in a manner inconsistent with its labeling.

Use Restrictions:

- Do not allow adults, children, or pets to enter until vapors, mists and aerosols have dispersed, and the treated area has been thoroughly ventilated.
- Do not allow adults, children, or pets to enter the treated area until sprays have dried.
- In the home, cover all food processing surfaces and utensils during treatment and thoroughly wash before use. Cover or remove exposed food.
- Remove pets, birds and cover any water inhabited by fish (such as aquariums and ornamental fish ponds) before application. Turn off aquarium filtering systems before spraying and wait approximately 15 minutes after application before turning the filter back on.
- **This product is not for use on humans.** If lice infestations should occur on humans, use a product labeled for use on humans.
- Application is prohibited directly into sewers or drains, or to any area like a gutter where drainage to sewers, storm drains, water bodies, or aquatic habitat can occur. Do not allow the product to enter any drain during or after application.
- Not for broadcast use on indoor residential surfaces.

SHAKE WELL BEFORE USING

Remove protective cap. Hold container upright with nozzle away from you. Depress valve and spray from a distance of 12 to 15 inches for baseboards, moldings and when applying to floors as a spot spray and 8 to 10 inches for clothing, furniture and bedding. Test product on an inconspicuous area before applying to check for possible staining or discoloration. Inspect again after drying. Spray to the point of dampness but not run-off. Over application may cause damage. Will not stain surfaces or fabrics where water alone causes no damage.

To kill *Lice* and *Louse eggs*: Clean home. Use this product for non-washable items only. Washables should be washed in hot water and dried in high heat. Spray only those articles and parts of bedding, including mattresses and furniture that cannot be either laundered or dry-cleaned. Do not use on sheets or pillowcases. Allow all sprayed articles to dry thoroughly before use. If lice infestation occurs on humans, use a product labeled for use on humans.

Bedbugs: Spray mattresses, particularly around tufts and seams. Take beds apart and spray into all joints. Treat baseboards, moldings and floors. Spray to the point of dampness but not run-off. After mattress is dry, cover with mattress cover and sheet. Do not use mattress without cover. Retreat if infestation occurs, but not more than once every two weeks.

To control *House Dust Mites (Dermatophagoides spp.)*: This product controls house dust mites that may cause asthma, hay fever, rhinitis, watery eyes and sneezing. One treatment lasts for up to 8 weeks. **On Uphols tered Furniture** – Test fabric in an inconspicuous area to insure dyes will not bleed. Hold container upright with nozzle away from you. Depress valve and spray from a distance of 8 to 10 inches. Spray all fabric surfaces until damp. Spray to the point of dampness but not run-off. Do not use on delicate fabrics. Allow furniture to dry thoroughly before using. **On Carpets** – Apply as a spot spray to areas where dust mites are likely (including along baseboards and moldings). Hold nozzle

approximately 12 to 18 inches from the carpet surface. Spray until damp. After application, brush the surface of the carpet with a broom or brush to insure deep penetration. Allow carpet to dry thoroughly before reentering the treated area. Drying time can be accelerated by using a fan. **On Mattresses** – Spray the top, bottom and sides of mattresses until damp, paying particular attention to tufts and seams. Allow to dry thoroughly before using. After mattress is dry, cover with mattress cover and sheet. Do not use mattress without cover. Vacuum entire area once dry. Since vacuuming stirs dust up in the air those with allergies should have another person vacuum or should wear a dust mask and use vacuum with a high efficiency particulate (HEPA) filter.

STORAGE AND DISPOSAL

Do not contaminate water, food or feed by storage or disposal.

Pesticide Storage: Store in a cool, dry area away from children and pets and away from heat, sparks and open flame. Do not transport or store below 32°F (0°C). Protect from freezing. Do not freeze.

Pesticide Disposal and Container Handling: Do Not Puncture or Incinerate.

If empty: Place in trash or offer for recycling if available.

If partly filled: Call your local solid waste agency or 1-800-CLEANUP (253-2687) for disposal instructions. Never place unused product down any indoor or outdoor drain.

To the extent consistent with applicable law, purchaser assumes all responsibility for safety and use not in accordance with directions.

See carton for EPA numbers.

Package/Label Principal Display Panel

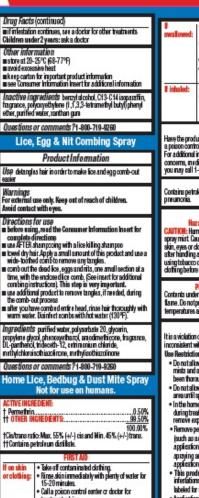
COMPARE TO THE ACTIVE INGREDIENTS OF RID[®] LICE KILLING SHAMPOO 100% SATISFACTION GUARANTEED OR YOUR MONEY BACK Complete Lice Treatment Kit 3 Step Lice Control System **1 TREAT Lice Killing Shampoo** 2 REMOVE Lice, Egg & Nit Combing Spray 3 CONTROL Home Lice, Bedbug & Dust Mite Spray KEEP OUT OF REACH OF CHILDREN CAUTION: SEE BACK AND SIDE PANELS FOR ADDITIONAL PRECAUTIONS OTC network ONE NIT COMB The included comb is 100% effective in the removal of eggs and lice from hair ♦As demonstrated in laboratory testing **SHAMPOO** NET 4 FL OZ (118 mL) COMBING SPRAY NET 2 FL OZ (59 mL) SPRAY NET WT 5 OZ (142 g)ONE NIT COMB INCLUDED



1 🕗 🕄 Step Lice Control System Lice Treatment Kit Somplete

"ZSƏNIJƏW

Lice Killing Shampoo Drug Sects (continued) Drug Facts Active ingredients Piperonyl butoide 4%. Pirethrum extract Purposa Lice treatment Other information store at 20-25°C (68-77°F) rethrúm extrac (equivalent to 0.33% pyrefinins). Lice treatment Uses treats head, pubic (crab), and body lice Warnings or external use only Do not use mnear eyes minside nose, mouth, or vagina mon fice in eyebrows or eyelashes. See a doctor if fice are present in these areas Ask a doctor before use if you are allergic to regweed. Way cause breathing difficulty or an asthmatic attack. When using this product mkeep eyes tightly dosed and protect eyes with a vashcloth or towel notes and a manufacture series and a series and a series with a series of the series o itoo use and ask a doctor if eve initation occurs n breathing difficulty occurs in skin or acalplimitation continues or infection occurs Avoid contact with eyes Directions for use Keep out of reach of children. If swallowed, get medical help or contacts Poison Control Centur right sway (1-800-222-1222). Directions Important: Read warnings before use Adults and children 2 years and over: inspect incheck each household member with a magnifying glass in brightlight for lice/nits (eggs) mlock for liny nits near scalp, beginning at back of neck and comb-out pr behind eers examine small sections of hair sta time unlike dandruff which moves when touched, nits stick to the hair mifeither lice or nits are found, treat with this product Treat wishske wellb riore using wapply thoroughly to DRY HAR or other affects darea. For head lice, first apply behind sats and to back of neck. wallow product to renain for 10 minutes, but no long or the first part of the first part but when the treat of the first part of the m water to form a lather, shampoo, then ILISE WA toroughly rise mit haulics, level dry hair and conbourtangles Remove lice and their eggs (nits) muse a fine-toch or special lice init comb. Remove any remaining risk by learly large in how-away glow), what should remain sightly drop whit removing rite with ar drise string corthing, dimpensi girthy with water in the lice, part hair into sectors. Do one section at a time starting on too Relea. Long heir mit sub to 2 hours. with at - to 2 - nith wide strand of heir. Place comb as does be available and combine the sectors. foroughlyringe **CTIVE INGREDIENT** † Permethrin. ++ OTHER INGREDIENTS:... to scalp as possible and comb with a firm, even motion away from a calp. aney non scap. mpinback each strand of hair after combing motion comb often. Woe mits away with tissue and discard in a plastic bag. Seal bag and discard to prevent lice from lf is eyes comingback matter combing, thoroughly recheck for lice/nits. Repeat combing if necessary. In check daily for any lice/nits that you missed a second trastment must be done in 7 to 10 days to kill any newly hatshed like



trustment advice. Hold eye open and rinse slowly and gently with water for 15-20 minutes. Remove contact lenses, if present, after the first 5 minutes, then continue rinsing eye Call a poison control center or docker for trustmentativise.

docks. Do not induce vornifing unless told to do so by a poison control center or doctor. Bo not give any liquid to the person Bo not give anything by mouth to an unconscious parson

immediately call a poison control center or

• Move person to fresh air. • If person is not brushing, call 911 or an ambulance, then give artificial respiration, preferably by mouth-to-mouth, if possible.

HOT LINE NO

Have the product container or label with you when calling a poison control entier or dockor, or going for treatment. For additional information on this product (including health concerns, medical emergencies or pesticide incidents), you may call 1-800-222-1222.

Contains petroleum distillate - vomiting may cause aspiration pneumonia.

de to lle ns & Bo

CAUTION: Harmful if absorbed through skin. Avoid inhalation of spray mist. Causes moderate eye imitation. Avoid contact with

Contents under pressure. Do not use or store near heat or open tame. Do not puncture or incinerate container. Exposure to peratures above 130°F (54°C) may cause bursting.

It is a violation of Federal law to use this product in a manner inconsistent with its labeling. Restrictions:

- Do notations adults, children, or pris to enter until vapors, mists and serosols have dispersed, and the treated area ha been thoroughly ventilated.
- Do notation adults, children, or pets to enter the treated area until sprays have dried.
- In the home, cover all food processing surfaces and utensits during treatment and thoroughly wash before use. Cover or during treatment and thoroughly war remove exposed food. Remove pets, birds and cover any water inhabited by fish
- (such as aquariums and ornamental fish ponds) before application. Turn off aquarium filtering systems before spraying and wait approximately 15 minutes after application before turning the fitter back on.
- This product is not for use on humans. If lice infertations should occur on humans, use a product labeled for use on humans.
- Application is prohibited directly into sewers or drains, or to any area like a gutter where drainage to sewers, storm drains, water bodies, or aquatic habitat can occur. Do not allow the product to enter any drain during or after
- socientico Not for broadcast use on indoor residential surfaces.

KE WELL BEFORE USING anaki: WiLL DEVINE USING Bernove probefore cap, Holdonistier upightunit in rezult away from you. Depress whe and sprayfrom a diatance of 12 to 15 inches for Dasebards, moldings and whan applying to floors as a spect spray and 8 to 10 inches for activiting is umbar and bedding. Tattproduct on an incorpoisous sand before applying to check for possible staning or disostoration. Inspectagian after drying. Spray to be pointed dampose submet numeric Over application may cause damagi. Will not stain surfaces or fabrics when water alone causes on demane.

damage.

Clean home. Use this product for non-washable bbil // chail use and Louise eggic to lear nome, use this product for non-wasted in emisionly. Washables should be washed in hot water and dried in high heat, pay, only hose and less and parts of bedding, including mattresses and unriture that cannot be either laund and or dry-cleaned. Do not use on shire b r pillowcases. Allow all sprayed articles to dry thoroughly before use. If lice station occurs on humans, use a product labeled for use on humans

»: Spray mattresses, particularly around tufts and seams. Take be do Aspray into all joints. Treat baseboards, moldings and floors. Spray to acert and so upor a conserver and sheet. No not use matters without cystantic op math uss cover and sheet. Do not use matterss without cover. Retmat if infestation corcus, but not nore than once every two weeks.

): This product control house dust mines that may cause asthma, hay tever, rimitia, watery eyes and sneezing. One treatment lasts for up to 8 weeks. On Upholstered Furniture -Test tebric in an incomplexue area to insure dyes will not blend Hold container up in physical every from you. Uppress subseand spray from a distance of Bio Ninches. Spray all liainic autores until damo. Spray to the point of dampness but not nur- off. Do not use and nices i fabrice. Allow point complexes control of the Contr to hain owep penetration, alone capter to any norcough y enter elementing the trends of an is, Dynightine such a leadershald by using a fan. On Hattnessen – Spray the top, bottom and sid is of nathressee until damp, paying particular a territion to thits and seems. Allow to dry throughly before using Affer matters is dry cover with matters as every and her it. Do not use nath ass without over. Yeacum entire area once dry. Since vacuuming stirs

tests are more over vacuum entire area once dry. Since vacuuming sin dest up in the air those with all ergies should have another person vacuum should were a dustmask and use vacuum with a high efficiency particulatio (HERA) filter.

Bo not contaminate water, food or feed by storage or disposal. sticide Storage: Store in a cool, dry area.away from children and pets and ay from heat, sparks and open flame. Do not thansport or store below

284 yr for hed, gans a nod ofin aller u for a spin of save verse 297 (207, Andre i form i reacing, for not fine as **Posticite Disposal and container Handling:** Do Nct Puncher or Indirecte. If empty: Place in task or offer for recycling it available. (253-263) for disposal instructions. Never place unue of product down any indirected and product down any indeer or outdeer drain.

nume: To the extent consistent with applicable law, purchaser as all responsibility for safety and use not in a conducte with directions.

EPA Reg. No. 71-1-40020 EPA Est. No. 89209-MI-001

MPORTANT: Read detailed directions inside before using.

DISTRIBUTED BY: MID WOOD BRANDS, LLC 10611 MONROE RD., MATTHEWS, NC 28105

NOT 100% SATISFIED? Return package and unused product within 30 days to any Family Dollar store for a refund (with receipt) or exchange *This product is not manufactured or distributed by Bayer HealthCare LLC, distributor of RID* Lice Killing Shampoo.



FAMILY WELLNESS LICE TREATMENT KIT piperonyl butoxide, pyrethrum extract kit **Product Information Product** Type HUMAN OTC DRUG Item Code (Source) NDC:55319-419 Packaging Item Code # **Package Description Marketing Start Date Marketing End Date** 1 NDC:55319-419-62 1 in 1 CARTON; Type 0: Not a Combination Product 09/14/2018 **Quantity of Parts** Part # **Package Quantity Total Product Quantity** Part 1 1 BOTTLE 118 mL Part 2 1 BOTTLE, PUMP 59 mL Part 1 of 2 LICE KILLING piperonyl butoxide, pyrethrum extract shampoo **Product Information Route of Administration** TOPICAL **Active Ingredient/Active Moiety Ingredient** Name **Basis of Strength** Strength PIPERONYL BUTOXIDE (UNII: LWK91TU9AH) (PIPERONYL BUTOXIDE -PIPERONYL 4 g in 100 mL UNII:LWK91TU9AH) **BUTOXIDE** PYRETHRUM EXTRACT (UNII: ZUM06L90GV) (PYRETHRUM EXTRACT -PYRETHRUM .33 g UNII:ZUM06L90GV) EXTRACT in 100 mL **Inactive Ingredients Ingredient Name** Strength BENZYL ALCOHOL (UNII: LKG8494WBH) C13-14 ISOPARAFFIN (UNII: E4F12ROE70) WATER (UNII: 059QF0KO0R) XANTHAN GUM (UNII: TTV12P4NEE) **Product Characteristics** Color YELLOW (cloudy to transparent, cream to straw) Score

Shape	S	Size				
Flavor	Ъ	Imprint Code				
Contains						
Packaging						
# Item Code	Package Description	Marketing Start Da	te Marketing End Date			
1 118 mL in	1 BOTTLE; Type 0: Not a Combination Product	0	0			
Marketing Inform						
	Application Number or Monograph Citation	Marketing Start Date Marketing End Dat				
OTC monograph final pa	art358G					
Part 2 of 2						
LICE AND EGG	COMPOUT					
other hair preparations						
Product Information						
Route of Administration	TOPICAL					
Other Ingredients						
Ingredient Kind	Ingredient Na	me	Quantity			
INGR	WATER (UNII: 059QF0KO0R)		Quantity			
INGR	POLYSORBATE 20 (UNII: 7T1F30V5YH)					
INGR	GLYCERIN (UNII: PDC6A3C0OX)					
INGR	PROPYLENE GLYCOL (UNII: 6DC9Q167V3)					
INGR	PHENOXYETHANOL (UNII: HIE492ZZ3T)					
INGR	PANTHENOL (UNII: WV9CM0067Z)					
INGR	TRIDECETH-12 (UNII: YFY3KG5Y7O)					
INGR	CETRIMONIUM CHLORIDE (UNII: UC9PE95IBP)					
INGR	METHYLCHLOROISOTHIAZOLINONE (UNII: D	EL7T5QRPN)				
INGR						
Packaging						
# Item Code	Package Description	Marketing Start	Date Marketing End Date			
	BOTTLE, PUMP; Type 0: Not a Combination Product		Bute marketing Enu Date			
• 33 IIIL III 1						
Marketing Information						
Marketing Category	Application Number or Monograph Citation	Marketing Start D	ate Marketing End Date			

Cosmetic						
Marketing Information						
Marketing Category	Application Number or Monograph Citation	Marketing Start Date	Marketing End Date			
OTC monograph final	part358G	09/14/2018				

Labeler - Family Dollar Services Inc (024472631)

Revised: 2/2019

Family Dollar Services Inc