PHENYLEPHRINE HYDROCHLORIDE - phenylephrine hydrochloride injection Somerset Therapeutics, LLC

HIGHLIGHTS OF PRESCRIBING INFORMATION These highlights do not include all the information needed to use Phenylephrine hydrochloride Injection safely and effectively. See full prescribing information for Phenylephrine hydrochloride Injection. Phenylephrine hydrochloride Injection for intravenous use Initial U.S. Approval: 1954 INDICATIONS AND USAGE
Phenylephrine hydrochloride Injection is an alpha-1 adrenergic receptor agonist indicated for the treatment of clinically important hypotension resulting primarily from vasodilation in the setting of anesthesia. (1)
Phenylephrine hydrochloride Injection, 10 mg/mL, is injected intravenously either as a bolus or in a dilute solution as a continuous infusion. Dilute before administration. (2) Dosing for treatment of hypotension during anesthesia (2)
 Bolus intravenous injection: 40 mcg to 100 mcg every 1-2 minutes as needed, not to exceed 200 mcg. (2)
 Intravenous infusion: 10 mcg/min to 35 mcg/min, titrating to effect, not to exceed 200 mcg/min. (2) Adjust the dose according to the pressor response (i.e., titrate to effect). (2)
DOSAGE FORMS AND STRENGTHS
 Injection (3) 1 mL single-dose vials containing 10 mg phenylephrine hydrochloride (10 mg/mL) (3) 5 mL pharmacy bulk package vials containing 50 mg phenylephrine hydrochloride (10 mg/mL) (3) 10 mL pharmacy bulk package vials containing 100 mg phenylephrine hydrochloride (10 mg/mL) (3) CONTRAINDICATIONS
• None (4)
 WARNINGS AND PRECAUTIONS Exacerbation of Angina, Heart Failure, or Pulmonary Arterial Hypertension: Phenylephrine hydrochloride can precipitate angina in patients with severe arteriosclerosis or history of angina, exacerbate underlying heart failure, and increase pulmonary arterial pressure. (5.1) Peripheral and Visceral Ischemia: Phenylephrine hydrochloride can cause excessive peripheral and visceral vasoconstriction and ischemia to vital organs. (5.2) Skin and Subcutaneous Necrosis: Extravasation during intravenous administration may cause necrosis or sloughing of tissue. (5.3) Bradycardia: Phenylephrine hydrochloride can cause severe bradycardia and decreased cardiac output. (5.4)
Most common adverse reactions during treatment: nausea, vomiting, and headache.
To report SUSPECTED ADVERSE REACTIONS, contact Somerset Therapeutics, LLC at 1-800- 417-9175 or FDA at 1-800-FDA-1088 or www.fda.gov/medwatch
DRUG INTERACTIONS
 Agonistic effects <u>(increase in Phenylephrine hydrochloride blood pressure effect)</u> can occur with monoamine oxidase inhibitors (MAOI), oxytocin and oxytocic drugs, tricyclic antidepressants, angiotensin and aldosterone, atropine, steroids, norepinephrine transporter inhibitors, ergot alkaloids. (7.1) Antagonistic effects <u>(decrease in Phenylephrine hydrochloride blood pressure effect)</u> can occur with α-
adrenergic antagonists, phosphodiesterase Type 5 inhibitors, mixed α - and β -receptor antagonists,

calcium channel blockers, benzodiazepines and ACE inhibitors, centrally acting sympatholytic agents (7.2) **See 17 for PATIENT COUNSELING INFORMATION.**

FULL PRESCRIBING INFORMATION: CONTENTS*

1 INDICATIONS AND USAGE

2 DOSAGE AND ADMINISTRATION

- 2.1 General Dosage and Administration Instructions
- 2.2 Dosing for Treatment of Hypotension during Anesthesia
- 2.3 Prepare a 100 mcg/mL Solution for Bolus Intravenous Administration
- 2.4 Prepare a Solution for Continuous Intravenous Administration
- 2.5 Directions for Dispensing from Pharmacy Bulk Vial

3 DOSAGE FORMS AND STRENGTHS

4 CONTRAINDICATIONS

5 WARNINGS AND PRECAUTIONS

- 5.1 Exacerbation of Angina, Heart Failure, or Pulmonary Arterial Hypertension
- 5.2 Peripheral and Visceral Ischemia
- 5.3 Skin and Subcutaneous Necrosis
- 5.4 Bradycardia
- 5.5 Allergic Reactions
- 5.6 Renal Toxicity
- 5.7 Risk of Augmented Pressor Affect in Patients with Autonomic Dysfunction
- 5.8 Pressor Effect with Concomitant Oxytocic Drugs

6 ADVERSE REACTIONS

7 DRUG INTERACTIONS

- 7.1 Interactions that Augment Pressor Effect
- 7.2 Interactions that Antagonize the Pressor Effect

8 USE IN SPECIFIC POPULATIONS

- 8.1 Pregnancy
- 8.2 Lactation
- 8.4 Pediatric Use
- 8.5 Geriatric Use
- 8.6 Hepatic Impairment
- 8.7 Renal Impairment

10 OVERDOSAGE

11 DESCRIPTION

12 CLINICAL PHARMACOLOGY

- 12.1 Mechanism of Action
- 12.2 Pharmacodynamics
- 12.3 Pharmacokinetics

13 NONCLINICAL TOXICOLOGY

13.1 Carcinogenesis, Mutagenesis, Impairment Of Fertility

14 CLINICAL STUDIES

16 HOW SUPPLIED/STORAGE AND HANDLING

17 PATIENT COUNSELING INFORMATION

* Sections or subsections omitted from the full prescribing information are not listed.

FULL PRESCRIBING INFORMATION

1 INDICATIONS AND USAGE

Phenylephrine hydrochloride Injection, is indicated for the treatment of clinically important hypotension resulting primarily from vasodilation in the setting of anesthesia.

2 DOSAGE AND ADMINISTRATION

2.1 General Dosage and Administration Instructions

Phenylephrine hydrochloride Injection, 10 mg/mL must be diluted before administration as an intravenous bolus or continuous intravenous infusion to achieve the desired concentration:

- Bolus: Dilute with normal saline or 5% dextrose in water.
- Continuous infusion: Dilute with normal saline or 5% dextrose in water.

Parenteral drug products should be inspected visually for particulate matter and discoloration prior to administration. Do not use if the solution is colored or cloudy, or if it contains particulate matter. The diluted solution should not be held for more than 4 hours at room temperature or for more than 24 hours under refrigerated conditions. Discard any unused portion.

During Phenylephrine hydrochloride Injection administration:

- Correct intravascular volume depletion.
- Correct acidosis. Acidosis may reduce the effectiveness of phenylephrine.

2.2 Dosing for Treatment of Hypotension during Anesthesia

The following are the recommended dosages for the treatment of hypotension during anesthesia.

• The recommended initial dose is 40 to 100 mcg administered by intravenous bolus. Additional boluses may be administered every 1-2 minutes as needed; not to exceed a total dosage of 200 mcg.

• If blood pressure is below the target goal, start a continuous intravenous infusion with an infusion rate of 10 to 35 mcg/minute; not to exceed 200 mcg/minute.

• Adjust dosage according to the blood pressure goal.

2.3 Prepare a 100 mcg/mL Solution for Bolus Intravenous Administration

For bolus intravenous administration, prepare a solution containing a final concentration of 100 mcg/mL of Phenylephrine hydrochloride Injection:

- Withdraw 10 mg (1 mL of 10 mg/mL) of Phenylephrine hydrochloride Injection and dilute with 99 mL of 5% Dextrose Injection, USP or 0.9% Sodium Chloride Injection, USP.
- Withdraw an appropriate dose from the 100 mcg/mL solution prior to bolus intravenous administration.

2.4 Prepare a Solution for Continuous Intravenous Administration

For continuous intravenous infusion, prepare a solution containing a final concentration of 20 mcg/mL of Phenylephrine hydrochloride Injection in 5% Dextrose Injection, USP or 0.9% Sodium Chloride Injection, USP:

• Withdraw 10 mg (1 mL of 10 mg/mL) of Phenylephrine hydrochloride Injection and dilute with 500 mL of 5% Dextrose Injection, USP or 0.9% Sodium Chloride Injection, USP.

2.5 Directions for Dispensing from Pharmacy Bulk Vial

The Pharmacy Bulk Vial is intended for dispensing of single doses to multiple patients in a pharmacy admixture program and is restricted to the preparation of admixtures for infusion. Each closure shall be penetrated only one time with a suitable sterile transfer device or dispensing set that allows measured dispensing of the contents. The Pharmacy Bulk Vial is to be used only in a suitable work area such as a laminar flow hood (or an equivalent clean air compounding area). Dispensing from a pharmacy bulk vial should be completed within 4 hours after the vial is penetrated.

3 DOSAGE FORMS AND STRENGTHS

Phenylephrine hydrochloride Injection, 10 mg/mL, for intravenous use, is available in three vial sizes:

- Injection: 10 mg/mL as a clear, colorless solution in a single dose 1 mL vial (10 mg of phenylephrine hydrochloride per vial)
- Injection: 10 mg/mL as a clear, colorless solution in Pharmacy Bulk Package 5 mL vial (50 mg of phenylephrine hydrochloride per vial) that will provide five 1 mL single doses
- Injection: 10 mg/mL as a clear, colorless solution in Pharmacy Bulk Package 10 mL vial (100 mg of phenylephrine hydrochloride per vial) that will provide ten 1 mL single doses

4 CONTRAINDICATIONS

None

5 WARNINGS AND PRECAUTIONS

5.1 Exacerbation of Angina, Heart Failure, or Pulmonary Arterial Hypertension

Because of its increasing blood pressure effects, Phenylephrine hydrochloride can precipitate angina in patients with severe arteriosclerosis or history of angina, exacerbate underlying heart failure, and increase pulmonary arterial pressure.

5.2 Peripheral and Visceral Ischemia

Phenylephrine hydrochloride can cause excessive peripheral and visceral vasoconstriction and ischemia to vital organs, particularly in patients with extensive

peripheral vascular disease.

5.3 Skin and Subcutaneous Necrosis

Extravasation of Phenylephrine hydrochloride can cause necrosis or sloughing of tissue. The infusion site should be checked for free flow. Care should be taken to avoid extravasation of Phenylephrine hydrochloride.

5.4 Bradycardia

Phenylephrine hydrochloride can cause severe bradycardia and decreased cardiac output.

5.5 Allergic Reactions

Phenylephrine hydrochloride contains sodium metabisulfite, a sulfite that may cause allergic-type reactions, including anaphylactic symptoms and life-threatening or less severe asthmatic episodes in certain susceptible people. The overall prevalence of sulfite sensitivity in the general population is unknown and probably low. Sulfite sensitivity is seen more frequently in asthmatic than in non-asthmatic people.

5.6 Renal Toxicity

Phenylephrine hydrochloride can increase the need for renal replacement therapy in patients with septic shock. Monitor renal function.

5.7 Risk of Augmented Pressor Affect in Patients with Autonomic Dysfunction

The increasing blood pressure response to adrenergic drugs, including Phenylephrine hydrochloride, can be increased in patients with autonomic dysfunction, as may occur with spinal cord injuries.

5.8 Pressor Effect with Concomitant Oxytocic Drugs

Oxytocic drugs potentiate the increasing blood pressure effect of sympathomimetic pressor amines including Phenylephrine hydrochloride [see Drug Interactions (7.1)], with the potential for hemorrhagic stroke.

6 ADVERSE REACTIONS

Adverse reactions to Phenylephrine hydrochloride are primarily attributable to excessive pharmacologic activity. Adverse reactions reported in published clinical studies, observational trials, and case reports of Phenylephrine hydrochloride are listed below by body system. Because these reactions are reported voluntarily from a population of uncertain size, it is not always possible to estimate their frequency reliably or to establish a causal relationship to drug exposure.

Cardiac disorders: Reflex bradycardia, lowered cardiac output, ischemia, hypertension, arrhythmias

Gastrointestinal disorders: Epigastric pain, vomiting, nausea

Nervous system disorders: Headache, blurred vision, neck pain, tremors Vascular disorders: Hypertensive crisis Respiratory, Thoracic and Mediastinal Disorders: Dyspnea Skin and subcutaneous tissue disorders: Pruritis

7 DRUG INTERACTIONS

7.1 Interactions that Augment Pressor Effect

The increasing blood pressure effect of Phenylephrine hydrochloride is **increased** in patients receiving:

- Monoamine oxidase inhibitors (MAOI)
- Oxytocin and oxytocic drugs
- Tricyclic antidepressants
- · Angiotensin, aldosterone
- · Atropine
- Steroids, such as hydrocortisone
- · Norepinephrine transporter inhibitors, such as atomoxetine
- · Ergot alkaloids, such as methyl ergonovine maleate

7.2 Interactions that Antagonize the Pressor Effect

The increasing blood pressure effect of Phenylephrine hydrochloride is **decreased** in patients receiving:

- · α-adrenergic antagonists
- Phosphodiesterase Type 5 inhibitors
- Mixed α and β -receptor antagonists
- · Calcium channel blockers, such as nifedipine
- Benzodiazepines
- · ACE inhibitors
- · Centrally acting sympatholytic agents, such as reserpine, guanfacine.

8 USE IN SPECIFIC POPULATIONS

8.1 Pregnancy

<u>Risk Summary</u>

Data from randomized controlled trials and meta-analyses with phenylephrine hydrochloride injection use in pregnant women during Cesarean section have not established a drug-associated risk of major birth defects and miscarriage. These studies

have not identified an adverse effect on maternal outcomes or infant Apgar scores [see Data]. There are no data on the use of phenylephrine during the first or second trimester. In animal reproduction and development studies in normotensive animals, evidence of fetal malformations was noted when phenylephrine was administered during organogenesis via a 1-hour infusion at 1.2 times the human daily dose (HDD) of 10 mg/60 kg/day. Decreased pup weights were noted in offspring of pregnant rats treated with 2.9 times the HDD [*See* Data]. The estimated background risk of major birth defects and miscarriage for the indicated population are unknown. All pregnancies have a background risk of birth defect, loss, or other adverse outcomes. In the U.S. general population, the estimated background risk of major birth defects and miscarriage in clinically recognized pregnancies is 2-4% and 15-20%, respectively.

Clinical Considerations

Disease-Associated Maternal and/or Embryofetal Risk

Untreated hypotension associated with spinal anesthesia for Cesarean section is associated with an increase in maternal nausea and vomiting. A sustained decrease in uterine blood flow due to maternal hypotension may result in fetal bradycardia and acidosis.

<u>Data</u>

<u>Human Data</u>

Published randomized controlled trials over several decades, which compared the use of phenylephrine injection to other similar agents in pregnant women during Cesarean section, have not identified adverse maternal or infant outcomes. At recommended doses, phenylephrine does not appear to affect fetal heart rate or fetal heart rate variability to a significant degree.

There are no studies on the safety of phenylephrine injection exposure during the period of organogenesis, and therefore, it is not possible to draw any conclusions on the risk of birth defects following exposure to phenylephrine injection during pregnancy. In addition, there are no data on the risk of miscarriage following fetal exposure to phenylephrine injection.

<u>Animal Data</u>

No clear malformations or fetal toxicity were reported when normotensive pregnant rabbits were treated with phenylephrine via continuous intravenous infusion over 1 hour (0.5 mg/kg/day; approximately equivalent to a HDD based on body surface area) from Gestation Day 7 to 19. At this dose, which demonstrated no maternal toxicity, there was evidence of developmental delay (altered ossification of sternebra).

In a non-GLP dose range-finding study in normotensive pregnant rabbits, fetal lethality and cranial, paw, and limb malformations were noted following treatment with 1.2 mg/kg/day of phenylephrine via continuous intravenous infusion over 1 hour (2.3-times the HDD). This dose was clearly maternally toxic (increased mortality and significant body weight loss). An increase in the incidence of limb malformation (hyperextension of the forepaw) coincident with high fetal mortality was noted in a single litter at 0.6 mg/kg/day (1.2-times the HDD) in the absence of maternal toxicity.

No malformations or embryo-fetal toxicity were reported when normotensive pregnant rats were treated with up to 3 mg/kg/day phenylephrine via continuous intravenous

infusion over 1 hour (2.9-times the HDD) from Gestation Day 6 to 17. This dose was associated with some maternal toxicity (decreased food consumption and body weights).

Decreased pup weights were reported in a pre-and postnatal development toxicity study in which normotensive pregnant rats were administered phenylephrine via continuous intravenous infusion over 1 hour (0.3, 1.0, or 3.0 mg/kg/day; 0.29, 1, or 2.9 times the HDD) from Gestation Day 6 through Lactation Day 21). No adverse effects on growth and development (learning and memory, sexual development, and fertility) were noted in the offspring of pregnant rats at any dose tested. Maternal toxicities (mortality late in gestation and during lactation period, decreased food consumption and body weight) occurred at 1 and 3 mg/kg/day of phenylephrine (equivalent to and 2.9 times the HDD, respectively).

8.2 Lactation

<u>Risk Summary</u>

There are no data on the presence of phenylephrine hydrochloride injection or its metabolite in human or animal milk, the effects on the breastfed infant, or the effects on milk production. The developmental and health benefits of breastfeeding should be considered along with the mother's clinical need for phenylephrine hydrochloride and any potential adverse effects on the breastfed infant from the phenylephrine hydrochloride or from the underlying maternal condition.

8.4 Pediatric Use

Safety and effectiveness in pediatric patients have not been established.

8.5 Geriatric Use

Clinical studies of phenylephrine did not include sufficient numbers of subjects aged 65 and over to determine whether they respond differently from younger subjects. Other reported clinical experience has not identified differences in responses between the elderly and younger patients. In general, dose selection for an elderly patient should be cautious, usually starting at the low end of the dosing range, reflecting the greater frequency of decreased hepatic, renal, or cardiac function, and of concomitant disease or other drug therapy.

8.6 Hepatic Impairment

In patients with liver cirrhosis [Child Pugh Class B and Class C], dose-response data indicate decreased responsiveness to phenylephrine. Start dosing in the recommended dose range but more phenylephrine may be needed in this population.

8.7 Renal Impairment

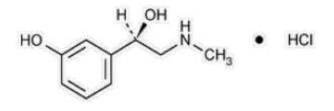
In patients with end stage renal disease (ESRD), dose-response data indicate increased responsiveness to phenylephrine. Consider starting at the lower end of the recommended dose range, and adjusting dose based on the target blood pressure goal.

10 OVERDOSAGE

Overdose of phenylephrine hydrochloride can cause a rapid rise in blood pressure. Symptoms of overdose include headache, vomiting, hypertension, reflex bradycardia, a sensation of fullness in the head, tingling of the extremities, and cardiac arrhythmias including ventricular extrasystoles and ventricular tachycardia.

11 DESCRIPTION

Phenylephrine is an alpha-1 adrenergic receptor agonist. Phenylephrine hydrochloride Injection, 10 mg/mL is a clear, colorless, sterile, non-pyrogenic solution for intravenous use. It must be diluted before administration as an intravenous bolus or continuous intravenous infusion. The chemical name of phenylephrine hydrochloride is (-)-*m*-hydroxy- α -[(methylamino)methyl] benzyl alcohol hydrochloride and is chemically designated as C₉H₁₄ClNO₂ with a molecular weight of 203.66 g/mol. Its structural formula is depicted below:



Phenylephrine hydrochloride is soluble in water and ethanol, and insoluble in chloroform and ethyl ether. Phenylephrine hydrochloride Injection, 10 mg/mL is sensitive to light.

Each mL contains: phenylephrine hydrochloride 10 mg, sodium chloride 3.5 mg, sodium citrate dihydrate 4 mg, citric acid monohydrate 1 mg, and sodium metabisulfite 2 mg in water for injection. The pH is adjusted with sodium hydroxide and/or hydrochloric acid if necessary. The pH range is 3.5-5.5.

12 CLINICAL PHARMACOLOGY

12.1 Mechanism of Action

Phenylephrine hydrochloride is an α -1 adrenergic receptor agonist.

12.2 Pharmacodynamics

Interaction of phenylephrine with α -1adrenergic receptors on vascular smooth muscle cells causes activation of the cells and results in vasoconstriction. Following phenylephrine hydrochloride intravenous administration, increases in systolic and diastolic blood pressures, mean arterial blood pressure, and total peripheral vascular resistance are observed. The onset of blood pressure increase following an intravenous bolus phenylephrine hydrochloride administration is rapid, typically within minutes. As blood pressure increases following intravenous administration, vagal activity also increases, resulting in reflex bradycardia. Phenylephrine has activity on most vascular beds, including renal, pulmonary, and splanchnic arteries.

12.3 Pharmacokinetics

Following an intravenous infusion of phenylephrine hydrochloride, the observed effective half-life was approximately 5 minutes. The steady-state volume of distribution of approximately 340L suggests a high distribution into organs and peripheral tissues. The average total serum clearance is approximately 2100 mL/min. The observed phenylephrine plasma terminal elimination half-life was 2.5 hours.

Phenylephrine is metabolized primarily by monoamine oxidase and sulfotransferase. After intravenous administration of radiolabeled phenylephrine, approximately 80% of the total dose was eliminated within first 12 h; and approximately 86% of the total dose was recovered in the urine within 48 h. The excreted unchanged parent drug was 16% of the total dose in the urine at 48 h post intravenous administration. There are two major metabolites, with approximately 57 and 8% of the total dose excreted as mhydroxymandelic acid and sulfate conjugates, respectively. The metabolites are considered not pharmacologically active.

13 NONCLINICAL TOXICOLOGY

13.1 Carcinogenesis, Mutagenesis, Impairment Of Fertility

Carcinogenesis: Long-term animal studies that evaluated the carcinogenic potential of orally administered phenylephrine hydrochloride in F344/N rats and B6C3F₁ mice were completed by the National Toxicology Program using the dietary route of administration. There was no evidence of carcinogenicity in mice administered approximately 270 mg/kg/day (131 times the human daily dose (HDD) of 10 mg/60 kg/day based on body surface area) or rats administered approximately 50 mg/kg/day (48 times HDD) based on body surface area comparisons.

Mutagenesis: Phenylephrine hydrochloride tested negative in the in vitro bacterial reverse mutation assay (*S.typhimurium* strains TA98, TA100, TA1535 and TA1537), the in vitro chromosomal aberrations assay, the in vitro sister chromatid exchange assay, and the in vivo rat micronucleus assay. Positive results were reported in only one of two replicates of the in vitro mouse lymphoma assay.

Impairment of Fertility: Phenylephrine did not impair mating, fertility, or reproductive outcome in normotensive male rats treated with 3 mg/kg/day phenylephrine via continuous intravenous infusion over 1 hour (2.9 times the HDD) for 28 days prior to mating and for a minimum of 63 days prior to sacrifice and female rats treated with the same dosing regimen for 14 days prior to mating and through Gestation Day 6. This dose was associated with increased mortality in both male and female rats and decreased body weight gain in treated males. There were decreased caudal sperm density and increased abnormal sperm reported in males treated with 3 mg/kg/day phenylephrine (2.9 times the HDD).

14 CLINICAL STUDIES

The evidence for the efficacy of phenylephrine hydrochloride is derived from studies of

phenylephrine hydrochloride in the published literature. The literature support includes 16 studies evaluating the use of intravenous phenylephrine to treat hypotension during anesthesia. The 16 studies include 9 studies where phenylephrine was used in low-risk (ASA 1 and 2) pregnant women undergoing neuraxial anesthesia during Cesarean delivery, 6 studies in non-obstetric surgery under general anesthesia, and 1 study in non-obstetric surgery under combined general and neuraxial anesthesia. Phenylephrine has been shown to raise systolic and mean blood pressure when administered either as a bolus dose or by continuous infusion following the development of hypotension during anesthesia.

16 HOW SUPPLIED/STORAGE AND HANDLING

Phenylephrine hydrochloride Injection, 10 mg/mL is a clear, colorless, aqueous solution free from visible particles supplied as follows;

NDC No.	Strength	How Supplied
NDC 70069- 811 -25	10 mg/mL	1 mL vial; for single use (supplied in packages of 25)
NDC 70069- 812 -10	50 mg/5 mL (10 mg/mL)	5 mL vial; Pharmacy Bulk Package (supplied in packages of 10)
NDC 70069- 813 -01	100 mg/10 mL (10 mg/mL)	10 mL vial; Pharmacy Bulk Package (supplied as a single unit)

Vial stoppers are not manufactured with natural rubber latex. Store phenylephrine hydrochloride Injection, 10 mg/mL at 20°C to 25°C (68°F to 77°F), excursions permitted to 15°C to 30°C (59°F to 86°F) [see USP Controlled Room Temperature]. Protect from light. Store in carton until time of use. The 1 mL vials are for single use only; the 5 and 10 mL vials are pharmacy bulk packages. The diluted solution should not be held for more than 4 hours at room temperature or for more than 24 hours under refrigerated conditions. Discard any unused portion.

17 PATIENT COUNSELING INFORMATION

If applicable, inform patients, family member, or care giver that certain medical conditions and medications might influence how phenylephrine hydrochloride Injection works.

Manufactured By:

Caplin Steriles Limited, Gummidipoondi - 601 201, India. Code: TN/Drugs/TN00003457

Manufactured for:

Somerset Therapeutics, LLC

Hollywood, FL 33024 Customer Care # 1 -800-417-9175

May, 2023 22200592

PACKAGE LABEL.PRINCIPAL DISPLAY PANEL

Phenylephrine Hydrochloride Injection 1 mL Vial Label

NDC 70069-811-01

Rx Only

Phenylephrine

HCL Injection, USP

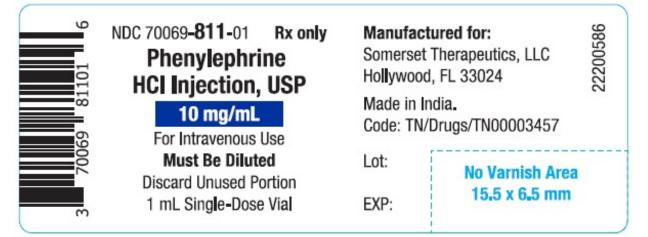
10 mg/mL

For Intravenous Use

Must Be Diluted

Discard Unused Portion

1 mL Single-Dose Vial



Phenylephrine Hydrochloride Injection 1 mL Carton

Rx Only

NDC 70069-811-25

Phenylephrine HCL Injection, USP

10 mg/mL

For Intravenous Use

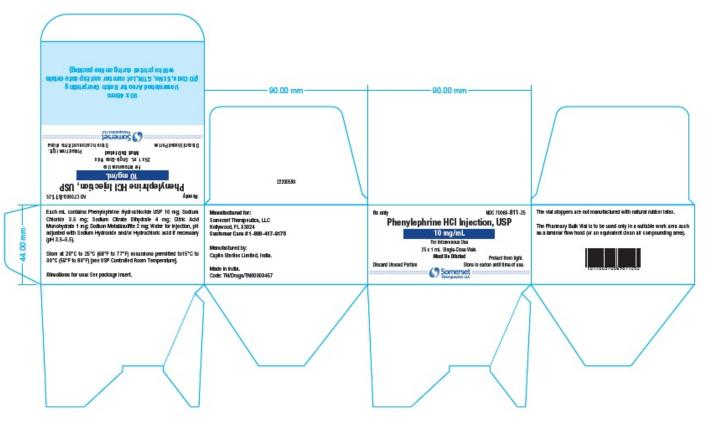
25x1 mL single-dose vials

Must Be Diluted

Protect from light.

Store in carton until time of use.

Discard Unused Portion



Phenylephrine Hydrochloride Injection 5 mL Vial Label

NDC 70069-812-01

Rx Only

Phenylephrine

HCL Injection, USP 50 mg/5 mL

(10 mg/mL)

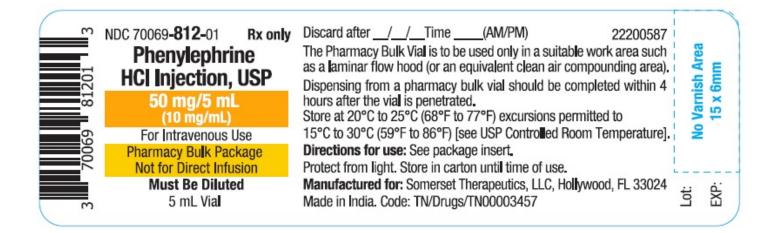
For Intravenous Use

Pharmacy Bulk Package

Not for Direct Infusion

Must Be Diluted

5 mL vial



Phenylephrine Hydrochloride Injection 5 mL Carton

NDC 70069-**812**-10

Rx Only

Phenylephrine HCL Injection, USP

50 mg/5 mL

(10 mg/mL)

For Intravenous Use

10 x 5 mL Multiple Dose Vials

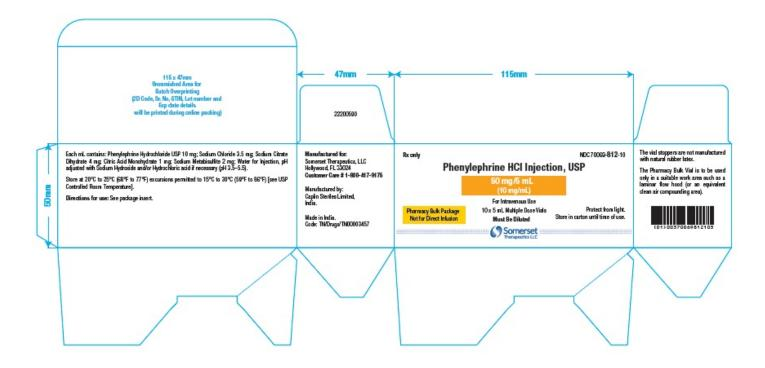
Must Be Diluted

Pharmacy Bulk Package

Not for Direct Infusion

Protect from light.

Store in carton until time of use.



Phenylephrine Hydrochloride Injection 10 mL Vial Label

NDC 70069-813-01

Rx Only

Phenylephrine

HCL Injection, USP 100 mg/10 mL

(10 mg/mL)

For Intravenous Use

Pharmacy Bulk Package

Not for Direct Infusion

Must Be Diluted

10 mL vial

1301 0	NDC 70069-813-01 Rx only Phenylephrine HCI Injection, USP	Discard after//_Time(AM/PM) 22200588 The Pharmacy Bulk Vial is to be used only in a suitable work area such as a laminar flow hood (or an equivalent clean air compounding area). Dispensing from a pharmacy bulk vial should be completed within 4	sh Area 5mm
069 81	100 mg/10 mL (10 mg/mL)	hours after the vial is penetrated. Store at 20°C to 25°C (68°F to 77°F) excursions permitted to 15°C to 30°C (59°F to 86°F) [see USP Controlled Room Temperature].	lo Varni 18 x 6,
2	For Intravenous Use Pharmacy Bulk Package Not for Direct Infusion	Directions for use: See package insert. Protect from light. Store in carton until time of use.	
e m	Must Be Diluted 10 mL Vial	Manufactured for: Somerset Therapeutics, LLC, Hollywood, FL 33024 Made in India. Code: TN/Drugs/TN00003457	EXP:

<u>Phenylephrine Hydrochloride Injection 10 mL Carton</u> Rx Only

NDC 70069-813-01

Phenylephrine

HCL Injection, USP 100 mg/10 mL

(10 mg/mL)

For Intravenous Use

10 mL Vial

Pharmacy Bulk Package

Not for Direct Infusion

Must Be Diluted

Protect from light.

Store in carton until time of use.



PHENYLEPHRINE HY	/DROCHLORIDE				
phenylephrine hydrochloride	injection				
Product Information					
Product Type	HUMAN PRESCRIPTION DRUG	ltem	Code (Source)	NDC:	70069-811
Route of Administration	INTRAVENOUS				
Active Ingredient/Active	Moiety				
Ingre	dient Name		Basis of Stren	gth	Strength
PHENYLEPHRINE HYDROCHLOR UNII:1WS297W6MV)	IDE (UNII: 04JA59TNSJ) (PHENYLEPH	RINE -	PHENYLEPHRINE HYDROCHLORIDE		10 mg in 1 mL
Inactive Ingredients					
	Ingredient Name			St	rength
SODIUM CHLORIDE (UNII: 451W4	7IQ8X)				

ISODIUM CITRA	E DIHYDRATE (UNII: B22547B95K)				
FRIC ACID MONC	HYDRATE (UNII: 2968PHW8QP)				
DIUM METABISU	JLFITE (UNII: 4VON5FNS3C)				
	DE (UNII: 55X04QC32I)				
DROCHLORIC AC	CID (UNII: QTT17582CB)				
ATER (UNII: 059QF	FOKOOR)				
ackaging					
ltem Code	Package Description	Marketing Start Date	Marketing End Date		
NDC:70069-811- 25	25 in 1 CARTON	07/17/2023			
NDC:70069-811- 01	1 mL in 1 VIAL; Type 0: Not a Combination Product				
Marketing Information					
······································					
Marketing Category	Application Number or Monograph Citation	Marketing Start Date	Marketing End Date		
	ACKaging Item Code NDC:70069-811- 01	Item CodePackage DescriptionNDC:70069-811- 2525 in 1 CARTONNDC:70069-811- 011 mL in 1 VIAL; Type 0: Not a Combination Product	TRIC ACID MONOHYDRATE (UNII: 2968PHW8QP) DIUM METABISULFITE (UNII: 4VON5FNS3C) DIUM HYDROXIDE (UNII: 55X04QC32I) DROCHLORIC ACID (UNII: QTT17582CB) ATER (UNII: 059QF0K00R) ATER (UNII: 059QF0K00R) ACKaging Marketing Start Date NDC:70069-811- 25 in 1 CARTON 07/17/2023 NDC:70069-811- 1 mL in 1 VIAL; Type 0: Not a Combination 01 1		

PHENYLEPHRINE H					
phenylephrine hydrochloride	injection				
Product Information					
Product Type	HUMAN PRESCRIPTION DRUG	ltem (Code (Source)	NDC:	70069-812
Route of Administration	INTRAVENOUS				
Active Ingredient/Active	Moiety				
Ingre	dient Name		Basis of Stren	gth	Strength
PHENYLEPHRINE HYDROCHLOR UNII:1WS297W6MV)	DE (UNII: 04JA59TNSJ) (PHENYLEPHRINE -		PHENYLEPHRINE HYDROCHLORIDE		50 mg in 5 mL
Inactive Ingredients					
	Ingredient Name			St	rength
SODIUM CHLORIDE (UNII: 451W4	7IQ8X)				
TRISODIUM CITRATE DIHYDRAT	E (UNII: B22547B95K)				
CITRIC ACID MONOHYDRATE (UNII: 2968PHW8QP)					
SODIUM METABISULFITE (UNII: 4VON5FNS3C)					
SODIUM HYDROXIDE (UNII: 55X04QC32I)					
INCOROLINADIO ACID (UNIL OTT	17582CB)				
HYDROCHLORIC ACID (UNII: QTT					

Pa	ackaging				
#	ltem Code	Package Description	Marketing Start Date	t Marketing End Date	
1	NDC:70069- 812-10	10 in 1 CARTON		07/17/2023	
1	NDC:70069- 812-01 5 mL in 1 VIAL, PHARMACY BULK PACKAGE; Type 0: Not a Combination Product				
Μ	larketing	g Information			
	Marketing Category	Application Number or Monograph Citation	n Marketing Start M Date		Marketing End Date
AN	IDA	ANDA213318	07/17	7/2023	

-							
Ρ	roduct Info	ormation					
P	roduct Type		HUMAN PRESCRIPTION DRUG	ltem	Code (Source)	NDC:7006	9-813
R	oute of Adm	inistration	INTRAVENOUS				
A	ctive Ingre	dient/Active	Moiety				
		Ingred	lient Name		Basis of Streng	th Str	engtl
	HENYLEPHRIN III:1WS297W6M		DE (UNII: 04JA59TNSJ) (PHENYLEPHR	INE -	PHENYLEPHRINE HYDROCHLORIDE	100 r in 10	
In	active Ing	redients					
Ingredient Name Strength						gth	
SODIUM CHLORIDE (UNII: 451W47IQ8X)							-
TF	RISODIUM CIT	RATE DIHYDRATI	E (UNII: B22547B95K)				
CI	TRIC ACID MC	ONOHYDRATE (UI	NII: 2968PHW8QP)				
		ISULFITE (UNII: 4					
		XIDE (UNII: 55X04					
		CACID (UNII: QTT:	L7582CB)				
w	ATER (UNII: 05	9QFUKOUR)					
Pa	ackaging						
#	ltem Code	F	ackage Description		Marketing Start Date	Marketi Dat	-
	NDC:70069-	1 in 1 CARTON			07/17/2023		
1	813-01	1 11 1 0, 11 01					

Marketing Information				
Marketing Category	Application Number or Monograph Citation	Marketing Start Date	Marketing End Date	
ANDA	ANDA213318	07/17/2023		

Labeler - Somerset Therapeutics, LLC (079947873)

Registrant - Somerset Therapeutics, LLC (079947873)

Establishment

Name	Address	ID/FEI	Business Operations
Caplin Steriles Limited		650744670	ANALYSIS(70069-811, 70069-812, 70069-813), MANUFACTURE(70069-811, 70069- 812, 70069-813), PACK(70069-811, 70069-812, 70069-813)

Revised: 7/2023

Somerset Therapeutics, LLC