# ESOMEPRAZOLE MAGNESIUM- esomeprazole magnesium capsule, delayed release Unit Dose Services

-----

#### HIGHLIGHTS OF PRESCRIBING INFORMATION

These highlights do not include all the information needed to use esomeprazole magnesium delayed-release capsules USP safely and effectively. See full prescribing information for esomeprazole magnesium delayed-release capsules USP. ESOMEPRAZOLE MAGNESIUM delayed-release capsules USP, for oral use Initial U.S. Approval: 1989 (omeprazole)

RECENT MAJOR CHANGES Warnings and Precautions, Interactions with Diagnostic Investigations for Neuroendocrine Tumors () 03/2014 Contraindications () 12/2014 Warnings and Precautions, Acute Interstitial Nephritis () 12/2014 Warnings and Precautions, Cyanocobalamin (vitamin B-12) Deficiency () 12/2014 5.10 4 5.3

5.4

------ INDICATIONS AND USAGE

Esomeprazole Magnesium Delayed-Release Capsules USP are a proton pump inhibitor indicated for the following:

- Treatment of gastroesophageal reflux disease (GERD) () 1.1
- Risk reduction of NSAID-associated gastric ulcer ( ) 1.2
- eradication to reduce the risk of duodenal ulcer recurrence () H. pylori1.3
- Pathological hypersecretory conditions, including Zollinger-Ellison syndrome () 1.4

DOSAGE AND ADMINISTRATION	
---------------------------	--

. . . . . . . . . . . . .

Indication	Dose	Frequency
Gastroesophageal Reflux Disease (GERD)		
Adults	20 mg or 40 mg	Once daily for 4 to 8 weeks
12 to 17 years	20 mg or 40 mg	Once daily for up to 8 weeks
1 to 11 years	10 mg or 20 mg	Once daily for up to 8 weeks
Risk Reduction of NSAID-Associated Gastric Ulcer		
	20 mg or 40 mg	Once daily for up to 6 months
Eradication H. pylori(Triple Therapy):		
Esomeprazole Magnesium Delayed-Release Capsules	40 mg	Once daily for 10 days
Amoxicillin	1000 mg	Twice daily for 10 days
Clarithromycin	500 mg	Twice daily for 10 days
Pathological Hypersecretory Conditions		
	40 mg	Twice daily

- Symptomatic response does not preclude the presence of gastric malignancy () 5.1
- Atrophic gastritis has been noted with long-term omeprazole therapy. ( ) 5.2
- Acute interstitial nephritis has been observed in patients taking PPIs. () 5.3
- Cyanocobalamin (vitamin B-12) Deficiency: Daily long-term use (e.g., longer than 3 years) may lead to malabsorption or a deficiency of cyanocobalamin. () 5.4
- PPI therapy may be associated with increased risk of associated diarrhea. () Clostridium difficile 5.5
- Avoid concomitant use of esomeprazole magnesium with clopidogrel. () 5.6

- Bone Fracture: Long-term and multiple daily dose PPI therapy may be associated with an increased risk for osteoporosis-related fractures of the hip, wrist, or spine. () 5.7
- Hypomagnesemia has been reported rarely with prolonged treatment with PPIs. () 5.8
- Avoid concomitant use of esomeprazole magnesium with St. John's Wort or rifampin due to the potential reduction in esomeprazole levels (,) 5.97.3
- Interactions with diagnostic investigations for neuroendocrine tumors: Increases in intragastric pH may result in hypergastrinemia and enterochromaffin-like cell hyperplasia and increased chromogranin A levels which may interfere with diagnostic investigations for neuroendocrine tumors. (, ) 5.1012.2

- Adults (≥ 18 years) (incidence ≥ 1%) are headache, diarrhea, nausea, flatulence, abdominal pain, constipation, and dry mouth
- Pediatric (1 to 17 years) (incidence  $\geq$  2%) are headache, diarrhea, abdominal pain, nausea, and somnolence

To report SUSPECTED ADVERSE REACTIONS, contact TEVA USA, PHARMACOVIGILANCE at 1-866-832-8537 or drug.safety@tevapharm.com; or FDA at 1-800-FDA-1088 or www.fda.gov/medwatch.

----- DRUG INTERACTIONS

- May affect plasma levels of antiretroviral drugs use with atazanavir and nelfinavir is not recommended; if saquinavir is used with esomeprazole magnesium, monitor for toxicity and consider saquinavir dose reduction. () 7.1
- May interfere with drugs for which gastric pHaffects bioavailability (e.g., ketoconazole, iron salts, erlotinib, digoxin and mycophenolate mofetil). Patients treated with esomeprazole magnesium and digoxin may need to be monitored for digoxin toxicity. () 7.2
- Combined inhibitor of CYP 2C19 and 3A4 may raise esomeprazole levels. ( ) 7.3
- Clopidogrel: esomeprazole magnesium decreases exposure to the active metabolite of clopidogrel. () 7.3
- May increase systemic exposure of cilostazol and an active metabolite. Consider dose reduction. () 7.3
- Tacrolimus: esomeprazole magnesium may increase serum levels of tacrolimus () 7.5
- Methotrexate: esomeprazole magnesium may increase serum levels of methotrexate. () 7.7
- ------USE IN SPECIFIC POPULATIONS ------
- Pregnancy: Based on animal data, may cause fetal harm. () 8.1

See 17 for PATIENT COUNSELING INFORMATION and Medication Guide.

Revised: 6/2015

#### FULL PRESCRIBING INFORMATION: CONTENTS\*

#### **1 INDICATIONS AND USAGE**

- 1.1 Treatment of Gastroesophageal Reflux Disease (GERD)
- 1.2 Risk Reduction of NSAID-Associated Gastric Ulcer

1.3 Eradication to Reduce the Risk of Duodenal Ulcer Recurrence *H. pylori* 

1.4 Pathological Hypersecretory Conditions Including Zollinger-Ellison Syndrome

#### **2 DOSAGE AND ADMINISTRATION**

#### **3 DOSAGE FORMS AND STRENGTHS**

#### **4 CONTRAINDICATIONS**

#### **5 WARNINGS AND PRECAUTIONS**

- 5.1 Concurrent Gastric Malignancy
- 5.2 Atrophic Gastritis
- 5.3 Acute Interstitial Nephritis
- 5.4 Cyanocobalamin (vitamin B-12) Deficiency
- 5.5 Associated Diarrhea Clostridium difficile
- 5.6 Interaction With Clopidogrel

#### 5.7 Bone Fracture

5.8 Hypomagnesemia

- 5.9 Concomitant Use of Esomeprazole Magnesium With St. John's Wort or Rifampin
- 5.10 Interactions With Diagnostic Investigations for Neuroendocrine Tumors
- 5.11 Concomitant Use of Esomeprazole Magnesium With Methotrexate

## **6 ADVERSE REACTIONS**

- 6.1 Clinical Trials Experience
- 6.2 Postmarketing Experience

## 7 DRUG INTERACTIONS

- 7.1 Interference With Antiretroviral Therapy
- 7.2 Drugs for Which Gastric pH Can Affect Bioavailability
- 7.3 Effects on Hepatic Metabolism/Cytochrome P-450 Pathways
- 7.4 Interactions With Investigations of Neuroendocrine Tumors
- 7.5 Tacrolimus
- 7.6 Combination Therapy With Clarithromycin
- 7.7 Methotrexate

## **8 USE IN SPECIFIC POPULATIONS**

- 8.1 Pregnancy
- 8.3 Nursing Mothers
- 8.4 Pediatric Use
- 8.5 Geriatric Use
- **10 OVERDOSAGE**

## **11 DESCRIPTION**

## **12 CLINICAL PHARMACOLOGY**

- 12.1 Mechanism of Action
- 12.2 Pharmacodynamics
- 12.3 Pharmacokinetics
- 12.4 Microbiology

## 13 NONCLINICAL TOXICOLOGY

- 13.1 Carcinogenesis, Mutagenesis, Impairment of Fertility
- 13.2 Animal Toxicology and/or Pharmacology

## **14 CLINICAL STUDIES**

- 14.1 Healing of Erosive Esophagitis
- 14.2 Symptomatic Gastroesophageal Reflux Disease (GERD)
- 14.3 Pediatric Gastroesophageal Reflux Disease (GERD)
- 14.4 Risk Reduction of NSAID-Associated Gastric Ulcer
- 14.5 Eradication in Patients With Duodenal Ulcer Disease Helicobacter pylori (H. pylori)
- 14.6 Pathological Hypersecretory Conditions Including Zollinger-Ellison Syndrome

#### 16 HOW SUPPLIED/STORAGE AND HANDLING 17 PATIENT COUNSELING INFORMATION

- Esomeprazole Magnesium Delayed-Release Capsules USP 20 mg 30s Label Text
- \* Sections or subsections omitted from the full prescribing information are not listed.

## FULL PRESCRIBING INFORMATION

## **1 INDICATIONS AND USAGE**

## 1.1 Treatment of Gastroesophageal Reflux Disease (GERD)

Healing of Erosive Esophagitis

Esomeprazole Magnesium Delayed-Release Capsules USP are indicated for the short-term treatment (4

to 8 weeks) in the healing and symptomatic resolution of diagnostically confirmed erosive esophagitis. For those patients who have not healed after 4 to 8 weeks of treatment, an additional 4 to 8 week course of Esomeprazole Magnesium Delayed-Release Capsules USP may be considered.

## Maintenance of Healing of Erosive Esophagitis

Esomeprazole Magnesium Delayed-Release Capsules USP are indicated to maintain symptom resolution and healing of erosive esophagitis. Controlled studies do not extend beyond 6 months.

## Symptomatic Gastroesophageal Reflux Disease

Esomeprazole Magnesium Delayed-Release Capsules USP are indicated for short-term treatment (4 to 8 weeks) of heartburn and other symptoms associated with GERD in adults and children 1 year or older.

## 1.2 Risk Reduction of NSAID-Associated Gastric Ulcer

Esomeprazole Magnesium Delayed-Release Capsules USP are indicated for the reduction in the occurrence of gastric ulcers associated with continuous NSAID therapy in patients at risk for developing gastric ulcers. Patients are considered to be at risk due to their age ( $\geq 60$ ) and/or documented history of gastric ulcers. Controlled studies do not extend beyond 6 months.

## 1.3 Eradication to Reduce the Risk of Duodenal Ulcer Recurrence H. pylori

Triple Therapy (Esomeprazole Magnesium Delayed-Release Capsules USP plus amoxicillin and clarithromycin): Esomeprazole Magnesium Delayed-Release Capsules USP, in combination with amoxicillin and clarithromycin, is indicated for the treatment of patients with infection and duodenal ulcer disease (active or history of within the past 5 years) to eradicate . Eradication of has been shown to reduce the risk of duodenal ulcer recurrence *H. pyloriH. pyloriH. pylori[see Dosage and Administration ( ) and Clinical Studies ( )]. 214* 

In patients who fail therapy, susceptibility testing should be done. If resistance to clarithromycin is demonstrated or susceptibility testing is not possible, alternative antimicrobial therapy should be instituted []. *see Clinical Pharmacology () and the prescribing information for clarithromycin 12.4* 

## 1.4 Pathological Hypersecretory Conditions Including Zollinger-Ellison Syndrome

Esomeprazole Magnesium Delayed-Release Capsules USP are indicated for the long-term treatment of pathological hypersecretory conditions, including Zollinger-Ellison Syndrome.

## **2 DOSAGE AND ADMINISTRATION**

Esomeprazole Magnesium Delayed-Release Capsules are supplied as delayed-release capsules for oral administration. The recommended dosages are outlined in . Esomeprazole Magnesium Delayed-Release Capsules should be taken at least one hour before meals. **Table 1** 

The duration of proton pump inhibitor administration should be based on available safety and efficacy data specific to the defined indication and dosing frequency, as described in the prescribing information, and individual patient medical needs. Proton pump inhibitor treatment should only be initiated and continued if the benefits outweigh the risks of treatment.

# Table 1: Recommended Dosage Schedule of Esomeprazole Magnesium Delayed-ReleaseCapsules

Indication	Dose	Frequency
Gastroesophageal Reflux Disease (GER	D)	
Healing of Erosive Esophagitis	20 mg or 40 mg	Once Daily for 4 to 8 weeks $*$
Maintenance of Healing of Erosive Esophagitis	20 mg	Once Daily **

Symptomatic Gastroesophageal Reflux Disease	20 mg	Once Daily for 4 Weeks ***
Pediatric GERD		
12 to 17 Year Olds		
Healing of Erosive Esophagitis	20 mg or 40 mg	Once Daily for 4 to 8 Weeks
Symptomatic GERD	20 mg	Once Daily for 4 Weeks
1 to 11 Year Olds <sup>+</sup>		
Short-term Treatment of Symptomatic GERD	10 mg	Once Daily for up to 8 Weeks
Healing of Erosive Esophagitis		
weight < 20 kg	10 mg	Once Daily for 8 Weeks
weight≥20 kg	10 mg or 20 mg	Once Daily for 8 Weeks
Risk Reduction of NSAID-Associated Gastric Ulcer	20 mg or 40 mg	Once Daily for up to 6 months **
H. pyloriEradication to Reduce the Risk of	of Duodenal Ulcer R	ecurrence
Triple Therapy:		
Esomeprazole magnesium delayed-release capsules	40 mg	Once Daily for 10 Days
Amoxicillin	1000 mg	Twice Daily for 10 Days
Clarithromycin	500 mg	Twice Daily for 10 Days
Pathological Hypersecretory Conditions Including Zollinger-Ellison Syndrome	40 mg †	Twice Daily <sup>‡</sup>

[] The majority of patients are healed within 4 to 8 weeks. For patients who do not heal after 4 to 8 weeks, an additional 4 to 8 weeks of treatment may be considered. \**See Clinical Studies* (). 14.1

Controlled studies did not extend beyond six months. \*\*

If symptoms do not resolve completely after 4 weeks, an additional 4 weeks of treatment may be considered. \*\*\*

Doses over 1 mg/kg/day have not been studied. +

The dosage of esomeprazole magnesium delayed-release capsules in patients with pathological hypersecretory conditions varies with the individual patient. Dosage regimens should be adjusted to individual patient needs. <sup>†</sup>

Doses up to 240 mg daily have been administered []. <sup>‡</sup>see Drug Interactions () 7

Please refer to amoxicillin and clarithromycin prescribing information for Contraindications, Warnings, and dosing in elderly and renally-impaired patients.

### **Special Populations**

#### Hepatic Insufficiency

In patients with mild to moderate liver impairment (Child Pugh Classes A and B), no dosage adjustment is necessary. For patients with severe liver impairment (Child Pugh Class C), a dose of 20 mg of esomeprazole magnesium delayed-release capsules should not be exceeded []. *see Clinical Pharmacology ()* 12.3

Directions for use specific to the route and available methods of administration for each of these dosage forms are presented in . **Table 2** 

#### Table 2: Administration Options

(See text following table for additional instructions.)				
Dosage Form Route Options				
Delayed-Release Capsules	Oral	Capsule can be swallowed whole. -or- Capsule can be opened and mixed with applesauce.		
Delayed-Release	Nasogastric	Capsule can be opened and the intact granules emptied into a syringe		
Capsules	Tube	and delivered through the nasogastric tube.		

Esomeprazole magnesium delayed-release capsules should be swallowed whole.

Alternatively, for patients who have difficulty swallowing capsules, one tablespoon of applesauce can be added to an empty bowl and the esomeprazole magnesium delayed-release capsule can be opened, and the granules inside the capsule carefully emptied onto the applesauce. The granules should be mixed with the applesauce and then swallowed immediately: do not store for future use. The applesauce used should not be hot and should be soft enough to be swallowed without chewing. The granules should not be chewed or crushed. If the granules/applesauce mixture is not used in its entirety, the remaining mixture should be discarded immediately.

For patients who have a nasogastric tube in place, esomeprazole magnesium delayed-release capsules can be opened and the intact granules emptied into a 60 mL catheter tipped syringe and mixed with 50 mL of water. It is important to only use a catheter tipped syringe when administering esomeprazole magnesium through a nasogastric tube. Replace the plunger and shake the syringe vigorously for 15 seconds. Hold the syringe with the tip up and check for granules remaining in the tip. Attach the syringe to a nasogastric tube and deliver the contents of the syringe through the nasogastric tube into the stomach. After administering the granules, the nasogastric tube should be flushed with additional water. Do not administer the granules if they have dissolved or disintegrated.

The mixture must be used immediately after preparation.

### **3 DOSAGE FORMS AND STRENGTHS**

Esomeprazole magnesium delayed-release capsules, 20 mg, are available as off-white to pale yellow granule-filled, light turquoise blue, opaque, hard-gelatin capsules, spin-printed " " and "6450" on the cap and "20 mg" on the body in gold ink containing 20 mg esomeprazole packaged in bottles of 30, 90, and 1000 capsules.

Esomeprazole magnesium delayed-release capsules, 40 mg, are available as off-white to pale yellow granule-filled, light turquoise blue, opaque, hard-gelatin capsules, spin-printed " " and "6451" on the cap and "40 mg" on the body in gold ink containing 40 mg esomeprazole packaged in bottles of 30, 90, and 1000 capsules.

## **4 CONTRAINDICATIONS**

Esomeprazole magnesium is contraindicated in patients with known hypersensitivity to substituted benzimidazoles or to any component of the formulation. Hypersensitivity reactions may include anaphylaxis, anaphylactic shock, angioedema, bronchospasm, acute interstitial nephritis, and urticaria []. For information about contraindications of antibacterial agents (clarithromycin and amoxicillin) indicated in combination with esomeprazole magnesium, refer to the CONTRAINDICATIONS section of their package inserts. *see Adverse Reactions ()* 6

### **5 WARNINGS AND PRECAUTIONS**

#### 5.1 Concurrent Gastric Malignancy

Symptomatic response to therapy with esomeprazole magnesium does not preclude the presence of gastric malignancy.

## 5.2 Atrophic Gastritis

Atrophic gastritis has been noted occasionally in gastric corpus biopsies from patients treated long-term with omeprazole, of which esomeprazole is an enantiomer.

## 5.3 Acute Interstitial Nephritis

Acute interstitial nephritis has been observed in patients taking PPIs including esomeprazole magnesium. Acute interstitial nephritis may occur at any point during PPI therapy and is generally attributed to an idiopathic hypersensitivity reaction. Discontinue esomeprazole magnesium if acute interstitial nephritis develops []. *see Contraindications ()* 4

## 5.4 Cyanocobalamin (vitamin B-12) Deficiency

Daily treatment with any acid-suppressing medications over a long period of time (e.g., longer than 3 years) may lead to malabsorption of cyanocobalamin (vitamin B-12) caused by hypo-or achlorhydria. Rare reports of cyanocobalamin deficiency occurring with acid-suppressing therapy have been reported in the literature. This diagnosis should be considered if clinical symptoms consistent with cyanocobalamin deficiency are observed.

## 5.5 Associated Diarrhea Clostridium difficile

Published observational studies suggest that PPI therapy like esomeprazole magnesium may be associated with an increased risk of C associated diarrhea, especially in hospitalized patients. This diagnosis should be considered for diarrhea that does not improve []. *lostridium difficilesee Adverse Reactions ()* 6.2

Patients should use the lowest dose and shortest duration of PPI therapy appropriate to the condition being treated.

associated diarrhea (CDAD) has been reported with use of nearly all antibacterial agents. For more information specific to antibacterial agents (clarithromycin and amoxicillin) indicated for use in combination with esomeprazole magnesium, refer to WARNINGS and PRECAUTIONS sections of those package inserts. *Clostridium difficile* 

## 5.6 Interaction With Clopidogrel

Avoid concomitant use of esomeprazole magnesium with clopidogrel. Clopidogrel is a prodrug. Inhibition of platelet aggregation by clopidogrel is entirely due to an active metabolite. The metabolism of clopidogrel to its active metabolite can be impaired by use with concomitant medications, such as esomeprazole, that inhibit CYP2C19 activity. Concomitant use of clopidogrel with 40 mg esomeprazole reduces the pharmacological activity of clopidogrel. When using esomeprazole magnesium consider alternative anti-platelet therapy []. *see Drug Interactions () and Pharmacokinetics ()* 7.312.3

## 5.7 Bone Fracture

Several published observational studies suggest that proton pump inhibitor (PPI) therapy may be associated with an increased risk for osteoporosis-related fractures of the hip, wrist, or spine. The risk of fracture was increased in patients who received high-dose, defined as multiple daily doses, and long-term PPI therapy (a year or longer). Patients should use the lowest dose and shortest duration of PPI therapy appropriate to the condition being treated. Patients at risk for osteoporosis-related fractures should be managed according to established treatment guidelines []. *see Dosage and Administration () and Adverse Reactions ()* 26.2

### 5.8 Hypomagnesemia

Hypomagnesemia, symptomatic and asymptomatic, has been reported rarely in patients treated with PPIs for at least three months, in most cases after a year of therapy. Serious adverse events include tetany, arrhythmias, and seizures. In most patients, treatment of hypomagnesemia required magnesium replacement and discontinuation of the PPI.

For patients expected to be on prolonged treatment or who take PPIs with medications such as digoxin or drugs that may cause hypomagnesemia (e.g., diuretics), healthcare professionals may consider monitoring magnesium levels prior to initiation of PPI treatment and periodically []. *see Adverse Reactions ()* 6.2

## 5.9 Concomitant Use of Esomeprazole Magnesium With St. John's Wort or Rifampin

Drugs which induce CYP2C19 or CYP3A4 (such as St. John's Wort or rifampin) can substantially decrease esomeprazole concentrations []. Avoid concomitant use of esomeprazole magnesium with St. John's Wort or rifampin. *see Drug Interactions ()* 7.3

## 5.10 Interactions With Diagnostic Investigations for Neuroendocrine Tumors

Serum chromogranin A (CgA) levels increase secondary to drug-induced decreases in gastric acidity. The increased CgA level may cause false positive results in diagnostic investigations for neuroendocrine tumors. Healthcare providers should temporarily stop esomeprazole treatment at least 14 days before assessing CgA levels and consider repeating the test if initial CgA levels are high. If serial tests are performed (e.g., for monitoring), the same commercial laboratory should be used for testing, as reference ranges between tests may vary. []. *see Clinical Pharmacology ()* 12.2

## 5.11 Concomitant Use of Esomeprazole Magnesium With Methotrexate

Literature suggests that concomitant use of PPIs with methotrexate (primarily at high dose; see methotrexate prescribing information) may elevate and prolong serum levels of methotrexate and/or its metabolite, possibly leading to methotrexate toxicities. In high-dose methotrexate administration a temporary withdrawal of the PPI may be considered in some patients []. *see Drug Interactions ()* 7.7

## **6 ADVERSE REACTIONS**

## 6.1 Clinical Trials Experience

Because clinical trials are conducted under widely varying conditions, adverse reaction rates observed in the clinical trials of a drug cannot be directly compared to rates in the clinical trials of another drug and may not reflect the rates observed in practice.

## Adults

The safety of esomeprazole magnesium was evaluated in over 15,000 patients (aged 18 to 84 years) in clinical trials worldwide including over 8,500 patients in the United States and over 6,500 patients in Europe and Canada. Over 2,900 patients were treated in long-term studies for up to 6 to 12 months. In general, esomeprazole magnesium was well tolerated in both short and long-term clinical trials.

The safety in the treatment of healing of erosive esophagitis was assessed in four randomized comparative clinical trials, which included 1,240 patients on esomeprazole magnesium 20 mg, 2,434 patients on esomeprazole magnesium 40 mg, and 3,008 patients on omeprazole 20 mg daily. The most frequently occurring adverse reactions ( $\geq$  1%) in all three groups were headache (5.5, 5, and 3.8, respectively) and diarrhea (no difference among the three groups). Nausea, flatulence, abdominal pain, constipation, and dry mouth occurred at similar rates among patients taking esomeprazole magnesium or omeprazole.

Additional adverse reactions that were reported as possibly or probably related to esomeprazole magnesium with an incidence < 1% are listed below by body system:

abdomen enlarged, allergic reaction, asthenia, back pain, chest pain, substernal chest pain, facial edema, peripheral edema, hot flushes, fatigue, fever, flu-like disorder, generalized edema, leg edema, malaise, pain, rigors. *Body as a Whole:* 

flushing, hypertension, tachycardia. *Cardiovascular:* 

goiter. Endocrine:

bowel irregularity, constipation aggravated, dyspepsia, dysphagia, dysplasia GI, epigastric pain, eructation, esophageal disorder, frequent stools, gastroenteritis, GI hemorrhage, GI symptoms not otherwise specified, hiccup, melena, mouth disorder, pharynx disorder, rectal disorder, serum gastrin increased, tongue disorder, tongue edema, ulcerative stomatitis, vomiting. *Gastrointestinal*:

earache, tinnitus. Hearing:

anemia, anemia hypochromic, cervical lymphadenopathy, epistaxis, leukocytosis, leukopenia, thrombocytopenia. *Hematologic*:

bilirubinemia, hepatic function abnormal, SGOT increased, SGPT increased. Hepatic:

glycosuria, hyperuricemia, hyponatremia, increased alkaline phosphatase, thirst, vitamin B12 deficiency, weight increase, weight decrease. *Metabolic/Nutritional:* 

arthralgia, arthritis aggravated, arthropathy, cramps, fibromyalgia syndrome, hernia, polymyalgia rheumatica. *Musculoskeletal:* 

anorexia, apathy, appetite increased, confusion, depression aggravated, dizziness, hypertonia, nervousness, hypoesthesia, impotence, insomnia, migraine, migraine aggravated, paresthesia, sleep disorder, somnolence, tremor, vertigo, visual field defect. *Nervous System/Psychiatric:* 

dysmenorrhea, menstrual disorder, vaginitis. Reproductive:

asthma aggravated, coughing, dyspnea, larynx edema, pharyngitis, rhinitis, sinusitis. *Respiratory:* 

acne, angioedema, dermatitis, pruritus, pruritus ani, rash, rash erythematous, rash maculopapular, skin inflammation, sweating increased, urticaria. *Skin and Appendages:* 

otitis media, parosmia, taste loss, taste perversion. Special Senses:

abnormal urine, albuminuria, cystitis, dysuria, fungal infection, hematuria, micturition frequency, moniliasis, genital moniliasis, polyuria. *Urogenital:* 

conjunctivitis, vision abnormal. Visual:

The following potentially clinically significant laboratory changes in clinical trials, irrespective of relationship to esomeprazole magnesium, were reported in  $\leq$  1% of patients: increased creatinine, uric acid, total bilirubin, alkaline phosphatase, ALT, AST, hemoglobin, white blood cell count, platelets, serum gastrin, potassium, sodium, thyroxine and thyroid stimulating hormone [see ]. Decreases were seen in hemoglobin, white blood cell count, platelets, potassium, sodium, and thyroxine. *Clinical Pharmacology ()* 12

Endoscopic findings that were reported as adverse reactions include: duodenitis, esophagitis, esophageal stricture, esophageal ulceration, esophageal varices, gastric ulcer, gastritis, hernia, benign polyps or nodules, Barrett's esophagus, and mucosal discoloration.

The incidence of treatment-related adverse reactions during 6 month maintenance treatment was similar to placebo. There were no differences in types of related adverse reactions seen during maintenance treatment up to 12 months compared to short-term treatment.

Two placebo-controlled studies were conducted in 710 patients for the treatment of symptomatic gastroesophageal reflux disease. The most common adverse reactions that were reported as possibly or probably related to esomeprazole magnesium were diarrhea (4.3%), headache (3.8%), and abdominal pain (3.8%).

## Pediatrics

The safety of esomeprazole magnesium was evaluated in 316 pediatric and adolescent patients aged 1 to 17 years in four clinical trials for the treatment of symptomatic GERD []. In 109 pediatric patients aged 1 to 11 years, the most frequently reported (at least 1%) treatment-related adverse reactions in these patients were diarrhea (2.8%), headache (1.9%) and somnolence (1.9%). In 149 pediatric patients aged 12 to 17 years the most frequently reported (at least 2%) treatment-related adverse reactions in these patients were headache (8.1%), abdominal pain (2.7%), diarrhea (2%), and nausea (2%). *see Clinical Studies ()* 14.2

No new safety concerns were identified in pediatric patients.

### Combination Treatment With Amoxicillin and Clarithromycin

In clinical trials using combination therapy with esomeprazole magnesium plus amoxicillin and clarithromycin, no additional adverse reactions specific to these drug combinations were observed. Adverse reactions that occurred were limited to those observed when using esomeprazole magnesium, amoxicillin, or clarithromycin alone.

The most frequently reported drug-related adverse reactions for patients who received triple therapy for 10 days were diarrhea (9.2%), taste perversion (6.6%), and abdominal pain (3.7%). No treatment-emergent adverse reactions were observed at higher rates with triple therapy than were observed with esomeprazole magnesium alone.

For more information on adverse reactions with amoxicillin or clarithromycin, refer to their package inserts, Adverse Reactions sections.

In clinical trials using combination therapy with esomeprazole magnesium plus amoxicillin and clarithromycin, no additional increased laboratory abnormalities particular to these drug combinations were observed.

For more information on laboratory changes with amoxicillin or clarithromycin, refer to their package inserts, Adverse Reactions section.

### 6.2 Postmarketing Experience

The following adverse reactions have been identified during post-approval use of esomeprazole magnesium. Because these reactions are reported voluntarily from a population of uncertain size, it is not always possible to reliably estimate their frequency or establish a causal relationship to drug exposure. These reports are listed below by body system:

agranulocytosis, pancytopenia. *Blood And Lymphatic:* 

blurred vision. Eye:

pancreatitis, stomatitis, microscopic colitis. *Gastrointestinal*:

hepatic failure, hepatitis with or without jaundice. *Hepatobiliary:* 

anaphylactic reaction/shock. Immune System:

GI candidiasis, associated diarrhea. Infections and Infestations: Clostridium difficile

hypomagnesemia, with or without hypocalcemia and/or hypokalemia. *Metabolism and Nutritional Disorders:* 

muscular weakness, myalgia, bone fracture. Musculoskeletal and Connective Tissue:

hepatic encephalopathy, taste disturbance. Nervous System:

aggression, agitation, depression, hallucination. *Psychiatric:* 

interstitial nephritis. Renal and Urinary:

gynecomastia. *Reproductive System and Breast:* 

#### bronchospasm. Respiratory, Thoracic, and Mediastinal:

alopecia, erythema multiforme, hyperhidrosis, photosensitivity, Stevens-Johnson syndrome, toxic epidermal necrolysis (some fatal). *Skin and Subcutaneous Tissue:* 

### **7 DRUG INTERACTIONS**

#### 7.1 Interference With Antiretroviral Therapy

Concomitant use of atazanavir and nelfinavir with proton pump inhibitors is not recommended. Coadministration of atazanavir with proton pump inhibitors is expected to substantially decrease atazanavir plasma concentrations and may result in a loss of therapeutic effect and the development of drug resistance. Coadministration of saquinavir with proton pump inhibitors is expected to increase saquinavir concentrations, which may increase toxicity and require dose reduction.

Omeprazole, of which esomeprazole is an enantiomer, has been reported to interact with some antiretroviral drugs. The clinical importance and the mechanisms behind these interactions are not always known. Increased gastric pH during omeprazole treatment may change the absorption of the antiretroviral drug. Other possible interaction mechanisms are via CYP2C19.

#### Reduced concentrations of atazanavir and nelfinavir

For some antiretroviral drugs, such as atazanavir and nelfinavir, decreased serum levels have been reported when given together with omeprazole. Following multiple doses of nelfinavir (1250 mg, twice daily) and omeprazole (40 mg daily), AUC was decreased by 36% and 92%, C by 37% and 89% and C by 39% and 75% respectively for nelfinavir and M8. Following multiple doses of atazanavir (400 mg, daily) and omeprazole (40 mg, daily, 2 hr before atazanavir), AUC was decreased by 94%, C by 96%, and C by 95%. Concomitant administration with omeprazole and drugs such as atazanavir and nelfinavir is therefore not recommended. maxminmaxmin

#### Increased concentrations of saquinavir

For other antiretroviral drugs, such as saquinavir, elevated serum levels have been reported, with an increase in AUC by 82%, in C by 75%, and in C by 106%, following multiple dosing of saquinavir/ritonavir (1000/100 mg) twice daily for 15 days with omeprazole 40 mg daily coadministered days 11 to 15. Therefore, clinical and laboratory monitoring for saquinavir toxicity is recommended during concurrent use with esomeprazole magnesium. Dose reduction of saquinavir should be considered from the safety perspective for individual patients. maxmin

There are also some antiretroviral drugs of which unchanged serum levels have been reported when given with omeprazole.

### 7.2 Drugs for Which Gastric pH Can Affect Bioavailability

Due to its effects on gastric acid secretion, esomeprazole can reduce the absorption of drugs where gastric pH is an important determinant of their bioavailability. Like with other drugs that decrease the intragastric acidity, the absorption of drugs such as ketoconazole, atazanavir, iron salts, erlotinib, and mycophenolate mofetil (MMF) can decrease, while the absorption of drugs such as digoxin can increase during treatment with esomeprazole. Esomeprazole is an enantiomer of omeprazole. Concomitant treatment with omeprazole (20 mg daily) and digoxin in healthy subjects increased the bioavailability of digoxin by 10% (30% in two subjects). Coadministration of digoxin with esomeprazole magnesium is expected to increase the systemic exposure of digoxin. Therefore, patients may need to be monitored when digoxin is taken concomitantly with esomeprazole magnesium.

Coadministration of omeprazole in healthy subjects and in transplant patients receiving MMF has been reported to reduce the exposure to the active metabolite, mycophenolic acid (MPA), possibly due to a decrease in MMF solubility at an increased gastric pH. The clinical relevance of reduced MPA exposure on organ rejection has not been established in transplant patients receiving esomeprazole

magnesium and MMF. Use esomeprazole magnesium with caution in transplant patients receiving MMF []. *see Clinical Pharmacology ()* 12.3

## 7.3 Effects on Hepatic Metabolism/Cytochrome P-450 Pathways

Esomeprazole is extensively metabolized in the liver by CYP2C19 and CYP3A4. and studies have shown that esomeprazole is not likely to inhibit CYPs 1A2, 2A6, 2C9, 2D6, 2E1, and 3A4. No clinically relevant interactions with drugs metabolized by these CYP enzymes would be expected. Drug interaction studies have shown that esomeprazole does not have any clinically significant interactions with phenytoin, warfarin, quinidine, clarithromycin, or amoxicillin. *In vitroin vivo* 

However, postmarketing reports of changes in prothrombin measures have been received among patients on concomitant warfarin and esomeprazole therapy. Increases in INR and prothrombin time may lead to abnormal bleeding and even death. Patients treated with proton pump inhibitors and warfarin concomitantly may need to be monitored for increases in INR and prothrombin time.

Esomeprazole may potentially interfere with CYP2C19, the major esomeprazole metabolizing enzyme. Coadministration of esomeprazole 30 mg and diazepam, a CYP2C19 substrate, resulted in a 45% decrease in clearance of diazepam.

## Clopidogrel

Clopidogrel is metabolized to its active metabolite in part by CYP2C19. Concomitant use of esomeprazole 40 mg results in reduced plasma concentrations of the active metabolite of clopidogrel and a reduction in platelet inhibition. Avoid concomitant administration of esomeprazole magnesium with clopidogrel. When using esomeprazole magnesium, consider use of alternative anti-platelet therapy []. *see Pharmacokinetics ()* 12.3

Omeprazole acts as an inhibitor of CYP2C19. Omeprazole, given in doses of 40 mg daily for one week to 20 healthy subjects in cross-over study, increased C and AUC of cilostazol by 18% and 26% respectively. C and AUC of one of its active metabolites, 3,4-dihydro-cilostazol, which has 4 to 7 times the activity of cilostazol, were increased by 29% and 69% respectively. Coadministration of cilostazol with esomeprazole is expected to increase concentrations of cilostazol and its above mentioned active metabolite. Therefore a dose reduction of cilostazol from 100 mg twice daily to 50 mg twice daily should be considered. maxmax

Concomitant administration of esomeprazole and a combined inhibitor of CYP2C19 and CYP3A4, such as voriconazole, may result in more than doubling of the esomeprazole exposure. Dose adjustment of esomeprazole is not normally required. However, in patients with Zollinger-Ellison's Syndrome, who may require higher doses up to 240 mg/day, dose adjustment may be considered.

Drugs known to induce CYP2C19 or CYP3A4 or both (such as rifampin) may lead to decreased esomeprazole serum levels. Omeprazole, of which esomeprazole is an enantiomer, has been reported to interact with St. John's Wort an inducer of CYP3A4. In a cross-over study in 12 healthy male subjects, St. John's Wort (300 mg three times daily for 14 days) significantly decreased the systemic exposure of omeprazole in CYP2C19 poor metabolizers (C and AUC decreased by 37.5% and 37.9%, respectively) and extensive metabolizers (C and AUC decreased by 49.6% and 43.9%, respectively). Avoid concomitant use of St. John's Wort or rifampin with esomeprazole magnesium. maxmax

## 7.4 Interactions With Investigations of Neuroendocrine Tumors

Drug-induced decrease in gastric acidity results in enterochromaffin-like cell hyperplasia and increased Chromogranin A levels which may interfere with investigations for neuroendocrine tumors []. *see Warnings and Precautions (5.10) and Clinical Pharmacology ()* 12.2

## 7.5 Tacrolimus

Concomitant administration of esomeprazole and tacrolimus may increase the serum levels of tacrolimus.

### 7.6 Combination Therapy With Clarithromycin

Coadministration of esomeprazole, clarithromycin, and amoxicillin has resulted in increases in the plasma levels of esomeprazole and 14-hydroxyclarithromycin []. *see Clinical Pharmacology ()* 12.4

Concomitant administration of clarithromycin with other drugs can lead to serious adverse reactions due to drug interactions []. Because of these drug interactions, clarithromycin is contraindicated for coadministration with certain drugs []. *see Warnings and Precautions in prescribing information for clarithromycinsee Contraindications in prescribing information for clarithromycin* 

#### 7.7 Methotrexate

Case reports, published population pharmacokinetic studies, and retrospective analyses suggest that concomitant administration of PPIs and methotrexate (primarily at high dose; see methotrexate prescribing information) may elevate and prolong serum levels of methotrexate and/or its metabolite hydroxymethotrexate. However, no formal drug interaction studies of methotrexate with PPIs have been conducted []. *see Warnings and Precautions (5.11)* 

### **8 USE IN SPECIFIC POPULATIONS**

#### 8.1 Pregnancy

#### **Teratogenic Effects**

Pregnancy Category C

#### Risk Summary

There are no adequate and well-controlled studies with esomeprazole magnesium in pregnant women. Esomeprazole is the S-isomer of omeprazole. Available epidemiologic data fail to demonstrate an increased risk of major congenital malformations or other adverse pregnancy outcomes with first trimester omeprazole use.

Teratogenicity was not observed in animal reproduction studies with administration of oral esomeprazole magnesium in rats and rabbits with doses about 68 times and 42 times, respectively, an oral human dose of 40 mg (based on a body surface area basis for a 60 kg person). However, changes in bone morphology were observed in offspring of rats dosed through most of pregnancy and lactation at doses equal to or greater than approximately 34 times an oral human dose of 40 mg. Because of the observed effect at high doses of esomeprazole magnesium on developing bone in rat studies, esomeprazole magnesium should be used during pregnancy only if the potential benefit justifies the potential risk to the fetus. *(see Animal Data)* 

#### Human Data

Esomeprazole is the S-isomer of omeprazole. Four epidemiological studies compared the frequency of congenital abnormalities among infants born to women who used omeprazole during pregnancy with the frequency of abnormalities among infants of women exposed to H -receptor antagonists or other controls. <sub>2</sub>

A population based retrospective cohort epidemiological study from the Swedish Medical Birth Registry, covering approximately 99% of pregnancies, from 1995 to 99, reported on 955 infants (824 exposed during the first trimester with 39 of these exposed beyond first trimester, and 131 exposed after the first trimester) whose mothers used omeprazole during pregnancy. The number of infants exposed to omeprazole that had any malformation, low birth weight, low Apgar score, or hospitalization was similar to the number observed in this population. The number of infants born with ventricular septal defects and the number of stillborn infants was slightly higher in the omeprazole-exposed infants than the expected number in this population. *in utero* 

A population-based retrospective cohort study covering all live births in Denmark from 1996 to 2009,

reported on 1,800 live births whose mothers used omeprazole during the first trimester of pregnancy and 837,317 live births whose mothers did not use any proton pump inhibitor. The overall rate of birth defects in infants born to mothers with first trimester exposure to omeprazole was 2.9% and 2.6% in infants born to mothers not exposed to any proton pump inhibitor during the first trimester.

A retrospective cohort study reported on 689 pregnant women exposed to either H -blockers or omeprazole in the first trimester (134 exposed to omeprazole) and 1,572 pregnant women unexposed to either during the first trimester. The overall malformation rate in offspring born to mothers with first trimester exposure to omeprazole, an H -blocker, or were unexposed was 3.6%, 5.5%, and 4.1% respectively. 22

A small prospective observational cohort study followed 113 women exposed to omeprazole during pregnancy (89% first trimester exposures). The reported rate of major congenital malformations was 4% in the omeprazole group, 2% in controls exposed to non-teratogens, and 2.8% in disease paired controls. Rates of spontaneous and elective abortions, preterm deliveries, gestational age at delivery, and mean birth weight were similar among the groups.

Several studies have reported no apparent adverse short-term effects on the infant when single dose oral or intravenous omeprazole was administered to over 200 pregnant women as premedication for cesarean section under general anesthesia.

#### Animal Data

Reproduction studies have been performed with esomeprazole magnesium in rats at oral doses up to 280 mg/kg/day (about 68 times an oral human dose of 40 mg on a body surface area basis) and in rabbits at oral doses up to 86 mg/kg/day (about 41 times an oral human dose of 40 mg on a body surface area basis) and have revealed no evidence of impaired fertility or harm to the fetus due to esomeprazole magnesium.

A pre- and postnatal developmental toxicity study in rats with additional endpoints to evaluate bone development was performed with esomeprazole magnesium at oral doses of 14 to 280 mg/kg/day (about 3.4 to 68 times an oral human dose of 40 mg on a body surface area basis). Neonatal/early postnatal (birth to weaning) survival was decreased at doses equal to or greater than 138 mg/kg/day (about 34 times an oral human dose of 40 mg on a body surface area basis). Body weight and body weight gain were reduced and neurobehavioral or general developmental delays in the immediate post-weaning timeframe were evident at doses equal to or greater than 69 mg/kg/day (about 17 times an oral human dose of 40 mg on a body surface area basis). In addition, decreased femur length, width and thickness of cortical bone, decreased thickness of the tibial growth plate and minimal to mild bone marrow hypocellularity were noted at doses equal to or greater than 14 mg/kg/day (about 3.4 times an oral human dose of 40 mg on a body surface area basis). Physeal dysplasia in the femur was observed in offspring of rats treated with oral doses of esomeprazole magnesium at doses equal to or greater than 138 mg/kg/day (about 3.4 times an oral human dose of 40 mg on a body surface area basis).

Effects on maternal bone were observed in pregnant and lactating rats in a pre- and postnatal toxicity study when esomeprazole magnesium was administered at oral doses of 14 to 280 mg/kg/day (about 3.4 to 68 times an oral human dose of 40 mg on a body surface area basis). When rats were dosed from gestational day 7 through weaning on postnatal day 21, a statistically significant decrease in maternal femur weight of up to 14% (as compared to placebo treatment) was observed at doses equal to or greater than 138 mg/kg/day (about 34 times an oral human dose of 40 mg on a body surface area basis).

A pre- and postnatal development study in rats with esomeprazole strontium (using equimolar doses compared to esomeprazole magnesium study) produced similar results in dams and pups as described above.

### 8.3 Nursing Mothers

Esomeprazole is likely present in human milk. Esomeprazole is the S-isomer of omeprazole and limited data indicate that maternal doses of omeprazole 20 mg daily produce low levels in human milk. Caution

should be exercised when esomeprazole magnesium is administered to a nursing woman.

## 8.4 Pediatric Use

The safety and effectiveness of esomeprazole magnesium have been established in pediatric patients 1 to 17 years of age for short-term treatment (up to eight weeks) of GERD.

## 1 to 17 years of age

Use of esomeprazole magnesium in pediatric and adolescent patients 1 to 17 years of age for short-term treatment (up to eight weeks) of GERD is supported by extrapolation of results from adequate and well-controlled studies for adults and safety and pharmacokinetic studies performed in pediatric and adolescent patients []. The safety and effectiveness of esomeprazole magnesium for other pediatric uses have not been established. *see Dosage and Administration (), Adverse Reactions (), Clinical Pharmacology (), and Clinical Studies, ()* 26.112.314.3

### Juvenile Animal Data

In a juvenile rat toxicity study, esomeprazole was administered with both magnesium and strontium salts at oral doses about 34 to 68 times a daily human dose of 40 mg based on body surface area. Increases in death were seen at the high dose, and at all doses of esomeprazole, there were decreases in body weight, body weight gain, femur weight and femur length, and decreases in overall growth [see Nonclinical Toxicology ()]. 13.2

## 8.5 Geriatric Use

Of the total number of patients who received esomeprazole magnesium in clinical trials, 1459 were 65 to 74 years of age and 354 patients were  $\geq$  75 years of age.

No overall differences in safety and efficacy were observed between the elderly and younger individuals, and other reported clinical experience has not identified differences in responses between the elderly and younger patients, but greater sensitivity of some older individuals cannot be ruled out.

## **10 OVERDOSAGE**

A single oral dose of esomeprazole at 510 mg/kg (about 124 times the human dose on a body surface area basis), was lethal to rats. The major signs of acute toxicity were reduced motor activity, changes in respiratory frequency, tremor, ataxia, and intermittent clonic convulsions.

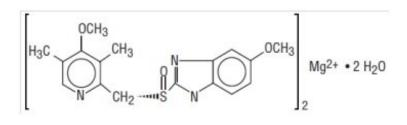
The symptoms described in connection with deliberate esomeprazole magnesium overdose (limited experience of doses in excess of 240 mg/day) are transient. Single doses of 80 mg of esomeprazole were uneventful. Reports of overdosage with omeprazole in humans may also be relevant. Doses ranged up to 2,400 mg (120 times the usual recommended clinical dose). Manifestations were variable, but included confusion, drowsiness, blurred vision, tachycardia, nausea, diaphoresis, flushing, headache, dry mouth, and other adverse reactions similar to those seen in normal clinical experience (see omeprazole package insert - ). No specific antidote for esomeprazole is known. Since esomeprazole is extensively protein bound, it is not expected to be removed by dialysis. In the event of overdosage, treatment should be symptomatic and supportive. *Adverse Reactions* 

As with the management of any overdose, the possibility of multiple drug ingestion should be considered. For current information on treatment of any drug overdose contact a Poison Control Center at 1–800–222–1222.

## **11 DESCRIPTION**

The active ingredient in the proton pump inhibitor Esomeprazole Magnesium Delayed-Release Capsules USP for oral administration is bis(5-methoxy-2-[(S)-[(4-methoxy-3,5-dimethyl-2-pyridinyl)methyl]sulfinyl]-1 -benzimidazole-1-yl) magnesium dihydrate. Esomeprazole is the S-isomer

of omeprazole, which is a mixture of the S- and R- isomers. (Initial U.S. approval of esomeprazole magnesium: 2001.) It has a molecular weight of 749.2 as a dihydrate and 713.1 on an anhydrous basis. The structural formula is: H



#### (C H N O S) Mg • 2 H O M.W. 749.2 17183322

The magnesium salt is an off-white to pale yellow colored crystalline powder. It contains 2 moles of water of solvation and is slightly soluble in water. The stability of esomeprazole magnesium is a function of pH; it rapidly degrades in acidic media, but it has acceptable stability under alkaline conditions. At pH 6.8 (buffer), the half-life of the magnesium salt is about 19 hours at 25°C and about 8 hours at 37°C.

Each Esomeprazole Magnesium Delayed-Release Capsule USP contains either 20 mg or 40 mg of esomeprazole (present as 21.69 mg or 43.38 mg esomeprazole magnesium dihydrate) in the form of enteric-coated granules. In addition, each delayed-release capsule contains the following inactive ingredients: FD&C blue #1, gelatin, hypromellose, methacrylic acid copolymer dispersion, polysorbate 80, propylene glycol, shellac, sugar spheres, talc, titanium dioxide, triethyl citrate, and yellow iron oxide.

### **12 CLINICAL PHARMACOLOGY**

### 12.1 Mechanism of Action

Esomeprazole is a proton pump inhibitor that suppresses gastric acid secretion by specific inhibition of the H /K -ATPase in the gastric parietal cell. The S- and R-isomers of omeprazole are protonated and converted in the acidic compartment of the parietal cell forming the active inhibitor, the achiral sulphenamide. By acting specifically on the proton pump, esomeprazole blocks the final step in acid production, thus reducing gastric acidity. This effect is dose-related up to a daily dose of 20 to 40 mg and leads to inhibition of gastric acid secretion. <sup>++</sup>

### 12.2 Pharmacodynamics

### Antisecretory Activity

The effect of esomeprazole magnesium on intragastric pH was determined in patients with symptomatic gastroesophageal reflux disease in two separate studies. In the first study of 36 patients, esomeprazole magnesium 40 mg and 20 mg capsules were administered over 5 days. The results are shown in **Table 3**:

	Esomeprazole Magnesium	Esomeprazole Magnesium
Parameter	40 mg	20 mg
% Time Gastric pH > 4	70% *	53%
(Hours) <sup>†</sup>	(16.8 h)	(12.7 h)
Coefficient of variation	26%	37%
Median 24 Hour pH	4.9 *	4.1
Coefficient of variation	16%	27%

## Table 3: Effect on Intragastric pH on Day 5 (N = 36)

Gastric pH was measured over a 24 hour period <sup>†</sup>

p < 0.01 esomeprazole magnesium 40 mg vs. esomeprazole magnesium 20 mg \*

In a second study, the effect on intragastric pH of esomeprazole magnesium 40 mg administered once daily over a five day period was similar to the first study, (% time with pH > 4 was 68% or 16.3 hours).

## Serum Gastrin Effects

The effect of esomeprazole magnesium on serum gastrin concentrations was evaluated in approximately 2,700 patients in clinical trials up to 8 weeks and in over 1,300 patients for up to 6 to 12 months. The mean fasting gastrin level increased in a dose-related manner. This increase reached a plateau within two to three months of therapy and returned to baseline levels within four weeks after discontinuation of therapy.

Increased gastrin causes enterochromaffin-like cell hyperplasia and increased serum Chromogranin A (CgA) levels. The increased CgA levels may cause false positive results in diagnostic investigations for neuroendocrine tumors. Healthcare providers should temporarily stop esomeprazole treatment at least 14 days before assessing CgA levels and consider repeating the test if initial CgA levels are high.

## Enterochromaffin-like (ECL) Cell Effects

In 24 month carcinogenicity studies of omeprazole in rats, a dose-related significant occurrence of gastric ECL cell carcinoid tumors and ECL cell hyperplasia was observed in both male and female animals []. Carcinoid tumors have also been observed in rats subjected to fundectomy or long-term treatment with other proton pump inhibitors or high doses of H -receptor antagonists. *see Nonclinical Toxicology ()* 13.1<sub>2</sub>

Human gastric biopsy specimens have been obtained from more than 3,000 patients (both children and adults) treated with omeprazole in long-term clinical trials. The incidence of ECL cell hyperplasia in these studies increased with time; however, no case of ECL cell carcinoids, dysplasia, or neoplasia has been found in these patients.

In over 1,000 patients treated with esomeprazole magnesium (10, 20 or 40 mg/day) up to 6 to 12 months, the prevalence of ECL cell hyperplasia increased with time and dose. No patient developed ECL cell carcinoids, dysplasia, or neoplasia in the gastric mucosa.

## Endocrine Effects

Esomeprazole magnesium had no effect on thyroid function when given in oral doses of 20 or 40 mg for 4 weeks. Other effects of esomeprazole magnesium on the endocrine system were assessed using omeprazole studies. Omeprazole given in oral doses of 30 or 40 mg for 2 to 4 weeks had no effect on carbohydrate metabolism, circulating levels of parathyroid hormone, cortisol, estradiol, testosterone, prolactin, cholecystokinin, or secretin.

## 12.3 Pharmacokinetics

## Absorption

Esomeprazole magnesium delayed-release capsules and esomeprazole magnesium for delayed-release oral suspension contain a bioequivalent enteric-coated granule formulation of esomeprazole magnesium. Bioequivalency is based on a single dose (40 mg) study in 94 healthy male and female volunteers under fasting condition. After oral administration peak plasma levels (C) occur at approximately 1.5 hours (T). The C increases proportionally when the dose is increased, and there is a three-fold increase in the area under the plasma concentration-time curve (AUC) from 20 to 40 mg. At repeated once-daily dosing with 40 mg, the systemic bioavailability is approximately 90% compared to 64% after a single dose of 40 mg. The mean exposure (AUC) to esomeprazole increases from 4.32 micromol\*hr/L on Day 1 to 11.2 micromol\*hr/L on Day 5 after 40 mg once daily dosing. maxmaxmax

The AUC after administration of a single 40 mg dose of esomeprazole magnesium is decreased by 43%

to 53% after food intake compared to fasting conditions. Esomeprazole magnesium should be taken at least one hour before meals.

The pharmacokinetic profile of esomeprazole magnesium was determined in 36 patients with symptomatic gastroesophageal reflux disease following repeated once daily administration of 20 mg and 40 mg capsules of esomeprazole magnesium over a period of five days. The results are shown in : **Table 4** 

Table 4: Pharmacokinetic Parameters of Esomeprazole Magnesium on Day 5 Following Oral
Dosing for 5 Days

Parameter (CV) *	Esomeprazole Magnesium 40 mg	Esomeprazole Magnesium 20 mg
AUC (micromol*h/L)	12.6 (42%)	4.2 (59%)
C (micromol/L) <sub>max</sub>	4.7 (37%)	2.1 (45%)
T (h) <sub>max</sub>	1.6	1.6
<u>t (h) <sub>1/2</sub></u>	1.5	1.2

Values represent the geometric mean, except the T , which is the arithmetic mean; CV = Coefficient of variation  $*_{max}$ 

#### Distribution

Esomeprazole is 97% bound to plasma proteins. Plasma protein binding is constant over the concentration range of 2 to 20 micromol/L. The apparent volume of distribution at steady state in healthy volunteers is approximately 16 L.

#### Metabolism

Esomeprazole is extensively metabolized in the liver by the cytochrome P450 (CYP) enzyme system. The metabolites of esomeprazole lack antisecretory activity. The major part of esomeprazole's metabolism is dependent upon the CYP 2C19 isoenzyme, which forms the hydroxy and desmethyl metabolites. The remaining amount is dependent on CYP 3A4 which forms the sulphone metabolite. CYP 2C19 isoenzyme exhibits polymorphism in the metabolism of esomeprazole, since some 3% of Caucasians and 15 to 20% of Asians lack CYP 2C19 and are termed Poor Metabolizers. At steady state, the ratio of AUC in Poor Metabolizers to AUC in the rest of the population (Extensive Metabolizers) is approximately 2.

Following administration of equimolar doses, the S- and R-isomers are metabolized differently by the liver, resulting in higher plasma levels of the S- than of the R-isomer.

#### Excretion

The plasma elimination half-life of esomeprazole is approximately 1 to 1.5 hours. Less than 1% of parent drug is excreted in the urine. Approximately 80% of an oral dose of esomeprazole is excreted as inactive metabolites in the urine, and the remainder is found as inactive metabolites in the feces.

#### Pharmacokinetics: Combination Therapy With Antimicrobials

Esomeprazole magnesium 40 mg once daily was given in combination with clarithromycin 500 mg twice daily and amoxicillin 1000 mg twice daily for 7 days to 17 healthy male and female subjects. The mean steady state AUC and C of esomeprazole increased by 70% and 18%, respectively during triple combination therapy compared to treatment with esomeprazole alone. The observed increase in esomeprazole exposure during coadministration with clarithromycin and amoxicillin is not expected to produce significant safety concerns. max

The pharmacokinetic parameters for clarithromycin and amoxicillin were similar during triple combination therapy and administration of each drug alone. However, the mean AUC and C for 14-hydroxyclarithromycin increased by 19% and 22%, respectively, during triple combination therapy

compared to treatment with clarithromycin alone. This increase in exposure to 14-hydroxyclarithromycin is not considered to be clinically significant. max

#### **Concomitant Use with Clopidogrel**

Results from a crossover study in healthy subjects have shown a pharmacokinetic interaction between clopidogrel (300 mg loading dose/75 mg daily maintenance dose) and esomeprazole (40 mg p.o. once daily) when coadministered for 30 days. Exposure to the active metabolite of clopidogrel was reduced by 35% to 40% over this time period. Pharmacodynamic parameters were also measured and demonstrated that the change in inhibition of platelet aggregation was related to the change in the exposure to clopidogrel active metabolite. **Concomitant Use** 

#### with Mycophenolate Mofetil

Administration of omeprazole 20 mg twice daily for 4 days and a single 1000 mg dose of MMF approximately one hour after the last dose of omeprazole to 12 healthy subjects in a cross-over study resulted in a 52% reduction in the C and 23% reduction in the AUC of MPA. <sub>max</sub>

#### **Special Populations**

Geriatric

The AUC and C values were slightly higher (25% and 18%, respectively) in the elderly as compared to younger subjects at steady state. Dosage adjustment based on age is not necessary. max

#### 1 to 11 Years of Age

The pharmacokinetics of esomeprazole were studied in pediatric patients with GERD aged 1 to 11 years. Following once daily dosing for 5 days, the total exposure (AUC) for the 10 mg dose in patients aged 6 to 11 years was similar to that seen with the 20 mg dose in adults and adolescents aged 12 to 17 years. The total exposure for the 10 mg dose in patients aged 1 to 5 years was approximately 30% higher than the 10 mg dose in patients aged 6 to 11 years was higher than that observed with the 20 mg dose in 12 to 17 year-olds and adults, but lower than that observed with the 40 mg dose in 12 to 17 year-olds and adults. See **Table 6**.

#### Table 6: Summary of PK Parameters in 1 to 11 Year Olds With GERD Following 5 Days of Once-Daily Oral Esomeprazole Treatment

	1 to 5 Year Olds	6 to 11 Year Olds		
Parameter	10 mg (N = 8)	10 mg (N = 7)	20  mg (N = 6)	
AUC (micromol*h/L) *	4.83	3.7	6.28	
C (micromol/L) max*	2.98	1.77	3.73	
t (h) <sub>max</sub> <sup>†</sup>	1.44	1.79	1.75	
$t(h)_{\frac{1}{2}\lambda z}^{*}$	0.74	0.88	0.73	
Cl/F (L/h) *	5.99	7.84	9.22	

Geometric mean; arithmetic mean \*†

### 12 to 17 Years of Age

The pharmacokinetics of esomeprazole magnesium were studied in 28 adolescent patients with GERD aged 12 to 17 years inclusive, in a single center study. Patients were randomized to receive esomeprazole magnesium 20 mg or 40 mg once daily for 8 days. Mean C and AUC values of esomeprazole were not affected by body weight or age; and more than dose-proportional increases in mean C and AUC values were observed between the two dose groups in the study. Overall, esomeprazole magnesium pharmacokinetics in adolescent patients aged 12 to 17 years were similar to those observed in adult patients with symptomatic GERD. See . maxmax**Table 7** 

### Table 7: Comparison of PK Parameters in 12 to 17 Year Olds With GERD and Adults With

#### Symptomatic GERD Following the Repeated Daily Oral Dose Administration of Esomeprazole $^st$

	12 to 17 Year Olds (N = 28)		Adults (N =	36)
	20 mg	40 mg	20 mg	40 mg
AUC (micromol*h/L)	3.65	13.86	4.2	12.6
C (micromol/L) <sub>max</sub>	1.45	5.13	2.1	4.7
t (h) <sub>max</sub>	2	1.75	1.6	1.6
$t(h) \frac{1}{2\lambda z}$	0.82	1.22	1.2	1.5

Data presented are geometric means for AUC, C and t, and median value for t. max<sup>1</sup>/<sub>2</sub>λzmax

Duration of treatment for 12 to 17 year olds and adults were 8 days and 5 days, respectively. Data were obtained from two independent studies. \*

#### Gender

The AUC and C values were slightly higher (13%) in females than in males at steady state. Dosage adjustment based on gender is not necessary.  $_{max}$ 

### Hepatic Insufficiency

The steady state pharmacokinetics of esomeprazole obtained after administration of 40 mg once daily to 4 patients each with mild (Child Pugh A), moderate (Child Pugh Class B), and severe (Child Pugh Class C) liver insufficiency were compared to those obtained in 36 male and female GERD patients with normal liver function. In patients with mild and moderate hepatic insufficiency, the AUCs were within the range that could be expected in patients with normal liver function. In patients with mormal liver function. In patients with mormal liver function. In patients with severe hepatic insufficiency the AUCs were 2 to 3 times higher than in the patients with normal liver function. No dosage adjustment is recommended for patients with mild to moderate hepatic insufficiency (Child Pugh Class C) a dose of 20 mg once daily should not be exceeded []. *see Dosage and Administration ()* 2

### Renal Insufficiency

The pharmacokinetics of esomeprazole magnesium in patients with renal impairment are not expected to be altered relative to healthy volunteers as less than 1% of esomeprazole is excreted unchanged in urine.

#### Other Pharmacokinetic Observations

Coadministration of oral contraceptives, diazepam, phenytoin, or quinidine did not seem to change the pharmacokinetic profile of esomeprazole.

Studies evaluating concomitant administration of esomeprazole and either naproxen (non-selective NSAID) or rofecoxib (COX-2 selective NSAID) did not identify any clinically relevant changes in the pharmacokinetic profiles of esomeprazole or these NSAIDs.

### 12.4 Microbiology

Esomeprazole magnesium, amoxicillin, and clarithromycin triple therapy has been shown to be active against most strains of and in clinical infections [*Helicobacter pylori (H. pylori) in vitrosee Indications and Usage () and Clinical Studies ()*]. 114

Susceptibility testing of isolates was performed for amoxicillin and clarithromycin using agar dilution methodology, and minimum inhibitory concentrations (MICs) were determined. *Helicobacter pylori:H. pylori* 

Clarithromycin pretreatment resistance rate (MIC  $\geq 1 \text{ mcg/mL}$ ) to was 15% (66/445) at baseline in all treatment groups combined. A total of > 99% (394/395) of patients had isolates that were considered to be susceptible (MIC  $\leq 0.25 \text{ mcg/mL}$ ) to amoxicillin at baseline. One patient had a baseline isolate with an amoxicillin MIC = 0.5 mcg/mL. *Pretreatment Resistance:H. pyloriH. pylori*.

The baseline clarithromycin susceptibility results and the eradication results at the Day 38 visit are shown in *Clarithromycin Susceptibility Test Results and Clinical/Bacteriologic Outcomes:H. pyloriH. pylori***Table 8:** 

Table 8: Clarithromycin Susceptibility Test Results and Clinical/Bacteriological Outcomes for Triple Therapy - (Esomeprazole magnesium 40 mg once daily/amoxicillin 1000 mg twice daily/clarithromycin 500 mg twice daily for 10 days) <sup>a</sup>

Clarithromycin Pretreatment Results	negative (Eradicated) H. pylori	positive <i>H. pylori</i> (Not Eradicated) Post-treatment susceptibility results			Eradicated)
		S b	Ιb	R <sup>b</sup>	No MIC
Susceptible 182 <sup>b</sup>	162	4	0	2	14
Intermediate 1 <sup>b</sup>	1	0	0	0	0
Resistant 29 <sup>b</sup>	13	1	0	13	2

Includes only patients with pretreatment and post-treatment clarithromycin susceptibility test results <sup>a</sup> Susceptible (S) MIC  $\leq$  0.25 mcg/mL, Intermediate (I) MIC = 0.5 mcg/mL, Resistant (R) MIC  $\geq$  1 mcg/mL b

Patients not eradicated of following esomeprazole magnesium /amoxicillin/clarithromycin triple therapy will likely have clarithromycin resistant isolates. Therefore, clarithromycin susceptibility testing should be done, when possible. Patients with clarithromycin resistant should not be re-treated with a clarithromycin-containing regimen. *H. pyloriH. pyloriH. pylori* 

In the esomeprazole magnesium/amoxicillin/clarithromycin clinical trials, 83% (176/212) of the patients in the esomeprazole magnesium/amoxicillin/clarithromycin treatment group who had pretreatment amoxicillin susceptible MICs ( $\leq 0.25 \text{ mcg/mL}$ ) were eradicated of , and 17% (36/212) were not eradicated of . Of the 36 patients who were not eradicated of on triple therapy, 16 had no post-treatment susceptibility test results and 20 had post-treatment isolates with amoxicillin susceptible MICs. Fifteen of the patients who were not eradicated of on triple therapy also had post-treatment isolates with clarithromycin resistant MICs. There were no patients with isolates who developed treatment emergent resistance to amoxicillin. *Amoxicillin Susceptibility Test Results and Clinical/Bacteriological Outcomes:H. pyloriH. pyloriH. pyloriH. pyloriH. pyloriH. pylorii. pylori* 

For susceptibility testing information about see Microbiology section in prescribing information for clarithromycin and amoxicillin. *Susceptibility Test for Helicobacter pylori:Helicobacter pylori,* 

Decreased gastric acidity due to any means, including proton pump inhibitors, increases gastric counts of bacteria normally present in the gastrointestinal tract. Treatment with proton pump inhibitors may lead to slightly increased risk of gastrointestinal infections such as and and possibly in hospitalized patients. *Effects on Gastrointestinal Microbial Ecology:SalmonellaCampylobacterClostridium difficile* 

## 13 NONCLINICAL TOXICOLOGY

## 13.1 Carcinogenesis, Mutagenesis, Impairment of Fertility

The carcinogenic potential of esomeprazole magnesium was assessed using studies of omeprazole, of which esomeprazole is an enantiomer. In two 24 month oral carcinogenicity studies in rats, omeprazole at daily doses of 1.7, 3.4, 13.8, 44, and 140.8 mg/kg/day (about 0.4 to 34 times the human dose of 40 mg/day expressed on a body surface area basis) produced gastric ECL cell carcinoids in a dose-related manner in both male and female rats; the incidence of this effect was markedly higher in female rats, which had higher blood levels of omeprazole. Gastric carcinoids seldom occur in the untreated rat. In addition, ECL cell hyperplasia was present in all treated groups of both sexes. In one of these studies, female rats were treated with 13.8 mg omeprazole/kg/day (about 3.4 times the human dose of 40 mg/day

on a body surface area basis) for 1 year, then followed for an additional year without the drug. No carcinoids were seen in these rats. An increased incidence of treatment-related ECL cell hyperplasia was observed at the end of 1 year (94% treated vs. 10% controls). By the second year the difference between treated and control rats was much smaller (46% vs. 26%) but still showed more hyperplasia in the treated group. Gastric adenocarcinoma was seen in one rat (2%). No similar tumor was seen in male or female rats treated for 2 years. For this strain of rat no similar tumor has been noted historically, but a finding involving only one tumor is difficult to interpret. A 78 week mouse carcinogenicity study of omeprazole did not show increased tumor occurrence, but the study was not conclusive.

Esomeprazole was negative in the Ames mutation test, in the rat bone marrow cell chromosome aberration test, and the mouse micronucleus test. Esomeprazole, however, was positive in the human lymphocyte chromosome aberration test. Omeprazole was positive in the human lymphocyte chromosome aberration test, the mouse bone marrow cell chromosome aberration test, and the mouse micronucleus test. *in vivoin vitroin vitroin vivoin vivo* 

The potential effects of esomeprazole on fertility and reproductive performance were assessed using omeprazole studies. Omeprazole at oral doses up to 138 mg/kg/day in rats (about 34 times the human dose of 40 mg/day on a body surface area basis) was found to have no effect on reproductive performance of parental animals.

### 13.2 Animal Toxicology and/or Pharmacology

#### **Reproduction Studies**

Reproduction studies have been performed in rats at oral doses up to 280 mg/kg/day (about 68 times an oral human dose of 40 mg on a body surface area basis) and in rabbits at oral doses up to 86 mg/kg/day (about 42 times an oral human dose of 40 mg on a body surface area basis) and have revealed no evidence of impaired fertility or harm to the fetus due to esomeprazole [ *see Pregnancy, Animal Data ( 8.1)*].

### Juvenile Animal Study

A 28 day toxicity study with a 14 day recovery phase was conducted in juvenile rats with esomeprazole magnesium at doses of 70 to 280 mg/kg/day (about 17 to 68 times a daily oral human dose of 40 mg on a body surface area basis). An increase in the number of deaths at the high dose of 280 mg/kg/day was observed when juvenile rats were administered esomeprazole magnesium from postnatal day 7 through postnatal day 35. In addition, doses equal to or greater than 140 mg/kg/day (about 34 times a daily oral human dose of 40 mg on a body surface area basis), produced treatment-related decreases in body weight (approximately 14%) and body weight gain, decreases in femur weight and femur length, and affected overall growth. Comparable findings described above have also been observed in this study with another esomeprazole salt, esomeprazole strontium, at equimolar doses of esomeprazole.

### **14 CLINICAL STUDIES**

### 14.1 Healing of Erosive Esophagitis

The healing rates of esomeprazole magnesium 40 mg, esomeprazole magnesium 20 mg, and omeprazole 20 mg (the approved dose for this indication) were evaluated in patients with endoscopically diagnosed erosive esophagitis in four multicenter, double-blind, randomized studies. The healing rates at Weeks 4 and 8 were evaluated and are shown in **Table 9**:

### Table 9: Erosive Esophagitis Healing Rate (Life-Table Analysis)

Study	No. of Patients	Treatment Groups	Week 4	Week 8	Significance Level *
1	588	Esomeprazole magnesium 20 mg	68.7%	90.6%	N.S.
	588	Omeprazole 20 mg	69.5%	88.3%	

2		Esomeprazole magnesium 40 mg		94.1%	p < 0.001
	656	Esomeprazole magnesium 20 mg	70.5%	89.9%	p < 0.05
	650	Omeprazole 20 mg	64.7%	86.9%	
3	576	Esomeprazole magnesium 40 mg	71.5%	92.2%	N.S.
	572	Omeprazole 20 mg	68.6%	89.8%	
4	1216	Esomeprazole magnesium 40 mg	81.7%	93.7%	p < 0.001
	1209	Omeprazole 20 mg	68.7%	84.2%	

log-rank test vs. omeprazole 20 mg \*

N.S. = not significant (p > 0.05).

In these same studies of patients with erosive esophagitis, sustained heartburn resolution and time to sustained heartburn resolution were evaluated and are shown in **Table 10**:

## Table 10: Sustained Resolution<sup>‡</sup> of Heartburn (Erosive Esophagitis Patients)

				ulative Percent with tained Resolution <sup>#</sup>	
Study	No. of Patients	Treatment Groups	Day 14	Day 28	Significance Level
1	573	Esomeprazole magnesium 20 mg	64.3%	72.7%	N.S.
	555	Omeprazole 20 mg	64.1%	70.9%	
2	621	Esomeprazole magnesium 40 mg	64.8%	74.2%	p < 0.001
	620	Esomeprazole magnesium 20 mg	62.9%	70.1%	N.S.
	626	Omeprazole 20 mg	56.5%	66.6%	
3	568	Esomeprazole magnesium 40 mg	65.4%	73.9%	N.S.
	551	Omeprazole 20 mg	65.5%	73.1%	
4	1187	Esomeprazole magnesium 40 mg	67.6%	75.1%	p < 0.001
	1188	Omeprazole 20 mg	62.5%	70.8%	

Defined as 7 consecutive days with no heartburn reported in daily patient diary.<sup>‡</sup>

Defined as the cumulative proportion of patients who have reached the start of sustained resolution <sup>#</sup>

log-rank test vs. omeprazole 20 mg  $^{*}$ 

N.S. = not significant (p > 0.05)

In these four studies, the range of median days to the start of sustained resolution (defined as 7 consecutive days with no heartburn) was 5 days for esomeprazole magnesium 40 mg, 7 to 8 days for esomeprazole magnesium 20 mg and 7 to 9 days for omeprazole 20 mg.

There are no comparisons of 40 mg of esomeprazole magnesium with 40 mg of omeprazole in clinical trials assessing either healing or symptomatic relief of erosive esophagitis.

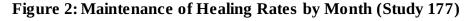
Long-Term Maintenance of Healing of Erosive Esophagitis

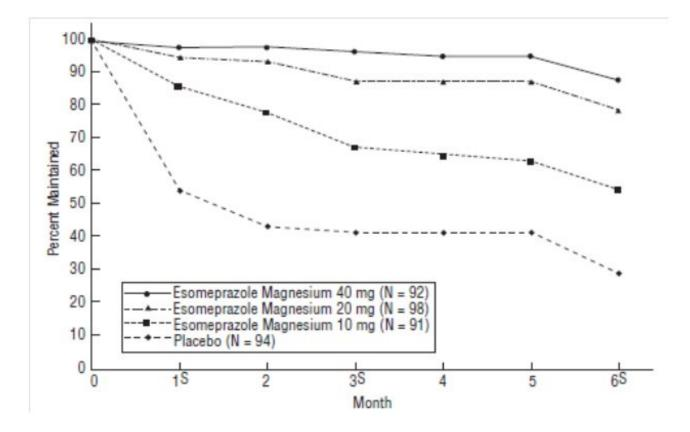
Two multicenter, randomized, double-blind placebo-controlled 4-arm trials were conducted in patients

with endoscopically confirmed, healed erosive esophagitis to evaluate esomeprazole magnesium 40 mg (n = 174), 20 mg (n = 180), 10 mg (n = 168) or placebo (n = 171) once daily over six months of treatment.

No additional clinical benefit was seen with esomeprazole magnesium 40 mg over esomeprazole magnesium 20 mg.

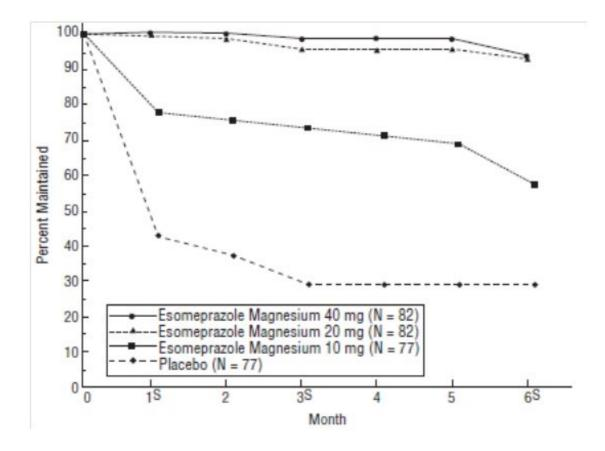
The percentages of patients that maintained healing of erosive esophagitis at the various time points are shown in and **Figures 23**:





s = scheduled visit

Figure 3: Maintenance of Healing Rates by Month (Study 178)



s = scheduled visit

Patients remained in remission significantly longer and the number of recurrences of erosive esophagitis was significantly less in patients treated with esomeprazole magnesium compared to placebo.

In both studies, the proportion of patients on esomeprazole magnesium who remained in remission and were free of heartburn and other GERD symptoms was well differentiated from placebo.

In a third multicenter open label study of 808 patients treated for 12 months with esomeprazole magnesium 40 mg, the percentage of patients that maintained healing of erosive esophagitis was 93.7% for six months and 89.4% for one year.

### 14.2 Symptomatic Gastroesophageal Reflux Disease (GERD)

Two multicenter, randomized, double-blind, placebo-controlled studies were conducted in a total of 717 patients comparing four weeks of treatment with esomeprazole magnesium 20 mg or 40 mg once daily versus placebo for resolution of GERD symptoms. Patients had  $\geq$  6 month history of heartburn episodes, no erosive esophagitis by endoscopy, and heartburn on at least four of the seven days immediately preceding randomization.

The percentage of patients that were symptom-free of heartburn was significantly higher in the esomeprazole magnesium groups compared to placebo at all follow-up visits (Weeks 1, 2, and 4).

No additional clinical benefit was seen with esomeprazole magnesium 40 mg over esomeprazole magnesium 20 mg.

The percent of patients symptom-free of heartburn by day are shown in and **Figures 45**:

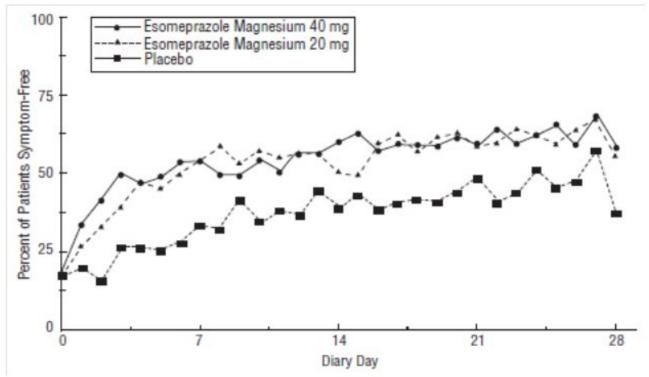


Figure 4: Percent of Patients Symptom-Free of Heartburn by Day (Study 225)

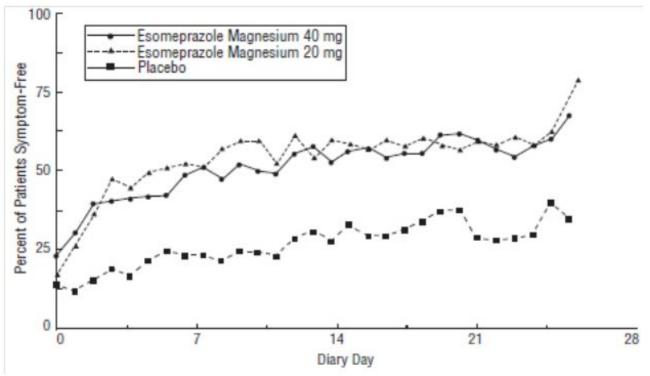


Figure 5: Percent of Patients Symptom-Free of Heartburn by Day (Study 226)

In three European symptomatic GERD trials, esomeprazole magnesium 20 mg and 40 mg and omeprazole 20 mg were evaluated. No significant treatment related differences were seen.

#### 14.3 Pediatric Gastroesophageal Reflux Disease (GERD)

#### 1 to 11 Years of Age

In a multicenter, parallel-group study, 109 pediatric patients with a history of endoscopically-proven GERD (1 to 11 years of age; 53 female; 89 Caucasian, 19 Black, 1 Other) were treated with

esomeprazole magnesium once daily for up to 8 weeks to evaluate safety and tolerability. Dosing by patient weight was as follows:

weight < 20 kg: once daily treatment with esomeprazole magnesium 5 mg or 10 mg weight  $\ge$  20 kg: once daily treatment with esomeprazole magnesium 10 mg or 20 mg

Patients were endoscopically characterized as to the presence or absence of erosive esophagitis.

Of the 109 patients, 53 had erosive esophagitis at baseline (51 had mild, 1 moderate, and 1 severe esophagitis). Although most of the patients who had a follow up endoscopy at the end of 8 weeks of treatment healed, spontaneous healing cannot be ruled out because these patients had low grade erosive esophagitis prior to treatment, and the trial did not include a concomitant control.

## 12 to 17 Years of Age

In a multicenter, randomized, double-blind, parallel-group study, 149 adolescent patients (12 to 17 years of age; 89 female; 124 Caucasian, 15 Black, 10 Other) with clinically diagnosed GERD were treated with either esomeprazole magnesium 20 mg or esomeprazole magnesium 40 mg once daily for up to 8 weeks to evaluate safety and tolerability. Patients were not endoscopically characterized as to the presence or absence of erosive esophagitis.

## 14.4 Risk Reduction of NSAID-Associated Gastric Ulcer

Two multicenter, double-blind, placebo-controlled studies were conducted in patients at risk of developing gastric and/or duodenal ulcers associated with continuous use of non-selective and COX-2 selective NSAIDs. A total of 1429 patients were randomized across the 2 studies. Patients ranged in age from 19 to 89 (median age 66 years) with 70.7% female, 29.3% male, 82.9% Caucasian, 5.5% Black, 3.7% Asian, and 8% Others. At baseline, the patients in these studies were endoscopically confirmed not to have ulcers but were determined to be at risk for ulcer occurrence due to their age ( $\geq$  60 years) and/or history of a documented gastric or duodenal ulcer within the past 5 years. Patients receiving NSAIDs and treated with esomeprazole magnesium 20 mg or 40 mg once-a-day experienced significant reduction in gastric ulcer occurrences relative to placebo treatment at 26 weeks. See . No additional benefit was seen with esomeprazole magnesium 40 mg over esomeprazole magnesium 20 mg. These studies did not demonstrate significant reduction in the development of NSAID-associated duodenal ulcer due to the low incidence. **Table 11** 

Study	No. of Patients	Treatment Group	% of Patients Remaining Gastric Ulcer Free <sup>1</sup>
1	191	Esomeprazole magnesium 20	95.4
1	131	mg	55.4
	194	Esomeprazole magnesium 40	96.7
	134	mg	50.7
	184	Placebo	88.2
2	267	Esomeprazole magnesium 20	94.7
2	207	mg	54.7
	271	Esomeprazole magnesium 40	95.3
	2/1	mg	55.5
	257	Placebo	83.3

## Table 11: Cumulative Percentage of Patients Without Gastric Ulcers at 26 Weeks:

%= Life Table Estimate. Significant difference from placebo (p < 0.01). <sup>1</sup>

## 14.5 Eradication in Patients With Duodenal Ulcer Disease Helicobacter pylori (H. pylori)

Two multicenter, randomized, double-blind studies were conducted using a 10 day treatment regimen. The first study (191) compared esomeprazole magnesium 40 mg once daily in combination with

amoxicillin 1000 mg twice daily and clarithromycin 500 mg twice daily to esomeprazole magnesium 40 mg once daily plus clarithromycin 500 mg twice daily. The second study (193) compared esomeprazole magnesium 40 mg once daily in combination with amoxicillin 1000 mg twice daily and clarithromycin 500 mg twice daily to esomeprazole magnesium 40 mg once daily. eradication rates, defined as at least two negative tests and no positive tests from CLOtest , histology and/or culture, at 4 weeks post-therapy were significantly higher in the esomeprazole magnesium plus amoxicillin and clarithromycin group than in the esomeprazole magnesium plus clarithromycin or esomeprazole magnesium alone group. The results are shown in *Triple Therapy (esomeprazole magnesium/amoxicillin/clarithromycin):H. pylori*® **T able 12:** 

# Table 12: Eradication Rates at 4 Weeks After 10 Day Treatment Regimen % of Patients Cured[95% Confidence Interval] (Number of Patients) *H. pylori*

Study	Treatment Group	Per-Protocol <sup>†</sup>	Intent-to-Treat <sup>‡</sup>
	Ecomonyagolo magnosium plus amovisillin and	84% *	77% *
191	Esomeprazole magnesium plus amoxicillin and	[78, 89]	[71, 82]
	clarithromycin	(n = 196)	(n = 233)
		55%	52%
	Esomeprazole magnesium plus clarithromycin	[48, 62]	[45, 59]
		(n = 187)	(n = 215)
	Esomeprazole magnesium plus amoxicillin and	85% **	78% **
193	clarithromycin	[74, 93]	[67, 87]
	Clariuli olliycili	(n = 67)	(n = 74)
		5%	4%
	Esomeprazole magnesium	[0, 23]	[0, 21]
		(n = 22)	(n = 24)

Patients were included in the analysis if they had infection documented at baseline, had at least one endoscopically verified duodenal ulcer  $\geq 0.5$  cm in diameter at baseline or had a documented history of duodenal ulcer disease within the past 5 years, and were not protocol violators. Patients who dropped out of the study due to an adverse reaction related to the study drug were included in the analysis as not eradicated. <sup>†</sup>*H. pyloriH. pylori H. pylori H. pylori* 

Patients were included in the analysis if they had documented infection at baseline, had at least one documented duodenal ulcer at baseline, or had a documented history of duodenal ulcer disease, and took at least one dose of study medication. All dropouts were included as not eradicated. <sup>‡</sup>*H. pylori H. pylori H. pylori H. pylori H. pylori H. pylori* 

p < 0.05 compared to esomeprazole magnesium plus clarithromycin \*

p < 0.05 compared to esome prazole magnesium alone  $^{\ast\ast}$ 

The percentage of patients with a healed baseline duodenal ulcer by 4 weeks after the 10 day treatment regimen in the esomeprazole magnesium plus amoxicillin and clarithromycin group was 75% (n = 156) and 57% (n = 60) respectively, in the 191 and 193 studies (per-protocol analysis).

## 14.6 Pathological Hypersecretory Conditions Including Zollinger-Ellison Syndrome

In a multicenter, open-label dose-escalation study of 21 patients (15 males and 6 females, 18 Caucasian and 3 Black, mean age of 55.5 years) with pathological hypersecretory conditions, such as Zollinger-Ellison Syndrome, esomeprazole magnesium significantly inhibited gastric acid secretion. Initial dose was 40 mg twice daily in 19/21 patients and 80 mg twice daily in 2/21 patients. Total daily doses ranging from 80 mg to 240 mg for 12 months maintained gastric acid output below the target levels of 10 mEq/h in patients without prior gastric acid-reducing surgery and below 5 mEq/hr in patients with prior gastric

acid-reducing surgery. At the Month 12 final visit, 18/20 (90%) patients had Basal Acid Output (BAO) under satisfactory control (median BAO = 0.17 mmol/hr). Of the 18 patients evaluated with a starting dose of 40 mg twice daily, 13 (72%) had their BAO controlled with the original dosing regimen at the final visit. See . **Table 13** 

#### Table 13: Adequate Acid Suppression at Final Visit by Dose Regimen

Esomeprazole magnesium dose at the Month 12	BAO under adequate control at the Month 12 visit (N
visit	= 20) *
40 mg twice daily	13/15
80 mg twice daily	4/4
80 mg three times daily	1/1

One patient was not evaluated. \*

## **16 HOW SUPPLIED/STORAGE AND HANDLING**

#### NDC:50436-3120-1 in a BOTTLE of 30 CAPSULE, DELAYED RELEASES

### **17 PATIENT COUNSELING INFORMATION**

"See FDA-Approved Medication Guide"

- Advise patients to let you know if they are taking, or begin taking, other medications, because esomeprazole magnesium can interfere with antiretroviral drugs and drugs that are affected by gastric pH changes []. *see Drug Interactions ()* 7.1
- Let patients know that antacids may be used while taking esomeprazole magnesium.
- Advise patients to take esomeprazole magnesium at least one hour before a meal.
- For patients who are prescribed esomeprazole magnesium delayed-release capsules, advise them not to chew or crush the capsules.
- Advise patients that, if they open esomeprazole magnesium delayed-release capsules to mix the granules with food, the granules should only be mixed with applesauce. Use with other foods has not been evaluated and is not recommended.
- For patients who are advised to open the esomeprazole magnesium delayed-release capsules before taking them, instruct them in the proper technique for administration [] and tell them to follow the dosing instructions in the PATIENT INFORMATION insert included in the package. Instruct patients to rinse the syringe with water after each use. *see Dosage and Administration () 2*

Advise patients to immediately report and seek care for diarrhea that does not improve. This may be a sign of associated diarrhea []. *Clostridium difficilesee Warnings and Precautions (5.5)* 

Advise patients to immediately report and seek care for any cardiovascular or neurological symptoms including palpitations, dizziness, seizures, and tetany as these may be signs of hypomagnesemia []. *see Warnings and Precautions* (5.8)

All brand names listed are the registered trademarks of their respective owners and are not trademarks of Teva Pharmaceuticals USA.

Manufactured In India By:

#### CIPLA LTD.

Kurkumbh, India Manufactured For:

#### TEVA PHARMACEUTICALS USA, INC.

North Wales, PA 19454

Rev. B 1/2015

#### **MEDICATION GUIDE**

# Esomeprazole (ES-oh-MEP-ra-zole) Magnesium (mag-NEE-zee-um) Delayed-Release Capsules USP

Read the Medication Guide that comes with esomeprazole magnesium delayed-release capsules before you start taking esomeprazole magnesium delayed-release capsules and each time you get a refill. There may be new information. This information does not take the place of talking with your doctor about your medical condition or your treatment.

What is the most important information I should know about esomeprazole magnesium delayed-release capsules?

Esomeprazole magnesium delayed-release capsules may help your acid-related symptoms, but you could still have serious stomach problems. Talk with your doctor.

Esomeprazole magnesium delayed-release capsules can cause serious side effects, including:

• . Esomeprazole magnesium delayed-release capsules may increase your risk of getting severe diarrhea. This diarrhea may be caused by an infection in your intestines. **Diarrhea**(*Clostridium difficile*)

Call your doctor right away if you have watery stool, stomach pain, and fever that does not go away.

• . People who take multiple daily doses of Proton Pump Inhibitor medicines for a long period of time (a year or longer) may have an increased risk of fractures of the hip, wrist, or spine. You should take esomeprazole magnesium delayed-release capsules exactly as prescribed, at the lowest dose possible for your treatment and for the shortest time needed. Talk to your doctor about your risk of bone fracture if you take esomeprazole magnesium delayed-release capsules. **Bone fractures** 

Esomeprazole magnesium delayed-release capsules can have other serious side effects. See **"What are the possible side effects of esomeprazole magnesium delayed-release capsules?"** 

#### What are esomeprazole magnesium delayed-release capsules?

Esomeprazole magnesium delayed-release capsules are a prescription medicine called a proton pump inhibitor (PPI). Esomeprazole magnesium delayed-release capsules reduce the amount of acid in your stomach.

Esomeprazole magnesium delayed-release capsules are used in adults:

- for 4 to 8 weeks to treat the symptoms of gastroesophageal reflux disease (GERD). Esomeprazole magnesium delayed-release capsules may also be prescribed to heal acid-related damage to the lining of the esophagus (erosive esophagitis), and to help continue this healing. GERD happens when acid in your stomach backs up into the tube (esophagus) that connects your mouth to your stomach. This may cause a burning feeling in your chest or throat, sour taste, or burping.
- for up to 6 months to reduce the risk of stomach ulcers in some people taking pain medicines called non-steroidal anti-inflammatory drugs (NSAIDs).

- to treat patients with a stomach infection (), along with the antibiotics amoxicillin and clarithromycin. *Helicobacter pylori*
- for the long-term treatment of conditions where your stomach makes too much acid, including Zollinger-Ellison syndrome. Zollinger-Ellison syndrome is a rare condition in which the stomach produces a more than normal amount of acid.

For children and adolescents 1 year to 17 years of age, esomeprazole magnesium delayed-release capsules may be prescribed for up to 8 weeks for short-term treatment of GERD.

#### Who should not take esomeprazole magnesium delayed-release capsules?

Do not take esomeprazole magnesium delayed-release capsules if you:

- are allergic to esomeprazole magnesium or any of the ingredients in esomeprazole magnesium delayed-release capsules. See the end of this Medication Guide for a complete list of ingredients in esomeprazole magnesium delayed-release capsules.
- are allergic to any other Proton Pump Inhibitor (PPI) medicine.

#### What should I tell my doctor before taking esomeprazole magnesium delayed-release capsules?

### Before you take esomeprazole magnesium delayed-release capsules, tell your doctor if you:

- have been told that you have low magnesium levels in your blood
- have liver problems
- are pregnant or plan to become pregnant. It is not known if esomeprazole magnesium delayed-release capsules can harm your unborn baby.
- are breastfeeding or planning to breastfeed. Esomeprazole magnesium may pass into your breast milk. Talk to your doctor about the best way to feed your baby if you take esomeprazole magnesium delayed-release capsules.

including prescription and non-prescription drugs, vitamins and herbal supplements. Esomeprazole magnesium delayed-release capsules may affect how other medicines work, and other medicines may affect how esomeprazole magnesium delayed-release capsules work. **Tell your doctor about all of the medicines you take,** 

Especially tell your doctor if you take:

- warfarin (Coumadin, Jantoven)
- ketoconazole (Nizoral)
- voriconazole (Vfend)
- atazanavir (Reyataz)
- nelfinavir (Viracept)
- saquinavir (Fortovase)
- products that contain iron
- digoxin (Lanoxin)
- St. John's Wort () Hypericum perforatum
- rifampin (Rimactane, Rifater, Rifamate)
- cilostazol (Pletal)
- diazepam (Valium)
- tacrolimus (Prograf)
- erlotinib (Tarceva)
- methotrexate

- clopidogrel (Plavix)
- mycophenolate mofetil (Cellcept)

### How should I take esomeprazole magnesium delayed-release capsules?

- Take esomeprazole magnesium delayed-release capsules exactly as prescribed by your doctor.
- Do not change your dose or stop esomeprazole magnesium delayed-release capsules without talking to your doctor.
- Take esomeprazole magnesium delayed-release capsules at least 1 hour before a meal.
- Swallow esomeprazole magnesium delayed-release capsules whole. Never chew or crush esomeprazole magnesium delayed-release capsules.
- If you have difficulty swallowing esomeprazole magnesium delayed-release capsules, you may open the capsule and empty the contents into a tablespoon of applesauce. Do not crush or chew the granules. Be sure to swallow the applesauce right away. Do not store it for later use.
- If you forget to take a dose of esomeprazole magnesium delayed-release capsules, take it as soon as you remember. If it is almost time for your next dose, do not take the missed dose. Take the next dose on time. Do not take a double dose to make up for a missed dose.
- If you take too many esomeprazole magnesium delayed-release capsules, call your doctor or local poison control center right away, or go to the nearest hospital emergency room.
- See the "Instructions for Use" at the end of this Medication Guide for instructions how to mix and give esomeprazole magnesium delayed-release capsules through a nasogastric tube or gastric tube.

### What are the possible side effects of esomeprazole magnesium delayed-release capsules?

#### Esomeprazole magnesium delayed-release capsules can cause serious side effects, including:

- See "What is the most important information I should know about esomeprazole magnesium delayed-release capsules?"
- Using esomeprazole magnesium delayed-release capsules for a long period of time may increase the risk of inflammation to your stomach lining. You may or may not have symptoms. Tell your doctor if you have stomach pain, nausea, vomiting, or weight loss. **Chronic (lasting a long time) inflammation of the stomach lining (Atrophic Gas tritis).**
- Esomeprazole magnesium reduces the amount of acid in your stomach. Stomach acid is needed to absorb vitamin B-12 properly. Talk with your doctor about the possibility of vitamin B-12 deficiency if you have been on esomeprazole magnesium for a long time (more than 3 years). **Vitamin B-12 deficiency.**
- Low magnesium can happen in some people who take a proton pump inhibitor medicine for at least 3 months. If low magnesium levels happen, it is usually after a year of treatment. You may or may not have symptoms of low magnesium. **Low magnesium levels in your body.**

### Tell your doctor right away if you have any of these symptoms:

- seizures
- dizziness
- abnormal or fast heart beat
- jitteriness
- jerking movements or shaking (tremors)
- muscle weakness
- spasms of the hands and feet

- cramps or muscle aches
- spasm of the voice box

Your doctor may check the level of magnesium in your body before you start taking esomeprazole magnesium delayed-release capsules or during treatment if you will be taking esomeprazole magnesium delayed-release capsules for a long period of time.

The most common side effects with esomeprazole magnesium delayed-release capsules may include:

- headache
- diarrhea
- nausea
- gas
- abdominal pain
- constipation
- dry mouth
- drowsiness

Other side effects: Tell your doctor if you get any of the following symptoms with esomeprazole magnesium delayed-release capsules:

## Serious allergic reactions.

- rash
- face swelling
- throat tightness
- difficulty breathing

Your doctor may stop esomeprazole magnesium delayed-release capsules if these symptoms happen.

Tell your doctor if you have any side effects that bother you or that do not go away. These are not all the possible side effects with esomeprazole magnesium delayed-release capsules.

Call your doctor for medical advice about side effects. You may report side effects to FDA at 1-800-FDA-1088.

#### How should I store esomeprazole magnesium delayed-release capsules?

- Store esomeprazole magnesium delayed-release capsules at room temperature between 68°F to 77°F (20°C to 25°C).
- Keep the container of esomeprazole magnesium delayed-release capsules closed tightly.

# Keep esomeprazole magnesium delayed-release capsules and all medicines out of the reach of children.

#### General information about esomeprazole magnesium delayed-release capsules

Medicines are sometimes prescribed for purposes other than those listed in a Medication Guide. Do not use esomeprazole magnesium delayed-release capsules for a condition for which they were not prescribed. Do not give esomeprazole magnesium delayed-release capsules to other people, even if they have the same symptoms you have. It may harm them.

This Medication Guide summarizes the most important information about esomeprazole magnesium delayed-release capsules. If you would like more information, talk with your doctor. You can ask your pharmacist or doctor for information about esomeprazole magnesium delayed-release capsules that is written for health professionals.

For more information about esomeprazole magnesium delayed-release capsules, call 1-888-838-2872.

#### What are the ingredients in esomeprazole magnesium delayed-release capsules?

: esomeprazole (present as 21.69 mg or 43.38 mg esomeprazole magnesium dihydrate) **Active Ingredient** 

FD&C blue #1, gelatin, hypromellose, methacrylic acid copolymer dispersion, polysorbate 80, propylene glycol, shellac, sugar spheres, talc, titanium dioxide, triethyl citrate, and yellow iron oxide. **Inactive ingredients in esomeprazole magnesium delayed-release capsules (including the capsule shells):** 

#### Instructions for Use

For instructions on taking esomeprazole magnesium delayed-release capsules, see the section of this leaflet called " **" How should I take esomeprazole magnesium delayed-release capsules?** 

Esomeprazole magnesium delayed-release capsules may be given through a nasogastric tube (NG tube) or gastric tube, as prescribed by your doctor. Follow the instructions below:

• Open the capsule and empty the granules into a 60 mL catheter tipped syringe. Mix with 50 mL of water.

Use only a catheter tipped syringe to give esomeprazole magnesium through a NG tube.

- Replace the plunger and shake the syringe well for 15 seconds. Hold the syringe with the tip up and check for granules in the tip.
- Give the medicine right away.
- Do not give the granules if they have dissolved or have broken into pieces.
- Attach the syringe to the NG tube. Give the medicine in the syringe through the NG tube into the stomach.
- After giving the granules, flush the NG tube with more water.

This Medication Guide has been approved by the U.S. Food and Drug Administration.

All brand names listed are the registered trademarks of their respective owners and are not trademarks of Teva Pharmaceuticals USA.

Manufactured In India By:

#### CIPLA LTD.

Kurkumbh, India

Manufactured For:

#### **TEVA PHARMACEUTICALS USA, INC.**

North Wales, PA 19454

Rev. B 1/2015

#### ESOMEPRAZOLE MAGNESIUM CAPSULE, DELAYED RELEASE



Esomeprazole Magnesium Delayed-Release Capsules USP 20 mg 30s Label Text

0093- -56 NDC6450

ESOMEPRAZOLE

MAGNESIUM

**Delayed-Release** 

Capsules USP

20 mg\*

PHARMACIST: Dispense the accompanying

Medication Guide to each patient.

**Rx only** 

**30 CAPSULES** 

TEVA

#### **ESOMEPRAZOLE MAGNESIUM**

esomeprazole magnesium capsule, delayed release

Product Information							
Product T ype	HUMAN PRESCRIPTION DRUG	Item Code (Source)	NDC:50436-3120(NDC:	:0093-6451)			
Route of Administration ORAL							
Active Ingredient/Active Moi	ety						
Ingredient Name Basis of Strength Strength							
ESO MEPRAZO LE MAGNESIUM DIHYDRATE (UNII: 36H71644EQ) (ESO MEPRAZO LE - UNII:N3PA6559FT) ESO MEPRAZO LE							
Inactive Ingredients							
Ingredient Name							
FD&C BLUE NO. 1 (UNII: H3R47K3TBI	))						
GELATIN (UNII: 2G86QN327L)							
HYPROMELLOSE 2910 (15 MPA.S) (							

METHACRYLIC ACID - ETHYL ACRYLATE COPOLYMER (1:1) TYPE A (UNII: NX76LV5T8J)							
POLYSORBATE 80 (UNII: 6OZP39ZG8H)							
PROPYLENE GLY	PROPYLENE GLYCOL (UNII: 6DC9Q167V3)						
SHELLAC (UNII: 46	N107	7B710)					
SUCROSE (UNII: C	151H8	3M554)					
STARCH, CORN (U	UNII: (	D8232NY3SJ)					
TALC (UNII: 7SEV7	J4R1	U)					
TITANIUM DIO XII	DE (U	NII: 15FIX9V2JP)					
TRIETHYL CITRA	TE (U	JNII: 8Z96QXD6UM)					
FERRIC OXIDE YE	LLO	W (UNII: EX438O2MRT)					
<b>Product Chara</b>	cter	istics					
Color	TUR	QUOISE (light turquoise blue)	Score no s		o score		
Shape	CAP	SULE	<b>Size</b> 16 r		16 mm		
Flavor		Imprint Code	6	451;40;mg			
Contains							
Packaging							
# Item Code		Package Description	Marketing Start Date	Mar	keting End Date		
1 NDC:50436-3120	-1 3	0 in 1 BOTTLE; Type 0: Not a Combination Product					
Marketing Information							
Marketing Category Application Number or Monograph Citation Marketing Start Date Marketing End Dat					rketing End Date		
ANDA		ANDA078003	02/17/2015		-		

## Labeler - Unit Dose Services (831995316)

## Registrant - Unit Dose Services (831995316)

Establishment						
Name	Address	ID/FEI	Business Operations			
Unit Dose Services		831995316	REPACK(50436-3120)			

Revised: 2/2015

Unit Dose Services