# ISOPROTERENOL HYDROCHLORIDE- isoproterenol hydrochloride injection, solution

Avenacy, Inc.

-----

HIGHLIGHTS OF PRESCRIBING INFORMATION These highlights do not include all the information needed to use ISOPROTERENOL HYDROCHLORIDE INJECTION safely and effectively. See full prescribing information for ISOPROTERENOL HYDROCHLORIDE INJECTION.
ISOPROTERENOL HYDROCHLORIDE injection, for intravenous use Initial U.S. Approval: 1956
<ul> <li>INDICATIONS AND USAGE</li> <li>Isoproterenol hydrochloride injection is a beta-adrenergic agonist indicated:</li> <li>To improve hemodynamic status in patients in distributive shock and shock due to reduced cardiac output (1)</li> <li>For treatment of bronchospasm occurring during anesthesia (1)</li> </ul>
DOSAGE AND ADMINISTRATION
<ul> <li>Initiate isoproterenol hydrochloride injection at the lowest recommended dose and increase gradually based on patient response (2.2)</li> </ul>
<ul> <li>Recommended initial dosage:</li> <li>Shock: 0.5 mcg to 5 mcg per minute as an intravenous infusion (2.2)</li> <li>Bronchospasm: 10 mcg to 20 mcg intravenous injection (2.2)</li> </ul>
DOSAGE FORMS AND STRENGTHS
Injection: 0.2 mg per mL and 1 mg per 5 mL (0.2 mg per mL) single-dose vial (3)
CONTRAINDICATIONS
<ul> <li>Isoproterenol hydrochloride injection is contraindicated in patients with:</li> <li>Tachycardia (4)</li> <li>Ventricular arrhythmias (4)</li> <li>Angina pectoris (4)</li> </ul>
<ul> <li>Cardiac arrhythmias and ischemia may be induced by isoproterenol hydrochloride injection (5.1)</li> <li>Sulfite: Isoproterenol hydrochloride injection contains metabisulfite, which may cause allergic reaction (5.2)</li> </ul>
ADVERSE REACTIONS
Common adverse reactions with isoproterenol include tachycardia and palpitations (6)
To report SUSPECTED ADVERSE REACTIONS, contact Avenacy Inc. at 1-855-283-6229 or FDA at 1-800-FDA-1088 or <u>www.fda.gov/medwatch</u> .
DRUG INTERACTIONS
<ul> <li>Do not administer isoproterenol hydrochloride injection and epinephrine simultaneously due to combined effects may induce serious arrhythmias (7)</li> </ul>
<ul> <li>Concomitant use of tricyclic antidepressants, monoamine oxidase inhibitors, levothyroxine sodium and certain antihistamines; hemodynamic parameters may potentiate a clinical response of isoproterenol (7)</li> </ul>
<ul> <li>Beta-adrenergic blocking drugs may reduce cardiostimulating and bronchodilating effects of isoproterenol (7)</li> </ul>

#### FULL PRESCRIBING INFORMATION: CONTENTS\*

#### **1 INDICATIONS AND USAGE**

#### 2 DOSAGE AND ADMINISTRATION

- 2.1 General Considerations
- 2.2 Recommended Dosage

#### **3 DOSAGE FORMS AND STRENGTHS**

#### 4 CONTRAINDICATIONS

#### **5 WARNINGS AND PRECAUTIONS**

5.1 Cardiac Arrhythmias and Ischemia

5.2 Allergic Reactions Associated with Sulfite

#### **6 ADVERSE REACTIONS**

#### **7 DRUG INTERACTIONS**

#### **8 USE IN SPECIFIC POPULATIONS**

- 8.1 Pregnancy
- 8.2 Lactation
- 8.4 Pediatric Use
- 8.5 Geriatric Use

# **10 OVERDOSAGE**

#### **11 DESCRIPTION**

# **12 CLINICAL PHARMACOLOGY**

- 12.1 Mechanism of Action
- 12.2 Pharmacodynamics
- 12.3 Pharmacokinetics

# **13 NONCLINICAL TOXICOLOGY**

13.1 Carcinogenesis, Mutagenesis, Impairment of Fertility

#### **16 HOW SUPPLIED/STORAGE AND HANDLING**

\* Sections or subsections omitted from the full prescribing information are not listed.

#### FULL PRESCRIBING INFORMATION

# **1 INDICATIONS AND USAGE**

Isoproterenol hydrochloride injection is indicated:

- To improve hemodynamic status in patients in distributive shock and shock due to reduced cardiac output
- For bronchospasm occurring during anesthesia

# **2 DOSAGE AND ADMINISTRATION**

# 2.1 General Considerations

Inspect visually for particulate matter and discoloration prior to administration, whenever solution and container permit. Do not use if the injection is pinkish or darker than slightly

yellow or contains a precipitate. Discard any unused portion.

Diluted solution should be used immediately. Unused material should be discarded.

## 2.2 Recommended Dosage

Dosage should generally be started at the lowest recommended dose and increased gradually based on patient response.

#### Recommended dosage for adults with shock and hypoperfusion states:

Route of Administration	Preparation of Dilution <sup>†</sup>	Infusion Rate <sup>††</sup>
	Dilute 5 mL (1 mg) in 500 mL	
	of 5% Dextrose Injection, USP	
		solution)

<sup>†</sup> Concentrations up to 10 times greater have been used when limitation of volume is essential.
 <sup>††</sup> Rates over 30 mcg per minute have been used in advanced stages of shock. Adjust the rate of infusion based on heart rate, central venous pressure, systemic blood pressure, and urine flow. If the heart rate exceeds 110 beats per minute, consider decreasing or temporarily discontinuing the infusion.

# Recommended dosage for adults with bronchospasm occurring during anesthesia:

Route of Administration	Preparation of Dilution	Initial Dose	Subsequent Dose
		10 mcg to 20 mcg (0.5 mL to 1 mL of diluted solution)	The initial dose may be repeated when necessary

There are no well-controlled studies in children to establish appropriate dosing; however, the American Heart Association recommends an initial infusion rate of 0.1 mcg/kg/min, with the usual range being 0.1 mcg/kg/min to 1 mcg/kg/min.

# **3 DOSAGE FORMS AND STRENGTHS**

Injection solution: single dose, clear glass vials containing isoproterenol hydrochloride injection, USP is clear colorless to slightly yellow colored solution, free from visible particles.

- 1 mL containing 0.2 mg per 1 mL (0.2 mg per mL)
- 5 mL containing 1 mg per 5 mL (0.2 mg per mL)

# **4 CONTRAINDICATIONS**

Isoproterenol hydrochloride injection is contraindicated in patients with:

- tachycardia
- ventricular arrhythmias
- angina pectoris

# **5 WARNINGS AND PRECAUTIONS**

#### 5.1 Cardiac Arrhythmias and Ischemia

Isoproterenol may induce cardiac arrhythmias and myocardial ischemia in patients, especially patients with coronary artery disease, or cardiomyopathy.

#### 5.2 Allergic Reactions Associated with Sulfite

Isoproterenol hydrochloride injection contains sodium metabisulfite, which may cause mild to severe allergic reactions including anaphylaxis or asthmatic episodes, particularly in patients with a history of allergies. However, the presence of metabisulfite in this product should not preclude its use for treatment in emergency situations, even if the patient is sulfite-sensitive, as the alternatives to using isoproterenol in a life-threatening situation may not be satisfactory.

# **6 ADVERSE REACTIONS**

The following adverse reactions have been associated with use of isoproterenol. Because these reactions are reported voluntarily from a population of uncertain size, it is not always possible to estimate their frequency reliably or to establish a causal relationship to drug exposure.

Nervous system disorders: Nervousness, headache, dizziness, visual blurring

*Cardiovascular:* Tachycardia, tachyarrhythmias, palpitations, angina, ventricular arrhythmias, Adams-Stokes attacks, pulmonary edema

*Respiratory:* Dyspnea

Other: Flushing of the skin, sweating, mild tremors, pallor, nausea

# **7 DRUG INTERACTIONS**

Epinephrine	
Clinical Impact	Both drugs are direct cardiac stimulants, and their combined effects may induce serious arrhythmias upon simultaneous administration.
Intervention	Isoproterenol hydrochloride injection and epinephrine should not be administered simultaneously.
Drugs that may p	ootentiate clinical response of Isoproterenol
Clinical Impact	The effects of isoproterenol may be potentiated by tricyclic antidepressants, monoamine oxidase inhibitors, levothyroxine sodium, and certain antihistamines, notably chlorpheniramine, tripelennamine, and diphenhydramine.
Intervention	Monitor hemodynamic parameters in patients who concurrently are taking tricyclic antidepressants, monoamine oxidase inhibitors, levothyroxine sodium and certain antihistamines. Adjust doses

#### Table 1: Clinically Relevant Interactions with Isoproterenol

	appropriately.
Drugs that may red	luce clinical response of Isoproterenol
Clinical Impact	The cardiostimulating and bronchodilating effects of isoproterenol are antagonized by beta-adrenergic blocking drugs, such as propranolol.
Intervention	Monitor for hemodynamic response and relief of bronchospasm and adjust dose appropriately.

# **8 USE IN SPECIFIC POPULATIONS**

# 8.1 Pregnancy

#### <u>Risk Summary</u>

Prolonged experience with isoproterenol use in pregnant women over several decades, based on published literature, do not identify a drug associated risk of major birth defects, miscarriage or adverse maternal or fetal outcomes. However, there are risks to the mother and fetus associated with isoproterenol use during labor or delivery [see *Clinical Considerations*].

The estimated background risk of major birth defects and miscarriage for the indicated population is unknown. All pregnancies have a background risk of birth defect, loss, or other adverse outcomes. In the United States general population, the estimated background risk of major birth defects and miscarriage in clinically recognized pregnancies is 2 to 4% and 15 to 20%, respectively.

#### Clinical Considerations

Hypotension associated with shock is a medical emergency in pregnancy which can be fatal if left untreated. Delaying treatment in pregnant women with hypotension associated with shock may increase the risk of maternal and fetal morbidity and mortality. Life-sustaining therapy for the pregnant woman should not be withheld due to potential concerns regarding the effects of isoproterenol on the fetus.

#### Labor and Delivery

Isoproterenol usually inhibits spontaneous or oxytocin induced contractions of the pregnant human uterus and may delay the second stage of labor. Avoid isoproterenol during the second stage of labor. Avoid isoproterenol in obstetrics when maternal blood pressure exceeds 130/80 mmHg.

Although isoproterenol may improve maternal hypotension associated with shock, it may result in uterine vasoconstriction, decreased uterine blood flow, uterine atony with hemorrhage, and fetal anoxia.

# 8.2 Lactation

#### Risk Summary

There is no information regarding the presence of isoproterenol in milk or the effects of isoproterenol on the breastfed infant or on milk production. However, due to its short half-life, isoproterenol exposure is expected to be very low in the breastfed infant.

#### 8.4 Pediatric Use

Safety and efficacy of isoproterenol in pediatric patients have not been established.

Intravenous infusions of isoproterenol in refractory asthmatic children at rates of 0.05 to 2.7  $\mu$ g/kg/min have caused clinical deterioration, myocardial necrosis, congestive heart failure and death. The risks of cardiac toxicity appear to be increased by some factors [acidosis, hypoxemia, coadministration of corticosteroids, coadministration of methylxanthines (theophylline, theobromine) or aminophylline] that are especially likely to be present in these patients. If I.V. isoproterenol is used in children with refractory asthma, patient monitoring must include continuous assessment of vital signs, frequent electrocardiography, and daily measurements of cardiac enzymes, including CPK-MB.

# 8.5 Geriatric Use

Clinical studies of isoproterenol hydrochloride injection did not include sufficient numbers of subjects aged 65 and over to determine whether they respond differently from younger subjects in clinical circumstances. There are, however, some data that suggest that elderly healthy or hypertensive patients are less responsive to beta-adrenergic stimulation than are younger subjects. In general, dose selection for elderly patients should be cautious, usually starting at the low end of the dosing range, reflecting the greater frequency of decreased hepatic, renal or cardiac function and of concomitant diseases or other drug therapy.

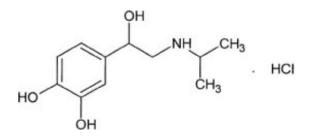
# **10 OVERDOSAGE**

Overdosage of isoproterenol can cause tachycardia or other arrhythmias, palpitations, angina, hypotension, or hypertension. In case of overdosage, reduce the rate of administration or discontinue isoproterenol hydrochloride injection until patient's condition stabilizes. Monitor blood pressure, pulse, respiration, and EKG.

It is not known whether isoproterenol hydrochloride is dialyzable.

# **11 DESCRIPTION**

Isoproterenol hydrochloride, USP is 3,4-Dihydroxy- $\alpha$ -[(isopropylamino)methyl] benzyl alcohol hydrochloride, a beta-adrenergic agonist and a synthetic sympathomimetic amine that is structurally related to epinephrine. The molecular formula is C<sub>11</sub>H<sub>17</sub>NO<sub>3</sub> · HCl. It has a molecular weight of 247.72 and the following structural formula:



Isoproterenol hydrochloride is a racemic compound.

Isoproterenol hydrochloride, USP		0.2 mg
Edetate Disodium (EDTA)		0.2 mg
Sodium Citrate Dihydrate		2.07 mg
Citric Acid, Anhydrous		2.5 mg
Sodium Chloride		7.0 mg
Water for Injection	qs	1.0 mL

The pH is adjusted between 2.5 and 3.5 with hydrochloric acid and/or sodium hydroxide. The sterile solution is nonpyrogenic and can be administered by the intravenous route.

# **12 CLINICAL PHARMACOLOGY**

#### 12.1 Mechanism of Action

Isoproterenol is a potent nonselective beta-adrenergic agonist with very low affinity for alpha-adrenergic receptors.

#### **12.2 Pharmacodynamics**

Intravenous infusion of isoproterenol in man lowers peripheral vascular resistance, primarily in skeletal muscle but also in renal and mesenteric vascular beds. Diastolic pressure falls. Renal blood flow is decreased in normotensive subjects but is increased markedly in shock. Systolic blood pressure may remain unchanged or rise, although mean arterial pressure typically falls. Cardiac output is increased because of the positive inotropic and chronotropic effects of the drug in the face of diminished peripheral vascular resistance.

Isoproterenol relaxes almost all varieties of smooth muscle when the tone is high, but this action is most pronounced on bronchial and gastrointestinal smooth muscle. It prevents or relieves bronchoconstriction, but tolerance to this effect develops with overuse of the drug.

In man, isoproterenol causes less hyperglycemia than does epinephrine. Isoproterenol and epinephrine are equally effective in stimulating the release of free fatty acids and energy production.

#### **12.3 Pharmacokinetics**

#### **Absorption**

Isoproterenol is readily absorbed when given parenterally or as an aerosol.

#### **Elimination**

Isoproterenol is metabolized primarily in the liver and other tissues by COMT. Isoproterenol is a relatively poor substrate for MAO and is not taken up by sympathetic neurons to the same extent as are epinephrine and norepinephrine. The duration of action of isoproterenol may therefore be longer than that of epinephrine but is still brief.

# **13 NONCLINICAL TOXICOLOGY**

## 13.1 Carcinogenesis, Mutagenesis, Impairment of Fertility

Long-term studies in animals to evaluate the carcinogenic potential of isoproterenol hydrochloride have not been done. Mutagenic potential and effect on fertility have not been determined. There is no evidence from human experience that isoproterenol hydrochloride injection may be carcinogenic or mutagenic or that it impairs fertility.

# **16 HOW SUPPLIED/STORAGE AND HANDLING**

Isoproterenol Hydrochloride Injection, USP is supplied as follows:

	Isoproterenol Hydrochloride Injection, USP	
NDC	(0.2 mg per mL)	Package Factor
83634-303-01	0.2 mg per 1 mL Single-Dose Vial	10 vials per carton
83634-303-05	1 mg per 5 mL Single-Dose Vial	10 vials per carton

#### Storage Conditions

Store at 20° to 25°C (68° to 77°F); excursions permitted between 15° and 30°C (59° and 86°F). [See USP Controlled Room Temperature.]

#### Protect from light. Keep in opaque container until used.

Do not use if the injection is pinkish or darker than slightly yellow or contains a precipitate.

#### Discard unused portion.

#### Sterile, Nonpyrogenic. The container closure is not made with natural rubber latex.

#### AVENACY

Mfd. for Avenacy Schaumburg, IL 60173 (USA) Made in India © 2024 Avenacy Inc.

Revised: February 2024

PACKAGE LABEL - PRINCIPAL DISPLAY PANEL - Vial Label

NDC 83634-303-41

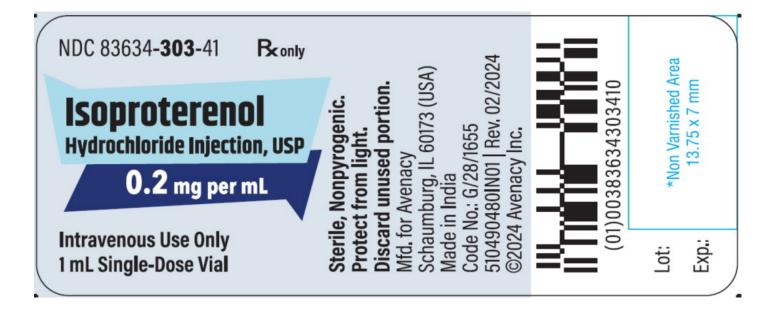
Isoproterenol Hydrochloride Injection, USP

0.2 mg per mL

Rx only

Intravenous Use Only

1 mL Single-Dose Vial



PACKAGE LABEL - PRINCIPAL DISPLAY PANEL - Vial Label

NDC 83634-303-42


Isoproterenol Hydrochloride Injection, USP

1 mg per 5 mL (0.2 mg per mL)

Rx only

Intravenous Use Only

5 mL Single-Dose Vial



# **ISOPROTERENOL HYDROCHLORIDE**

isoproterenol hydrochloride injection, solution

<b>Product Information</b>			
Product Type	HUMAN PRESCRIPTION DRUG	Item Code (Source)	NDC:83634-303
Route of Administration	INTRAVENOUS		

Active Ingre	dient/Active Moiety			
	Ingredient Name	Basis of Stre	ength	Strength
<b>isoproterenol k</b> UNII:L628TT009V	y <b>drochloride</b> (UNII: DIA2A74855) (isoproterenol - Ŋ	is oproterenol hydrochloride		0.2 mg in 1 mL
Inactive Ing	redients			
	Ingredient Name		S	trength
edetate disodi	um (UNII: 7FLD91C86K)			
sodium chlorid	e (UNII: 451W47IQ8X)			
trisodium citra	te dihydrate (UNII: B22547B95K)			
anhydrous citri	c acid (UNII: XF417D3PSL)			
	de (UNII: 55X04QC32I)			
hydrochloric ac	id (UNII: QTT17582CB)			
<b>water</b> (UNII: 059	OFOKOOB)			
Packaging # Item Code		Marketing Start	Mar	keting End
Packaging # Item Code		Marketing Start Date	Mar	keting End Date
Packaging		-	Mar	-
Packaging # Item Code	Package Description	Date	Mar	-
Packaging           #         Item Code           1         NDC:83634- 303-01           1         NDC:83634- 303-41           NDC:83634- 303-41	<ul> <li>Package Description</li> <li>10 in 1 CARTON</li> <li>1 mL in 1 VIAL, SINGLE-DOSE; Type 0: Not a</li> </ul>	Date	Mar	-
Packaging         #       Item Code         1       NDC:83634- 303-01         1       NDC:83634- 303-41         2       NDC:83634- 303-05	Package Description         10 in 1 CARTON         1 mL in 1 VIAL, SINGLE-DOSE; Type 0: Not a Combination Product	<b>Date</b> 05/15/2024	Mar	-
Packaging         #       Item Code         1       NDC:83634- 303-01         1       NDC:83634- 303-41         2       NDC:83634- 303-05         2       NDC:83634- 303-05	Package Description         10 in 1 CARTON         1 mL in 1 VIAL, SINGLE-DOSE; Type 0: Not a Combination Product         10 in 1 CARTON         5 mL in 1 VIAL, SINGLE-DOSE; Type 0: Not a	<b>Date</b> 05/15/2024	Mar	-
Harmonia       Harmonia         Harmonia       NDC:83634- 303-01         NDC:83634- 303-41       NDC:83634- 303-05         NDC:83634- 303-05       NDC:83634- 303-05         NDC:83634- 303-05       NDC:83634- 303-05	Package Description         10 in 1 CARTON         1 mL in 1 VIAL, SINGLE-DOSE; Type 0: Not a Combination Product         10 in 1 CARTON         5 mL in 1 VIAL, SINGLE-DOSE; Type 0: Not a	<b>Date</b> 05/15/2024	Mar	-
Harmonia       Harmonia         Harmonia       NDC:83634- 303-01         NDC:83634- 303-41       NDC:83634- 303-05         NDC:83634- 303-05       NDC:83634- 303-05         NDC:83634- 303-05       NDC:83634- 303-05	<ul> <li>Package Description</li> <li>10 in 1 CARTON</li> <li>1 mL in 1 VIAL, SINGLE-DOSE; Type 0: Not a Combination Product</li> <li>10 in 1 CARTON</li> <li>5 mL in 1 VIAL, SINGLE-DOSE; Type 0: Not a Combination Product</li> </ul>	Date 05/15/2024 05/15/2024		-

Labeler - Avenacy, Inc. (119060628)

Revised: 5/2024

1.5

Avenacy, Inc.