# TRIAMCINOLONE ACETONIDE- triamcinolone acetonide paste QUAGEN PHARMACEUTICALS LLC

-----

Triamcinolone Acetonide Dental Paste USP, 0.1% Rx only

#### DESCRIPTION

Triamcinolone Acetonide Dental Paste USP, 0.1%, contains the corticosteroid triamcinolone acetonide in an adhesive vehicle suitable for application to oral tissues. Triamcinolone acetonide is designated chemically as 9-fluoro-11 $\beta$ , 16 $\alpha$ , 17, 21-tetrahydroxypregna-1, 4-diene-3, 20-dione cyclic 16, 17-acetal with acetone. The structural formula of triamcinolone acetonide is as follows:

C<sub>24</sub>H<sub>31</sub>FO<sub>6</sub> MW 434.50

Each gram of triamcinolone acetonide dental paste contains 1 mg triamcinolone acetonide in an emollient dental paste containing carboxymethylcellulose sodium, gelatin, and pectin in a plasticized hydrocarbon gel (a polyethylene and mineral oil gel base).

#### **CLINICAL PHARMACOLOGY**

Like other topical corticosteroids, triamcinolone acetonide has anti-inflammatory, antipruritic, and vasoconstrictive properties. The mechanism of the anti-inflammatory activity of the topical steroids, in general, is unclear. However, corticosteroids are thought to act by the induction of phospholipase  $A_2$  inhibitory proteins, collectively called lipocortins. It is postulated that these proteins control the biosynthesis of potent mediators of inflammation such as prostaglandins and leukotrienes by inhibiting the release of their common precursor, arachidonic acid. Arachidonic acid is released from membrane phospholipids by phospholipase  $A_2$ .

#### **Pharmacokinetics**

The extent of absorption through the oral mucosa is determined by multiple factors including the vehicle, the integrity of the mucosal barrier, the duration of therapy, and the presence of inflammation and/or other disease processes. Once absorbed through the mucous membranes, the disposition of corticosteroids is similar to that of systemically administered corticosteroids. Corticosteroids are bound to the plasma

proteins in varying degrees. Corticosteroids are metabolized primarily in the liver and are then excreted by the kidneys; some corticosteroids and their metabolites are also excreted into the bile.

#### INDICATIONS AND USAGE

Triamcinolone Acetonide Dental Paste USP, 0.1% is indicated for adjunctive treatment and for the temporary relief of symptoms associated with oral inflammatory lesions and ulcerative lesions resulting from trauma.

#### CONTRAINDICATIONS

Triamcinolone acetonide dental paste is contraindicated in those patients with a history of hypersensitivity to any of the components of the preparation; it is also contraindicated in the presence of fungal, viral, or bacterial infections of the mouth or throat.

#### **PRECAUTIONS**

#### General

Triamcinolone acetonide dental paste may cause local adverse reactions. If irritation develops, triamcinolone acetonide dental paste should be discontinued and appropriate therapy instituted. Allergic contact sensitization with corticosteroids is usually diagnosed by observing failure to heal rather than noting a clinical exacerbation as with most topical products not containing corticosteroids. Such an observation should be corroborated with appropriate diagnostic patch testing.

If concomitant mucosal infections are present or develop, an appropriate antifungal or antibacterial agent should be used. If a favorable response does not occur promptly, use of triamcinolone acetonide dental paste should be discontinued until the infection has been adequately controlled.

If significant regeneration or repair of oral tissues has not occurred in seven days, additional investigation into the etiology of the oral lesion is advised.

Systemic absorption of topical corticosteroids has produced reversible hypothalamic-pituitary-adrenal (HPA) axis suppression, manifestations of Cushing's syndrome, hyperglycemia, glucosuria, and other adverse effects known to occur with parenterally-administered steroid preparations; therefore, it may be advisable to periodically evaluate patients on prolonged therapy with corticosteroid-containing dental pastes for evidence of HPA axis suppression (see **PRECAUTIONS, Laboratory Tests**). If HPA axis suppression is noted, an attempt should be made to withdraw the drug or to reduce the frequency of application. Recovery of HPA axis function is generally prompt and complete upon discontinuation of therapy.

#### Information for the Patient

Patients using topical corticosteroids should receive the following information and instructions:

- 1. This medication is to be used as directed by the physician or dentist. It is for oral use only; it is not intended for ophthalmic or dermatological use.
- 2. Patients should be advised not to use this medication for any disorder other than for which it was prescribed.
- 3. Patients should report any signs of adverse reactions.
- 4. As with other corticosteroids, therapy should be discontinued when control is achieved. If no improvement is seen within 2 weeks, contact the physician or dentist.

### **Laboratory Tests**

A urinary free cortisol test and ACTH stimulation test may be helpful in evaluating HPA axis suppression.

# Carcinogenesis, Mutagenesis, Impairment of Fertility

Animal studies have not been performed to evaluate triamcinolone acetonide for potential to induce carcinogenesis, mutagenesis, or impairment of fertility.

### Teratogenic effects

Triamcinolone acetonide has been shown to induce teratogenic effects in several species. In mice and rabbits, triamcinolone acetonide induced an increased incidence of cleft palate at dosages of approximately 120  $\mu$ g/kg/day and 24  $\mu$ g/kg/day, respectively (approximately 12 times and 10 times the amount in a typical daily human dose of triamcinolone acetonide dental paste when compared following normalization of the data on the basis of body surface area estimates, respectively). In monkeys, triamcinolone acetonide induced cranial skeletal malformations at the lowest dosage studied (500  $\mu$ g/kg/day), which was approximately 200 times the amount in a typical daily human dose of triamcinolone acetonide dental paste when compared following normalization of the data on the basis of body surface area estimates. There are no adequate and well-controlled studies in pregnant women. However, a retrospective analysis of birth defects among children born to mothers that used drugs of the same class as triamcinolone acetonide dental paste (corticosteroids) during pregnancy found an approximately 3 times increased incidence of cleft palate. Triamcinolone acetonide dental paste should be used during pregnancy only if the potential benefit justifies the potential risk to the fetus.

# **Nursing Mothers**

It is not known whether oral application of corticosteroids could result in sufficient systemic absorption to produce detectable quantities in breast milk. Caution should be exercised when corticosteroid-containing dental pastes are prescribed for a nursing woman.

#### **Pediatric Use**

The safety and efficacy of triamcinolone acetonide dental paste in children is unknown. Pediatric patients may demonstrate greater susceptibility to topical corticosteroid-induced HPA axis suppression and Cushing's Syndrome than mature patients because of a larger skin surface area to body weight ratio. Administration of corticosteroid-containing dental pastes to children should be limited to the least amount compatible with an effective therapeutic regimen. Chronic corticosteroid therapy may interfere with the growth and development of children.

#### Geriatric Use

Clinical studies of triamcinolone acetonide dental paste did not include sufficient numbers of subjects age 65 and older to determine whether they respond differently from younger subjects. Other reported clinical experience has not identified differences in responses between the elderly and younger patients.

#### **ADVERSE REACTIONS**

The following local adverse reactions may occur with corticosteroid-containing dental pastes: burning, itching, irritation, dryness, blistering or peeling not present prior to therapy, perioral dermatitis, allergic contact dermatitis, maceration of the oral mucosa, secondary infection, and atrophy of the oral mucosa.

Also, see **PRECAUTIONS** for potential effects of systemic absorption.

#### **DOSAGE AND ADMINISTRATION**

Press a small dab (about 1/4 inch) to the lesion until a thin film develops. A larger quantity may be required for coverage of some lesions. For optimal results use only enough to coat the lesion with a thin film. Do not rub in. Attempting to spread this preparation may result in granular, gritty sensation and cause it to crumble. After application, however, a smooth, slippery film develops.

The preparation should be applied at bedtime to permit steroid contact with the lesion throughout the night. Depending on the severity of symptoms, it may be necessary to apply the preparation two or three times a day, preferably after meals. If significant repair or regeneration has not occurred in seven days, further investigation is advisable.

#### **HOW SUPPLIED**

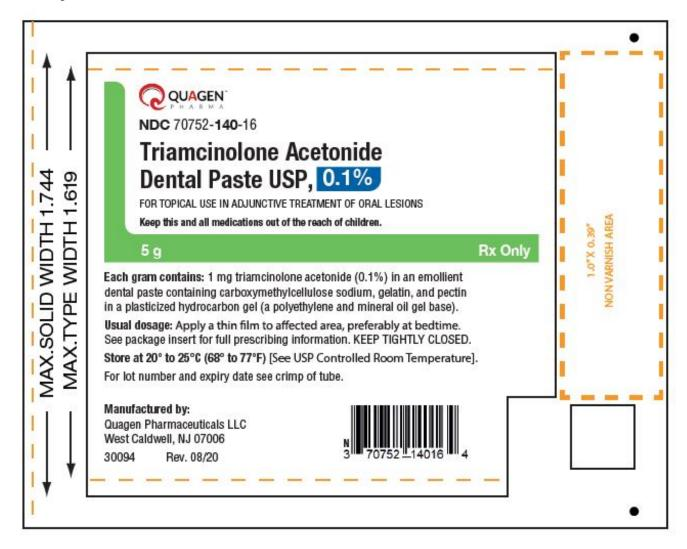
Triamcinolone Acetonide Dental Paste USP, 0.1% is supplied as light beige odorless paste with fine gritty texture, having no lumps filled in aluminum or laminated tubes containing 5 g of dental paste in laminated tubes (NDC 70752-140-16) and 5 g of dental paste in aluminum tubes (NDC 70752-140-17).

## **Storage**

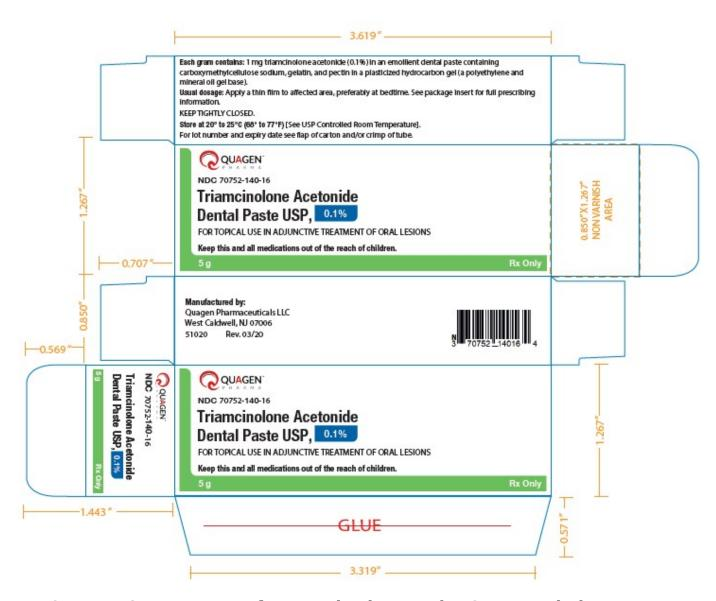
Keep tightly closed. **Store at 20° to 25°C (68° to 77°F)** [see USP Controlled Room Temperature].

Manufactured by: **Quagen Pharmaceuticals LLC**West Caldwell, NJ 07006
52021
Rev. 12/22

NDC 70752-140-16 Triamcinolone Acetonide Dental Paste USP, 0.1% 5g Rx only




PRINCIPAL DISPLAY PANEL for 5 g Laminate Tube Carton Label NDC 70752-140-16
Triamcinolone Acetonide
Dental Paste USP, 0.1%
5 g
Rx only



# PRINCIPAL DISPLAY PANEL for 5 g Aluminum Tube Carton Label

NDC 70752-140-17 Triamcinolone Acetonide Dental Paste USP, 0.1% 5 g Rx only



#### TRIAMCINOLONE ACETONIDE

triamcinolone acetonide paste

	nation

Product Type HUMAN PRESCRIPTION DRUG Item Code (Source) NDC:70752-140

**Route of Administration** DENTAL

## **Active Ingredient/Active Moiety**

Ingredient Name Basis of Strength Strength

**TRIAMCINOLONE ACETONIDE** (UNII: F446C597KA) (TRIAMCINOLONE ACETONIDE TR - UNII:F446C597KA)

TRIAMCINOLONE 1 mg
ACETONIDE in 1 g

Inactive Ingredients			
Ingredient Name	Strength		
GELATIN (UNII: 2G86QN327L)			
PECTIN (UNII: 89NA02M4RX)			
CARBOXYMETHYLCELLULOSE SODIUM (UNII: K6790BS311)			

HIGH DENSITY POLYETHYLENE (UNII: UG00KM4WR7)	
MINERAL OIL (UNII: T5L8T28FGP)	

Product Characteristics			
Color	BROWN (Light beige)	Score	
Shape		Size	
Flavor		Imprint Code	
Contains			

P	Packaging				
#	Item Code	Package Description	Marketing Start Date	Marketing End Date	
1	NDC:70752-140- 16	1 in 1 CARTON	01/15/2023		
1		5 g in 1 TUBE; Type 0: Not a Combination Product			
2	NDC:70752-140- 17	1 in 1 CARTON	01/15/2023		
2		5 g in 1 TUBE; Type 0: Not a Combination Product			

Marketing Information			
Marketing Category	Application Number or Monograph Citation	Marketing Start Date	Marketing End Date
ANDA	ANDA214582	01/15/2023	

# Labeler - QUAGEN PHARMACEUTICALS LLC (073645339)

# **Registrant - QUAGEN PHARMACEUTICALS LLC (073645339)**

Establishment				
Name	Address	ID/FEI	<b>Business Operations</b>	
QUAGEN PHARMACEUTICALS LLC		080281331	MANUFACTURE(70752-140) , PACK(70752-140)	

Revised: 2/2023 QUAGEN PHARMACEUTICALS LLC