#### DOXERCALCIFEROL- doxercalciferol injection, solution Amneal Pharmaceuticals LLC

-	-				

(5.4)

HIGHLIGHTS C	F PRESCRIBING	INFORMATION
--------------	---------------	-------------

These highlights do not include all the information needed to use DOXERCALCIFEROL INJECTION safely and effectively. See full prescribing information for DOXERCALCIFEROL INJECTION.

INJECTION.
DOXERCALCIFEROL injection, for intravenous use Initial U.S. Approval: 1999INDICATIONS AND USAGE
Doxercalciferol is a synthetic vitamin D <sub>2</sub> analog:  • Doxercalciferol injection is indicated for the treatment of secondary hyperparathyroidism in adult patients with CKD on dialysis. (1)
<ul> <li>DOSAGE AND ADMINISTRATION</li> <li>Before initiating treatment, ensure serum calcium is not above the upper limit of normal. (2.1)</li> <li>Dosage for doxercalciferol injection in patients with CKD on dialysis: Initiate dosing at 4 mcg by bolus intravenous administration three times weekly at the end of dialysis (no more frequently than every other day). Maximum dose is 18 mcg weekly. (2.4)</li> <li>Target the maintenance dose of doxercalciferol injection to intact parathyroid hormone (PTH) levels within the desired therapeutic range and serum calcium within normal limits. (2)</li> <li>See Full Prescribing Information for dose titration, laboratory monitoring, and important administration instructions. (2)</li> </ul>
DOSAGE FORMS AND STRENGTHS
Injection: (3)  • 2 mcg/mL single-dose vial  • 4 mcg/2 mL (2 mcg/mL) single-dose vial
CONTRAINDICATIONS
<ul> <li>Hypercalcemia (4)</li> <li>Vitamin D toxicity (4)</li> <li>Know hypersensitivity to doxercalciferol or any of the inactive ingredients of doxercalciferol injection. (4)</li> <li>WARNINGS AND PRECAUTIONS</li> </ul>
<ul> <li>Hypercalcemia: Can occur during treatment with doxercalciferol and can lead to cardiac arrhythmias and seizures. Severe hypercalcemia may require emergency attention. Risk may be increased when used concomitantly with high dose calcium preparations, thiazide diuretics, or vitamin D compounds. Monitor serum calcium prior to initiation and during treatment and adjust dose accordingly. (2, 5.1)</li> <li>Digitalis Toxicity: Hypercalcemia increases the risk of digitalis toxicity. In patients using digitalis compounds, monitor serum calcium and patients for signs and symptoms of digitalis toxicity. Increase frequency of monitoring when initiating or adjusting the dose of doxercalciferol. (5.2)</li> <li>Serious Hypersensitivity Reactions: Anaphylaxis, with symptoms of angioedema, hypotension, unresponsiveness, chest discomfort, shortness of breath, and cardiopulmonary arrest, has been</li> </ul>

------ ADVERSE REACTIONS

The most common adverse reactions in patients with CKD on dialysis (incidence > 5%) were headache, malaise, edema, nausea/vomiting, dyspnea, dizziness, pruritus, and bradycardia. (6.1)

reported in hemodialysis patients after administration of doxercalciferol. Monitor patients upon

treatment initiation for hypersensitivity reactions. Should a reaction occur, discontinue and treat. (5.3) <u>Adynamic Bone Disease</u>: May develop and increase risk of fractures if intact PTH levels are suppressed to abnormally low levels. Monitor intact PTH levels to avoid oversuppression and adjust dose if needed.

To report SUSPECTED ADVERSE REACTIONS, contact Amneal Pharmaceuticals at 1-877-835-5472 or FDA at 1-800-FDA-1088 or www.fda.gov/medwatch.

------DRUG INTERACTIONS ------

- <u>Cytochrome P450 inhibitors</u>: Formation of the active doxercalciferol moiety may be hindered and may necessitate dosage adjustment. Monitor intact PTH and serum calcium concentrations closely. (7)
- <u>Enzyme inducers</u>: Formation of the active doxercalciferol moiety may be affected and may necessitate dosage adjustment. Monitor intact PTH and serum calcium concentrations closely. (7)
- <u>Magnesium-containing products</u>: Combined use may cause hypermagnesemia. Monitor serum magnesium concentrations more frequently and adjust dose as needed. (7)

#### See 17 for PATIENT COUNSELING INFORMATION.

Revised: 12/2019

#### **FULL PRESCRIBING INFORMATION: CONTENTS\***

#### 1 INDICATIONS AND USAGE

#### 2 DOSAGE AND ADMINISTRATION

- 2.1 Prior to Initiation of Doxercalciferol Injection
- 2.4 Important Administration Instructions for Doxercalciferol Injection
- 2.5 Dosage Recommendations for Doxercalciferol Injection in Patients with CKD on Dialysis
- 2.6 Drug Interactions that May Require Dosage Adjustments of Doxercalciferol Injection

#### 3 DOSAGE FORMS AND STRENGTHS

#### 4 CONTRAINDICATIONS

#### **5 WARNINGS AND PRECAUTIONS**

- 5.1 Hypercalcemia
- 5.2 Digitalis Toxicity
- 5.3 Serious Hypersensitivity Reactions
- 5.4 Adynamic Bone Disease

#### 6 ADVERSE REACTIONS

- 6.1 Clinical Trials Experience
- 6.2 Postmarketing Experience

#### 7 DRUG INTERACTIONS

#### **8 USE IN SPECIFIC POPULATIONS**

- 8.1 Pregnancy
- 8.2 Lactation
- 8.4 Pediatric Use
- 8.5 Geriatric Use
- 8.6 Hepatic Impairment

#### 10 OVERDOSAGE

#### 11 DESCRIPTION

#### 12 CLINICAL PHARMACOLOGY

- 12.1 Mechanism of Action
- 12.3 Pharmacokinetics

#### 13 NONCLINICAL TOXICOLOGY

13.1 Carcinogenesis, Mutagenesis, Impairment of Fertility

#### 14 CLINICAL STUDIES

14.3 Clinical Studies of Doxercalciferol Injection in Patients with CKD on Dialysis

#### 16 HOW SUPPLIED/STORAGE AND HANDLING

#### 17 PATIENT COUNSELING INFORMATION

\* Sections or subsections omitted from the full prescribing information are not listed.

#### **FULL PRESCRIBING INFORMATION**

#### 1 INDICATIONS AND USAGE

• Doxercalciferol injection is indicated for the treatment of secondary hyperparathyroidism in adult patients with CKD on dialysis.

#### **2 DOSAGE AND ADMINISTRATION**

#### 2.1 Prior to Initiation of Doxercalciferol Injection

• Ensure serum calcium is not above the upper limit of normal before initiating treatment with doxercalciferol injection [see Warnings and Precautions (5.1)].

#### 2.4 Important Administration Instructions for Doxercalciferol Injection

- Administer doxercalciferol injection intravenously as a bolus dose at the end of dialysis.
- Inspect doxercalciferol injection visually prior to administration; the solution should appear clear and colorless. Do not use if the solution is not clear or particles are present.
- After initial vial use:
  - discard unused portion of the single-dose vial [see How Supplied/Storage and Handling (16)].

# 2.5 Dosage Recommendations for Doxercalciferol Injection in Patients with CKD on Dialysis

- Initiate doxercalciferol injection at a dose of 4 mcg given by bolus intravenous administration three times weekly at the end of dialysis (no more frequently than every other day).
- Target the maintenance dose of doxercalciferol injection to intact parathyroid hormone (PTH) levels within the desired therapeutic range and serum calcium within normal limits.
- Monitor serum calcium, phosphorus, and intact PTH levels weekly after initiation of therapy or dose adjustment.
- Titrate the dose of doxercalciferol injection based on intact PTH. The dose may be increased at 8-week intervals by 1 mcg to 2 mcg if intact PTH is not lowered by 50% and fails to reach the target range. The maximum dose is 18 mcg weekly. Prior to raising the dose, ensure serum calcium is within normal limits.
- Suspend or decrease the dose if intact PTH is persistently and abnormally low to reduce the risk of adynamic bone disease [see Warnings and Precautions (5.4)] or if serum calcium is consistently above the normal range to reduce the risk of hypercalcemia [see Warnings and Precautions (5.1)]. If suspended, the drug should be restarted one week later at a dose that is at least 1 mcg lower.

#### 2.6 Drug Interactions that May Require Dosage Adjustments of

#### **Doxercalciferol Injection**

- Increased monitoring of serum calcium and dose adjustment of doxercalciferol injection may be necessary when given concomitantly with drugs that may increase the risk of hypercalcemia [see Drug Interactions (7)].
- Increased monitoring of both serum calcium and intact PTH as well as dose adjustment of doxercalciferol injection may be necessary when given concomitantly with cytochrome P450 inhibitors or enzyme inducers [see Drug Interactions (7)].

#### 3 DOSAGE FORMS AND STRENGTHS

Injection: Sterile, clear and colorless aqueous solution available as follows:

- 2 mcg/mL single-dose vial
- 4 mcg/2 mL (2 mcg/mL) single-dose vial

#### 4 CONTRAINDICATIONS

Doxercalciferol is contraindicated in patients with:

- Hypercalcemia [see Warnings and Precautions (5.1)]
- Vitamin D toxicity [see Warnings and Precautions (5.1)]
- Known hypersensitivity to doxercalciferol or any of the inactive ingredients of doxercalciferol injection; serious hypersensitivity reactions including anaphylaxis and angioedema have been reported [see Warnings and Precautions (5.3), Adverse Reactions (6.2)].

#### **5 WARNINGS AND PRECAUTIONS**

#### 5.1 Hypercalcemia

Hypercalcemia may occur during doxercalciferol treatment. Acute hypercalcemia may increase the risk of cardiac arrhythmias and seizures and may potentiate the effect of digitalis on the heart [see Warnings and Precautions (5.2)]. Chronic hypercalcemia can lead to generalized vascular calcification and other soft-tissue calcification. Severe hypercalcemia may require emergency attention.

Hypercalcemia may be exacerbated by concomitant administration of high doses of calcium-containing preparations, thiazide diuretics, or other vitamin D compounds [see Drug Interactions (7)]. In addition, high intake of calcium and phosphate concomitantly with vitamin D compounds may lead to hypercalciuria and hyperphosphatemia. Patients with a history of hypercalcemia prior to initiating therapy may be at increased risk for development of hypercalcemia with doxercalciferol. In these circumstances, frequent serum calcium monitoring and doxercalciferol dose adjustments may be required.

When initiating doxercalciferol or adjusting doxercalciferol dose, measure serum calcium frequently (weekly in patients with CKD on dialysis). Once a maintenance dose has been established, measure serum calcium monthly for 3 months and then every 3 months. If hypercalcemia occurs, reduce the dose or discontinue doxercalciferol until serum calcium is normal [see Dosage and Administration (2)].

Inform patients about the symptoms of elevated calcium (feeling tired, difficulty thinking clearly, loss of appetite, nausea, vomiting, constipation, increased thirst, increased

urination and weight loss) and instruct them to report new or worsening symptoms when they occur.

#### 5.2 Digitalis Toxicity

Doxercalciferol can cause hypercalcemia [see Warnings and Precautions (5.1)] which increases the risk of digitalis toxicity. In patients using doxercalciferol concomitantly with digitalis compounds, monitor both serum calcium and patients for signs and symptoms of digitalis toxicity. Increase the frequency of monitoring when initiating or adjusting the dose of doxercalciferol [see Drug Interactions (7)].

#### 5.3 Serious Hypersensitivity Reactions

Serious hypersensitivity reactions, including fatal outcome, have been reported post marketing in patients on hemodialysis following administration of doxercalciferol injection. Hypersensitivity reactions include anaphylaxis with symptoms of angioedema (involving face, lips, tongue and airways), hypotension, unresponsiveness, chest discomfort, shortness of breath, and cardiopulmonary arrest. These reactions may occur separately or together.

Monitor patients receiving doxercalciferol upon initiation of treatment for hypersensitivity reactions. Should a hypersensitivity reaction occur, discontinue doxercalciferol, monitor and treat if indicated [see Contraindications (4)].

#### 5.4 Adynamic Bone Disease

Adynamic bone disease with subsequent increased risk of fractures may develop if intact PTH levels are suppressed by doxercalciferol to abnormally low levels. Monitor intact PTH levels to avoid oversuppression and adjust the doxercalciferol dose, if needed [see Dosage and Administration (2)].

#### **6 ADVERSE REACTIONS**

The following adverse reactions are discussed in greater detail in another section of the label:

- Hypercalcemia [see Warnings and Precautions (5.1)]
- Serious Hypersensitivity Reactions [see Warnings and Precautions (5.3)]
- Adynamic Bone Disease [see Warnings and Precautions (5.4)]

#### 6.1 Clinical Trials Experience

Because clinical trials are conducted under widely varying conditions, adverse reaction rates observed in the clinical trials of a drug cannot be directly compared to rates in the clinical trials of another drug and may not reflect the rates observed in practice.

#### <u>Doxercalciferol Capsules</u>

Adverse reactions in patients with CKD on dialysis

Doxercalciferol capsules have been evaluated in two placebo-controlled, double-blind studies in patients with CKD on hemodialysis. Patients were treated with doxercalciferol capsules (n=61) or placebo (n=61). After randomization to two groups, eligible patients underwent an 8-week washout period during which no vitamin D derivatives were

administered to either group. Subsequently, all patients received doxercalciferol capsules in an open-label fashion for 16 weeks followed by a double-blind period of 8 weeks during which patients received either doxercalciferol capsules or placebo. Adverse reactions occurring in the doxercalciferol capsule groups at a frequency of 2% or greater, and more frequently than in the placebo group are presented in Table 2.

Table 2: Adverse Reactions Occurring in ≥ 2% Doxercalciferol Capsule-Treated Patients with CKD on Dialysis and Greater than Placebo in Two Double-Blind Clinical Studies

	Doxercalciferol	Placebo
Adverse Reaction*	(n=61)	(n=61)
	%	%
Edema	34	21
Malaise	28	20
Headache	28	18
Nausea/Vomiting	21	20
Dizziness	12	10
Dyspnea	12	7
Pruritus	8	7
Bradycardia	7	5
Anorexia	5	3
Dyspepsia	5	2
Arthralgia	5	0
Weight increase	5	0
Abscess	3	0
Sleep disorder	3	0
* A nationt who reported the	e same medical term more than o	nce was counted only once

<sup>\*</sup> A patient who reported the same medical term more than once was counted only once for that medical term.

#### **Doxercalciferol Injection**

Adverse reactions in patients with CKD on hemodialysis

Doxercalciferol injection has been studied in 70 patients with CKD on hemodialysis in two 12-week, open-label, single-arm, multicenter studies [see Clinical Studies (14.3)]. The incidence of hypercalcemia and hyperphosphatemia increased during therapy with doxercalciferol injection. Patients with higher pretreatment serum levels of calcium (> 10.5 mg/dL) or phosphorus (> 6.9 mg/dL) were more likely to experience hypercalcemia or hyperphosphatemia.

There was no placebo group included in the studies of doxercalciferol injection. Adverse reactions in patients with CKD on hemodialysis receiving doxercalciferol injection are expected to be similar to those reported in placebo-controlled studies of doxercalciferol capsules presented in Table 2.

#### **6.2 Postmarketing Experience**

The following adverse reactions have been identified during postapproval use of doxercalciferol injection. Because these reactions are reported voluntarily from a population of uncertain size, it is not always possible to estimate their frequency or to

establish a causal relationship to drug exposure.

Hypersensitivity reactions, including fatal outcome, have been reported in patients on hemodialysis following administration of doxercalciferol injection. Hypersensitivity reactions include anaphylaxis with symptoms of angioedema (involving face, lips, tongue and airways), hypotension, unresponsiveness, chest discomfort, shortness of breath, cardiopulmonary arrest, pruritus, and skin burning sensation.

#### 7 DRUG INTERACTIONS

Tables 3 include clinically significant drug interactions with doxercalciferol injection.

Table 3: Clinically Significant Drug Interactions with Doxercalciferol Injection

<b>Drugs that</b>	May Increase the Risk of Hypercalcemia
	Concomitant administration of high doses of calcium-containing
Clinical	preparations or other vitamin D compounds may increase the risk of
Impact	hypercalcemia. Thiazide diuretics are known to induce hypercalcemia by
	reducing excretion of calcium in the urine.
Examples	Calcium-containing products, other vitamin D compounds or thiazide diuretics
Intervention	Monitor serum calcium concentrations more frequently and adjust
iiitei veiitioii	doxercalciferol dose as needed [see Warnings and Precautions (5.1)].
Digitalis Co	mpounds
Clinical	Doxercalciferol can cause hypercalcemia which can potentiate the risk of
Impact	digitalis toxicity.
	Monitor patients for signs and symptoms of digitalis toxicity and increase
Intervention	frequency of serum calcium monitoring when initiating or adjusting the dose
irrter veritiori	of doxercalciferol in patients receiving digitalis compounds [see Warnings
	and Precautions (5.2)].
Cytochron	ne P450 Inhibitors
	Doxercalciferol is activated by CYP 27 in the liver. Cytochrome P450
Clinical	inhibitors may inhibit the 25-hydroxylation of doxercalciferol and thus
Impact	reduce the formation of active doxercalciferol moiety [see Clinical
	Pharmacology (12.3)].
Examples	Ketoconazole and erythromycin
•	If a patient initiates or discontinues therapy with a cytochrome P450
	inhibitor, dose adjustment of doxercalciferol may be necessary. Monitor
	intact PTH and serum calcium concentrations closely.
Enzyme Inc	ducers
Clinical	Doxercalciferol is activated by CYP 27 in the liver. Enzyme inducers may
	affect the 25-hydroxylation of doxercalciferol [see Clinical Pharmacology
Impact	(12.3)].
Examples	Glutethimide and phenobarbital
	If a patient initiates or discontinues therapy with an enzyme inducer, dose
	adjustment of doxercalciferol may be necessary. Monitor intact PTH and
	serum calcium concentrations closely.
	n-containing Products
	Concomitant administration of doxercalciferol and high doses of
א וומורטו	· · · · · · · · · · · · · · · · · · ·

umpact	magnesium-containing products may increase the risk of hypermagnesemia.
	Magnesium-containing products such as antacids
Intervention	Avoid use of magnesium-containing products and doxercalciferol in patients on chronic renal dialysis.

#### **8 USE IN SPECIFIC POPULATIONS**

#### 8.1 Pregnancy

#### Risk Summary

The limited available data with doxercalciferol in pregnant women are insufficient to identify a drug-associated risk for major birth defects, miscarriage or adverse maternal or fetal outcomes. There are risks to the mother and fetus associated with chronic kidney disease in pregnancy [see Clinical Considerations]. In reproduction studies in rats and rabbits administered doxercalciferol during organogenesis at up to 20 mcg/kg/day and 0.1 mcg/kg/day, respectively (approximately 25 times (rats) and less than (rabbits) the maximum recommended human oral dose of 60 mcg/week based on mcg/m² body surface area), no adverse developmental effects were observed [see Data].

The estimated background risk of major birth defects and miscarriage for the indicated population is unknown. In the U.S. general population, the estimated background risk of major birth defects and miscarriage in clinically recognized pregnancies is 2% to 4% and 15% to 20%, respectively.

#### **Clinical Considerations**

Disease-associated maternal and/or embryo/fetal risk

Chronic kidney disease in pregnancy increases the risk for maternal hypertension and preeclampsia, miscarriage, preterm delivery polyhydramnios, stillbirth, and low-birthweight infants.

#### Data

#### Animal data

There were no adverse effects on fetal development when doxercalciferol was administered at doses up to 20 mcg/kg/day in pregnant rats or doses up to 0.1 mcg/kg/day in pregnant rabbits during the period of organogenesis.

#### 8.2 Lactation

#### Risk Summary

There is no information available on the presence of doxercalciferol in human milk, the effects of the drug on the breastfed infant, or the effects of the drug on milk production. Infants exposed to doxercalciferol through breast milk should be monitored for signs and symptoms of hypercalcemia [see Clinical Considerations].

The developmental and health benefits of breastfeeding should be considered along with the mother's clinical need for doxercalciferol and any potential adverse effects on the breastfed child from doxercalciferol or from the underlying maternal condition.

#### Clinical Considerations

Infants exposed to doxercalciferol injection through breast milk should be monitored for signs and symptoms of hypercalcemia, including seizures, vomiting, constipation and weight loss. Monitoring of serum calcium in the infant should be considered.

#### 8.4 Pediatric Use

Safety and efficacy of doxercalciferol in pediatric patients have not been established.

#### 8.5 Geriatric Use

Clinical studies of doxercalciferol did not include sufficient numbers of patients 65 years or over to determine whether they respond differently from younger subjects. In general, dose selection for an elderly patient should be cautious, usually starting at the low end of the dosing range, reflecting the greater frequency of decreased hepatic or cardiac function, and of concomitant disease or other drug therapy.

#### 8.6 Hepatic Impairment

Patients with hepatic impairment may not metabolize doxercalciferol appropriately. More frequent monitoring of intact PTH, calcium, and phosphorus levels should be done in patients with hepatic impairment.

#### **10 OVERDOSAGE**

Overdosage of doxercalciferol may lead to hypercalcemia, hypercalciuria, and hyperphosphatemia [see Warnings and Precautions (5.1)]. The treatment of acute overdosage should consist of supportive measures and discontinuation of doxercalciferol administration. Serum calcium levels should be measured until normal. Based on similarities between doxercalciferol and its active metabolite,  $1\alpha$ ,25-(OH)<sub>2</sub>D<sub>2</sub>, it is expected that doxercalciferol is not removed from the blood by dialysis.

#### 11 DESCRIPTION

Doxercalciferol injection contains doxercalciferol, which is a synthetic vitamin  $D_2$  analog. Doxercalciferol undergoes metabolic activation *in vivo* to form  $1\alpha,25$ -dihydroxyvitamin  $D_2$  ( $1\alpha,25$ -(OH) $_2D_2$ ), a naturally occurring, biologically active form of vitamin  $D_2$ .

Doxercalciferol, USP is a colorless crystalline compound with a calculated molecular weight of 412.66 and a molecular formula of  $C_{28}H_{44}O_2$ . It is soluble in oils and organic solvents, but is relatively insoluble in water. Chemically, doxercalciferol is  $(1\alpha,3\beta,5Z,7E,22E)-9,10$ -secoergosta-5,7,10(19),22-tetraene-1,3-diol. The structural formula is:

Doxercalciferol injection 1 mL single-dose vials contain 2 mcg/mL of doxercalciferol, USP. Doxercalciferol injection 2 mL single-dose vials contain 4 mcg/2 mL (2 mcg/mL) of doxercalciferol, USP. Each milliliter (mL) of solution contains 2 mcg doxercalciferol, USP and the following inactive ingredients: butylated hydroxytoluene (0.02 mg); disodium edetate (1.1 mg); ethanol, 100% (0.05 mL); polysorbate 20 (10 mg); sodium chloride (1.5 mg); sodium phosphate dibasic, heptahydrate (14.4 mg); and sodium phosphate monobasic, monohydrate (1.8 mg).

#### 12 CLINICAL PHARMACOLOGY

#### 12.1 Mechanism of Action

Doxercalciferol is a synthetic vitamin  $D_2$  analog that requires metabolic activation to form the active  $1\alpha,25$ - $(OH)_2D_2$  metabolite, which binds to the vitamin D receptor (VDR) to result in the selective activation of vitamin D responsive pathways. Vitamin D and doxercalciferol have been shown to reduce PTH levels by inhibiting PTH synthesis and secretion.

#### 12.3 Pharmacokinetics

#### **Absorption**

In healthy volunteers, peak blood levels of  $1\alpha,25$ -(OH) $_2$ D $_2$ , the major metabolite of doxercalciferol, are attained at 8 hours after a single intravenous dose of doxercalciferol.

#### Elimination

The mean elimination half-life of  $1\alpha$ ,25-(OH)<sub>2</sub>D<sub>2</sub> after an oral dose is approximately 32 to 37 hours with a range of up to 96 hours.

#### Metabolism

Doxercalciferol is activated by CYP 27 in the liver to form  $1\alpha,25$ -(OH) $_2$ D $_2$  (major metabolite) and  $1\alpha,24$ - dihydroxyvitamin D $_2$  (minor metabolite). Activation of doxercalciferol does not require the involvement of the kidneys.

#### **Specific Populations**

Patients with renal impairment

The mean elimination half-life of  $1\alpha,25$ - $(OH)_2D_2$  in patients with end-stage renal disease (ESRD) and in healthy volunteers appears to be similar following an oral dose. Hemodialysis causes a temporary increase in  $1\alpha,25$ - $(OH)_2D_2$  mean concentrations, presumably due to volume contraction.  $1\alpha,25$ - $(OH)_2D_2$  is not removed from blood during hemodialysis.

#### 13 NONCLINICAL TOXICOLOGY

#### 13.1 Carcinogenesis, Mutagenesis, Impairment of Fertility

In a 104-week carcinogenicity study in rats, there was an increased incidence of benign and malignant adrenal pheochromocytomas in both males and females at oral doses of 0.04, 0.13, and 0.39 mcg/kg/day (less than the maximum recommended human oral dose of 60 mcg/week based on mcg/m² body surface area). This increased incidence of pheochromocytomas in rats may be due to altered calcium homeostasis by doxercalciferol. No evidence of genetic toxicity was observed in an *in vitro* bacterial mutagenicity assay (Ames test) or a mouse lymphoma gene mutation assay. Doxercalciferol caused structural chromatid and chromosome aberrations in an *in vitro* human lymphocyte clastogenicity assay with metabolic activation. However, doxercalciferol was negative in an *in vivo* mouse micronucleus clastogenicity assay.

Doxercalciferol had no effect on male or female fertility in rats at oral doses up to 2.5 mcg/kg/day (approximately 3 times the maximum recommended human oral dose of 60 mcg/week based on mcg/m<sup>2</sup> body surface area).

#### 14 CLINICAL STUDIES

# 14.3 Clinical Studies of Doxercalciferol Injection in Patients with CKD on Dialysis

The safety and effectiveness of doxercalciferol injection were evaluated in two openlabel, single-arm, multicenter clinical studies (Study C and Study D) in a total of 70 patients with CKD on hemodialysis. Patients in Study C were an average age of 54 years (range: 23 to 73), were 50% male, and were 61% African-American, 25% Caucasian, and 14% Hispanic, and had been on hemodialysis for an average of 65 months. Patients in Study D were an average age of 51 years (range: 28 to 76), were 48% male, and 100% African-American and had been on hemodialysis for an average of 61 months. This group of 70 of the 138 patients who had been treated with doxercalciferol capsules in prior clinical studies (Study A and Study B) received doxercalciferol injection in an openlabel fashion for 12 weeks following an 8-week washout (control) period. Dosing of doxercalciferol injection was initiated at the rate of 4 mcg administered at the end of each dialysis session (3 times weekly) for a total of 12 mcg per week. The dosage of doxercalciferol was adjusted to achieve intact PTH levels (measured weekly) within a targeted range of 150 pg/mL to 300 pg/mL. The dosage was increased by 2 mcg per dialysis session after 8 weeks of treatment if the intact PTH levels remained above 300 pg/mL and were greater than 50% of baseline levels. The maximum dosage was limited to 18 mcg per week. If at any time during the study intact PTH fell below 150 pg/mL,

doxercalciferol injection was immediately suspended and restarted at a lower dosage the following week. Mean weekly doses ranged from ranged from 9 mcg to 13 mcg in Study C and ranged from 9 mcg to 12 mcg in Study D.

Fifty-two (74%) of the 70 patients who were treated with doxercalciferol injection achieved intact PTH levels  $\leq$  300 pg/mL. Forty-one (59%) of these patients exhibited plasma intact PTH levels  $\leq$  300 pg/mL on at least 3 occasions. Thirty-six (51%) patients had plasma intact PTH levels < 150 pg/mL on at least one occasion during study participation. Decreases in plasma intact PTH from baseline values were calculated using as baseline the average of the last 3 values obtained during the 8-week washout period and are displayed in Table 6.

Table 6: Intact PTH Summary Data for Patients with CKD on Dialysis Receiving Doxercalciferol Injection in Studies C and D

Intact PTH Level	Study C (n=28)	Study D (n=42)	Combined Protocols (n=70)
Baseline (Mean of			
Weeks -2, -1, and 0)			
Mean (SE)	698 (60)	762 (65)	736 (46)
Median	562	648	634
On-treatment (Week 12*)			
Mean (SE)	406 (63)	426 (60)	418 (43)
Median	311	292	292
Change from Baseline <sup>†</sup>			
Mean (SE)	-292 (55)	-336 (41)	-318 (33)
Median	-274	-315	-304
P-value <sup>‡</sup>	0.004	0.001	<0.001
* Values were carried for the street to the treatment intact PTH			udy for 10 weeks

Doxercalciferol treatment resulted in at least 30% reduction from baseline in mean intact PTH levels during the 12-week open-label treatment period in more than 92% of the 70

#### 16 HOW SUPPLIED/STORAGE AND HANDLING

#### **How Supplied**

treated patients.

Doxercalciferol Injection is a sterile, clear, colorless solution supplied in 2 mL amber glass vials containing **4 mcg** doxercalciferol in 2 mL of solution or **2 mcg** in 1 mL of solution, The closure consists of a fluorocarbon-coated chlorobutyl stopper, with an aluminum seal and either a yellow (4 mcg/2 mL) or purple (2 mcg/mL) plastic flip-off cap.

It is available as follows:

# Wilcoxon one-sample test

#### 2 mcg/mL, 1 mL

1 mL, Single-dose Vial:

25 Single-dose Vials in a Carton NDC 70121-1393-6 50 Single-dose Vials in a Carton: NDC 70121-1393-5

#### 2 mcg/mL, 2 mL

2 mL, Single-dose Vial:
25 Single-dose Vials in a Carton:
NDC 70121-1392-1
NDC 70121-1392-6
NDC 70121-1392-5

#### **Storage and Handling**

Store at 20° to 25°C (68° to 77°F); excursions permitted between 15° to 30°C (59° to 86°F) [see USP Controlled Room Temperature]. Discard unused portion.

Protect from light. Store unopened vial in original carton.

#### 17 PATIENT COUNSELING INFORMATION

#### **Hypercalcemia**

Advise patients to contact a health care provider if they develop symptoms of elevated calcium (e.g., feeling tired, difficulty thinking clearly, loss of appetite, nausea, vomiting, constipation, increased thirst, increased urination and weight loss) [see Warnings and Precautions (5.1)].

#### **Hypersensitivity**

Inform patients that hypersensitivity reactions can occur with doxercalciferol [see Warnings and Precautions (5.3)].

#### <u>Monitoring</u>

Inform patients that they will need routine monitoring of laboratory parameters such as calcium and intact PTH while receiving doxercalciferol. Inform patients that more frequent monitoring is necessary during the initiation of therapy, following dose changes or when potentially interacting medications are started or discontinued [see Dosage and Administration (2), Drug Interactions (7)].

#### **Drug Interactions**

Advise patients to inform their physician of all medications, including prescription and nonprescription drugs, and supplements they are taking. Advise patients to also inform their physician that they are receiving doxercalciferol if a new medication is prescribed [see Drug Interactions (7)].

#### Manufactured by:

Amneal Pharmaceuticals Pvt. Ltd. Parenteral Unit

Ahmedabad 382213, INDIA

Distributed by:

#### **Amneal Pharmaceuticals LLC**

Bridgewater, NJ 08807

Rev. 12-2019-03

PRINCIPAL DISPLAY PANEL

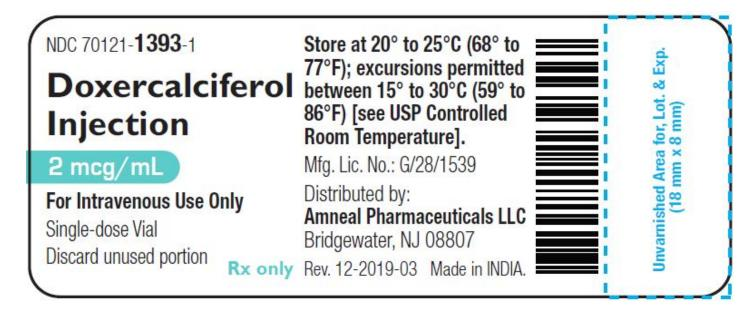
NDC 70121-1393-1

Doxercalciferol Injection, 2 mcg/mL

Rx Only

Vial Label

Amneal Pharmaceuticals LLC



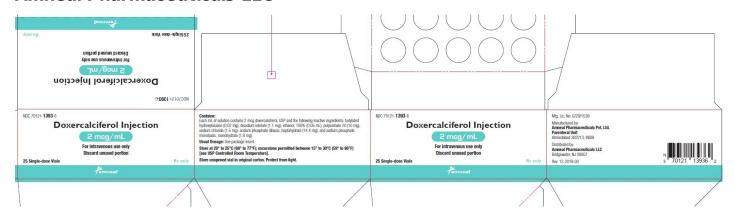
NDC 70121-1393-6

Doxercalciferol Injection, 2 mcg/mL

**Rx Only** 

25 single-dose Vial in a Carton

#### Amneal Pharmaceuticals LLC



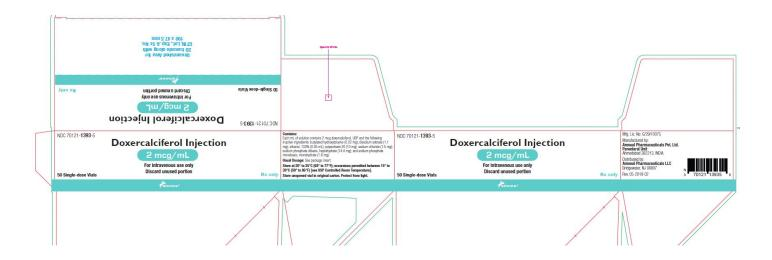
NDC 70121-1393-5

Doxercalciferol Injection, 2 mcg/mL

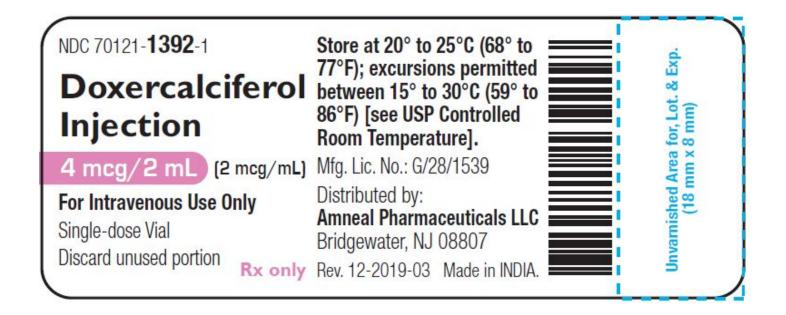
**Rx Only** 

50 single-dose Vial in a Carton

#### **Amneal Pharmaceuticals LLC**



NDC 70121-1392-1
Doxercalciferol Injection, 4 mcg/2 mL
Rx Only
Vial Label
Amneal Pharmaceuticals LLC



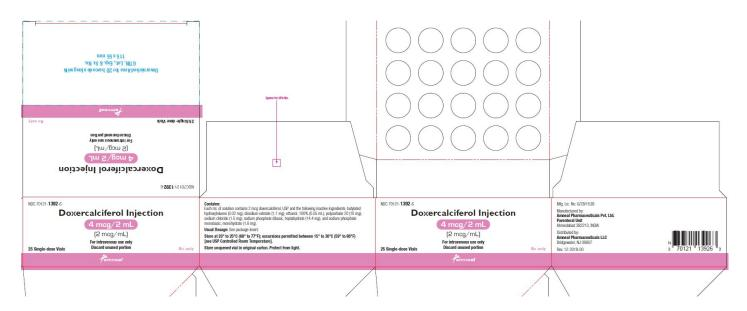
NDC 70121-1392-6

Doxercalciferol Injection, 4 mcg/2 mL

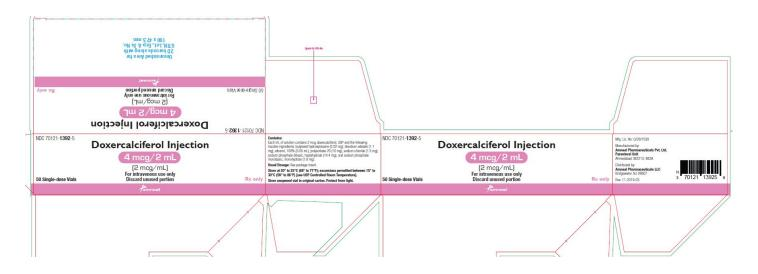
Rx Only

25 single-dose Vial in a Carton

AmnealPharmaceuticals LLC



# NDC 70121-1392-5 Doxercalciferol Injection, 4 mcg/2 mL Rx Only 50 single-dose Vial in a Carton AmnealPharmaceuticals LLC



# DOXERCALCIFEROL doxercalciferol injection, solution Product Information Product Type HUMAN PRESCRIPTION DRUG Item Code (Source) NDC:70121-1393 Route of Administration INTRAVENOUS Active Ingredient/Active Moiety Ingredient Name Basis of Strength Strength

Inactive Ingredients				
Ingredient Name	Strength			
ALCOHOL (UNII: 3K9958V90M)				
POLYSORBATE 20 (UNII: 7T1F30V5YH)				
SODIUM CHLORIDE (UNII: 451W47IQ8X)				
BUTYLATED HYDROXYTOLUENE (UNII: 1P9D0Z171K)				
SODIUM PHOSPHATE, DIBASIC, HEPTAHYDRATE (UNII: 70WT22SF4B)				
SODIUM PHOSPHATE, MONOBASIC, MONOHYDRATE (UNII: 593YOG76RN)				
EDETATE DISODIUM (UNII: 7FLD91C86K)				

P	Packaging					
#	Item Code	Package Description	Marketing Start Date	Marketing End Date		
1	NDC:70121- 1393-5	50 in 1 CARTON	05/24/2017			
1	NDC:70121- 1393-1	1 mL in 1 VIAL, SINGLE-DOSE; Type 0: Not a Combination Product				
2	NDC:70121- 1393-6	25 in 1 CARTON	05/24/2017			
2	NDC:70121- 1393-1	1 mL in 1 VIAL, SINGLE-DOSE; Type 0: Not a Combination Product				

Marketing Information				
Marketing Category	Application Number or Monograph Citation	Marketing Start Date	Marketing End Date	
ANDA	ANDA208974	05/24/2017		

### **DOXERCALCIFEROL**

doxercalciferol injection, solution

Product Information					
Product Type	HUMAN PRESCRIPTION DRUG	Item Code (Source)	NDC:70121-1392		
Route of Administration	INTRAVENOUS				

Active Ingredient/Active Moiety					
Ingredient Name	<b>Basis of Strength</b>	Strength			
<b>DOXERCALCIFEROL</b> (UNII: 3DIZ9LF5Y9) (DOXERCALCIFEROL - UNII:3DIZ9LF5Y9)	DOXERCALCIFEROL	4 ug in 2 mL			

l	Inactive Ingredients	
ı	Ingredient Name	Strength

ALCOHOL (UNII: 3K9958V90M)	
POLYSORBATE 20 (UNII: 7T1F30V5YH)	
SODIUM CHLORIDE (UNII: 451W47IQ8X)	
BUTYLATED HYDROXYTOLUENE (UNII: 1P9D0Z171K)	
SODIUM PHOSPHATE, DIBASIC, HEPTAHYDRATE (UNII: 70WT22SF4B)	
SODIUM PHOSPHATE, MONOBASIC, MONOHYDRATE (UNII: 593YOG76RN)	
EDETATE DISODIUM (UNII: 7FLD91C86K)	

P	Packaging						
#	Item Code	Package Description	Marketing Start Date	Marketing End Date			
1	NDC:70121- 1392-6	25 in 1 CARTON	05/24/2017				
1	NDC:70121- 1392-1	2 mL in 1 VIAL, SINGLE-DOSE; Type 0: Not a Combination Product					
2	NDC:70121- 1392-5	50 in 1 CARTON	05/24/2017				
2	NDC:70121- 1392-1	2 mL in 1 VIAL, SINGLE-DOSE; Type 0: Not a Combination Product					

Marketing Information				
Marketing Category	Application Number or Monograph Citation	Marketing Start Date	Marketing End Date	
ANDA	ANDA208974	05/24/2017		

## Labeler - Amneal Pharmaceuticals LLC (827748190)

Revised: 12/2019 Amneal Pharmaceuticals LLC