
HIGHLIGHTS OF PRESCRIBING INFORMATION These highlights do not include all the information needed to use TINIDAZOLE TABLETS safely and effectively. See full prescribing information for TINIDAZOLE TABLETS. TINIDAZOLE tablets, for oral use Initial U.S. Approval 2004

WARNING: POTENTIAL RISK FOR CARCINOGENICITY See full prescribing information for complete boxed warning.

Carcinogenicity has been seen in mice and rats treated chronically with metronidazole, another nitroimidazole agent (13.1). Although such data have not been reported for tinidazole, the two drugs are structurally related and have similar biologic effects. Limit use of Tinidazole Tablets to approved indications only (1.1, 1.2, 1.3). Avoid chronic use (5.1).

INDICATIONS AND USAGE

Tinidazole Tablet is a nitroimidazole antimicrobial indicated for:

- Trichomoniasis (1.1)
- Giardiasis: in patients age 3 and older (1.2)
- Amebiasis: in patients age 3 and older (1.3)
- Bacterial Vaginosis: in adult women (1.4,8.1)

To reduce the development of drug-resistant bacteria and maintain the effectiveness of Tinidazole Tablets and other antibacterial drugs, Tinidazole Tablets should be used only to treat or prevent infections that are proven or strongly suspected to be caused by bacteria (1.5).

- ----- DOSAGE AND ADMINISTRATION
- Trichomoniasis: a single 2 g oral dose taken with food. Treat sexual partners with the same dose and at the same time (2.3)
- Giardiasis: Adults: a single 2 g dose taken with food. Pediatric patients older than three years of age: a single dose of 50 mg/kg (up to 2 g) with food (2.4)
- Amebiasis, *Intestinal:* Adults: 2 g per day for 3 days with food. Pediatric patients older than three years of age: 50 mg/kg/day (up to 2 g per day) for 3 days with food (2.5). *Amebic liver abscess:* Adults: 2 g per day for 3-5 days with food. Pediatric patients older than three years of age: 50 mg/kg/day (up to 2 g per day) for 3-5 days with food (2.5)
- Bacterial vaginosis: Adult women: 2 g once daily for 2 days taken with food, or 1 g once daily for 5 days taken with food (2.6)

DOSAGE FORMS AND STRENGTHS
Tablets: 250 mg and 500 mg, scored (3)
CONTRAINDICATIONS
• Prior history of hypersensitivity to tinidazole or other nitroimidazole derivatives (4,6.1,6.2)
WARNINGS AND PRECAUTIONS
 Seizures and neuropathy have been reported. Discontinue Tinidazole Tablets if abnormal neurologic signs develop (5.1)
• Vaginal candidiasis may develop with Tinidazole Tablets and require treatment with an antifungal agent (5.2)
 Use Tinidazole Tablets with caution in patients with blood dyscrasias. Tinidazole Tablets may produce transient leukopenia and neutropenia (5.3,7.3)
ADVERSE REACTIONS
Most common adverse reactions for a single 2 g dose of tinidazole (incidence >1%) are metallic/bitter taste, nausea, weakness/fatigue/malaise, dyspepsia/cramps/epigastric discomfort, vomiting, anorexia, headache, dizziness and constipation (6.1)
To report SUSPECTED ADVERSE REACTIONS, contact Rising Pharmaceuticals, Inc. at 1-866- 562-4597 or FDA at 1-800-FDA-1088 or <i>www.fda.gov/medwatch</i>
DRUG INTERACTIONS
The following drug interactions were reported for metronidazole, a chemically-related nitroimidazole and may therefore occur with tinidazole:
 Warfarin and other oral coumarin anticoagulants: Anticoagulant dosage may need adjustment during

and up to 8 days after tinidazole therapy (7.1)

- Alcohol-containing beverages/preparations: Avoid during and up to 3 days after tinidazole therapy (7.1)
- Lithium: Monitor serum lithium concentrations (7.1)
- Cyclosporine, tacrolimus: Monitor for toxicities of these immunosuppressive drugs (7.1)
- Fluorouracil: Monitor for fluorouracil-associated toxicities (7.1)
- Phenytoin, fosphenytoin: Adjustment of anticonvulsant and/or tinidazole dose(s) may be needed (7.1,7.2)
- CYP3A4 inducers/inhibitors: Monitor for decreased tinidazole effect or increased adverse reactions (7.2)
 - ------ USE IN SPECIFIC POPULATIONS ------
- Pediatric Use: Data on tinidazole use in children is limited to treatment of giardiasis and amebiasis in patients age 3 and older (8.4)
- Hemodialysis patients: If tinidazole is administered the same day and prior to hemodialysis, administer an additional ¹/₂ dose after end of hemodialysis (8.6,12.3)
- Lactation: Breastfeeding is not recommended. Discontinue breastfeeding during and for 72 hours after the last dose of Tinidazole Tablet (8.2)

See 17 for PATIENT COUNSELING INFORMATION.

Revised: 7/2023

FULL PRESCRIBING INFORMATION: CONTENTS* WARNING: POTENTIAL RISK FOR CARCINOGENICITY 1 INDICATIONS AND USAGE

- 1.1 Trichomoniasis
- 1.2 Giardiasis
- 1.3 Amebiasis
- 1.4 Bacterial Vaginosis

2 DOSAGE AND ADMINISTRATION

- 2.1 Dosing Instructions
- 2.2 Compounding of the Oral Suspension
- 2.3 Trichomoniasis
- 2.4 Giardiasis
- 2.5 Amebiasis
- 2.6 Bacterial Vaginosis

3 DOSAGE FORMS AND STRENGTHS

4 CONTRAINDICATIONS

5 WARNINGS AND PRECAUTIONS

- 5.1 Potential for Genotoxicity and Carcinogenicity
- 5.2 Neurological Adverse Reactions
- 5.3 Vaginal Candidiasis
- 5.4 Blood Dyscrasia
- 5.5 Development of Drug-Resistant Bacteria

6 ADVERSE REACTIONS

- 6.1 Clinical Studies Experience
- 6.2 Postmarketing Experience

7 DRUG INTERACTIONS

- 7.1 Potential Effects of Tinidazole on Other Drugs
- 7.2 Potential Effects of Other Drugs on Tinidazole
- 7.3 Laboratory Test Interaction

8 USE IN SPECIFIC POPULATIONS

- 8.1 Pregnancy
- 8.2 Lactation
- 8.3 Females and Males of Reproductive Potential Infertility
- 8.4 Pediatric Use

- 8.5 Geriatric Use
- 8.6 Renal Impairment
- 8.7 Hepatic Impairment
- **10 OVERDOSAGE**

11 DESCRIPTION

12 CLINICAL PHARMACOLOGY

- 12.1 Mechanism of Action
- 12.2 Pharmacodynamics
- 12.3 Pharmacokinetics
- 12.4 Microbiology

13 NONCLINICAL TOXICOLOGY

13.1 Carcinogenesis, Mutagenesis, Impairment of Fertility

14 CLINICAL STUDIES

- 14.1 Trichomoniasis
- 14.2 Giardiasis
- 14.3 Intestinal Amebiasis
- 14.4 Amebic Liver Abscess
- 14.5 Bacterial Vaginosis

16 HOW SUPPLIED/STORAGE AND HANDLING

17 PATIENT COUNSELING INFORMATION

* Sections or subsections omitted from the full prescribing information are not listed.

FULL PRESCRIBING INFORMATION

WARNING: POTENTIAL RISK FOR CARCINOGENICITY

Carcinogenicity has been seen in mice and rats treated chronically with metronidazole, another nitroimidazole agent [see Nonclinical Toxicology (13.1)]. Although such data have not been reported for tinidazole, the two drugs are structurally related and have similar biologic effects. Limit use of Tinidazole Tablets to approved indications only [see Indications and Usage (1.1, 1.2, 1.3)]. Avoid chronic use [see Warnings and Precautions (5.1)].

1 INDICATIONS AND USAGE

1.1 Trichomoniasis

Tinidazole is indicated for the treatment of trichomoniasis caused by *Trichomonas vaginalis*. The organism should be identified by appropriate diagnostic procedures. Because trichomoniasis is a sexually transmitted disease with potentially serious sequelae, partners of infected patients should be treated simultaneously in order to prevent re-infection [see Clinical Studies (14.1)].

1.2 Giardiasis

Tinidazole is indicated for the treatment of giardiasis caused by *Giardia duodenalis* (also termed *G. lamblia*) in both adults and pediatric patients older than three years of age *[see Clinical Studies (14.2)].*

1.3 Amebiasis

Tinidazole is indicated for the treatment of intestinal amebiasis and amebic liver abscess caused by *Entamoeba histolytica* in both adults and pediatric patients older than three years of age. It is not indicated in the treatment of asymptomatic cyst passage [see *Clinical Studies* (14.3, 14.4)].

1.4 Bacterial Vaginosis

Tinidazole is indicated for the treatment of bacterial vaginosis (formerly referred to as *Haemophilus* vaginitis, *Gardnerella* vaginitis, nonspecific vaginitis, or anaerobic vaginosis) in adult women [see Use in Specific Populations (8.1) and Clinical Studies (14.5)]. Other pathogens commonly associated with vulvovaginitis such as *Trichomonas vaginalis*, *Chlamydia trachomatis*, *Neisseria gonorrhoeae*, *Candida albicans* and *Herpes simplex* virus should be ruled out.

1.5 Usage

To reduce the development of drug-resistant bacteria and maintain the effectiveness of Tinidazole Tablets and other antibacterial drugs, Tinidazole Tablets should be used only to treat or prevent infections that are proven or strongly suspected to be caused by susceptible bacteria. When culture and susceptibility information are available, they should be considered in selecting or modifying antibacterial therapy. In the absence of such data, local epidemiology and susceptibility patterns may contribute to the empiric selection of therapy.

2 DOSAGE AND ADMINISTRATION

2.1 Dosing Instructions

It is advisable to take tinidazole with food to minimize the incidence of epigastric discomfort and other gastrointestinal side-effects. Food does not affect the oral bioavailability of tinidazole [see Clinical Pharmacology (12.3)].

Alcoholic beverages should be avoided when taking tinidazole and for 3 days afterwards *[see Drug Interactions (7.1)].*

2.2 Compounding of the Oral Suspension

For those unable to swallow tablets, tinidazole tablets may be crushed in artificial cherry syrup to be taken with food.

Procedure for Extemporaneous Pharmacy Compounding of the Oral Suspension: Pulverize four 500 mg oral tablets with a mortar and pestle. Add approximately 10 mL of cherry syrup to the powder and mix until smooth. Transfer the suspension to a graduated amber container. Use several small rinses of cherry syrup to transfer any remaining drug in the mortar to the final suspension for a final volume of 30 mL. The suspension of crushed tablets in artificial cherry syrup is stable for 7 days at room temperature. When this suspension is used, it should be shaken well before each administration.

2.3 Trichomoniasis

The recommended dose in both females and males is a single 2 g oral dose taken with food. Since trichomoniasis is a sexually transmitted disease, sexual partners should be treated with the same dose and at the same time.

2.4 Giardiasis

The recommended dose in adults is a single 2 g dose taken with food. In pediatric

patients older than three years of age, the recommended dose is a single dose of 50 mg/kg (up to 2 g) with food.

2.5 Amebiasis

Intestinal: The recommended dose in adults is a 2 g dose per day for 3 days taken with food. In pediatric patients older than three years of age, the recommended dose is 50 mg/kg/day (up to 2 g per day) for 3 days with food.

Amebic Liver Abscess: The recommended dose in adults is a 2 g dose per day for 3-5 days taken with food. In pediatric patients older than three years of age, the recommended dose is 50 mg/kg/day (up to 2 g per day) for 3-5 days with food. There are limited pediatric data on durations of therapy exceeding 3 days, although a small number of children were treated for 5 days without additional reported adverse reactions. Children should be closely monitored when treatment durations exceed 3 days.

2.6 Bacterial Vaginosis

The recommended dose is a 2 g oral dose once daily for 2 days taken with food or a 1 g oral dose once daily for 5 days taken with food. The use of tinidazole in pregnant patients has not been studied for bacterial vaginosis.

3 DOSAGE FORMS AND STRENGTHS

- 250 mg tablets are pink color, circular shaped film coated scored tablets with "250" debossed on one side and " T | P" on the other side
- 500 mg tablets are pink color, capsule shaped film coated scored tablets with "500" debossed on one side and " T \mid P" on the other side

4 CONTRAINDICATIONS

The use of tinidazole is contraindicated:

• In patients with a previous history of hypersensitivity to tinidazole or other nitroimidazole derivatives. Reported reactions have ranged in severity from urticaria to Stevens-Johnson syndrome [see Adverse Reactions (6.1, 6.2)].

5 WARNINGS AND PRECAUTIONS

5.1 Potential for Genotoxicity and Carcinogenicity

Carcinogenicity has been seen in mice and rats treated chronically with nitroimidazole derivatives, which are structurally related to tinidazole [see Nonclinical Toxicology (13.1)]. Although such data have not been reported for tinidazole, the two drugs are structurally related and have similar biologic effects. However, it is unclear if the positive tumor findings in lifetime rodent studies indicate a risk to patients taking a short course or single dose of Tinidazole Tablet. Use should be limited to approved indications only. Avoid chronic use.

5.2 Neurological Adverse Reactions

Convulsive seizures and peripheral neuropathy, the latter characterized mainly by numbness or paresthesia of an extremity, have been reported in patients treated with tinidazole. The appearance of abnormal neurologic signs demands the prompt discontinuation of tinidazole therapy.

5.3 Vaginal Candidiasis

The use of tinidazole may result in *Candida* vaginitis. In a clinical study of 235 women who received tinidazole for bacterial vaginosis, a vaginal fungal infection developed in 11 (4.7%) of all study subjects *[see Clinical Studies (14.5)]*.

5.4 Blood Dyscrasia

Tinidazole should be used with caution in patients with evidence of or history of blood dyscrasia [see Drug Interactions (7.3)].

5.5 Development of Drug-Resistant Bacteria

Prescribing Tinidazole Tablets in the absence of a proven or strongly suspected bacterial infection or a prophylactic indication is unlikely to provide benefit to the patient and increases the risk of the development of drug-resistant bacteria.

6 ADVERSE REACTIONS

6.1 Clinical Studies Experience

Because clinical trials are conducted under widely varying conditions, adverse reaction rates observed in the clinical trials of a drug cannot be directly compared to rates in the clinical trials of another drug and may not reflect the rates observed in practice.

Among 3669 patients treated with a single 2 g dose of tinidazole, in both controlled and uncontrolled trichomoniasis and giardiasis clinical studies, adverse reactions were reported by 11.0% of patients. For multi-day dosing in controlled and uncontrolled amebiasis studies, adverse reactions were reported by 13.8% of 1765 patients. Common (\geq 1% incidence) adverse reactions reported by body system are as follows. (Note: Data described in Table 1 below are pooled from studies with variable designs and safety evaluations.)

Other adverse reactions reported with tinidazole include:

Central Nervous System: Two serious adverse reactions reported include convulsions and transient peripheral neuropathy including numbness and paresthesia [see Warnings and Precautions (5.1)]. Other CNS reports include vertigo, ataxia, giddiness, insomnia, drowsiness.

Gastrointestinal: tongue discoloration, stomatitis, diarrhea

Hypersensitivity: urticaria, pruritis, rash, flushing, sweating, dryness of mouth, fever, burning sensation, thirst, salivation, angioedema

Renal: darkened urine

Cardiovascular: palpitations

Hematopoietic: transient neutropenia, transient leukopenia

Other: *Candida* overgrowth, increased vaginal discharge, oral candidiasis, hepatic abnormalities including raised transaminase level, arthralgias, myalgias, and arthritis.

Table 1. Adverse Reactions Summary of Published

Reports

GI: Metallic/bitter taste	3.7%	6.3%
Nausea	3.2%	4.5%
Anorexia	1.5%	2.5%
Dyspepsia/cramps/epigastric	1.8%	1.4%
discomfort		
Vomiting	1.5%	0.9%
Constipation	0.4%	1.4%
CNS: Weakness/fatigue/malaise	2.1%	1.1%
Dizziness	1.1%	0.5%
Other: Headache	1.3%	0.7%
Total patients with adverse reactions	11.0%	13.8%
	(403/3669)	(244/1765)

Rare reported adverse reactions include bronchospasm, dyspnea, coma, confusion, depression, furry tongue, pharyngitis and reversible thrombocytopenia.

Adverse Reactions in Pediatric Patients: In pooled pediatric studies, adverse reactions reported in pediatric patients taking tinidazole were similar in nature and frequency to adult findings including nausea, vomiting, diarrhea, taste change, anorexia, and abdominal pain.

Bacterial vaginosis: The most common adverse reactions in treated patients (incidence >2%), which were not identified in the trichomoniasis, giardiasis and amebiasis studies, are gastrointestinal: decreased appetite, and flatulence; renal: urinary tract infection, painful urination, and urine abnormality; and other reactions including pelvic pain, vulvo-vaginal discomfort, vaginal odor, menorrhagia, and upper respiratory tract infection [See Clinical Studies (14.5)].

6.2 Postmarketing Experience

The following adverse reactions have been identified and reported during post-approval use of Tinidazole Tablets. Because the reports of these reactions are voluntary and the population is of uncertain size, it is not always possible to reliably estimate the frequency of the reaction or establish a causal relationship to drug exposure.

Severe acute hypersensitivity reactions have been reported on initial or subsequent exposure to tinidazole. Hypersensitivity reactions may include urticaria, pruritis, angioedema, Stevens-Johnson syndrome and erythema multiforme.

7 DRUG INTERACTIONS

Although not specifically identified in studies with tinidazole, the following drug interactions were reported for metronidazole, a chemically-related nitroimidazole. Therefore, these drug interactions may occur with tinidazole.

7.1 Potential Effects of Tinidazole on Other Drugs

Warfarin and Other Oral Coumarin Anticoagulants: As with metronidazole, tinidazole may enhance the effect of warfarin and other coumarin anticoagulants, resulting in a prolongation of prothrombin time. The dosage of oral anticoagulants may need to be adjusted during tinidazole co-administration and up to 8 days after discontinuation.

Alcohols, Disulfiram: Alcoholic beverages and preparations containing ethanol or propylene glycol should be avoided during tinidazole therapy and for 3 days afterward

because abdominal cramps, nausea, vomiting, headaches, and flushing may occur. Psychotic reactions have been reported in alcoholic patients using metronidazole and disulfiram concurrently. Though no similar reactions have been reported with tinidazole, tinidazole should not be given to patients who have taken disulfiram within the last two weeks.

Lithium: Metronidazole has been reported to elevate serum lithium levels. It is not known if tinidazole shares this property with metronidazole, but consideration should be given to measuring serum lithium and creatinine levels after several days of simultaneous lithium and tinidazole treatment to detect potential lithium intoxication.

Phenytoin, Fosphenytoin: Concomitant administration of oral metronidazole and intravenous phenytoin was reported to result in prolongation of the half-life and reduction in the clearance of phenytoin. Metronidazole did not significantly affect the pharmacokinetics of orally-administered phenytoin.

Cyclosporine, Tacrolimus: There are several case reports suggesting that metronidazole has the potential to increase the levels of cyclosporine and tacrolimus. During tinidazole co-administration with either of these drugs, the patient should be monitored for signs of calcineurin-inhibitor associated toxicities

Fluorouracil: Metronidazole was shown to decrease the clearance of fluorouracil, resulting in an increase in side-effects without an increase in therapeutic benefits. If the concomitant use of tinidazole and fluorouracil cannot be avoided, the patient should be monitored for fluorouracil-associated toxicities.

7.2 Potential Effects of Other Drugs on Tinidazole

CYP3A4 Inducers and Inhibitors: Simultaneous administration of tinidazole with drugs that induce liver microsomal enzymes, i.e., CYP3A4 inducers such as *phenobarbital, rifampin, phenytoin,* and *fosphenytoin* (a pro-drug of phenytoin), may accelerate the elimination of tinidazole, decreasing the plasma level of tinidazole. Simultaneous administration of drugs that inhibit the activity of liver microsomal enzymes, i.e., CYP3A4 inhibitors such as *cimetidine* and *ketoconazole,* may prolong the half-life and decrease the plasma clearance of tinidazole, increasing the plasma concentrations of tinidazole.

Cholestyramine: Cholestyramine was shown to decrease the oral bioavailability of metronidazole by 21%. Thus, it is advisable to separate dosing of cholestyramine and tinidazole to minimize any potential effect on the oral bioavailability of tinidazole.

Oxytetracycline: Oxytetracycline was reported to antagonize the therapeutic effect of metronidazole.

7.3 Laboratory Test Interaction

Tinidazole, like metronidazole, may interfere with certain types of determinations of serum chemistry values, such as aspartate aminotransferase (AST, SGOT), alanine aminotransferase (ALT, SGPT), lactate dehydrogenase (LDH), triglycerides, and hexokinase glucose. Values of zero may be observed. All of the assays in which interference has been reported involve enzymatic coupling of the assay to oxidation-reduction of nicotinamide adenine dinucleotide (NAD ⁺↔ NADH). Potential interference is due to the similarity of absorbance peaks of NADH and tinidazole.

Tinidazole, like metronidazole, may produce transient leukopenia and neutropenia; however, no persistent hematological abnormalities attributable to tinidazole have been observed in clinical studies. Total and differential leukocyte counts are recommended if re-treatment is necessary.

8 USE IN SPECIFIC POPULATIONS

8.1 Pregnancy

Risk Summary

Available published data from a case-control study and case report with Tinidazole Tablets use in pregnant women are insufficient to identify a risk of major birth defects, miscarriage or adverse maternal or fetal outcomes. There are risks associated with untreated lower genital tract infections during pregnancy (*see Clinical Considerations*). In animal reproduction studies, oral administration of tinidazole to pregnant mice and rats during organogenesis at 6 and 3 times, respectively, the maximum recommended human dose (based on body surface area comparison) showed a slight increase in fetal mortality in rats at the highest dose, with no other adverse fetal effects noted in either species (*see Data*).

The estimated background risk of major birth defects and miscarriage for the indicated population is unknown. All pregnancies have a background risk of birth defect, loss, or other adverse outcomes. In the U.S. general population, the estimated background risk of major birth defects and miscarriage in clinically recognized pregnancies is 2% to 4% and 15% to 20%, respectively.

<u>Data</u>

Animal Data

Embryo-fetal developmental toxicity studies in pregnant mice administered oral tinidazole on gestation days (GD) 7 to 12 indicated no embryo-fetal toxicity or malformations at the highest dose level of 2,500 mg/kg (approximately 6.3-fold the highest human therapeutic dose based upon body surface area conversions). In a study with pregnant rats administered oral tinidazole on GD 9 to 14, a slightly higher incidence of fetal mortality was observed at a maternal dose of 500 mg/kg (2.5-fold the highest human therapeutic dose based upon body surface area conversions). No biologically relevant neonatal developmental effects were observed in surviving rat neonates following maternal doses as high as 600 mg/kg (3-fold the highest human therapeutic dose based upon body surface area conversions).

8.2 Lactation

<u>Risk Summary</u>

Limited published literature, based on breast milk sampling, reports that tinidazole is present in human milk. There are no reports of adverse effects on the breastfed infant and no information on the effects of tinidazole on milk production. Because of the potential for serious adverse reactions, including tumorigenicity, advise patients that breastfeeding is not recommended during treatment with Tinidazole Tablets and for 72 hours (based on half-life) after administration of Tinidazole Tablets.

Clinical Considerations

A nursing mother may choose to pump and discard her milk during treatment and for 72 hours after administration of Tinidazole Tablets to minimize exposure to the breastfeeding infant.

8.3 Females and Males of Reproductive Potential Infertility

Infertility

Males Based on findings in rodents, Tinidazole may impair fertility in males of reproductive potential. It is not known whether effects on fertility are reversible [see Nonclinical Toxicology (13.1)].

8.4 Pediatric Use

Other than for use in the treatment of giardiasis and amebiasis in pediatric patients older than three years of age, safety and effectiveness of tinidazole in pediatric patients have not been established.

Pediatric Administration: For those unable to swallow tablets, tinidazole tablets may be crushed in artificial cherry syrup, to be taken with food [see Dosage and Administration (2.2)].

8.5 Geriatric Use

Clinical studies of tinidazole did not include sufficient numbers of subjects aged 65 and over to determine whether they respond differently from younger subjects. In general, dose selection for an elderly patient should be cautious, reflecting the greater frequency of decreased hepatic, renal, or cardiac function, and of concomitant disease or other drug therapy.

8.6 Renal Impairment

Because the pharmacokinetics of tinidazole in patients with severe renal impairment (CrCL < 22 mL/min) are not significantly different from those in healthy subjects, no dose adjustments are necessary in these patients.

Patients undergoing hemodialysis: If tinidazole is administered on the same day as and prior to hemodialysis, it is recommended that an additional dose of tinidazole equivalent to one-half of the recommended dose be administered after the end of the hemodialysis [see Clinical Pharmacology (12.3)].

8.7 Hepatic Impairment

There are no data on tinidazole pharmacokinetics in patients with impaired hepatic function. Reduced elimination of metronidazole, a chemically-related nitroimidazole, has been reported in this population. Usual recommended doses of tinidazole should be administered cautiously in patients with hepatic dysfunction [see Clinical Pharmacology (12.3)].

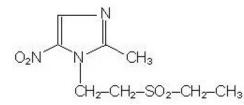
10 OVERDOSAGE

There are no reported overdoses with tinidazole in humans.

Treatment of Overdosage: There is no specific antidote for the treatment of overdosage with tinidazole; therefore, treatment should be symptomatic and supportive. Gastric lavage may be helpful. Hemodialysis can be considered because approximately 43% of the amount present in the body is eliminated during a 6-hour hemodialysis session.

11 DESCRIPTION

Tinidazole USP is a synthetic antiprotozoal and antibacterial agent. It is 1-[2-(ethylsulfonyl)ethyl]-2-methyl-5-nitroimidazole, a second-generation 2-methyl-5nitroimidazole, which has a molecular weight of 247.27 and the following chemical structure:



Tinidazole pink oral tablets contain 250 mg or 500 mg of tinidazole USP. Inactive ingredients include microcrystalline cellulose, croscarmellose sodium, pregelatinized starch, magnesium stearate, hypromellose, titanium dioxide, polyethylene glycol, triacetin, FD&C Red 40, FD&C Yellow 6

12 CLINICAL PHARMACOLOGY

12.1 Mechanism of Action

Tinidazole is an antiprotozoal, antibacterial agent. [See Clinical Pharmacology (12.4)].

12.2 Pharmacodynamics

Tinidazole exposure-response relationships and the time course of pharmacodynamics response are unknown.

12.3 Pharmacokinetics

<u>Absorption</u>After oral administration, tinidazole is rapidly and completely absorbed. A bioavailability study of Tinidazole tablets was conducted in adult healthy volunteers. All subjects received a single oral dose of 2 g (four 500 mg tablets) of Tinidazole following an overnight fast. Oral administration of four 500 mg tablets of Tinidazole under fasted conditions produced a mean peak plasma concentration (C_{max}) of 47.7 (±7.5) µg/mL with a mean time to peak concentration (T_{max}) of 1.6 (±0.7) hours, and a mean area under the plasma concentration-time curve (AUC, 0- ∞) of 901.6 (± 126.5) µg.hr/mL at 72 hours. The elimination half-life ($T_{1/2}$) was 13.2 (±1.4) hours. Mean plasma levels decreased to 14.3 µg/mL at 24 hours, 3.8 µg/mL at 48 hours and 0.8 µg/mL at 72 hours following administration. Steady-state conditions are reached in 2½ - 3 days of multi-day dosing.

Administration of Tinidazole tablets with food resulted in a delay in T_{max} of approximately 2 hours and a decline in C_{max} of approximately 10%, compared to fasted conditions. However, administration of Tinidazole Tablets with food did not affect AUC or $T_{1/2}$ in this study.

In healthy volunteers, administration of crushed Tinidazole tablets in artificial cherry syrup, *[prepared as described in Dosage and Administration (2.2)]* after an overnight fast had no effect on any pharmacokinetic parameter as compared to tablets swallowed whole under fasted conditions.

Distribution:

Tinidazole is distributed into virtually all tissues and body fluids and also crosses the blood-brain barrier. The apparent volume of distribution is about 50 liters. Plasma protein binding of tinidazole is 12%.

<u>Elimination</u>The plasma half-life of tinidazole is approximately 12-14 hours.

Metabolism: Tinidazole is significantly metabolized in humans prior to excretion. Tinidazole is partly metabolized by oxidation, hydroxylation, and conjugation. Tinidazole is the major drug-related constituent in plasma after human treatment, along with a small amount of the 2-hydroxymethyl metabolite. Tinidazole is biotransformed mainly by CYP3A4. In an *in vitro* metabolic drug interaction study, tinidazole concentrations of up to 75 µg/mL did not inhibit the enzyme activities of CYP1A2, CYP2B6, CYP2C9, CYP2D6, CYP2E1, and CYP3A4. The potential of tinidazole to induce the metabolism of other drugs has not been evaluated.

*Excretion*Tinidazole is excreted by the liver and the kidneys. Tinidazole is excreted in the urine mainly as unchanged drug (approximately 20-25% of the administered dose). Approximately 12 % of the drug is excreted in the feces.

Specific Populations

Patients with impaired renal function: The pharmacokinetics of tinidazole in patients with severe renal impairment (CrCL < 22 mL/min) are not significantly different from the pharmacokinetics seen in healthy subjects. However, during hemodialysis, clearance of tinidazole is significantly increased; the half-life is reduced from 12.0 hours to 4.9 hours. Approximately 43% of the amount present in the body is eliminated during a 6-hour hemodialysis session [see Use in Specific Populations (8.6)]. The pharmacokinetics of tinidazole in patients undergoing routine continuous peritoneal dialysis have not been investigated. Patients with *impaired hepatic function:* There are no data on tinidazole pharmacokinetics in patients with impaired hepatic function. Reduction of metabolic elimination of metronidazole, a chemically-related nitroimidazole, in patients with hepatic dysfunction has been reported in several studies [see Use in Specific Populations (8.7)].

12.4 Microbiology

Mechanism of Action

Tinidazole is an antiprotozoal, antibacterial agent. The nitro- group of tinidazole is reduced by cell extracts of *Trichomonas*. The free nitro radical generated as a result of this reduction may be responsible for the antiprotozoal activity. Chemically reduced tinidazole was shown to release nitrites and cause damage to purified bacterial DNA *in vitro*. Additionally, the drug caused DNA base changes in bacterial cells and DNA strand breakage in mammalian cells. The mechanism by which tinidazole exhibits activity against *Giardia* and *Entamoeba* species is not known.

<u>Antibacterial</u>Culture and sensitivity testing of bacteria are not routinely performed to establish the diagnosis of bacterial vaginosis [see Indications and Usage (1.4)]; standard methodology for the susceptibility testing of potential bacterial pathogens, Gardnerella vaginalis, Mobiluncus spp. or Mycoplasma hominis, has not been defined. The following in vitro data are available, but their clinical significance is unknown. Tinidazole is active in vitro against most strains of the following organisms that have been reported to be associated with bacterial vaginosis:

Bacteroides spp. Gardnerella vaginalis Prevotella spp.

Tinidazole does not appear to have activity against most strains of vaginal lactobacilli.

<u>Antiprotozoa</u>|Tinidazole demonstrates activity both *in vitro* and in clinical infections against the following protozoa: *Trichomonas vaginalis; Giardia duodenalis* (also termed *G. lamblia*); and *Entamoeba histolytica*.

For protozoal parasites, standardized susceptibility tests do not exist for use in clinical microbiology laboratories.

<u>Drug Resistance</u> The development of resistance to tinidazole by *G. duodenalis, E. histolytica,* or bacteria associated with bacterial vaginosis has not been examined.

<u>Cross-resistance</u>Approximately 38% of *T. vaginalis* isolates exhibiting reduced susceptibility to metronidazole also show reduced susceptibility to tinidazole *in vitro*. The clinical significance of such an effect is not known.

13 NONCLINICAL TOXICOLOGY

13.1 Carcinogenesis, Mutagenesis, Impairment of Fertility

Metronidazole, a chemically-related nitroimidazole, has been reported to be carcinogenic in mice and rats but not hamsters. In several studies metronidazole showed evidence of pulmonary, hepatic, and lymphatic tumorigenesis in mice and mammary and hepatic tumors in female rats. Tinidazole carcinogenicity studies in rats, mice or hamsters have not been reported.

Tinidazole was mutagenic in the TA 100, *S. typhimurium* tester strain both with and without the metabolic activation system and was negative for mutagenicity in the TA 98 strain. Mutagenicity results were mixed (positive and negative) in the TA 1535, 1537, and 1538 strains. Tinidazole was also mutagenic in a tester strain of *Klebsiella pneumonia*. Tinidazole was negative for mutagenicity in a mammalian cell culture system utilizing Chinese hamster lung V79 cells (HGPRT test system) and negative for genotoxicity in the Chinese hamster ovary (CHO) sister chromatid exchange assay. Tinidazole was positive for *in vivo* genotoxicity in the mouse micronucleus assay.

In a 60-day male rat fertility study, oral doses of 600 mg/kg (approximately 3-fold the highest human therapeutic dose based on body surface area conversions) reduced fertility and produced testicular histopathology, including tubular degeneration, vacuolation of the seminiferous epithelium in the testis, and hypospermia in the epididymis. At 300 and 600 mg/kg dose levels, significant effects on sperm parameters were observed, including dose-related reduction in sperm motility, epididymal sperm numbers, percentage of normal sperm, retention of spermatids, and decreased epididymal weights. No effects on sperm parameters were observed at 100 mg/kg (approximately 0.5-fold the highest human therapeutic dose based upon body surface area conversions). This effect is characteristic of agents in the 5-nitroimidazole class.

14 CLINICAL STUDIES

14.1 Trichomoniasis

Tinidazole (2 g single oral dose) use in trichomoniasis has been well documented in 34 published reports from the world literature involving over 2,800 patients treated with tinidazole. In four published, blinded, randomized, comparative studies of the 2 g tinidazole single oral dose where efficacy was assessed by culture at time points post-treatment ranging from one week to one month, reported cure rates ranged from 92% (37/40) to 100% (65/65) (n=172 total subjects). In four published, blinded, randomized, comparative studies where efficacy was assessed by wet mount between 7-14 days post-treatment, reported cure rates ranged from 80% (8/10) to 100% (16/16) (n=116 total subjects). In these studies, tinidazole was superior to placebo and comparable to other anti-trichomonal drugs. The single oral 2 g tinidazole dose was also assessed in four open-label trials in men (one comparative to metronidazole and 3 single-arm studies). Parasitological evaluation of the urine was performed both pre- and post-treatment and reported cure rates ranged from 83% (25/30) to 100% (80/80) (n=142 total subjects).

14.2 Giardiasis

Tinidazole (2 g single dose) use in giardiasis has been documented in 19 published reports from the world literature involving over 1,600 patients (adults and pediatric patients). In eight controlled studies involving a total of 619 subjects of whom 299 were

given the 2 g × 1 day (50 mg/kg × 1 day in pediatric patients) oral dose of tinidazole, reported cure rates ranged from 80% (40/50) to 100% (15/15). In three of these trials where the comparator was 2 to 3 days of various doses of metronidazole, reported cure rates for metronidazole were 76% (19/25) to 93% (14/15). Data comparing a single 2 g dose of tinidazole to usually recommended 5-7 days of metronidazole are limited.

14.3 Intestinal Amebiasis

Tinidazole use in intestinal amebiasis has been documented in 26 published reports from the world literature involving over 1,400 patients. Most reports utilized tinidazole 2 g/day \times 3 days. In four published, randomized, controlled studies (1 investigator single-blind, 3 open-label) of the 2 g/day \times 3 days oral dose of tinidazole, reported cure rates after 3 days of therapy among a total of 220 subjects ranged from 86% (25/29) to 93% (25/27).

14.4 Amebic Liver Abscess

Tinidazole use in amebic liver abscess has been documented in 18 published reports from the world literature involving over 470 patients. Most reports utilized tinidazole 2 g/day \times 2-5 days. In seven published, randomized, controlled studies (1 double-blind, 1 single-blind, 5 open-label) of the 2 g/day \times 2-5 days oral dose of tinidazole accompanied by aspiration of the liver abscess when clinically necessary, reported cure rates among 133 subjects ranged from 81% (17/21) to 100% (16/16). Four of these studies utilized at least 3 days of tinidazole.

14.5 Bacterial Vaginosis

A randomized, double-blind, placebo-controlled clinical trial in 235 non-pregnant women was conducted to evaluate the efficacy of tinidazole for the treatment of bacterial vaginosis. A clinical diagnosis of bacterial vaginosis was based on Amsel's criteria and defined by the presence of an abnormal homogeneous vaginal discharge that (a) has a pH of greater than 4.5, (b) emits a "fishy" amine odor when mixed with a 10% KOH solution, and (c) contains \geq 20% clue cells on microscopic examination. Clinical cure required a return to normal vaginal discharge and resolution of all Amsel's criteria. A microbiologic diagnosis of bacterial vaginosis was based on Gram stain of the vaginal smear demonstrating (a) markedly reduced or absent *Lactobacillus* morphology, (b) predominance of Gardnerella morphotype, and (c) absent or few white blood cells, with guantification of these bacterial morphotypes to determine the Nugent score, where a score \geq 4 was required for study inclusion and a score of 0-3 considered a microbiologic cure. Therapeutic cure was a composite endpoint, consisting of both a clinical cure and microbiologic cure. In patients with all four Amsel's criteria and with a baseline Nugent score ≥ 4 , tinidazole oral tablets given as either 2 g once daily for 2 days or 1 g once daily for 5 days demonstrated superior efficacy over placebo tablets as measured by therapeutic cure, clinical cure, and a microbiologic cure.

Table 2 Efficacy of Tinidazole Tablets in the Treatment of Bacterial Vaginosis in a Randomized, Double-Blind, Double-Dummy, Placebo-Controlled Trial: Modified Intent-to-Treat Population¹ (n=227)

Outcome	Tinidazole Tablets 1 g × 5 days	Tinidazole Tablets 2 g × 2 days	Placebo
	(n=76)	(n=73)	(n=78)

	% Cure	% Cure	% Cure
Therapeutic Cure	36.8	27.4	5.1
Difference ²	31.7	22.3	
97.5% Cl ³	(16.8, 46.6)	(8.0, 36.6)	
Clinical Cure	51.3	35.6	11.5
Difference ²	39.8	24.1	
97.5% Cl ³	(23.3, 56.3)	(7.8, 40.3)	
Nugent Score Cure	38.2	27.4	5.1
Difference ²	33.1	22.3	
97.5% Cl ³	(18.1, 48.0)	(8.0, 36.6)	

¹Modified Intent-to-Treat defined as all patients randomized with a baseline

Nugent score of at least 4

²Difference in cure rates (Tinidazole Tablets -placebo)

³CI: confidence interval

p-values for both Tinidazole Tablets regimens vs. placebo for therapeutic, clinical and Nugent score cure rates for both 2 and 5 days <0.001

The therapeutic cure rates reported in this clinical study conducted with Tinidazole Tablets were based on resolution of 4 out of 4 Amsel's criteria and a Nugent score of <4. The cure rates for previous clinical studies with other products approved for bacterial vaginosis were based on resolution of either 2 or 3 out of 4 Amsel's criteria. At the time of approval for other products for bacterial vaginosis, there was no requirement for a Nugent score on Gram stain, resulting in higher reported rates of cure for bacterial vaginosis for those products than for those reported here for tinidazole.

16 HOW SUPPLIED/STORAGE AND HANDLING

Tinidazole Tablets USP 250 mg are pink color, circular shaped film coated scored tablets with "250" debossed on one side and " T | P" on the other side, supplied in bottles with child-resistant caps as:

NDC 64980-426-02 Bottle of 20

Tinidazole Tablets USP 500 mg are pink color, capsule shaped film coated scored tablets with "500" debossed on one side and "T|P" on the other side, supplied in bottles with child-resistant caps as:

NDC 64980-427-12 Bottle of 12

Storage: Store at controlled room temperature 20-25° C (68-77° F); excursions permitted to 15-30° C (59-86° F) [see USP]. Protect contents from light.

17 PATIENT COUNSELING INFORMATION

Administration of Drug

Patients should be told to take Tinidazole Tablets with food to minimize the incidence of epigastric discomfort and other gastrointestinal side-effects. Food does not affect the oral bioavailability of tinidazole.

Alcohol Avoidance

Patients should be told to avoid alcoholic beverages and preparations containing ethanol or propylene glycol during Tinidazole Tablets therapy and for 3 days afterward because abdominal cramps, nausea, vomiting, headaches, and flushing may occur.

<u>Lactation</u>

Advise women not to breastfeed during treatment with Tinidazole Tablets and to discontinue breastfeeding for 72 hours following the administration of Tinidazole Tablets. Also, advise a nursing mother that she may choose to pump and discard her milk for 72 hours after administration of Tinidazole Tablets *[see Use in Specific Populations (8.2)].*

<u>Infertility</u>

Advise males of reproductive potential that Tinidazole Tablets may impair fertility [see Use in Specific Populations (8.3) and Nonclinical Toxicology (13.1)].

Drug Resistance

Patients should be counseled that antibacterial drugs including Tinidazole Tablets should only be used to treat bacterial infections. They do not treat viral infections (e.g., the common cold). When Tinidazole Tablet is prescribed to treat a bacterial infection, patients should be told that although it is common to feel better early in the course of therapy, the medication should be taken exactly as directed. Skipping doses or not completing the full course of therapy may (1) decrease the effectiveness of the immediate treatment and (2) increase the likelihood that bacteria will develop resistance and will not be treatable by Tinidazole Tablets or other antibacterial drugs in the future.

Manufactured by:

Unique Pharmaceutical Laboratories (A Div. of J.B. Chemicals & Pharmaceuticals Ltd.) Mumbai 400 030, India

Distributed by:



Rising Pharmaceuticals, Inc. East Brunswick, NJ 08816

Revised: 06/2023

PACKAGE LABEL.PRINCIPAL DISPLAY PANEL


NDC 64980-426-02

Tinidazole Tablets, USP

250 mg

R_x only

20 Tablets



PACKAGE LABEL.PRINCIPAL DISPLAY PANEL


NDC 64980-427-12

Tinidazole Tablets, USP

500 mg

 $R_{\rm x}$ only

12 Tablets



TINDAZOLE

tinidazole tablet, film coated

Product Information					
Product Type	HUMAN PRESCRIPTION DRUG	Item Code (Source)	NDC:64980-426		
Route of Administration	ORAL				

Active Ingredient/Active Moiety		
Ingredient Name	Basis of Strength	Strength
TINIDAZOLE (UNII: 033KF7V46H) (TINIDAZOLE - UNII:033KF7V46H)	TINIDAZ OLE	250 mg

Inactive Ing	gredients			
	Ingredient Name			
CELLULOSE, M	ICROCRYSTALLINE (UNII: OP1R32D	61U)		
CROSCARMELL	OSE SODIUM (UNII: M28OL1HH48)			
STARCH, CORM	(UNII: 08232NY3SJ)			
MAGNESIUM S	TEARATE (UNII: 70097M6I30)			
HYPROMELLOS	SES (UNII: 3NXW29V3WO)			
TITANIUM DIO	KIDE (UNII: 15FIX9V2JP)			
POLYETHYLEN	E GLYCOL (UNII: 3WJQ0SDW1A)			
TRIACETIN (UN	II: XHX3C3X673)			
FD&C RED NO.	. 40 (UNII: WZ B9127XOA)			
FD&C YELLOW	NO. 6 (UNII: H77VEI93A8)			
Product Ch	aracteristics			
Color	PINK	Score	2 pieces	
Shape	ROUND (Circular)	Size	10mm	
Flavor		Imprint Code	TP;250	

Contains					
Packaging					
# Item Code	P	Package Description	Marketing Start Date	Mark	eting End Date
1 NDC:64980- 426-02	20 in 1 BOTTI Combination	LE, PLASTIC; Type 0: Not a Product	10/09/2013		
Marketing	Informa	tion			
Marketing Category	Applic	ation Number or Monograph Citation	Marketing Start Date	Marl	ceting End Date
ANDA	ANDA2024	89	10/09/2013		
TINDAZOLE					
inidazole tablet,	, film coated				
Product Info	rmation				
Product Type		HUMAN PRESCRIPTION DRUG	Item Code (Source)		:64980-427
Route of Admin		ORAL			101500 127
Route of Admin	istration	ORAL			
Active Ingred	iont/Activ	Moioty			
Active ingreu		-	Decis of Ch	~~~	Ctropath
	-	edient Name (TINIDAZOLE - UNII:033KF7V46H)	Basis of St TINIDAZOLE	rengtn	Strength
	0551(174011)		TINIDAZOLL		500 mg
Inactive Ingre	edients				
5		Ingredient Name		g	strength
CELLULOSE, MIC	ROCRYSTALL	INE (UNII: OP1R32D61U)			j
CROSCARMELLOS	SE SODIUM (U	INII: M28OL1HH48)			
STARCH, CORN (L	JNII: 08232NY3	3SJ)			
MAGNESIUM STE	ARATE (UNII: 7	0097M6I30)			
HYPROMELLOSES					
TITANIUM DIOXIDE (UNII: 15FIX9V2JP)					
		•			
POLYETHYLENE C	GLYCOL (UNII:	•			
POLYETHYLENE (TRIACETIN (UNII:)	GLYCOL (UNII: XHX3C3X673)	3MQOSDWIA)			
POLYETHYLENE (TRIACETIN (UNII:) FD&C RED NO. 4(GLYCOL (UNII: XHX3C3X673) O (UNII: WZB91	3WQ0SDWIA) 27XOA)			
POLYETHYLENE (TRIACETIN (UNII:) FD&C RED NO. 4(GLYCOL (UNII: XHX3C3X673) O (UNII: WZB91	3WQ0SDWIA) 27XOA)			
POLYETHYLENE (TRIACETIN (UNII:) FD&C RED NO. 4(GLYCOL (UNII: XHX3C3X673) O (UNII: WZB91	3WQ0SDWIA) 27XOA)			
POLYETHYLENE (TRIACETIN (UNII:) FD&C RED NO. 4(FD&C YELLOW N	GLYCOL (UNII: XHX3C3X673) D (UNII: WZB91 O. 6 (UNII: H77	3WQOSDWIA) 27XOA) 7VEI93A8)			
POLYETHYLENE C TRIACETIN (UNII:) FD&C RED NO. 40 FD&C YELLOW N Product Char	GLYCOL (UNII: XHX3C3X673) D (UNII: WZB91 O. 6 (UNII: H77	3WQOSDWIA) 27XOA) 7VEI93A8)	Score	2	pieces
POLYETHYLENE (TRIACETIN (UNII:) FD&C RED NO. 4(FD&C YELLOW N Product Char Color	GLYCOL (UNII: KHX3C3X673) D (UNII: WZ B91 O. 6 (UNII: H77 Co. 6 (UNII: H77 Co. 6 (UNII: H77 Co. 6 (UNII: H77 Co. 6 (UNII: H77	3WQOSDWIA) 27XOA) 7VEI93A8)	Score Size		pieces 6mm
POLYETHYLENE (TRIACETIN (UNII:) FD&C RED NO. 4(FD&C YELLOW N Product Char Color Shape	GLYCOL (UNII: KHX3C3X673) D (UNII: WZ B91 O. 6 (UNII: H77 Co. 6 (UNII: H77 Co. 6 (UNII: H77 Co. 6 (UNII: H77 Co. 6 (UNII: H77	3WJQ0SDWIA) 27XOA) 7VEI93A8)		1	
POLYETHYLENE C TRIACETIN (UNII:) FD&C RED NO. 40 FD&C YELLOW N Product Char Color Shape Flavor Contains	GLYCOL (UNII: KHX3C3X673) D (UNII: WZ B91 O. 6 (UNII: H77 Co. 6 (UNII: H77 Co. 6 (UNII: H77 Co. 6 (UNII: H77 Co. 6 (UNII: H77	3WJQ0SDWIA) 27XOA) 7VEI93A8)	Size	1	6mm
POLYETHYLENE (TRIACETIN (UNII:) FD&C RED NO. 4(FD&C YELLOW N Product Char Color Shape Flavor	GLYCOL (UNII: KHX3C3X673) D (UNII: WZ B91 O. 6 (UNII: H77 Co. 6 (UNII: H77 Co. 6 (UNII: H77 Co. 6 (UNII: H77 Co. 6 (UNII: H77	3WJQ0SDWIA) 27XOA) 7VEI93A8)	Size	1	6mm
POLYETHYLENE (TRIACETIN (UNII:) FD&C RED NO. 40 FD&C YELLOW N Product Char Color Shape Flavor Contains	GLYCOL (UNII: KHX3C3X673) D (UNII: WZ B91 O. 6 (UNII: H77 Co. 6 (UNII: H77 Co. 6 (UNII: H77 Co. 6 (UNII: H77 Co. 6 (UNII: H77	3WJQ0SDWIA) 27XOA) 7VEI93A8)	Size	1	6mm
POLYETHYLENE (TRIACETIN (UNII:) FD&C RED NO. 4(FD&C YELLOW N Product Char Color Shape Flavor	GLYCOL (UNII: KHX3C3X673) D (UNII: WZ B91 O. 6 (UNII: H77 Co. 6 (UNII: H77 Co. 6 (UNII: H77 Co. 6 (UNII: H77 Co. 6 (UNII: H77	3WJQ0SDWIA) 27XOA) 7VEI93A8)	Size	1	6mm

#	ltem Code	Package Description	Marketing Start Date	Marketing End Date		
	NDC:64980- 427-12	12 in 1 BOTTLE, PLASTIC; Type 0: Not a Combination Product	10/09/2013			
Μ	Marketing Information					
	Marketing Category	Application Number or Monograph Citation	Marketing Start Date	Marketing End Date		
AN	DA	ANDA202489	10/09/2013			

Labeler - Rising Pharma Holdings, Inc. (116880195)

Establishment				
Name	Address	ID/FEI	Business Operations	
Unique Pharmaceutical Laboratories		650434645	ANALYSIS(64980-426, 64980-427) , MANUFACTURE(64980-426, 64980-427)	

Revised: 6/2023

Rising Pharma Holdings, Inc.