CALCIPOTRIENE- calcipotriene cream Prasco Laboratories

Calcipotriene Cream, 0.005%

FOR TOPICAL DERMATOLOGIC USE ONLY.

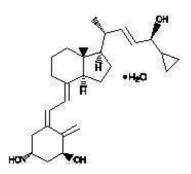
Rx only

Not for Ophthalmic, Oral or Intravaginal Use.

DESCRIPTION

Calcipotriene Cream, 0.005% contains calcipotriene monohydrate, a synthetic vitamin D₃ derivative, for topical dermatological use.

Chemically, calcipotriene monohydrate is (5Z,7E,22E,24S)-24-cyclopropyl-9,10-secochola-5,7,10(19),22-tetraene-1 α ,3 β ,24-triol monohydrate, with the empirical formula C₂₇H₄₀O₃•H₂O, a molecular weight of 430.6, and the following structural formula:



Calcipotriene monohydrate is a white or off-white crystalline substance. Calcipotriene Cream contains calcipotriene monohydrate equivalent to 50 µg/g anhydrous calcipotriene in a cream base of cetearyl alcohol, ceteth-20, diazolidinyl urea, dichlorobenzyl alcohol, dibasic sodium phosphate, edetate disodium, dl-alpha tocopherol, glycerin, mineral oil, petrolatum, and water.

CLINICAL PHARMACOLOGY

In humans, the natural supply of vitamin D depends mainly on exposure to the ultraviolet rays of the sun for conversion of 7-dehydrocholesterol to vitamin D_3 (cholecalciferol) in the skin. Calcipotriene is a synthetic analog of vitamin D_3 .

Clinical studies with radiolabelled calcipotriene ointment indicate that approximately 6% $(\pm 3\%, SD)$ of the applied dose of calcipotriene is absorbed systemically when the ointment is applied topically to psoriasis plaques, or 5% ($\pm 2.6\%$, SD) when applied to normal skin, and much of the absorbed active is converted to inactive metabolites within 24 hours of application. Systemic absorption of the cream has not been studied.

Vitamin D and its metabolites are transported in the blood, bound to specific plasma proteins. The active form of the vitamin, 1,25-dihydroxy vitamin D₃ (calcitriol), is known to be recycled via the liver and excreted in the bile. Calcipotriene metabolism following systemic uptake is rapid, and occurs via a similar pathway to the natural hormone.

CLINICAL STUDIES

Adequate and well-controlled trials of patients treated with Calcipotriene Cream have demonstrated improvement usually beginning after 2 weeks of therapy. This improvement continued with approximately 50% of patients showing at least marked improvement in the signs and symptoms of psoriasis after 8 weeks of therapy, but only approximately 4% showed complete clearing.

INDICATIONS AND USAGE

Calcipotriene Cream, 0.005%, is indicated for the treatment of plaque psoriasis. The safety and effectiveness of topical calcipotriene in dermatoses other than psoriasis have not been established.

CONTRAINDICATIONS

Calcipotriene Cream is contraindicated in those patients with a history of hypersensitivity to any of the components of the preparation. It should not be used by patients with demonstrated hypercalcemia or evidence of vitamin D toxicity. Calcipotriene Cream should not be used on the face.

WARNINGS

Contact dermatitis, including allergic contact dermatitis, has been observed with the use of Calcipotriene Cream.

PRECAUTIONS

General

Use of Calcipotriene Cream may cause transient irritation of both lesions and surrounding uninvolved skin. If irritation develops, Calcipotriene Cream should be discontinued.

For external use only. Keep out of the reach of children. Always wash hands thoroughly after use.

Reversible elevation of serum calcium has occurred with use of topical calcipotriene. If elevation in serum calcium outside the normal range should occur, discontinue treatment until normal calcium levels are restored.

Information for Patients

Patients using Calcipotriene Cream should receive the following information and

instructions:

- 1. This medication is to be used only as directed by the physician. It is for external use only. Avoid contact with the face or eyes. As with any topical medication, patients should wash their hands after application.
- 2. This medication should not be used for any disorder other than that for which it was prescribed.
- 3. Patients should report to their physician any signs of adverse reactions.
- 4. Patients that apply Calcipotriene Cream to exposed portions of the body should avoid excessive exposure to either natural or artificial sunlight (including tanning booths, sun lamps, etc.).

Carcinogenesis, Mutagenesis, Impairment of Fertility

When calcipotriene was applied topically to mice for up to 24 months at dosages of 3, 10 and 30 μ g/kg/day (corresponding to 9, 30 and 90 μ g/m²/day), no significant changes in tumor incidence were observed when compared to control. In a study in which albino hairless mice were exposed to both UVR and topically applied calcipotriene, a reduction in the time required for UVR to induce the formation of skin tumors was observed (statistically significant in males only), suggesting that calcipotriene may enhance the effect of UVR to induce skin tumors. Patients that apply Calcipotriene Cream to exposed portions of the body should avoid excessive exposure to either natural or artificial sunlight (including tanning booths, sun lamps, etc.). Physicians may wish to limit or avoid use of phototherapy in patients that use Calcipotriene Cream.

Calcipotriene did not elicit any mutagenic effects in an Ames mutagenicity assay, a mouse lymphoma TK locus assay, a human lymphocyte chromosome aberration assay, or in a micronucleus assay conducted in mice.

Studies in rats at doses up to 54 μ g/kg/day (324 μ g/m²/day) of calcipotriene indicated no impairment of fertility or general reproductive performance.

Pregnancy

Teratogenic Effects

Studies of teratogenicity were done by the oral route where bioavailability is expected to be approximately 40-60% of the administered dose. Increased rabbit maternal and fetal toxicity was noted at 12 μ g/kg/day (132 μ g/m²/day). Rabbits administered 36 μ g/kg/day (396 μ g/m²/day) resulted in fetuses with a significant increase in the incidences of pubic bones, forelimb phalanges, and incomplete bone ossification. In a rat study, oral doses of 54 μ g/kg/day (318 μ g/m²/day) resulted in a significantly higher incidence of skeletal abnormalities consisting primarily of enlarged fontanelles and extra ribs. The enlarged fontanelles are most likely due to calcipotriene's effect upon calcium metabolism. The maternal and fetal calculated no-effect exposures in the rat (43.2 μ g/m²/day) and rabbit (17.6 μ g/m²/day) studies are approximately equal to the expected human systemic exposure level (18.5 μ g/m²/day) from dermal application. There are no adequate and well-controlled studies in pregnant women. Therefore, Calcipotriene Cream should be used during pregnancy only if the potential benefit justifies the potential risk to the fetus.

Nursing Mothers

There is evidence that maternal 1,25-dihydroxy vitamin D_3 (calcitriol) may enter the fetal circulation, but it is not known whether it is excreted in human milk. The systemic

disposition of calcipotriene is expected to be similar to that of the naturally occurring vitamin. Because many drugs are excreted in human milk, caution should be exercised when Calcipotriene Cream is administered to a nursing woman.

Pediatric Use

Safety and effectiveness of Calcipotriene Cream in pediatric patients have not been established. Because of a higher ratio of skin surface area to body mass, pediatric patients are at greater risk than adults of systemic adverse effects when they are treated with topical medication.

Geriatric Use

Of the total number of patients in clinical studies of calcipotriene cream, approximately 15% were 65 or older, while approximately 3% were 75 and over. There were no significant differences in adverse events for subjects over 65 years compared to those under 65 years of age. However, the greater sensitivity of older individuals cannot be ruled out.

ADVERSE REACTIONS

Clinical Trials Experience

In controlled clinical trials, the most frequent adverse experiences reported for Calcipotriene Cream, 0.005% were cases of skin irritation, which occurred in approximately 10-15% of patients. Rash, pruritus, dermatitis and worsening of psoriasis were reported in 1 to 10% of patients.

Postmarketing Experience

Because these reactions are reported voluntarily from a population of uncertain size, it is not always possible to reliably estimate their frequency or establish a causal relationship to drug exposure.

The following adverse reactions associated with the use of Calcipotriene Cream have been identified post-approval: contact dermatitis including allergic contact dermatitis.

OVERDOSAGE

Topically applied calcipotriene can be absorbed in sufficient amounts to produce systemic effects. Elevated serum calcium has been observed with excessive use of topical calcipotriene. If elevation in serum calcium should occur, discontinue treatment until normal calcium levels are restored. (See PRECAUTIONS.)

DOSAGE AND ADMINISTRATION

Apply a thin layer of Calcipotriene Cream to the affected skin twice daily and rub in gently and completely. The safety and efficacy of Calcipotriene Cream have been demonstrated in patients treated for eight weeks.

HOW SUPPLIED

Calcipotriene Cream, 0.005% is available in: 60 gram aluminum tubes (NDC 66993-877-61) 120 gram aluminum tubes (NDC 66993-877-78)

STORAGE

Store at controlled room temperature 15°C - 25°C (59°F - 77°F). Do not freeze.

Manufactured for: Prasco Laboratories, Mason, OH 45040 USA

Manufactured by: LEO Laboratories Ltd., Dublin 12, Ireland

To report SUSPECTED ADVERSE REACTIONS, contact LEO Pharma

Inc. at 1-877-494-4536 or FDA at 1-800-FDA-1088 or

www.fda.gov/medwatch

Revised 06/2017

PRINCIPAL DISPLAY PANEL - 60 g Tube Carton

NDC 66993-877-61 PRASCO Calcipotriene Cream, 0.005% Net Wt. 60 g Rx only



Principal Display Panel - 120 g Tube Carton

PRASCO

NDC 66993-877-78

Calcipotriene Cream 0.005%

Net Wt. 120 g

Rx only

No varnish

Each gram contains 0.05 mg of calcipotriene in a cream base of cetearyl alcohol, ceteth-20, diazolidinyl urea, dichlorobenzyl alcohol, dibasic sodium phosphate, edetate disodium, dl-alpha tocopherol, glycerin, mineral oil, petrolatum, and water.

Manufactured by: LEO Laboratories Ltd., Dublin 12, Ireland

Manufactured for: Prasco Laboratories, Mason, OH 45040 USA

ss. 08/20

FOR TOPICAL DERMATOLOGIC USE ONLY. Not for Ophthalmic, Oral or Intravaginal Use.

Usual Dosage: Apply twice daily, or as directed by physician. See Insert for complete information.

WARNING: Keep Out of Reach of Children.

NDC 66993-877-78

A PRASCO

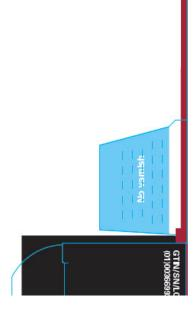
Calcipotriene Cream 0.005%

Net Wt. 120 g

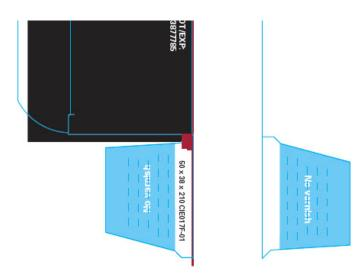
Rx only

Store at controlled room temperature 15°C-25°C (59°F-77°F). Do not freeze,









CALCIPOTRI calcipotriene crea								
Product Inform	nation							
Product Type	HUMAN PRESCRIPTION DRUG Item Code (Source)						:66993-877	
Route of Adminis	stration							
Active Ingredie	ent/Active	Moiety						
Ingredient Name Basis of Streng						ength	Strength	
CALCIPOTRIENE (UNII: 143NQ3779B) (CALCIPOTRIENE - UNII:143NQ3779B) CALCIPOTRIENE							50 ug in 1 g	
Inactive Ingree	dients							
Ingredient Name							Strength	
CETOSTEARYL ALC		DMT128M1S)						
CETETH-20 (UNII: 18								
DICHLOROBENZYL SODIUM PHOSPHA		-						
EDETATE DISODIUI								
GLYCERIN (UNII: PD								
MINERAL OIL (UNII: T5L8T28FGP)								
PETROLATUM (UNII	: 4T6H12BN9U)							
WATER (UNII: 059QF	OKOOR)							
ALPHATOCOPHE	ROL, DL- (UNII	7QWA1RIO01)						
DIAZOLIDINYL URE	A (UNII: H5RIZ3	3MPW4)						
Packaging								
# Item Code	Pac	kage Descriptio	on	Marketing Start Marketing Date Date				
1 NDC:66993-877- 61	1 in 1 CARTON		1	10/01/1996	5			

1	60 g in 1 TUBE; Type 0: Not a Combination Product							
2 NDC:66993-877-78	1 in 1 CARTON	10/01/1996						
2	120 g in 1 TUBE; Type 0: Not a Combination Product							
Marketing Information								
Marketing Category	Application Number or Monograp Citation	h Marketing Start Date	Marketing End Date					
NDA AUTHORIZED GENERIC	NDA020554	10/01/1996						

Labeler - Prasco Laboratories (065969375)

Establishment						
Name	Address	ID/FEI	Business Operations			
LEO Laboratories Ltd.		219532322	ANALYSIS(66993-877), MANUFACTURE(66993-877), PACK(66993-877), LABEL(66993-877)			

Revised: 12/2022

Prasco Laboratories