MILRINONE LACTATE IN DEXTROSE- milrinone lactate in dextrose injection, solution

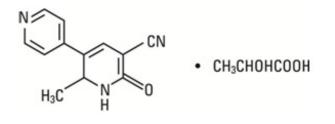
Hikma Pharmaceuticals USA Inc.

MILRINONE LACTATE INJECTION

Rx Only

DESCRIPTION

Milrinone lactate injection is a member of a class of bipyridine inotropic/vasodilator agents with phosphodiesterase inhibitor activity, distinct from digitalis glycosides or catecholamines. Milrinone lactate is designated chemically as 1,6-dihydro-2-methyl-6-oxo-[3,4'-bipyridine]-5-carbonitrile lactate and has the following structure:



Milrinone is an off-white to tan crystalline compound with a molecular weight of 211.2 and a molecular formula of $C_{12}H_9N_3O$. It is slightly soluble in methanol, and very slightly soluble in chloroform and in water. As the lactate salt, it is stable and colorless to pale yellow in solution. Milrinone lactate is available as sterile aqueous solutions of the lactate salt of milrinone for injection or infusion intravenously.

Sterile, Single Dose Vials: Single dose vials of 10, 20 and 50 mL contain in each mL milrinone lactate equivalent to 1 mg milrinone and 47 mg Dextrose Anhydrous, USP, in Water for Injection, USP. The pH is adjusted to between 3.2 and 4.0 with lactic acid or sodium hydroxide. The total concentration of lactic acid can vary between 0.95 mg/mL and 1.29 mg/mL. These vials require preparation of dilutions prior to administration to patients intravenously.

Pre-Mix Flexible Containers: The Flexible Containers provide two ready-to-use dilutions of milrinone in volumes of 100 mL and 200 mL of 5% Dextrose Injection. Each mL contains milrinone lactate equivalent to 200 mcg (0.2 mg) milrinone. The nominal concentration of lactic acid is 0.282 mg/mL. Each mL also contains 49.4 mg Dextrose Anhydrous, USP. The pH is adjusted to between 3.2 and 4.0 with lactic acid or sodium hydroxide. The flexible plastic container is comprised of polypropylene with a foil overwrap. Water can permeate the plastic into the overwrap, but the amount is insufficient to significantly affect the pre-mix solution.

CLINICAL PHARMACOLOGY

Milrinone is a positive inotrope and vasodilator, with little chronotropic activity different in structure and mode of action from either the digitalis glycosides or catecholamines.

Milrinone, at relevant inotropic and vasorelaxant concentrations, is a selective inhibitor of peak III cAMP phosphodiesterase isozyme in cardiac and vascular muscle. This inhibitory action is consistent with cAMP mediated increases in intracellular ionized calcium and contractile force in cardiac muscle, as well as with cAMP dependent contractile protein phosphorylation and relaxation in vascular muscle. Additional experimental evidence also indicates that milrinone is not a beta-adrenergic agonist nor does it inhibit sodiumpotassium adenosine triphosphatase activity as do the digitalis glycosides.

Clinical studies in patients with congestive heart failure have shown that milrinone produces dose-related and plasma drug concentration-related increases in the maximum rate of increase of left ventricular pressure. Studies in normal subjects have shown that milrinone produces increases in the slope of the left ventricular pressuredimension relationship, indicating a direct inotropic effect of the drug. Milrinone also produces dose-related and plasma concentration-related increases in forearm blood flow in patients with congestive heart failure, indicating a direct arterial vasodilator activity of the drug.

Both the inotropic and vasodilatory effects have been observed over the therapeutic range of plasma milrinone concentrations of 100 ng/mL to 300 ng/mL.

In addition to increasing myocardial contractility, milrinone improves diastolic function as evidenced by improvements in left ventricular diastolic relaxation.

The acute administration of intravenous milrinone has also been evaluated in clinical trials in excess of 1600 patients, with chronic heart failure, heart failure associated with cardiac surgery, and heart failure associated with myocardial infarction. The total number of deaths, either on therapy or shortly thereafter (24 hours) was 15, less than 0.9%, few of which were thought to be drug-related.

Pharmacokinetics

Following intravenous injections of 12.5 mcg/kg to 125 mcg/kg to congestive heart failure patients, milrinone had a volume of distribution of 0.38 liters/kg, a mean terminal elimination half-life of 2.3 hours, and a clearance of 0.13 liters/kg/hr. Following intravenous infusions of 0.2 mcg/kg/min to 0.7 mcg/kg/min to congestive heart failure patients, the drug had a volume of distribution of about 0.45 liters/kg, a mean terminal elimination half-life of 2.4 hours, and a clearance of 0.14 liters/kg/hr. These pharmacokinetic parameters were not dose-dependent, and the area under the plasma concentration versus time curve following injections was significantly dose-dependent.

Milrinone has been shown (by equilibrium dialysis) to be approximately 70% bound to human plasma protein.

The primary route of excretion of milrinone in man is via the urine. The major urinary excretions of orally administered milrinone in man are milrinone (83%) and its 0-glucuronide metabolite (12%). Elimination in normal subjects via the urine is rapid, with approximately 60% recovered within the first two hours following dosing and approximately 90% recovered within the first eight hours following dosing. The mean renal clearance of milrinone is approximately 0.3 liters/min, indicative of active secretion.

Pharmacodynamics

In patients with heart failure due to depressed myocardial function, milrinone produced a prompt dose and plasma concentration related increase in cardiac output and decreases in pulmonary capillary wedge pressure and vascular resistance, which were accompanied by mild-to-moderate increases in heart rate. Additionally, there is no increased effect on myocardial oxygen consumption. In uncontrolled studies, hemodynamic improvement during intravenous therapy with milrinone was accompanied by clinical symptomatic improvement, but the ability of milrinone to relieve symptoms has not been evaluated in controlled clinical trials. The great majority of patients experience improvements in hemodynamic function within 5 to 15 minutes of the initiation of therapy.

In studies in congestive heart failure patients, milrinone when administered as a loading injection followed by a maintenance infusion produced significant mean initial increases in cardiac index of 25 percent, 38 percent, and 42 percent at dose regimens of 37.5 mcg/kg/0.375 mcg/kg/min, 50 mcg/kg/0.5 mcg/kg/min, and 75 mcg/kg/0.75 mcg/kg/min, respectively. Over the same range of loading injections and maintenance infusions, pulmonary capillary wedge pressure significantly decreased by 20 percent, 23 percent, and 36 percent, respectively, while systemic vascular resistance significantly decreased by 17 percent, 21 percent, and 37 percent. Mean arterial pressure fell by up to 5 percent at the two lower dose regimens, but by 17 percent at the highest dose. Patients evaluated for 48 hours maintained improvements in hemodynamic function, with no evidence of diminished response (tachyphylaxis). A smaller number of patients have received infusions of milrinone for periods up to 72 hours without evidence of tachyphylaxis.

The duration of therapy should depend upon patient responsiveness.

Milrinone has a favorable inotropic effect in fully digitalized patients without causing signs of glycoside toxicity. Theoretically, in cases of atrial flutter/fibrillation, it is possible that milrinone may increase ventricular response rate because of its slight enhancement of AV node conduction. In these cases, digitalis should be considered prior to the institution of therapy with milrinone.

Improvement in left ventricular function in patients with ischemic heart disease has been observed. The improvement has occurred without inducing symptoms or electrocardiographic signs of myocardial ischemia.

The steady-state plasma milrinone concentrations after approximately 6 to 12 hours of unchanging maintenance infusion of 0.5 mcg/kg/min are approximately 200 ng/mL. Near maximum favorable effects of milrinone on cardiac output and pulmonary capillary wedge pressure are seen at plasma milrinone concentrations in the 150 ng/mL to 250 ng/mL range.

INDICATIONS AND USAGE

Milrinone lactate injection is indicated for the short-term intravenous treatment of patients with acute decompensated heart failure. Patients receiving milrinone should be observed closely with appropriate electrocardiographic equipment. The facility for immediate treatment of potential cardiac events, which may include life threatening ventricular arrhythmias, must be available. The majority of experience with intravenous milrinone has been in patients receiving digoxin and diuretics. There is no experience in controlled trials with infusions of milrinone for periods exceeding 48 hours.

CONTRAINDICATIONS

Milrinone lactate injection is contraindicated in patients who are hypersensitive to it.

WARNINGS

Whether given orally or by continuous or intermittent intravenous infusion, milrinone has not been shown to be safe or effective in the longer (greater than 48 hours) treatment of patients with heart failure. In a multicenter trial of 1088 patients with Class III and IV heart failure, long-term oral treatment with milrinone was associated with no improvement in symptoms and an increased risk of hospitalization and death. In this study, patients with Class IV symptoms appeared to be at particular risk of life-threatening cardiovascular reactions. There is no evidence that milrinone given by longterm continuous or intermittent infusion does not carry a similar risk.

The use of milrinone both intravenously and orally has been associated with increased frequency of ventricular arrhythmias, including nonsustained ventricular tachycardia. Long-term oral use has been associated with an increased risk of sudden death. Hence, patients receiving milrinone should be observed closely with the use of continuous electrocardiographic monitoring to allow the prompt detection and management of ventricular arrhythmias.

PRECAUTIONS

General

Milrinone should not be used in patients with severe obstructive aortic or pulmonic valvular disease in lieu of surgical relief of the obstruction. Like other inotropic agents, it may aggravate outflow tract obstruction in hypertrophic subaortic stenosis.

Supraventricular and ventricular arrhythmias have been observed in the high-risk population treated. In some patients, injections of milrinone and oral milrinone have been shown to increase ventricular ectopy, including nonsustained ventricular tachycardia. The potential for arrhythmia, present in congestive heart failure itself, may be increased by many drugs or combinations of drugs. Patients receiving milrinone should be closely monitored during infusion.

Milrinone produces a slight shortening of AV node conduction time, indicating a potential for an increased ventricular response rate in patients with atrial flutter/fibrillation which is not controlled with digitalis therapy.

During therapy with milrinone, blood pressure and heart rate should be monitored and the rate of infusion slowed or stopped in patients showing excessive decreases in blood pressure.

If prior vigorous diuretic therapy is suspected to have caused significant decreases in cardiac filling pressure, milrinone should be cautiously administered with monitoring of blood pressure, heart rate, and clinical symptomatology.

There is no experience in controlled trials with infusions of milrinone for periods exceeding 48 hours. Cases of infusion site reaction have been reported with intravenous milrinone therapy (see **ADVERSE REACTIONS**). Consequently, **careful monitoring of the infusion site should be maintained** to avoid possible extravasation.

Use in Acute Myocardial Infarction

No clinical studies have been conducted in patients in the acute phase of post myocardial infarction. Until further clinical experience with this class of drugs is gained, milrinone is not recommended in these patients.

Laboratory Tests

Fluid and Electrolytes: Fluid and electrolyte changes and renal function should be carefully monitored during therapy with milrinone. Improvement in cardiac output with resultant diversis may necessitate a reduction in the dose of divertic. Potassium loss due to excessive diversis may predispose digitalized patients to arrhythmias. Therefore, hypokalemia should be corrected by potassium supplementation in advance of or during use of milrinone.

Drug Interactions

No untoward clinical manifestations have been observed in limited experience with patients in whom milrinone was used concurrently with the following drugs: digitalis glycosides; lidocaine, quinidine; hydralazine, prazosin; isosorbide dinitrate, nitroglycerin; chlorthalidone, furosemide, hydrochlorothiazide, spironolactone; captopril; heparin, warfarin, diazepam, insulin; and potassium supplements.

Chemical Interactions

There is an immediate chemical interaction which is evidenced by the formation of a precipitate when furosemide is injected into an intravenous line of an infusion of milrinone. Therefore, furosemide should not be administered in intravenous lines containing milrinone.

Carcinogenesis, Mutagenesis, Impairment of Fertility

Twenty-four months of oral administration of milrinone to mice at doses up to 40 mg/kg/day (about 50 times the human oral therapeutic dose in a 50 kg patient) was unassociated with evidence of carcinogenic potential. Neither was there evidence of carcinogenic potential when milrinone was orally administered to rats at doses up to 5 mg/kg/day (about 6 times the human oral therapeutic dose) for twenty-four months or at 25 mg/kg/day (about 30 times the human oral therapeutic dose) for up to 18 months in males and 20 months in females. Whereas the Chinese Hamster Ovary Chromosome Aberration Assay was positive in the presence of a metabolic activation system, results from the Ames Test, the Mouse Lymphoma Assay, the Micronucleus Test, and the *in vivo* Rat Bone Marrow Metaphase Analysis indicated an absence of mutagenic potential. In reproductive performance studies in rats, milrinone had no effect on male or female fertility at oral doses up to 32 mg/kg/day.

Animal Toxicity

Oral and intravenous administration of toxic dosages of milrinone to rats and dogs

resulted in myocardial degeneration/fibrosis and endocardial hemorrhage, principally affecting the left ventricular papillary muscles. Coronary vascular lesions characterized by periarterial edema and inflammation have been observed in dogs only. The myocardial/endocardial changes are similar to those produced by beta-adrenergic receptor agonists such as isoproterenol, while the vascular changes are similar to those produced by minoxidil and hydralazine. Doses within the recommended clinical dose range (up to 1.13 mg/kg/day) for congestive heart failure patients have not produced significant adverse effects in animals.

Pregnancy Category C

Oral administration of milrinone to pregnant rats and rabbits during organogenesis produced no evidence of teratogenicity at dose levels up to 40 mg/kg/day and 12 mg/kg/day, respectively. Milrinone did not appear to be teratogenic when administered intravenously to pregnant rats at doses up to 3 mg/kg/day (about 2.5 times the maximum recommended clinical intravenous dose) or pregnant rabbits at doses up to 12 mg/kg/day, although an increased resorption rate was apparent at both 8 mg/kg/day and 12 mg/kg/day (intravenous) in the latter species. There are no adequate and well-controlled studies in pregnant women. Milrinone should be used during pregnancy only if the potential benefit justifies the potential risk to the fetus.

Nursing Mothers

Caution should be exercised when milrinone is administered to nursing women, since it is not known whether it is excreted in human milk.

Pediatric Use

Safety and effectiveness in pediatric patients have not been established.

Use in Elderly Patients

There are no special dosage recommendations for the elderly patient. Ninety percent of all patients administered milrinone in clinical studies were within the age range of 45 to 70 years, with a mean age of 61 years. Patients in all age groups demonstrated clinically and statistically significant responses. No age-related effects on the incidence of adverse reactions have been observed. Controlled pharmacokinetic studies have not disclosed any age-related effects on the distribution and elimination of milrinone.

ADVERSE REACTIONS

Cardiovascular Effects

In patients receiving milrinone in Phase II and III clinical trials, ventricular arrhythmias were reported in 12.1%: Ventricular ectopic activity, 8.5%; nonsustained ventricular tachycardia, 2.8%; sustained ventricular tachycardia, 1% and ventricular fibrillation, 0.2% (2 patients experienced more than one type of arrhythmia). Holter recordings demonstrated that in some patients injection of milrinone increased ventricular ectopy, including nonsustained ventricular tachycardia. Life-threatening arrhythmias were infrequent and when present have been associated with certain underlying factors such as preexisting arrhythmias, metabolic abnormalities (e.g., hypokalemia), abnormal digoxin levels and catheter insertion. Milrinone was not shown to be arrhythmogenic in

an electrophysiology study. Supraventricular arrhythmias were reported in 3.8% of the patients receiving milrinone. The incidence of both supraventricular and ventricular arrhythmias has not been related to the dose or plasma milrinone concentration.

Other cardiovascular adverse reactions include hypotension, 2.9% and angina/chest pain, 1.2%.

In the post-marketing experience, there have been rare cases of "torsades de pointes" reported.

CNS Effects

Headaches, usually mild to moderate in severity, have been reported in 2.9% of patients receiving milrinone.

Other Effects

Other adverse reactions reported, but not definitely related to the administration of milrinone include hypokalemia, 0.6%; tremor, 0.4%; and thrombocytopenia, 0.4%.

Isolated spontaneous reports of bronchospasm and anaphylactic shock have been received; and in the post-marketing experience, liver function test abnormalities and skin reactions such as rash have been reported.

Post-Marketing Adverse Event Reports

In addition to adverse events reported from clinical trials, the following events have been reported from worldwide post-marketing experience with milrinone:

- Isolated spontaneous reports of bronchospasm and anaphylactic shock.
- Liver function test abnormalities and skin reactions such as rash.
- Administration site conditions: Infusion site reaction.

To report SUSPECTED ADVERSE REACTIONS, contact West-ward Pharmaceutical Corp. at 1-877-233-2001 or the FDA at 1-800-FDA-1088 or www.fda.gov/medwatch.

OVERDOSAGE

Doses of milrinone may produce hypotension because of its vasodilator effect. If this occurs, administration of milrinone should be reduced or temporarily discontinued until the patient's condition stabilizes. No specific antidote is known, but general measures for circulatory support should be taken.

DOSAGE AND ADMINISTRATION

Milrinone Lactate in 5% Dextrose Injection should **not** be used for administering a loading dose. The information regarding loading doses for milrinone is for 1 mg/mL vial only.

A loading dose of milrinone lactate injection **(1 mg [base]/mL)** should be administered followed by a continuous infusion (maintenance dose) according to the following guidelines:

Loading Dose

50 mcg/kg: Administer slowly over 10 minutes.

The table below shows the loading dose in milliliters (mL) of milrinone (1 mg/mL) by patient body weight (kg).

Loading Dose (mL) Using 1 mg/mL Concentration

Patient Body Weight (kg)										
kg	30	40	50	60	70	80	90	100	110	120
mL	1.5	2.0	2.5	3.0	3.5	4.0	4.5	5.0	5.5	6.0

The loading dose may be given undiluted, but diluting to a rounded total volume of 10 or 20 mL (see Maintenance Dose for diluents) may simplify the visualization of the injection rate.

Maintenance Dose

	Infusion Rate	<u>Total Daily Dose</u> (24 hours)	
Minimum	0.375 mcg/kg/min	0.59 mg/kg	Administer as a
Standard	0.50 mcg/kg/min	0.77 mg/kg	continuous
Maximum	0.75 mcg/kg/min	1.13 mg/kg	intravenous infusion

Maintenance Dose

Milrinone drawn from vials should be diluted prior to maintenance dose administration. The diluents that may be used are 0.45% Sodium Chloride Injection, USP, 0.9% Sodium Chloride Injection, USP, or 5% Dextrose Injection, USP. The table below shows the volume of diluent in milliliters (mL) that must be used to achieve 200 mcg/mL concentration for infusion, and the resultant total volumes.

Desired Infusion Concentration	Milrinone 1 mg/mL	Diluent	Total Volume
mcg/mL	(mL)	(mL)	(mL)
200	10	40	50
200	20	80	100

The infusion rate should be adjusted according to hemodynamic and clinical response. Patients should be closely monitored. In controlled clinical studies, most patients showed an improvement in hemodynamic status as evidenced by increases in cardiac output and reductions in pulmonary capillary wedge pressure.

Note: See "**Dosage Adjustment in Renally Impaired Patients**." Dosage may be titrated to the maximum hemodynamic effect and should not exceed 1.13 mg/kg/day. Duration of therapy should depend upon patient responsiveness.

The maintenance dose in mL/hr by patient body weight (kg) may be determined by

reference to the following table.

Note: Milrinone Lactate in 5% Dextrose Injection supplied in 100 mL and 200 mL Flexible Containers (200 mcg/mL in 5% Dextrose Injection) need not be diluted prior to use.

Maintenance Dose	Patient Body Weight (kg)									
(mcg/kg/min)	30	40	50	60	70	80	90	100	110	120
0.375	3.4	4.5	5.6	6.8	7.9	9.0	10.1	11.3	12.4	13.5
0.400	3.6	4.8	6.0	7.2	8.4	9.6	10.8	12.0	13.2	14.4
0.500	4.5	6.0	7.5	9.0	10.5	12.0	13.5	15.0	16.5	18.0
0.600	5.4	7.2	9.0	10.8	12.6	14.4	16.2	18.0	19.8	21.6
0.700	6.3	8.4	10.5	12.6	14.7	16.8	18.9	21.0	23.1	25.2
0.750	6.8	9.0	11.3	13.5	15.8	18.0	20.3	22.5	24.8	27.0

Milrinone Infusion Rate (mL/hr) Using 200 mcg/mL Concentration

When administering milrinone by continuous infusion, it is advisable to use a calibrated electronic infusion device.

The Flexible Container has a concentration of milrinone equivalent to 200 mcg/mL in 5% Dextrose Injection and is more convenient to use than dilutions prepared from the vials. To use the Flexible Container, tear the overwrap at the notch and remove the Pre-Mix solution container. Squeeze the container firmly to check for leaks. Discard the container if leaks are found since the sterility of the product could be affected. Do not add supplementary medication.

To prepare the container for administration of milrinone intravenously, use aseptic techniques.

- 1. The flow control clamp of the administration set is closed.
- 2. The cover of the outlet port at the bottom of the container is removed.
- 3. Noting the full directions on the administration set carton, the piercing pin of the set is inserted into the port with a twisting motion until it is firmly seated.
- 4. The container is suspended on the hanger.
- 5. The drip chamber is squeezed and released to establish the fill level.
- 6. The flow control clamp is opened to expel air from the set, and then closed.
- 7. The set is attached to the venipuncture device, primed, and if not indwelling, the venipuncture is performed.
- 8. The rate of administration is controlled with the flow control clamp. WARNING- DO NOT USE IN SERIES CONNECTIONS. Caution: Do not use plastic containers in series connections. Such use could result in air embolism due to residual air being drawn from the primary container before administration of the fluid from the secondary container is complete.

Intravenous drug products should be inspected visually and should not be used if particulate matter or discoloration is present.

Dosage Adjustment in Renally Impaired Patients

Data obtained from patients with severe renal impairment (creatinine clearance = 0 to 30 mL/min) but without congestive heart failure have demonstrated that the presence of renal impairment significantly increases the terminal elimination half-life of milrinone. Reductions in infusion rate may be necessary in patients with renal impairment. For patients with clinical evidence of renal impairment, the recommended infusion rate can be obtained from the following table:

Creatinine Clearance (mL/min/1.73m ²)	Infusion Rate (mcg/kg/min)
5	0.20
10	0.23
20	0.28
30	0.33
40	0.38
50	0.43

HOW SUPPLIED

Milrinone Lactate Injection is supplied as 10 mL single dose vials in a box of 10, NDC 0143-9710-10, or box of 25, NDC 0143-9710-25; as 20 mL single dose vials in a box of 10, NDC 0143-9709-10; as a 50 mL single dose vial in a box of 1, NDC 0143-9708-01, or box of 10, NDC 0143-9708-10, containing a sterile, clear, colorless to pale yellow solution. Each mL contains milrinone lactate equivalent to 1 mg milrinone.

Milrinone Lactate Injection in 5% Dextrose in Flexible Containers are supplied as 100 mL (200 mcg/mL) in 5% Dextrose Injection single units, NDC 0143-9719-10; as 200 mL (200 mcg/mL) in 5% Dextrose Injection single units, NDC 0143-9718-10.

Store at 20° to 25°C (68° to 77°F) [See USP Controlled Room Temperature]. Avoid freezing.

Exposure of pharmaceutical products to heat should be minimized. Avoid excessive heat.

Brief exposure of Flexible Containers up to 40°C (104°F) does not adversely affect the product.

Manufactured by: HIKMA FARMACÊUTICA (PORTUGAL), S.A. Estrada do Rio da Mó, 8, 8A e 8B - Fervença - 2705-906 Terrugem SNT, PORTUGAL

Distributed by: WEST-WARD PHARMACEUTICAL CORP. Eatontown, NJ 07724 USA

Revised: 04/2011

PIN238-WES/2

PRINCIPAL DISPLAY PANEL

100 mL Single Dose Flexible Container

NDC 0143-9719-01 Milrinone Lactate in 5% Dextrose Injection 20 mg/100 mL (200 mcg/mL) Rx Only

Sterile Nonpyrogenic

EACH mL CONTAINS MILRINONE LACTATE EQUIVALENT TO 0.2 mg MILRINONE, 0.282 mg LACTIC ACID, 49.4 mg DEXTROSE ANHYDROUS, USP IN WATER FOR INJECTION, USP. THE pH IS ADJUSTED TO BETWEEN 3.2 AND 4.0 WITH LACTIC ACID OR SODIUM HYDROXIDE. NO PRESERVATIVE IS ADDED. EACH FLEXIBLE CONTAINER IS FOR ONE INFUSION ONLY. USE ONLY IF SOLUTION IS CLEAR, COLORLESS TO PALE YELLOW. DO NOT USE IF THE FLEXIBLE CONTAINER LEAKS (SQUEEZE FIRMLY) OR SHOWS SIGNS OF DAMAGE. DISCARD UNUSED PORTION. **USUAL DOSAGE:** SEE PACKAGE INSERT.

MUST NOT BE USED IN SERIES CONNECTIONS.

STORE AT 20^o TO 25^oC (68^o TO 77^oF) [SEE USP CONTROLLED ROOM TEMPERATURE].

Milrinone Lactate in 5% Dextrose Injection					
) mg/100 m 200 mcg/mL				
R _x Only		Sterile Nonpy	rogenic		
EACH mL CONTAINS MILRIN 0.282 mg LACTIC ACID, 49.4 r INJECTION, USP. THE pH IS A ACID OR SODIUM HYDROXIC CONTAINER IS FOR ONE INF COLORLESS TO PALE YELLOV LEAKS (SQUEEZE FIRMLY) OF PORTION. USUAL DOSAGE: 1	mg DEXTROSE ANHYD ADJUSTED TO BETWEI DE. NO PRESERVATIV SUSION ONLY. USE ON W. DO NOT USE IF TH R SHOWS SIGNS OF D SEE PACKAGE INSER	DROUS, USP IN WAT EN 3.2 AND 4.0 WITH E IS ADDED. EACH F LY IF SOLUTION IS (E FLEXIBLE CONTAIL MAMAGE. DISCARD (TER FOR I LACTIC LEXIBLE CLEAR, NER UNUSED		
MUST NOT BE USED IN SER	IES CONNECTIONS.		OTE		
STORE AT 20° TO 25°C (68° T TEMPERATURE]. Mfd. by: HIKMA F Dist. by: WEST-WARD PHAR	ARMACÊUTICA (PO	ORTUGAL) S.A.	PBAG100TE		
	DC 0143-971		124 054		

100 mL Single Dose Flexible Container NDC 0143-9719-01 Milrinone Lactate in 5% Dextrose Injection

20 mg/100 mL (200 mcg/mL) Rx Only

Sterile Nonpyrogenic

Each mL contains milrinone lactate equivalent to 0.2 mg milrinone, 0.282 mg lactic acid, 49.4 mg

Dextrose Anhydrous, USP in Water for Injection, USP. The pH is adjusted to between 3.2 and 4.0

with lactic acid or sodium hydroxide. No preservative is added. Each flexible container is for one

infusion only. Use only if solution is clear, colorless to pale yellow. Discard unused portion.

The overwrap is a moisture barrier. Do not remove unit from the overwrap until ready for use.

After removing overwrap, check for minute leaks by squeezing container firmly. If leaks are

found, discard unit as sterility may be impaired.

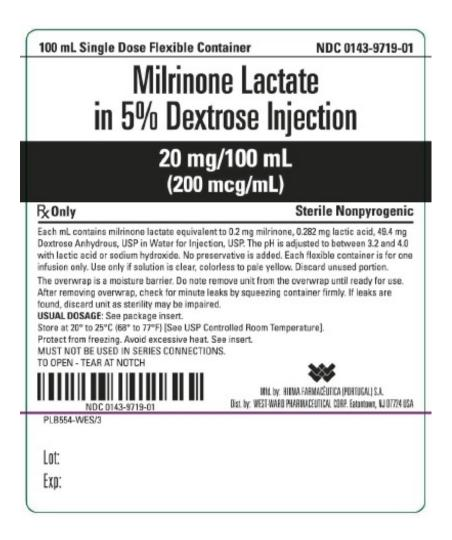
USUAL DOSAGE: See package insert.

Store at 20^o to 25^oC (68^o to 77^oF) [See USP Controlled Room Temperature].

Protect from freezing. Avoid excessive heat. See insert.

MUST NOT BE USED IN SERIES CONNECTIONS.

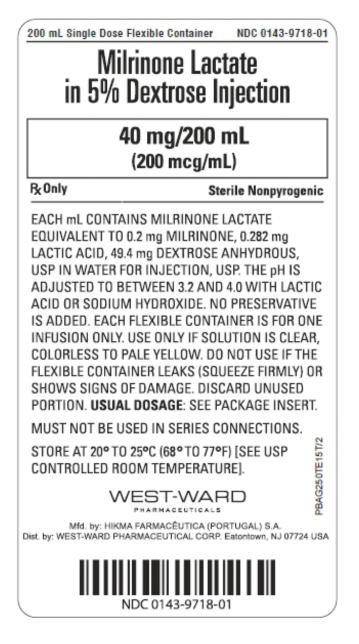
TO OPEN - TEAR AT NOTCH



PRINCIPAL DISPLAY PANEL

200 mL Single Dose Flexible Container NDC 0143-9718-01 Milrinone Lactate in 5% Dextrose Injection 40 mg/200 mL (200 mcg/mL) Rx Only Sterile Nonpyrogenic

EACH mL CONTAINS MILRINONE LACTATE EQUIVALENT TO 0.2 mg MILRINONE, 0.282 mg LACTIC ACID, 49.4 mg DEXTROSE ANHYDROUS, USP IN WATER FOR INJECTION, USP. THE pH IS ADJUSTED TO BETWEEN 3.2 AND 4.0 WITH LACTIC ACID OR SODIUM HYDROXIDE. NO PRESERVATIVE IS ADDED. EACH FLEXIBLE CONTAINER IS FOR ONE INFUSION ONLY. USE ONLY IF SOLUTION IS CLEAR, COLORLESS TO PALE YELLOW. DO NOT USE IF THE FLEXIBLE CONTAINER LEAKS (SQUEEZE FIRMLY) OR SHOWS SIGNS OF DAMAGE. DISCARD UNUSED PORTION. **USUAL DOSAGE:** SEE PACKAGE INSERT. MUST NOT BE USED IN SERIES CONNECTIONS. STORE AT 20° TO 25°C (68° TO 77°F) [SEE USP CONTROLLED ROOM TEMPERATURE].



200 mL Single Dose Flexible Container NDC 0143-9718-01 Milrinone Lactate in 5% Dextrose Injection 40 mg/200 mL (200 mcg/mL) Rx Only Sterile Nonpyrogenic Each mL contains milrinone lactate equivaled

Each mL contains milrinone lactate equivalent to 0.2 mg milrinone, 0.282 mg lactic acid, 49.4 mg Dextrose Anhydrous, USP in Water for Injection, USP. The pH is adjusted to between 3.2 and 4.0 with lactic acid or sodium hydroxide. No preservative is added. Each flexible container is for one infusion only. Use only if solution is clear, colorless to pale yellow. Discard unused point

Use only if solution is clear, colorless to pale yellow. Discard unused portion. The overwrap is a moisture barrier. Do not remove unit from the overwrap until ready for use. After removing overwrap, check for minute leaks by squeezing container firmly. If leaks are found, discard unit as sterility may be impaired.

USUAL DOSAGE: See package insert.

Store at 20° to 25°C (68° to 77°F) [See USP Controlled Room Temperature]. Protect from freezing. Avoid excessive heat. See insert. MUST NOT BE USED IN SERIES CONNECTIONS. TO OPEN - TEAR AT NOTCH



SERIALIZATION IMAGE

		njection, solution					
Product Info	rmation						
Product Type HUMAN PRESCRIPTION DRUG Item					ltem Code (Source) N		
Route of Admii	e of Administration INTRAVENOUS						
Active Ingred	dient/Active	Moiety					
	Ingree	dient Name		Basis	of Strength	Strength	
MILRINONE LACT	ATE (UNII: 9K8XI	R81MO8) (MILRINONE - UNII:JU9YA)	(04C7)	MILRING	DNE	200 ug in 1 ml	
nactive Ingr	edients						
		redient Name			Stre	ength	
LACTIC ACID (UN	II: 33X04XA5AT)				0.282 mg in 1	mL	
ANHYDROUS DEXTROSE (UNII: 5SL0G7R0OK) 49.4 mg in 1 mL							
	-	SLOG7ROOK)			49.4 mg in 1 m	۱L	
	-	SLOG7ROOK)			49.4 mg in 1 m	۱L	
	-	SLOG7ROOK)			49.4 mg in 1 m	۱L	
WATER (UNII: 059	-	SLOG7ROOK)			49.4 mg in 1 m	ור וו	
WATER (UNII: 059	QF0KO0R)	SLOG7ROOK) Ckage Description	Ma		g Start M	arketing End Date	
WATER (UNII: 059 Packaging # Item Code	QF0KO0R)	ckage Description		rketin	g Start M	arketing End	
WATER (UNII: 059 Packaging # Item Code 1 NDC:0143- 9719-10 NDC:0143	QF0KO0R) Pa 10 in 1 PACKAG	ckage Description		rketin Dat	g Start M	arketing End	
WATER (UNII: 059 Packaging # Item Code 1 NDC:0143- 9719-10 1 NDC:0143-	QF0KO0R) Pa 10 in 1 PACKAG 100 mL in 1 CO	ckage Description		rketin Dat	g Start M	arketing End	
WATER (UNII: 059 Packaging # Item Code 1 NDC:0143- 9719-10 1 NDC:0143- 9719-01	QF0KO0R) Pa 10 in 1 PACKAG 100 mL in 1 CO Combination Pr	ckage Description E NTAINER; Type 0: Not a oduct		rketin Dat	g Start M	arketing End	
WATER (UNII: 059 Packaging # Item Code 1 NDC:0143- 9719-10 1 NDC:0143-	QF0KO0R) Pa 10 in 1 PACKAG 100 mL in 1 CO Combination Pr Informat	ckage Description E NTAINER; Type 0: Not a oduct	01/21	rketin Dat	g Start Ma	arketing End	

MILRINONE LACTATE IN DEXTROSE milrinone lactate in dextrose injection, solution							
Product Information							
Product Type	HUMAN PRESCRIPTION DRUG	ltem Code (Source)	NDC:0143-9718				
Route of Administration INTRAVENOUS							
Active Ingredient/Active	Moiety						

		Ingredient Name	Basi	s of Strength	Strength	
мі	LRINONE LACT	ATE (UNII: 9K8XR81MO8) (MILRINONE - UNII:JU9YAX04		•	200 ug in 1 mL	
		(
In	active Ingro	edients				
Ingredient Name Strength						
LA	CTIC ACID (UNI	I: 33X04XA5AT)		0.282 mg in 1 r	nL	
AN	IHYDROUS DEX	TROSE (UNII: 5SL0G7R0OK)		49.4 mg in 1 m	L	
w	ATER (UNII: 0590	QF0KO0R)				
_						
Pa	ackaging					
#	ltem Code	Package Description	Marketin Dat	-	arketing End Date	
1	NDC:0143- 9718-10	10 in 1 PACKAGE	01/21/2010			
1	NDC:0143- 9718-01	200 mL in 1 CONTAINER; Type 0: Not a Combination Product				
Μ	larketing	Information				
	Marketing Category	Application Number or Monograph Citation	Marketin Dat		arketing End Date	
AN	DA	ANDA090038	01/21/2010			

Labeler - Hikma Pharmaceuticals USA Inc. (001230762)

Establishment						
Name	Address	ID/FEI	Business Operations			
HIKMA FARMACEUTICA (PORTUGAL), S.A		452742943	analysis(0143-9719, 0143-9718) , label(0143-9719, 0143-9718) , manufacture(0143-9719, 0143-9718) , pack(0143-9719, 0143-9718)			

Revised: 12/2018

Hikma Pharmaceuticals USA Inc.