# TRIAMCINOLONE ACETONIDE - triamcinolone acetonide ointment Macleods Pharmaceuticals Limited

-----

Triamcinolone Acetonide Ointment USP, 0.025%, 0.1%, 0.5%

Rx only

### **DESCRIPTION**

The topical corticosteroids constitute a class of primarily synthetic steroids used as antiinflammatory and antipruritic agents. The steroids in this class include triamcinolone acetonide. Triamcinolone acetonide is designated chemically as 9-Fluoro-11 $\beta$ , 16 $\alpha$ , 17, 21-tetrahydroxypregna-1,4-diene-3,20-dione cyclic 16,17-acetal with acetone.

The structural formula is:

Each gram of Triamcinolone Acetonide Ointment USP, 0.025%, 0.1% or 0.5% contains 0.25 mg, 1 mg or 5 mg triamcinolone acetonide, respectively, in an ointment base of light mineral oil and white petrolatum.

### CLINICAL PHARMACOLOGY

Topical corticosteroids share anti-inflammatory, antipruritic and vasoconstrictive actions. The mechanism of anti-inflammatory activity of the topical corticosteroids is unclear. Various laboratory methods, including vasoconstrictor assays, are used to compare and predict potencies and/or clinical efficacies of the topical corticosteroids. There is some evidence to suggest that a recognizable correlation exists between vasoconstrictor potency and therapeutic efficacy in man.

### **Pharmacokinetics**

The extent of percutaneous absorption of topical corticosteroids is determined by many factors including the vehicle, the integrity of the epidermal barrier, and the use of occlusive dressings. Topical corticosteroids can be absorbed from normal intact skin.

Inflammation and/or other disease processes in the skin increase percutaneous absorption. Occlusive dressings substantially increase the percutaneous absorption of topical corticosteroids. Thus, occlusive dressings may be a valuable therapeutic adjunct for treatment of resistant dermatoses (see **DOSAGE AND ADMINISTRATION**).

Once absorbed through the skin, topical corticosteroids are handled through pharmacokinetic pathways similar to systemically administered corticosteroids.

Corticosteroids are bound to plasma proteins in varying degrees. Corticosteroids are metabolized primarily in the liver and are then excreted by the kidneys. Some of the topical corticosteroids and their metabolites are also excreted into the bile.

### **INDICATIONS & USAGE**

Triamcinolone Acetonide Ointment is indicated for the relief of the inflammatory and pruritic manifestations of corticosteroid responsive dermatoses.

### CONTRAINDICATIONS

Topical corticosteroids are contraindicated in those patients with a history of hypersensitivity to any of the components of the preparations.

### **PRECAUTIONS**

### General

Systemic absorption of topical corticosteroids has produced reversible hypothalamic pituitary-adrenal (HPA) axis suppression, manifestations of Cushing's syndrome, hyperglycemia, and glucosuria in some patients.

Conditions which augment systemic absorption include the application of the more potent steroids, use over large surface areas, prolonged use, and the addition of occlusive dressings.

Therefore, patients receiving a large dose of any potent topical steroid applied to a large surface area or under an occlusive dressing should be evaluated periodically for evidence of HPA axis suppression by using the urinary free cortisol and ACTH stimulation tests, and for impairment of thermal homeostasis. If HPA axis suppression or elevation of the body temperature occurs, an attempt should be made to withdraw the drug, to reduce the frequency of application, substitute a less potent steroid, or use a sequential approach when utilizing the occlusive technique.

Recovery of HPA axis function and thermal homeostasis are generally prompt and complete upon discontinuation of the drug. Infrequently, signs and symptoms of steroid withdrawal may occur, requiring supplemental systemic corticosteroids. Occasionally, a patient may develop a sensitivity reaction to a particular occlusive dressing material or adhesive and a substitute material may be necessary.

Children may absorb proportionally larger amounts of topical corticosteroids and thus be more susceptible to systemic toxicity (**see PRECAUTIONS, Pediatric Use**).

If irritation develops, topical corticosteroids should be discontinued and appropriate therapy instituted.

In the presence of dermatological infections, the use of an appropriate antifungal or antibacterial agent should be instituted. If a favorable response does not occur promptly, the corticosteroid should be discontinued until the infection has been adequately controlled.

These preparations are not for ophthalmic use.

### Information for the Patient

Patients using topical corticosteroids should receive the following information and instructions:

- 1. This medication is to be used as directed by the physician. It is for external use only. Avoid contact with the eyes.
- 2. Patients should be advised not to use this medication for any disorder other than for which it was prescribed.
- 3. The treated skin area should not be bandaged or otherwise covered or wrapped as to be occlusive unless directed by the physician.
- 4. Patients should report any signs of local adverse reactions especially under occlusive dressing.
- 5. Parents of pediatric patients should be advised not to use tight-fitting diapers or plastic pants on a child being treated in the diaper area, as these garments may constitute occlusive dressings.

### **Laboratory Tests**

A urinary free cortisol test and ACTH stimulation test may be helpful in evaluating HPA axis suppression.

### Carcinogenesis, Mutagenesis, and Impairment of Fertility

Long-term animal studies have not been performed to evaluate the carcinogenic potential or the effect on fertility of topical corticosteroids.

Studies to determine mutagenicity with prednisolone and hydrocortisone showed negative results.

### **Pregnancy: Teratogenic Effects**

Category C. Corticosteroids are generally teratogenic in laboratory animals when administered systemically at relatively low dosage levels. The more potent corticosteroids have been shown to be teratogenic after dermal application in laboratory animals. There are no adequate and well-controlled studies in pregnant women on teratogenic effects from topically applied corticosteroids. Therefore, topical corticosteroids should be used during pregnancy only if the potential benefit justifies the potential risk to the fetus. Drugs of this class should not be used extensively on pregnant patients, in large amounts, or for prolonged periods of time.

### **Nursing Mothers**

It is not known whether topical administration of corticosteroids could result in sufficient

systemic absorption to produce detectable quantities in breast milk. Systemically administered corticosteroids are secreted into breast milk in quantities not likely to have a deleterious effect on the infant. Nevertheless, caution should be exercised when topical corticosteroids are administered to a nursing woman.

#### Pediatric Use

Pediatric patients may demonstrate greater susceptibility to topical corticosteroid induced HPA axis suppression and Cushing's syndrome than mature patients because of a larger skin surface area to body weight ratio.

HPA axis suppression, Cushing's syndrome, and intracranial hypertension have been reported in children receiving topical corticosteroids. Manifestations of adrenal suppression in children include linear growth retardation, delayed weight gain, low plasma cortisol levels, and absence of response to ACTH stimulation. Manifestations of intracranial hypertension include bulging fontanelles, headaches, and bilateral papilledema.

Administration of topical corticosteroids to children should be limited to the least amount compatible with an effective therapeutic regimen. Chronic corticosteroid therapy may interfere with the growth and development of children.

### **ADVERSE REACTIONS**

The following local adverse reactions are reported infrequently with topical corticosteroids, but may occur more frequently with the use of occlusive dressings (reactions are listed in an approximate decreasing order of occurrence): burning, itching, irritation, dryness, folliculitis, hypertrichosis, acneiform eruptions, hypopigmentation, perioral dermatitis, allergic contact dermatitis, maceration of the skin, secondary infection, skin atrophy, striae, and miliaria.

### **OVERDOSAGE**

Topically applied corticosteroids can be absorbed in sufficient amounts to produce systemic effects (see **PRECAUTIONS**, **General**).

### **DOSAGE & ADMINISTRATION**

Apply a thin film of Triamcinolone Acetonide Ointment 0.025% to the affected area two to four times daily.

Apply a thin film of the 0.1% or the 0.5% Triamcinolone Acetonide Ointment, as appropriate, to the affected area two to three times daily.

### **Occlusive Dressing Technique**

Occlusive dressings may be used for the management of psoriasis or other recalcitrant conditions. Apply a thin film of ointment to the lesion, cover with a pliable nonporous film, and seal the edges. If needed, additional moisture may be provided by covering the lesion with a dampened clean cotton cloth before the nonporous film is applied or by briefly wetting the affected area with water immediately prior to applying the medication.

The frequency of changing dressings is best determined on an individual basis. It may be convenient to apply Triamcinolone Acetonide Ointment under an occlusive dressing in the evening and to remove the dressing in the morning (i.e., 12-hour occlusion). When utilizing the 12-hour occlusion regimen, additional ointment should be applied, without occlusion, during the day. Reapplication is essential at each dressing change.

If an infection develops, the use of occlusive dressings should be discontinued and appropriate antimicrobial therapy instituted.

#### **HOW SUPPLIED**

Triamcinolone Acetonide Ointment USP, 0.025% is available as follows:

15 gram tubes NDC 33342-331-15 80 gram tubes NDC 33342-331-80 454 g jar NDC 33342-331-54

Triamcinolone Acetonide Ointment USP, 0.1% is available as follows:

15 gram tubes NDC 33342-333-15 80 gram tubes NDC 33342-333-80 454 g jar NDC 33342-333-54

Triamcinolone Acetonide Ointment USP, 0.5% is available as follows:

15 gram tubes NDC 33342-332-15

### Storage

Store at 20° to 25°C (68° to 77°F); excursions permitted to 15° to 30°C (59° to 86°F) [See USP Controlled Room Temperature].

Manufactured for:

Macleods Pharma USA, Inc.

Princeton, NJ 08540

Manufacturer:

Macleods Pharmaceuticals Limited

At Oxalis Labs

Baddi, Himachal Pradesh, INDIA

To report SUSPECTED ADVERSE REACTIONS, contact Macleods Pharma USA, Inc.at 1-888-943-3210 or 1-855-926-3384 or FDA at 1-800-FDA-1088 or www.fda.gov/medwatch.

Revised: July 2023

#### PACKAGE LABEL.PRINCIPAL DISPLAY PANEL

Triamcinolone Acetonide ointment USP, 0.025%

Rx only

NDC: 33342-331-15

15 gms tube





NDC 33342-331-15

## Triamcinolone Acetonide Ointment USP,

0.025 %

Rx Only

NET WT 15 grams

Each gram contains 0.25 mg of triamcinolone acetonide, USP in an ointment base of light mineral oil and white petrolatum

### USUAL DOSAGE:

Apply 2 to 4 times a day; see insert.

FOR EXTERNAL USE ONLY. NOT FOR OPHTHALMIC USE. KEEP OUT OF REACH OF CHILDREN

INDICATIONS: See insert. Code No.: HP/DRUGS/12/665

Directions for puncturing tube seal: Remove cap. Turn cap upside down and place puncture tip onto tube seal; push down until seal is punctured. Screw cap back on to close. See LOT and EXP.

Store at 20° to 25°C (68° to 77°F); excursions permitted to 15° to 30°C (59° to 86°F) [See USP Controlled Room Temperaturel.

### **WYCFEOD7**

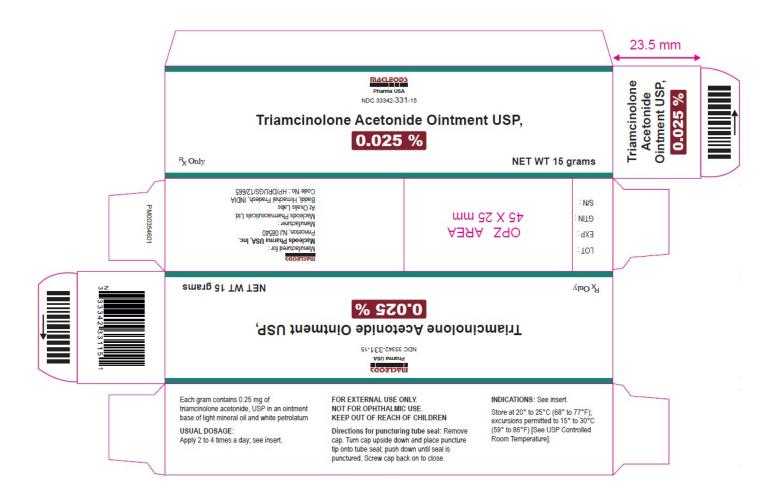
Manufactured for : Macleods Pharma USA, Inc. At Oxalis Labs Princeton, NJ 08540

Manufacturer: Madeods Pharmaceuticals Ltd.

Baddi, Himachal Pradesh, INDIA

Triamcinolone Acetonide ointment, 0.025% Rx only

NDC:33342-331-15 15 gms carton



Triamcinolone Acetonide ointment, 0.025% Rx only NDC:33342-331-80

80 gms tube





Pharma USA

NDC 33342-331-80

## Triamcinolone Acetonide Ointment USP,

0.025 %

RX Only

**NET WT 80 grams** 

Each gram contains 0.25 mg of triamcinolone acetonide, USP in an ointment base of light mineral oil and white petrolatum

#### USUAL DOSAGE:

Apply 2 to 4 times a day; see insert.

FOR EXTERNAL USE ONLY.
NOT FOR OPHTHALMIC USE.
KEEP OUT OF REACH OF CHILDREN

Directions for puncturing tube seal: Remove cap. Turn cap upside down and place puncture tip onto tube seal; push down until seal is punctured. Screw cap back on to close.

INDICATIONS: See insert.

Store at 20° to 25°C (68° to 77°F); excursions permitted to 15° to 30°C (59° to 86°F) [See USP Controlled Room Temperature].

#### **MACLEOD?**

Manufactured for:

Macleods Pharma USA, Inc.

Princeton, NJ 08540

Manufacturer:

Macleods Pharmaceuticals Ltd.

At Oxalis Labs

Baddi, Himachal Pradesh, INDIA

See LOT and EXP.



Code No.: HP/DRUGS/12/665

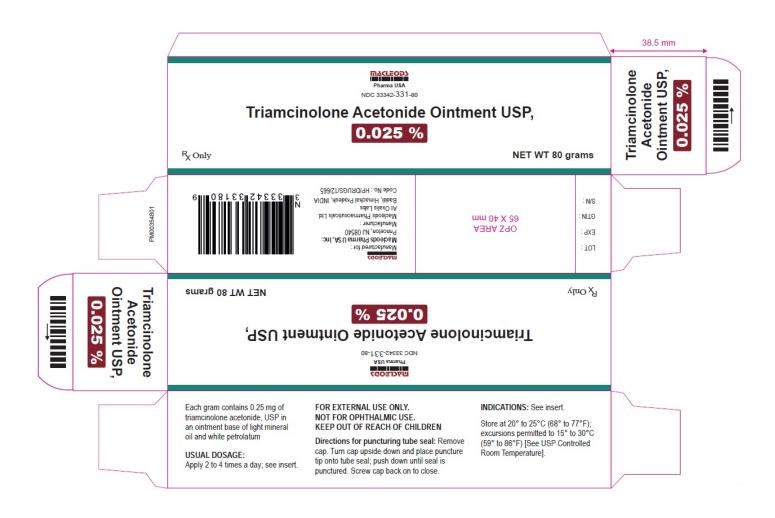
M00354701

Triamcinolone Acetonide ointment, 0.025%

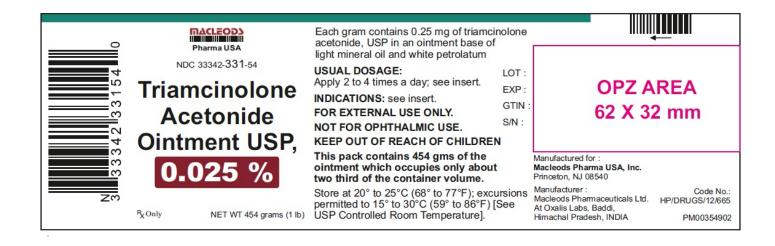
Rx only

NDC:33342-331-80

80 gms carton



Triamcinolone Acetonide ointment, 0.025% Rx only NDC:33342-331-54 454 gms jar



Rx only NDC:33342-333-15 15 gms tube



Each gram contains 1 mg of triamcinolone acetonide, USP in an ointment base of light mineral oil and white petrolatum

### USUAL DOSAGE:

Apply 2 to 3 times a day; see insert.

FOR EXTERNAL USE ONLY.
NOT FOR OPHTHALMIC USE.
KEEP OUT OF REACH OF CHILDREN

INDICATIONS: See insert. Code No.: HP/DRUGS/12/665 Directions for puncturing tube seal: Remove cap. Turn cap upside down and place puncture tip onto tube seal; push down until seal is punctured. Sorew cap back on to close.

See LOT and EXP. 

◆

Store at 20° to 25°C (68° to 77°F); excursions permitted to 15° to 30°C (59° to 86°F) [See USP Controlled Room Temperature].

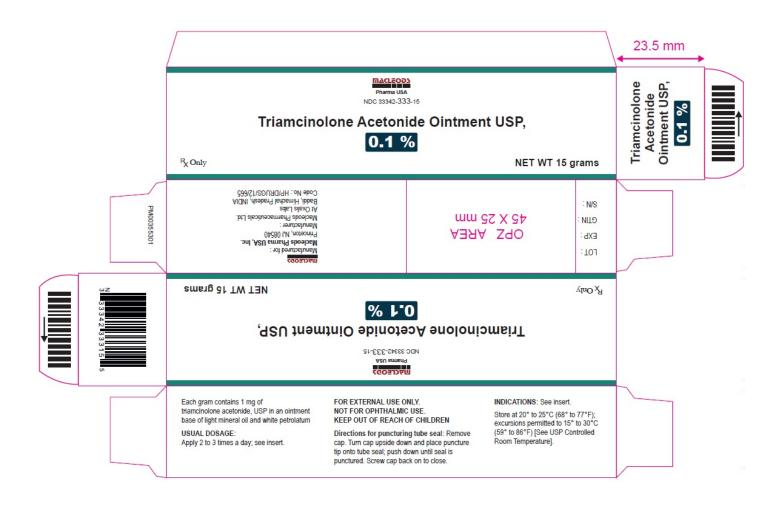
### MACLEODS

Manufactured for : Macleods Phar Macleods Pharma USA, Inc. At Oxalis Labs Princeton, NJ 08540 Baddi, Himach

Manufacturer: Macleods Pharmaceuticals Ltd. At Oxalis Labs Baddi, Himachal Pradesh, INDIA PM00355201

Triamcinolone Acetonide ointment, 0.1% Rx only

NDC:33342-333-15 15 gms carton



Triamcinolone Acetonide ointment, 0.1% Rx only NDC:33342-333-80 80 gms tube





Pharma USA

NDC 33342-333-80

## Triamcinolone Acetonide Ointment USP,

Rx Only

**NET WT 80 grams** 

Each gram contains 1 mg of triamcinolone acetonide, USP in an ointment base of light mineral oil and white petrolatum

### USUAL DOSAGE:

Apply 2 to 3 times a day; see insert.

FOR EXTERNAL USE ONLY. NOT FOR OPHTHALMIC USE. KEEP OUT OF REACH OF CHILDREN

Directions for puncturing tube seal: Remove cap. Turn cap upside down and place puncture tip onto tube seal; push down until seal is punctured. Screw cap back on to close.

INDICATIONS: See insert.

Store at 20° to 25°C (68° to 77°F); excursions permitted to 15° to 30°C (59° to 86°F) [See USP Controlled Room Temperature].

### MYCFEODY

Manufactured for:

Macleods Pharma USA, Inc.

Princeton, NJ 08540

Manufacturer:

Macleods Pharmaceuticals Ltd.

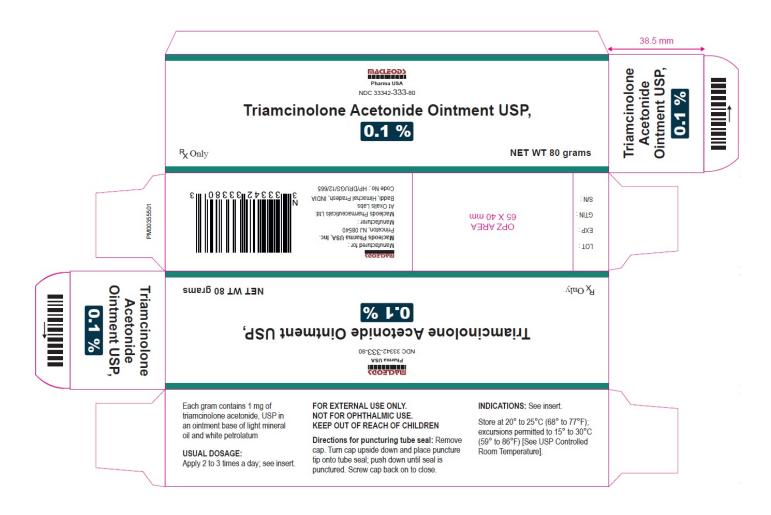
At Oxalis Labs

Baddi, Himachal Pradesh, INDIA HP/DRUGS/12/665

See LOT and EXP.

Triamcinolone Acetonide ointment, 0.1% Rx only

NDC:33342-333-80 80 gms carton



Triamcinolone Acetonide ointment, 0.1%

Rx only

NDC:33342-333-54

454 gms jar



Triamcinolone Acetonide ointment, 0.5%

Rx only

NDC: 33342-332-15

15 gms tube



### MACLEOD

Pharma USA NDC 33342-332-15

## Triamcinolone Acetonide Ointment USP,

0.5 %

RyOnly

NET WT 15 grams

Each gram contains 5 mg of triamcinolone acetonide, USP in an ointment base of light mineral oil and white petrolatum

### USUAL DOSAGE:

Apply 2 to 3 times a day; see insert.

FOR EXTERNAL USE ONLY.
NOT FOR OPHTHALMIC USE.
KEEP OUT OF REACH OF CHILDREN

INDICATIONS: See insert Code No.: HP/DRUGS/12/665 Directions for puncturing tube seal: Remove cap. Turn cap upside down and place puncture tip onto tube seal; push down until seal is punctured. Screw cap back on to close.

See LOT and EXP. ▶

Store at 20° to 25°C (68° to 77°F); excursions permitted to 15° to 30°C (59° to 86°F) [See USP Controlled Room Temperature].

#### MACLEODS

Manufactured for : Macleods Pharma USA, Inc. At Oxalis Labs
Princeton, NJ 08540 Baddi, Himach

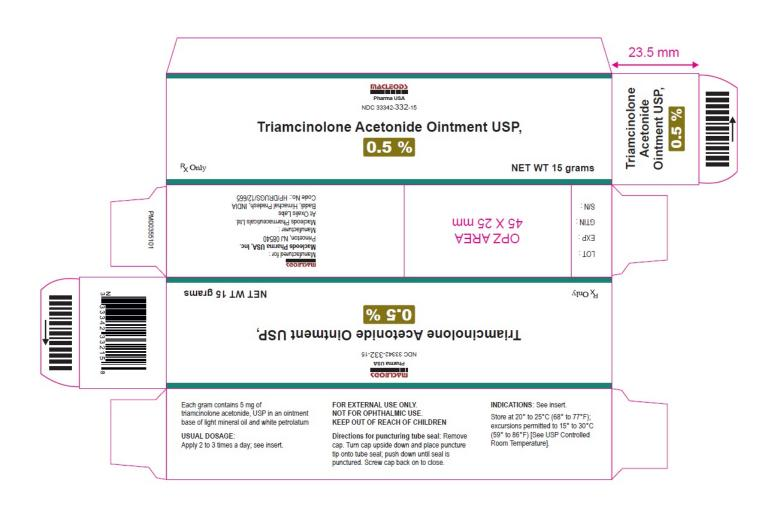
Manufacturer : Macleods Pharmaceuticals Ltd.

Manufacturer: Macleods Pharmaceuticals Ltd. At Oxalis Labs Baddi, Himachal Pradesh, INDIA

Triamcinolone Acetonide ointment, 0.5%

Rx only

NDC: 33342-332-15 15 gms carton



### TRIAMCINOLONE ACETONIDE

triamcinolone acetonide ointment

**Active Ingredient/Active Moiety** 

Product Information				
Product Type	HUMAN PRESCRIPTION DRUG	Item Code (Source)	NDC:33342-331	
Route of Administration	TOPICAL			

ı	,				
	Ingredient Name	<b>Basis of Strength</b>	Strength		
	TRIAMCINOLONE ACETONIDE (UNII: F446C597KA) (TRIAMCINOLONE ACETONIDE	TRIAMCINOLONE	0.25 mg		

- UNII:F446C597KA) ACETONIDE in 1 g

Inactive Ingredients				
Ingredient Name Strength				
MINERAL OIL (UNII: T5L8T28FGP)				
PETROLATUM (UNII: 4T6H12BN9U)				

Product Characteristics				
Color	WHITE (Translucent ointment)	Score		
Shape		Size		
Flavor		Imprint Code		
Contains				

P	Packaging				
#	Item Code	Package Description	Marketing Start Date	Marketing End Date	
1	NDC:33342-331- 15	1 in 1 CARTON	11/23/2018		
1		15 g in 1 TUBE; Type 0: Not a Combination Product			
2	NDC:33342-331- 80	1 in 1 CARTON	11/23/2018		
2		80 g in 1 TUBE; Type 0: Not a Combination Product			
3	NDC:33342-331- 54	454 g in 1 JAR; Type 0: Not a Combination Product	11/23/2018		

Marketing Information				
Marketing Application Number or Monograph Marketing Start Marketing End Category Citation Date Date				
ANDA	ANDA209828	11/23/2018		

## TRIAMCINOLONE ACETONIDE

triamcinolone acetonide ointment

Product Information			
Product Type	HUMAN PRESCRIPTION DRUG	Item Code (Source)	NDC:33342-333
Route of Administration	TOPICAL		

Active Ingredient/Active Moiety			
Ingredient Name	<b>Basis of Strength</b>	Strength	
<b>TRIAMCINOLONE ACETONIDE</b> (UNII: F446C597KA) (TRIAMCINOLONE ACETONIDE - UNII:F446C597KA)	TRIAMCINOLONE ACETONIDE	1 mg in 1 g	

Inactive Ingredients			
Ingredient Name	Strength		
MINERAL OIL (UNII: T5L8T28FGP)			
PETROLATUM (UNII: 4T6H12BN9U)			

Product Characteristics			
Color	WHITE (Translucent ointment)	Score	
Shape		Size	
Flavor		Imprint Code	
Contains			

P	Packaging				
#	Item Code	Package Description	Marketing Start Date	Marketing End Date	
1	NDC:33342-333- 15	1 in 1 CARTON	11/23/2018		
1		15 g in 1 TUBE; Type 0: Not a Combination Product			
2	NDC:33342-333- 80	1 in 1 CARTON	11/23/2018		
2		80 g in 1 TUBE; Type 0: Not a Combination Product			
3	NDC:33342-333- 54	454 g in 1 JAR; Type 0: Not a Combination Product	11/23/2018		

Marketing Information				
Marketing Category	Application Number or Monograph Citation	Marketing Start Date	Marketing End Date	
ANDA	ANDA209828	11/23/2018		

## TRIAMCINOLONE ACETONIDE

triamcinolone acetonide ointment

Product Information			
Product Type	HUMAN PRESCRIPTION DRUG	Item Code (Source)	NDC:33342-332
Route of Administration	TOPICAL		

Active Ingredient/Active Moiety				
Ingredient Name	<b>Basis of Strength</b>	Strength		
TRIAMCINOLONE ACETONIDE (UNII: F446C597KA) (TRIAMCINOLONE ACETONIDE - UNII:F446C597KA)	TRIAMCINOLONE ACETONIDE	5 mg in 1 g		

Inactive Ingredients		
Ingredient Name	Strength	
MINERAL OIL (UNII: T5L8T28FGP)		
PETROLATUM (UNII: 4T6H12BN9U)		

Product Characteristics		
Color	WHITE (Translucent ointment)	Score
Shape		Size
Flavor		Imprint Code
Contains		

P	Packaging			
#	Item Code	Package Description	Marketing Start Date	Marketing End Date
1	NDC:33342-332- 15	1 in 1 CARTON	11/23/2018	
1		15 g in 1 TUBE; Type 0: Not a Combination Product		

Marketing Information			
Marketing Category	Application Number or Monograph Citation	Marketing Start Date	Marketing End Date
ANDA	ANDA209828	11/23/2018	

## Labeler - Macleods Pharmaceuticals Limited (862128535)

Establishment			
Name	Address	ID/FEI	Business Operations
OXALIS LABS			ANALYSIS(33342-331, 33342-332, 33342-333), LABEL(33342-331, 33342-332, 33342-333), MANUFACTURE(33342-331, 33342-332, 33342-333), PACK(33342-331, 33342-332, 33342-333)

Revised: 7/2023 Macleods Pharmaceuticals Limited