IRINOTECAN HYDROCHLORIDE- irinotecan hydrochloride injection Northstar Rx LLC

HIGHLIGHTS OF PRESCRIBING INFORMATION

These highlights do not include all the information needed to use IRINOTECAN HYDROCHLORIDE INJECTION safely and effectively. See full prescribing information for IRINOTECAN HYDROCHLORIDE INJECTION.

IRINOTECAN HYDROCHLORIDE injection, for intravenous use Initial U.S. Approval: 1996

•Early and late forms of diarrhea can occur. Early diarrhea may be accompanied by cholinergic symptoms which may be prevented or ameliorated by atropine. Late diarrhea can be life threatening and should be treated promptly with loperamide. Monitor patients with diarrhea and give fluid and electrolytes as needed. Institute antibiotic therapy if patients develop ileus, fever, or severe neutropenia. Interrupt irinotecan hydrochloride injection and reduce subsequent doses if severe diarrhea occurs. (2.2, 5.1)

Severe myelosuppression may occur. (5.2)

 RFCFNT	MAIOR	CHANGES	

Dosage and Administration, Dosage in Patients With Reduced UGT1A1 Activity (2.3) 1/2022

Dosage and Administration, Preparation of Infusion Solution (2.5) 1/2022

Dosage and Administration, Safe Handling (2.6) 1/2022

Warnings and Precautions, Increased Risk of Neutropenia in Patients With Reduced UGT1A1 Activity (5.3) 1/2022

------INDICATIONS AND USAGE

Irinotecan hydrochloride injection is a topoisomerase inhibitor indicated for:

- First-line therapy in combination with 5-fluorouracil and leucovorin for patients with metastatic carcinoma of the colon or rectum, (1)
- Patients with metastatic carcinoma of the colon or rectum whose disease has recurred or progressed following initial fluorouracil-based therapy. (1)

------ DOSAGE AND ADMINISTRATION ------

- Colorectal cancer combination regimen 1: Irinotecan hydrochloride injection 125 mg/m2 intravenous infusion over 90 minutes on days 1, 8, 15, 22 with LV 20 mg/m2 intravenous bolus infusion on days 1, 8, 15, 22 followed by 5-FU intravenous bolus infusion on days 1, 8, 15, 22 every 6 weeks. (2.1)
- Colorectal cancer combination regimen 2: Irinotecan hydrochloride injection 180 mg/m2 intravenous infusion over 90 minutes on days 1, 15, 29 with LV 200 mg/m2 intravenous infusion over 2 hours on days 1, 2, 15, 16, 29, 30 followed by 5-FU 400 mg/m2 intravenous bolus infusion on days 1, 2, 15, 16, 29, 30 and 5-FU 600 mg/m2 intravenous infusion over 22 hours on days 1, 2, 15, 16, 29, 30. (2.1)
- Colorectal cancer single agent regimen 1: Irinotecan hydrochloride injection 125 mg/ m² intravenous infusion over 90 minutes on days 1, 8, 15, 22 then 2-week rest. (2.2)
- Colorectal cancer single agent regimen 2: Irinotecan hydrochloride injection 350 mg/ m² intravenous infusion over 90 minutes on day 1 every 3 weeks. (2.2)

 DOSAGE FO	ORMS AND	STRENGTHS	

Injection: 40 mg/2 mL (20 mg/mL) and 100 mg/5 mL (20 mg/mL) solution in a single-dose vial. (3)

------CONTRAINDICATIONS ------

- Hypersensitivity to irinotecan hydrochloride injection or its excipients (4)
- ------WARNINGS AND PRECAUTIONS ------
- **Diarrhea and Cholinergic Reactions:** Early diarrhea (occurring during or shortly after infusion of irinotecan hydrochloride injection) is usually transient and may be accompanied by cholinergic symptoms. Consider prophylactic or therapeutic administration of 0.25 mg to 1 mg of intravenous or subcutaneous atropine (unless clinically contraindicated). Late diarrhea (generally occurring more than 24 hours after administration of irinotecan hydrochloride injection) can occur. Monitor and replace fluid and electrolytes. Treat with loperamide. Use antibiotic support for ileus and fever. Interrupt irinotecan hydrochloride injection

and reduce subsequent doses if severe diarrhea occurs. (5.1)

- **Myelosuppression:** Manage promptly with antibiotic support. Interrupt irinotecan hydrochloride injection and reduce subsequent doses if necessary. (5.2)
- Patients with Reduced UGT1A1 Activity: Individuals who are homozygous for the UGT1A1*28 allele are at increased risk for neutropenia following initiation of irinotecan hydrochloride injection treatment. (5.3)
- **Hypersensitivity:** Hypersensitivity reactions including severe anaphylactic or anaphylactoid reactions have been observed. Discontinue irinotecan hydrochloride injection if this occurs. (5.4)
- **Renal Impairment/Renal Failure:** Rare cases of renal impairment and acute renal failure have been identified, usually in patients who became volume depleted from severe vomiting and/or diarrhea. (5.5)
- **Pulmonary Toxicity**: Interstitial Pulmonary Disease (IPD)-like events, including fatalities, have occurred. Interrupt for new or progressive dyspnea, cough, and fever pending evaluation. If IPD diagnosed, discontinue and institute appropriate treatment as needed. (5.6)
- **Toxicity of the 5 Day Regimen:** Irinotecan hydrochloride injection should not be used in combination with a regimen of 5-FU/LV administered for 4-5 consecutive days every 4 weeks outside of a clinical study. (5.7)
- **Embryo-Fetal Toxicity:** Irinotecan hydrochloride injection can cause fetal harm. Advise females of reproductive potential of the potential risk to a fetus and to use effective contraception. Advise male patients with female partners of reproductive potential to use condoms. (5.9, 8.1, 8.3)
- **Patients with Hepatic Impairment:** In clinical trials, irinotecan hydrochloride injection has not been administered to patients with serum bilirubin > 2.0 mg/dL, or transaminases > 3 times ULN if no liver metastases, or transaminases > 5 times ULN if liver metastases. With the weekly dosage schedule, patients with total bilirubin levels 1.0-2.0 mg/dL had greater likelihood of grade 3-4 neutropenia. (5.10)

------ ADVERSE REACTIONS

Common adverse reactions (≥30%) observed in combination therapy clinical studies are: nausea, vomiting, abdominal pain, diarrhea, constipation, anorexia, mucositis, neutropenia, leukopenia (including lymphocytopenia), anemia, thrombocytopenia, asthenia, pain, fever, infection, abnormal bilirubin, alopecia. (6.1)

Common adverse reactions (≥30%) observed in single agent therapy clinical studies are: nausea, vomiting, abdominal pain, diarrhea, constipation, anorexia, neutropenia, leukopenia (including lymphocytopenia), anemia, asthenia, fever, body weight decreasing, alopecia. (6.1)

To report SUSPECTED ADVERSE REACTIONS, contact Northstar Rx LLC at 1-800-206-7821 or FDA at 1-800-FDA-1088 or www.fda.gov/medwatch.

------ DRUG INTERACTIONS ------

- **Strong CYP3A4 Inducers:** Do not administer strong CYP3A4 inducers with irinotecan hydrochloride injection. (7.2)
- **Strong CYP3A4 Inhibitors:** Do not administer strong CYP3A4 inhibitors with irinotecan hydrochloride injection. (7.3)

------USE IN SPECIFIC POPULATIONS ------

- Lactation: Advise not to breastfeed. (8.2)
- **Geriatric Use:** Closely monitor patients greater than 65 years of age because of a greater risk of early and late diarrhea in this population. (8.5)
- Patients with Renal Impairment: Use caution and do not use in patients on dialysis. (8.6)
- Patients with Hepatic Impairment: Use caution. (2.1, 5.10, 8.7, 12.3)

See 17 for PATIENT COUNSELING INFORMATION.

Revised: 3/2022

FULL PRESCRIBING INFORMATION: CONTENTS* WARNING: DIARRHEA and MYELOSUPPRESSION 1 INDICATIONS AND USAGE

2 DOSAGE AND ADMINISTRATION

- 2.1 Colorectal Cancer Combination Regimens 1 and 2
- 2.2 Colorectal Single Agent Regimens 1 and 2
- 2.3 Dosage in Patients with Reduced UGT1A1 Activity
- 2.4 Premedication

- 2.5 Preparation of Infusion Solution
- 2.6 Safe Handling
- 2.7 Extravasation

3 DOSAGE FORMS AND STRENGTHS

4 CONTRAINDICATIONS

5 WARNINGS AND PRECAUTIONS

- 5.1 Diarrhea and Cholinergic Reactions
- 5.2 Myelosuppression
- 5.3 Increased Risk of Neutropenia in Patients With Reduced UGT1A1 Activity
- 5.4 Hypersensitivity
- 5.5 Renal Impairment/Renal Failure
- 5.6 Pulmonary Toxicity
- 5.7 Toxicity of the 5 Day Regimen
- 5.8 Increased Toxicity in Patients with Performance Status 2
- 5.9 Embryo-Fetal Toxicity
- 5.10 Patients with Hepatic Impairment

6 ADVERSE REACTIONS

- 6.1 Clinical Studies Experience
- 6.2 Postmarketing Experience

7 DRUG INTERACTIONS

- 7.1 5-Fluorouracil (5-FU) and Leucovorin (LV)
- 7.2 Strong CYP3A4 Inducers
- 7.3 Strong CYP3A4 or UGT1A1 Inhibitors

8 USE IN SPECIFIC POPULATIONS

- 8.1 Pregnancy
- 8.2 Lactation
- 8.3 Females and Males of Reproductive Potential
- 8.4 Pediatric Use
- 8.5 Geriatric Use
- 8.6 Renal Impairment
- 8.7 Hepatic Impairment

10 OVERDOSAGE

11 DESCRIPTION

12 CLINICAL PHARMACOLOGY

- 12.1 Mechanism of Action
- 12.2 Pharmacodynamics
- 12.3 Pharmacokinetics
- 12.5 Pharmagenomics

13 NONCLINICAL TOXICOLOGY

13.1 Carcinogenesis, Mutagenesis, Impairment of Fertility

14 CLINICAL STUDIES

14.1 Metastatic Colorectal Cancer

15 REFERENCES

16 HOW SUPPLIED/STORAGE AND HANDLING

17 PATIENT COUNSELING INFORMATION

* Sections or subsections omitted from the full prescribing information are not listed.

WARNING: DIARRHEA and MYELOSUPPRESSION

- Early and late forms of diarrhea can occur. Early diarrhea may be accompanied by cholinergic symptoms which may be prevented or ameliorated by atropine. Late diarrhea can be life threatening and should be treated promptly with loperamide. Monitor patients with diarrhea and give fluid and electrolytes as needed. Institute antibiotic therapy if patients develop ileus, fever, or severe neutropenia. Interrupt irinotecan hydrochloride injection and reduce subsequent doses if severe diarrhea occurs [see (2.2) (5.1)].
- Severe myelosuppression may occur [see (5.2)].

1 INDICATIONS AND USAGE

- Irinotecan hydrochloride injection is indicated as a component of first-line therapy in combination with 5-fluorouracil (5-FU) and leucovorin (LV) for patients with metastatic carcinoma of the colon or rectum.
- Irinotecan hydrochloride injection is indicated for patients with metastatic carcinoma of the colon or rectum whose disease has recurred or progressed following initial fluorouracil-based therapy.

2 DOSAGE AND ADMINISTRATION

2.1 Colorectal Cancer Combination Regimens 1 and 2

Administer irinotecan hydrochloride injection as a 90-minute intravenous infusion followed by LV and 5-FU. The currently recommended regimens are shown in Table 1.

A reduction in the starting dose by one dose level of irinotecan hydrochloride injection may be considered for patients with any of the following conditions: prior pelvic/abdominal radiotherapy, performance status of 2, or increased bilirubin levels. Dosing for patients with bilirubin >2 mg/dL cannot be recommended because there is insufficient information to recommend a dose in these patients.

Table 1: Combination-Agent Dosage Regimens and Dose Modifications a

Regimen 1 6-wk cycle with bolus 5-FU/LV (next cycle begins on day 43)	Irinotecan Hydrochloride Injection LV 5-FU	over 90 m 20 mg/m bolus 500 mg/m bolus Starting D	intravenou inutes, days intravenou s, days 1,8,1 intravenou s, days 1,8,1 ose & Mod evels (mg/m Dose Level	1,8,15,22 s injection 5,22 us injection 5,22 lified Dose
		2030	-	_

Irinotecan Hydrochloride	125	100	75
Injection LV 5-FU	20 500	20 400	20 300

			ntravenous inf utes, days 1,15	
Regimen 2 6-wk cycle with infusional 5-FU/LV (next cycle begins on day 43)	Irinotecan Hydrochloride Injection LV 5-FU Bolus 5-FU Infusion ^b	hours, 400 mg/m ² day 600 mg/m ² ii hours,	intravenous int days 1,2,15,16 intravenous in s 1,2,15,16,29 ntravenous inf days 1,2,15,16 e & Modified (mg/m ²)	5,29,30 jection bolus, ,30 usion over 22
begins on day 43)		Starting Dose	Dose Level -1	Dose Level -2
	Irinotecan Hydrochloride	180	150	120
	Injection	200	200	200

^a Dose reductions beyond Dose Level –2 by decrements of \approx 20% may be warranted for patients continuing to experience toxicity. Provided intolerable toxicity does not develop, treatment with additional cycles may be continued indefinitely as long as patients continue to experience clinical benefit.

Dosing for patients with bilirubin >2 mg/dL cannot be recommended because there is insufficient information to recommend a dose in these patients [see Warnings and Precautions (5.10), Use in Specific Populations (8.7) and Clinical Pharmacology (12.3)].

Dose Modifications

Based on recommended dose levels described in Table 1, Combination Regimens of irinotecan hydrochloride injection and Dose Modifications, subsequent doses should be adjusted as suggested in Table 2, Recommended Dose Modifications for Combination Regimens. All dose modifications should be based on the worst preceding toxicity.

Table 2: Recommended Dose Modifications for Irinotecan Hydrochloride Injection/5-Fluorouracil (5-FU)/Leucovorin (LV) Combination Schedules

Patients should return to pre-treatment bowel function without requiring antidiarrhea medications for at least 24 hours before the next chemotherapy administration. A new cycle of therapy should not begin until the granulocyte count has recovered to ≥ 1500 /mm ³, and the platelet count has recovered to $\geq 100,000$ /mm ³, and treatment-related diarrhea is fully resolved. Treatment should be delayed 1 to 2 weeks to allow for

b Infusion follows bolus administration.

recovery from treatment-related toxicities. If the patient has not recovered after a 2-

week delay, consideration should be given to discontinuing therapy.

week delay, consideration should be given to discontinuing therapy.				
Toxicity NCI CTC Grade ^a (Value)	During a Cycle of Therapy	At the Start of Subsequent Cycles of Therapy ^b		
No toxicity	Maintain dose level	Maintain dose level		
Neutropenia 1 (1500 to 1999/mm ³) 2 (1000 to 1499/mm ³) 3 (500 to 999/mm ³) 4 (<500/mm ³)	$ m m^3)$ \downarrow 1 dose level Maintain dose leve			
Neutropenic fever	Omit dose until resolved, then \downarrow 2	dose levels		
Other hematologic toxicities	Dose modifications for leukopenia a cycle of therapy and at the start therapy are also based on NCI tox as recommended for neutropenia	of subsequent cycles of icity criteria and are the same		
Diarrhea				
1 (2 to 3 stools/day > pretx ^c) 2 (4 to 6 stools/day > pretx) 3 (7 to 9 stools/day > pretx) 4 (≥10 stools/day > pretx)	Delay dose until resolved to baseline, then give same dose Omit dose until resolved to baseline, then ↓ 1 dose level Omit dose until resolved to baseline, then ↓ 1 dose level Omit dose until resolved to baseline, then ↓ 2 dose levels	Maintain dose level Maintain dose level ↓ 1 dose level ↓ 2 dose levels		
Other nonhematologic toxicities ^d 1 2 3 4	Maintain dose level Omit dose until resolved to ≤ grade 1, then ↓ 1 dose level Omit dose until resolved to ≤ grade 2, then ↓ 1 dose level Omit dose until resolved to ≤ grade 2, then ↓ 2 dose levels For mucositis/stomatitis decrease only5-FU, not irinotecan hydrochloride injection	Maintain dose level Maintain dose level ↓ 1 dose level ↓ 2 dose levels For mucositis/stomatitis decrease only 5-FU, not irinotecan hydrochloride injection.		

^a National Cancer Institute Common Toxicity Criteria (version 1.0)

2.2 Colorectal Single Agent Regimens 1 and 2

Administer irinotecan hydrochloride injection as a 90-minute intravenous infusion. The currently recommended regimens are shown in Table 3.

^b Relative to the starting dose used in the previous cycle

^c Pretreatment

^d Excludes alopecia, anorexia, asthenia

A reduction in the starting dose by one dose level of irinotecan hydrochloride injection may be considered for patients with any of the following conditions: prior pelvic/abdominal radiotherapy, performance status of 2, or increased bilirubin levels. Dosing for patients with bilirubin >2 mg/dL cannot be recommended because there is insufficient information to recommend a dose in these patients.

Table 3. Single-Agent Regimens of Irinotecan Hydrochloride Injection and Dose Modifications

	125 mg/m ² intravenou	ıs infusion over 90 mir	nutes, days 1,8,15,22				
Regimen 1	then 2-week rest						
(weekly) ^a	Starting Dose and I	Starting Dose and Modified Dose Levels ^c (mg/m ²)					
(weekly)"	Starting Dose	Dose Level -1	Dose Level -2				
	125	100	75				
	350 mg/m² intravenoเ	is infusion over 90 mir	nutes, once every 3				
Bogimon 2 (overv	weeks ^c						
Regimen 2 (every 3 weeks) ^b	Starting Dose and Modified Dose Levels (mg/m ²)						
5 Weeks)	Starting Dose	Dose Level -1	Dose Level -2				
	350	300	250				

Dose Modifications

Based on recommended dose-levels described in Table 3, Single-Agent Regimens of irinotecan hydrochloride injection and Dose Modifications, subsequent doses should be adjusted as suggested in Table 4, Recommended Dose Modifications for Single-Agent Schedules. All dose modifications should be based on the worst preceding toxicity.

Table 4: Recommended Dose Modifications For Single-Agent Schedules^a

A new cycle of therapy should not begin until the granulocyte count has recovered to ≥1500/mm³, and the platelet count has recovered to ≥100,000/mm³, and treatment-related diarrhea is fully resolved. Treatment should be delayed 1 to 2 weeks to allow for recovery from treatment-related toxicities. If the patient has not recovered after a 2-week delay, consideration should be given to discontinuing irinotecan hydrochloride injection.

Worst Toxicity	During a Cycle of	At the Start of the Next Cycles of
NCI Grade ^b (Value)	Therapy	Therapy (After Adequate Recovery),
		Compared with the Starting Dose in

^a Subsequent doses may be adjusted as high as 150 mg/m² or to as low as 50 mg/m² in 25 to 50 mg/m² decrements depending upon individual patient tolerance.

^b Subsequent doses may be adjusted as low as 200 mg/m² in 50 mg/m² decrements depending upon individual patient tolerance.

^c Provided intolerable toxicity does not develop, treatment with additional cycles may be continued indefinitely as long as patients continue to experience clinical benefit.

		the Previous Cycle	1
	Weekly	Weekly	Once Every 3 Weeks
No toxicity	Maintain dose level	1 25 mg/m ² up to a maximum dose of 150 mg/m ²	Maintain dose level
Neutropenia 1 (1500 to 1999/mm ³) 2 (1000 to 1499/mm ³) 3 (500 to 999/mm ³) 4 (<500/mm ³)	Maintain dose level ↓ 25 mg/m ² Omit dose until resolved to ≤ grade 2, then ↓ 25 mg/m ² Omit dose until resolved to ≤ grade 2, then ↓ 50 mg/m ²	Maintain dose level Maintain dose level ↓ 25 mg/m ² ↓ 50 mg/m ²	Maintain dose level Maintain dose level ↓ 50 mg/m² ↓ 50 mg/m²
Neutropenic fever	Omit dose until resolved, then ↓ 50 mg/m ² when resolved	↓ 50 mg/m ²	↓ 50 mg/m ²
Other hematologic toxicities		apy and at the start of ed on NCI toxicity crite	cytopenia, and anemia subsequent cycles of eria and are the same
Diarrhea 1 (2-3 stools/day > pretx ^c) 2 (4-6 stools/day > pretx) 3 (7-9 stools/day > pretx) 4 (≥10 stools/day > pretx)	Maintain dose level ↓ 25 mg/m ² Omit dose until resolved to ≤ grade 2, then ↓ 25 mg/m ² Omit dose until resolved to ≤ grade 2 then ↓ 50 mg/m ²	Maintain dose level Maintain dose level ↓ 25 mg/m ² ↓ 50 mg/m ²	Maintain dose level Maintain dose level ↓ 50 mg/m ² ↓ 50 mg/m ²
Other nonhematologic ^d toxicities 1 2 3	Maintain dose level ↓ 25 mg/m ² Omit dose until resolved to ≤ grade 2, then ↓ 25 mg/m ² Omit dose until resolved to ≤ grade 2, then ↓ 50 mg/m ²	Maintain dose level ↓ 25 mg/m ² ↓ 25 mg/m ² ↓ 50 mg/m ²	Maintain dose level ↓ 50 mg/m ² ↓ 50 mg/m ² ↓ 50 mg/m ²

^a All dose modifications should be based on the worst preceding toxicity ^b National Cancer Institute Common Toxicity Criteria (version 1.0)

^c Pretreatment d Excludes alopecia, anorexia, asthenia

2.3 Dosage in Patients with Reduced UGT1A1 Activity

When administered in combination with other agents, or as a single-agent, consider a reduction in the starting dose by at least one level of irinotecan hydrochloride injection for patients known to be homozygous for the UGT1A1*28 or *6 alleles (*28/*28, *6/*6) or compound heterozygous for the UGT1A1*28 and *6 alleles (*6/*28) [see Dosage and Administration (2.1, 2.2), Warnings and Precautions (5.3), and Clinical Pharmacology (12.3, 12.5)]. Subsequent dosage modifications may be required based on individual patient tolerance to treatment [see Dosage and Administration (2.1, 2.2)].

2.4 Premedication

It is recommended that patients receive premedication with antiemetic agents. In clinical studies of the weekly dosage schedule, the majority of patients received 10 mg of dexamethasone given in conjunction with another type of antiemetic agent, such as a 5-HT³ blocker (e.g., ondansetron or granisetron). Antiemetic agents should be given on the day of treatment, starting at least 30 minutes before administration of irinotecan hydrochloride injection. Physicians should also consider providing patients with an antiemetic regimen (e.g., prochlorperazine) for subsequent use as needed. A similar antiemitic regiment should be used with irinotecan hydrochloride injection in combination therapy.

Prophylactic or therapeutic administration of atropine should be considered in patients experiencing cholinergic symptoms.

2.5 Preparation of Infusion Solution

Inspect vial contents for particulate matter and discoloration and repeat inspection when drug product is withdrawn from vial into syringe.

Irinotecan hydrochloride injection 20 mg/mL is intended for single use only and any unused portion should be discarded.

Irinotecan hydrochloride injection must be diluted prior to infusion using aseptic technique. Irinotecan hydrochloride injection should be diluted in 5% Dextrose Injection, USP, (preferred) or 0.9% Sodium Chloride Injection, USP, to a final concentration range of 0.12 mg/mL to 2.8 mg/mL. Other drugs should not be added to the infusion solution.

Prepare the infusion solution immediately prior to use and commence infusion as soon as possible after preparation. If visible particulates are present in the infusion solution discard. If it is not possible to use the infusion solution immediately, the infusion solution may be stored for up to 24 hours at 2 °C to 8 °C or discarded.

2.6 Safe Handling

Irinotecan hydrochloride injection is a hazardous drug. Follow applicable special handling and disposal procedures. 1

Care should be exercised in the handling and preparation of infusion solutions prepared from irinotecan hydrochloride injection. The use of gloves is recommended. If a solution of irinotecan hydrochloride injection contacts the skin, wash the skin immediately and thoroughly with soap and water. If irinotecan hydrochloride injection contacts the mucous membranes, flush thoroughly with water.

2.7 Extravasation

Care should be taken to avoid extravasation, and the infusion site should be monitored for signs of inflammation. Should extravasation occur, flushing the site with sterile water and applications of ice are recommended.

3 DOSAGE FORMS AND STRENGTHS

Injection: 40 mg/2 mL (20 mg/mL) and 100 mg/5 mL (20 mg/mL) solution in a single-dose vial.

4 CONTRAINDICATIONS

• Irinotecan hydrochloride injection is contraindicated in patients with a known hypersensitivity to the drug or its excipients.

5 WARNINGS AND PRECAUTIONS

5.1 Diarrhea and Cholinergic Reactions

Early diarrhea (occurring during or shortly after infusion of irinotecan hydrochloride injection) is usually transient and infrequently severe. It may be accompanied by cholinergic symptoms of rhinitis, increased salivation, miosis, lacrimation, diaphoresis, flushing, and intestinal hyperperistalsis that can cause abdominal cramping. Bradycardia may also occur. Early diarrhea and other cholinergic symptoms may be prevented or treated. Consider prophylactic or therapeutic administration of 0.25 mg to 1 mg of intravenous or subcutaneous atropine (unless clinically contraindicated). These symptoms are expected to occur more frequently with higher irinotecan doses.

Late diarrhea (generally occurring more than 24 hours after administration of irinotecan hydrochloride injection) can be life threatening since it may be prolonged and may lead to dehydration, electrolyte imbalance, or sepsis. Grade 3 to 4 late diarrhea occurred in 23 to 31% of patients receiving weekly dosing. In the clinical studies, the median time to the onset of late diarrhea was 5 days with 3-week dosing and 11 days with weekly dosing. Late diarrhea can be complicated by colitis, ulceration, bleeding, ileus, obstruction, and infection. Cases of megacolon and intestinal perforation have been reported. Patients should have loperamide readily available to begin treatment for late diarrhea. Begin loperamide at the first episode of poorly formed or loose stools or the earliest onset of bowel movements more frequent than normal. One dosage regimen for loperamide is 4 mg at the first onset of late diarrhea and then 2 mg every 2 hours until the patient is diarrhea-free for at least 12 hours. Loperamide is not recommended to be used for more than 48 consecutive hours at these doses, because of the risk of paralytic ileus. During the night, the patient may take 4 mg of loperamide every 4 hours. Monitor and replace fluid and electrolytes. Use antibiotic support for ileus, fever, or severe neutropenia. Subsequent weekly chemotherapy treatments should be delayed in patients until return of pretreatment bowel function for at least 24 hours without antidiarrhea medication. Patients must not be treated with irinotecan hydrochloride injection until resolution of the bowel obstruction. If grade 2, 3, or 4 late diarrhea recurs, subsequent doses of irinotecan hydrochloride injection should be decreased [see Dosage and Administration (2)1.

Avoid diuretics or laxatives in patients with diarrhea.

5.2 Myelosuppression

Irinotecan hydrochloride injection can cause severe myelosuppression. Bacterial, viral and fungal infections have occurred in patients treated with irinotecan hydrochloride injection.

Deaths due to sepsis following severe neutropenia have been reported in patients treated with irinotecan hydrochloride injection. In the clinical studies evaluating the weekly dosage schedule, neutropenic fever (concurrent NCI grade 4 neutropenia and fever of grade 2 or greater) occurred in 3% of the patients; 6% of patients received G-CSF for the treatment of neutropenia. Manage febrile neutropenia promptly with antibiotic support [see Warnings and Precautions (5.2)]. Hold irinotecan hydrochloride injection if neutropenic fever occurs or if the absolute neutrophil count drops $<1000/\text{mm}^3$. After recovery to an absolute neutrophil count $\ge1000/\text{mm}^3$, subsequent doses of irinotecan hydrochloride injection should be reduced [see Dosage and Administration (2)].

When evaluated in the trials of weekly administration, the frequency of grade 3 and 4 neutropenia was higher in patients who received previous pelvic/abdominal irradiation than in those who had not received such irradiation (48% [13/27] versus 24% [67/277]; p=0.04). Patients who have previously received pelvic/abdominal irradiation are at increased risk of severe myelosuppression following the administration of irinotecan hydrochloride injection. Based on sparse available data, the concurrent administration of irinotecan hydrochloride injection with irradiation is not recommended.

Patients with baseline serum total bilirubin levels of 1.0 mg/dL or more also had a greater likelihood of experiencing first-cycle grade 3 or 4 neutropenia than those with bilirubin levels that were less than 1.0 mg/dL (50% [19/38] versus 18% [47/266]; p<0.001). Patients with deficient glucuronidation of bilirubin, such as those with Gilbert's syndrome, may be at greater risk of myelosuppression when receiving therapy with irinotecan hydrochloride injection.

5.3 Increased Risk of Neutropenia in Patients With Reduced UGT1A1 Activity

Published studies have shown that individuals who are homozygous for either the UGT1A1*28 or *6 alleles (*28/*28, *6/*6) or who are compound or double heterozygous for the UGT1A1*28 and *6 alleles (*6/*28) are at increased risk for severe or life-threatening neutropenia during treatment with irinotecan hydrochloride injection. These individuals are UGT1A1 poor metabolizers and experience increased systemic exposure to SN-38, an active metabolite of irinotecan. Individuals who are heterozygous for either the UGT1A1*28 or *6 alleles (*1/*28, *1/*6) are intermediate metabolizers and may also have an increased risk of severe or life-threatening neutropenia [see Dosage and Administration (2) and Clinical Pharmacology (12.3, 12.5)].

Consider UGT1A1 genotype testing for the *28 and *6 alleles to determine UGT1A1 metabolizer status [see Clinical Pharmacology (12.5)].

When administering irinotecan hydrochloride injection, consider a reduction in the irinotecan hydrochloride injection starting dose by at least one level for patients known to be homozygous or compound heterozygous for the UGT1A1*28 and/or *6 alleles (*28/*28, *6/*6, *6/*28).

Closely monitor patients with UGT1A1*28 or *6 alleles for neutropenia during and after treatment with irinotecan hydrochloride injection. The precise dosage reduction in this patient population is not known. Subsequent dosage modifications may be required based on individual patient tolerance to treatment [see Dosage and Administration (2.1, 2.2)].

5.4 Hypersensitivity

Hypersensitivity reactions including severe anaphylactic or anaphylactoid reactions have been observed. Discontinue irinotecan hydrochloride injection if anaphylactic reaction occurs.

5.5 Renal Impairment/Renal Failure

Renal impairment and acute renal failure have been identified, usually in patients who became volume depleted from severe vomiting and/or diarrhea.

5.6 Pulmonary Toxicity

Interstitial Pulmonary Disease (IPD)-like events, including fatalities, have occurred in patients receiving irinotecan (in combination and as monotherapy). Risk factors include pre-existing lung disease, use of pneumotoxic drugs, radiation therapy, and colony stimulating factors. Patients with risk factors should be closely monitored for respiratory symptoms before and during irinotecan hydrochloride injection therapy. In Japanese studies, a reticulonodular pattern on chest x-ray was observed in a small percentage of patients. New or progressive, dyspnea, cough, and fever should prompt interruption of chemotherapy, pending diagnostic evaluation. If IPD is diagnosed, irinotecan hydrochloride injection and other chemotherapy should be discontinued and appropriate treatment instituted as needed [see Adverse Reactions (6.1)].

5.7 Toxicity of the 5 Day Regimen

Outside of a well-designed clinical study, irinotecan hydrochloride injection should not be used in combination with a regimen of 5-FU/LV administered for 4 to 5 consecutive days every 4 weeks because of reports of increased toxicity, including toxic deaths. Irinotecan hydrochloride injection should be used as recommended in Table 2 [see Dosage and Administration (2)].

5.8 Increased Toxicity in Patients with Performance Status 2

In patients receiving either irinotecan/5-FU/LV or 5-FU/LV in the clinical trials, higher rates of hospitalization, neutropenic fever, thromboembolism, first-cycle treatment discontinuation, and early deaths were observed in patients with a baseline performance status of 2 than in patients with a baseline performance status of 0 or 1.

5.9 Embryo-Fetal Toxicity

Based on its mechanism of action and findings in animals, irinotecan hydrochloride injection can cause fetal harm when administered to pregnant women. In animal studies, intravenous administration of irinotecan during the period of organogenesis resulted in embryofetal mortality and teratogenicity in pregnant animals at exposures lower than the human exposure based on area under the curve (AUC) at the clinical dose of 125

mg/m². Advise pregnant women of the potential risk to a fetus. Advise female patients of reproductive potential to avoid becoming pregnant and to use highly effective contraception during treatment with irinotecan hydrochloride injection and for 6 months after the final dose. Advise male patients with female partners of reproductive potential to use condoms during treatment and for 3 months after the final dose of irinotecan hydrochloride injection [see Use in Specific Populations (8.1), (8.3) and Nonclinical Toxicology (13.1)].

5.10 Patients with Hepatic Impairment

The use of irinotecan hydrochloride injection in patients with significant hepatic impairment has not been established. In clinical trials of either dosing schedule, irinotecan was not administered to patients with serum bilirubin >2.0 mg/dL, or transaminase >3 times the upper limit of normal if no liver metastasis, or transaminase >5 times the upper limit of normal with liver metastasis. In clinical trials of the weekly dosage schedule, patients with modestly elevated baseline serum total bilirubin levels (1.0 to 2.0 mg/dL) had a significantly greater likelihood of experiencing first-cycle, grade 3 or 4 neutropenia than those with bilirubin levels that were less than 1.0 mg/dL (50% [19/38] versus 18% [47/226]; p<0.001) [see Dosage and Administration (2.1), Use in Specific Populations (8.7) and Clinical Pharmacology (12.3)].

6 ADVERSE REACTIONS

6.1 Clinical Studies Experience

Because clinical trials are conducted under widely varying conditions, adverse reaction rates observed in the clinical trials of a drug cannot be directly compared to rates in the clinical trials of another drug and may not reflect the rates observed in clinical practice.

Common adverse reactions (≥30%) observed in combination therapy clinical studies are: nausea, vomiting, abdominal pain, diarrhea, constipation, anorexia, mucositis, neutropenia, leukopenia (including lymphocytopenia), anemia, thrombocytopenia, asthenia, pain, fever, infection, abnormal bilirubin, and alopecia.

Common adverse reactions (≥30%) observed in single agent therapy clinical studies are: nausea, vomiting, abdominal pain, diarrhea, constipation, anorexia, neutropenia, leukopenia (including lymphocytopenia), anemia, asthenia, fever, body weight decreasing, and alopecia.

First-Line Combination Therapy

A total of 955 patients with metastatic colorectal cancer received the recommended regimens of irinotecan in combination with 5-FU/LV, 5-FU/LV alone, or irinotecan alone. In the two phase 3 studies, 370 patients received irinotecan in combination with 5-FU/LV, 362 patients received 5-FU/LV alone, and 223 patients received irinotecan alone [see Dosage and Administration (2)].

In Study 1, 49 (7.3%) patients died within 30 days of last study treatment: 21 (9.3%) received irinotecan in combination with 5-FU/LV, 15 (6.8%) received 5-FU/LV alone, and 13 (5.8%) received irinotecan alone. Deaths potentially related to treatment occurred in 2 (0.9%) patients who received irinotecan in combination with 5-FU/LV (2 neutropenic fever/sepsis), 3 (1.4%) patients who received 5-FU/LV alone (1 neutropenic fever/sepsis,

1 CNS bleeding during thrombocytopenia, 1 unknown) and 2 (0.9%) patients who received irinotecan alone (2 neutropenic fever). Deaths from any cause within 60 days of first study treatment were reported for 15 (6.7%) patients who received irinotecan in combination with 5-FU/LV, 16 (7.3%) patients who received 5-FU/LV alone, and 15 (6.7%) patients who received irinotecan alone. Discontinuations due to adverse events were reported for 17 (7.6%) patients who received irinotecan in combination with 5FU/LV, 14 (6.4%) patients who received 5-FU/LV alone, and 26 (11.7%) patients who received irinotecan alone.

In Study 2, 10 (3.5%) patients died within 30 days of last study treatment: 6 (4.1%) received irinotecan in combination with 5-FU/LV and 4 (2.8%) received 5-FU/LV alone. There was one potentially treatment-related death, which occurred in a patient who received irinotecan in combination with 5-FU/LV (0.7%, neutropenic sepsis). Deaths from any cause within 60 days of first study treatment were reported for 3 (2.1%) patients who received irinotecan in combination with 5-FU/LV and 2 (1.4%) patients who received 5-FU/LV alone. Discontinuations due to adverse events were reported for 9 (6.2%) patients who received irinotecan in combination with 5FU/LV and 1 (0.7%) patient who received 5-FU/LV alone.

The most clinically significant adverse events for patients receiving irinotecan-based therapy were diarrhea, nausea, vomiting, neutropenia, and alopecia. The most clinically significant adverse events for patients receiving 5-FU/LV therapy were diarrhea, neutropenia, neutropenic fever, and mucositis. In Study 1, grade 4 neutropenia, neutropenic fever (defined as grade 2 fever and grade 4 neutropenia), and mucositis were observed less often with weekly irinotecan/5-FU/LV than with monthly administration of 5-FU/LV.

Tables 5 and 6 list the clinically relevant adverse events reported in Studies 1 and 2, respectively.

Table 5: Study 1: Percent (%) of Patients Experiencing Clinically Relevant Adverse Events in Combination Therapies ^a

			Study 1	L		
	Irinotecan + B			5-FU/LV		tecan
	FU/LV weekly x	_	_	_		ly x 4
Adverse Event	6 weeks	5		eks		weeks
	N=225		N=2	219	N=	223
	Grade	Grade	Grade	Grade	Grade	Grade
	1 to 4	3&4	1 to 4	3&4	1 to 4	3&4
TOTAL Adverse	100	53.3	100	45.7	99.6	45.7
Events						
GASTROINTESTINA	L					
Diarrhea						
Late	84.9	22.7	69.4	13.2	83.0	31.0
grade 3		15.1		5.9		18.4
grade 4		7.6		7.3		12.6
Early	45.8	4.9	31.5	1.4	43.0	6.7
Nausea	79.1	15.6	67.6	8.2	81.6	16.1
Abdominal pain	63.1	14.6	50.2	11.5	67.7	13.0
Vomiting	60.4	9.7	46.1	4.1	62.8	12.1
Anorexia	34.2	5.8	42.0	3.7	43.9	7.2

Constipation Mucositis	41.3	3.1	31.5	1.8	32.3	0.4
HEMATOLOGIC	32.4	2.2	76.3	16.9	29.6	2.2
Neutropenia	96.9	53.8	98.6	66.7	96.4	31.4
-	90.9 	29.8	90.0	23.7	90.4	19.3
grade 3 grade 4		24.0		42.5		19.5
	 96.9		00.6			
Leukopenia		37.8	98.6	23.3	96.4	21.5
Anemia	96.9	8.4	98.6	5.5	96.9	4.5
Neutropenic fever		7.1	00.6	14.6		5.8
Thrombocytopenia	96.0	2.6	98.6	2.7	96.0	1.7
Neutropenic infection		1.8		0		2.2
BODY AS A WHOLE	70.2	19.5	64.4	11.9	69.1	12.0
Asthenia						13.9
Pain	30.7	3.1	26.9	3.6	22.9	2.2
Fever	42.2	1.7	32.4	3.6	43.5	0.4
Infection METABOLIC &	22.2	0	16.0	1.4	13.9	0.4
NUTRITIONAL						
	07.6	7 1	02.2	0.2	02.0	7.2
Bilirubin DERMATOLOGIC	87.6	7.1	92.2	8.2	83.9	1.2
	0.0	0	2.2	0.5	0	0
Exfoliative dermatitis	0.9	0	3.2		_	
Rash	19.1	0	26.5	0.9	14.3	0.4
Alopecia ^b	43.1		26.5		46.1	
RESPIRATORY	27.6	6.2	16.0	0.5	22.0	2.2
Dyspnea	27.6	6.3	16.0	0.5	22.0	2.2
Cough	26.7	1.3	18.3	0	20.2	0.4
Pneumonia	6.2	2.7	1.4	1.0	3.6	1.3
NEUROLOGIC	22.1	1.2	16.4	0	21 1	1.0
Dizziness	23.1	1.3	16.4	0	21.1	1.8
Somnolence	12.4	1.8	4.6	1.8	9.4	1.3
Confusion	7.1	1.8	4.1	0	2.7	0
CARDIOVASCULAR						
Vasodilatation	9.3	0.9	5.0	0	9.0	0
Hypotension	5.8	1.3	2.3	0.5	5.8	1.7
Thromboembolic	9.3		11.4		5.4	
events ^c						

^a Severity of adverse events based on NCI CTC (version 1.0)

Table 6: Study 2: Percent (%) of Patients Experiencing Clinically Relevant Adverse Events in Combination Therapies $^{\rm a}$

	Study 2	
Adverse Event	Irinotecan + 5-FU/LV infusional	5-FU/LV infusional days

b Complete hair loss = Grade 2

^c Includes angina pectoris, arterial thrombosis, cerebral infarct, cerebrovascular accident, deep thrombophlebitis, embolus lower extremity, heart arrest, myocardial infarct, myocardial ischemia, peripheral vascular disorder, pulmonary embolus, sudden death, thrombophlebitis, thrombosis, vascular disorder.

	days 1&2 ever N= 14	=	1&2 every 2 N= 14	
	Grades 1 to 4	Grades 3&4	Grades 1 to 4	Grades 3&4
TOTAL Adverse Events	100	72.4	100	39.2
GASTROINTESTINAL				
Diarrhea				
late	72.4	14.4	44.8	6.3
grade 3		10.3		4.2
grade 4		4.1		2.1
Cholinergic syndrome	28.3	1.4	0.7	0
b	66.9	2.1	55.2	3.5
Nausea	17.2	2.1	16.8	0.7
Abdominal pain	44.8	3.5	32.2	2.8
Vomiting	35.2	2.1	18.9	0.7
Anorexia	30.3	0.7	25.2	1.4
Constipation	40.0	4.1	28.7	2.8
Mucositis				
HEMATOLOGIC				
Neutropenia	82.5	46.2	47.9	13.4
grade 3		36.4		12.7
grade 4		9.8		0.7
Leukopenia	81.3	17.4	42.0	3.5
Anemia	97.2	2.1	90.9	2.1
Neutropenic fever		3.4		0.7
Thrombocytopenia	32.6	0	32.2	0
Neutropenic infection		2.1		0
BODY AS A WHOLE				
Asthenia	57.9	9.0	48.3	4.2
Pain	64.1	9.7	61.5	8.4
Fever	22.1	0.7	25.9	0.7
Infection	35.9	7.6	33.6	3.5
METABOLIC AND				
NUTRITIONAL	10.1	2.5	25.0	10.6
Bilirubin	19.1	3.5	35.9	10.6
DERMATOLOGIC				
Hand and foot	10.3	0.7	12.6	0.7
syndrome	17.2	0.7	20.3	0
Cutaneous signs	56.6		16.8	
Alopecia ^c				
RESPIRATORY				
Dyspnea	9.7	1.4	4.9	0
CARDIOVASCULAR				
Hypotension				
Thromboembolic	3.4	1.4	0.7	0
events ^d	11.7		5.6	

^a Severity of adverse events based on NCI CTC (version 1.0)

^b Includes rhinitis, increased salivation, miosis, lacrimation, diaphoresis, flushing,

abdominal cramping or diarrhea (occurring during or shortly after infusion of irinotecan)

^c Complete hair loss = Grade 2

^d Includes angina pectoris, arterial thrombosis, cerebral infarct, cerebrovascular accident, deep thrombophlebitis, embolus lower extremity, heart arrest, myocardial infarct, myocardial ischemia, peripheral vascular disorder, pulmonary embolus, sudden death, thrombophlebitis, thrombosis, vascular disorder.

Second-Line Single-Agent Therapy

Weekly Dosage Schedule

In three clinical studies evaluating the weekly dosage schedule, 304 patients with metastatic carcinoma of the colon or rectum that had recurred or progressed following 5-FU-based therapy were treated with irinotecan hydrochloride injection. Seventeen of the patients died within 30 days of the administration of irinotecan hydrochloride injection; in five cases (1.6%, 5/304), the deaths were potentially drug-related. One of the patients died of neutropenic sepsis without fever. Neutropenic fever occurred in nine (3.0%) other patients; these patients recovered with supportive care.

One hundred nineteen (39.1%) of the 304 patients were hospitalized because of adverse events; 81 (26.6%) patients were hospitalized for events judged to be related to administration of irinotecan hydrochloride injection. The primary reasons for drug-related hospitalization were diarrhea, with or without nausea and/or vomiting (18.4%); neutropenia/leukopenia, with or without diarrhea and/or fever (8.2%); and nausea and/or vomiting (4.9%).

The first dose of at least one cycle of irinotecan hydrochloride injection was reduced for 67% of patients who began the studies at the 125-mg/m ² starting dose. Within-cycle dose reductions were required for 32% of the cycles initiated at the 125-mg/m ² dose level. The most common reasons for dose reduction were late diarrhea, neutropenia, and leukopenia. Thirteen (4.3%) patients discontinued treatment with irinotecan hydrochloride injection because of adverse events. The adverse events in Table 7 are based on the experience of the 304 patients enrolled in the three studies described in *Clinical Studies (14.1)*.

Table 7: Adverse Events Occurring in >10% of 304 Previously Treated Patients with Metastatic Carcinoma of the Colon or Rectum ^a

Body System & Event	% of Patients Reporting			
	NCI Grades 1 to 4	NCI Grades 3 & 4		
GASTROINTESTINAL				
Diarrhea (late) ^b	88	31		
7 to 9 stools/day (grade 3)		(16)		
≥10 stools/day (grade 4)		(14)		
Nausea	86	17		
Vomiting	67	12		
Anorexia	55	6		
Diarrhea (early) ^c	51	8		
Constipation	30	2		
Flatulence	12	0		

Stomatitis	12	1
Dyspepsia	10	0
HEMATOLOGIC		
Leukopenia	63	28
Anemia	60	7
Neutropenia	54	26
500 to <1000/mm ³ (grade 3)		(15)
<500/mm ³ (grade 4)		(12)
BODY AS A WHOLE		
Asthenia	76	12
Abdominal cramping/pain	57	16
Fever	45	1
Pain	24	2
Headache	17	1 2
Back pain	14	2
Chills	14	0
Minor infection ^d	14	0
Edema	10	1
Abdominal enlargement	10	0
METABOLIC AND NUTRITIONAL		
↓ Body weight	30	1
Dehydration	15	4
↑ Alkaline phosphatase	13	4
↑ SGOT	10	1
DERMATOLOGIC		
Alopecia	60	NA ^e
Sweating	16	0
Rash	13	1
RESPIRATORY		
Dyspnea	22	4
↑ Coughing	17	0
Rhinitis	16	0
NEUROLOGIC		
Insomnia	19	0
Dizziness	15	0
CARDIOVASCULAR		
Vasodilation (flushing)	11	0

^a Severity of adverse events based on NCI CTC (version 1.0)

Once-Every-3-Week Dosage Schedule

A total of 535 patients with metastatic colorectal cancer whose disease had recurred or progressed following prior 5-FU therapy participated in the two phase 3 studies: 316 received irinotecan, 129 received 5-FU, and 90 received best supportive care. Eleven (3.5%) patients treated with irinotecan died within 30 days of treatment. In three cases (1%, 3/316), the deaths were potentially related to irinotecan treatment and were

b Occurring >24 hours after administration of irinotecan hydrochloride injection

^c Occurring ≤24 hours after administration of irinotecan hydrochloride injection

^d Primarily upper respiratory infections

^e Not applicable; complete hair loss = NCI grade 2

attributed to neutropenic infection, grade 4 diarrhea, and asthenia, respectively. One (0.8%, 1/129) patient treated with 5-FU died within 30 days of treatment; this death was attributed to grade 4 diarrhea.

Hospitalizations due to serious adverse events occurred at least once in 60% (188/316) of patients who received irinotecan, 63% (57/90) who received best supportive care, and 39% (50/129) who received 5-FU-based therapy. Eight percent of patients treated with irinotecan and 7% treated with 5-FU-based therapy discontinued treatment due to adverse events.

Of the 316 patients treated with irinotecan, the most clinically significant adverse events (all grades, 1 to 4) were diarrhea (84%), alopecia (72%), nausea (70%), vomiting (62%), cholinergic symptoms (47%), and neutropenia (30%). Table 8 lists the grade 3 and 4 adverse events reported in the patients enrolled to all treatment arms of the two studies described in *Clinical Studies* (14.1).

Table 8: Percent Of Patients Experiencing Grade 3 & 4 Adverse Events In Comparative Studies Of Once-Every-3-Week Irinotecan Therapy ^a

Adverse Event	Study		Stud	ly 2
	Irinotecan N=189	BSC ^b N=90	Irinotecan N=127	5-FU N=129
TOTAL Grade 3/4				
Adverse Events	79	67	69	54
GASTROINTESTINAL				
Diarrhea	22	6	22	11
Vomiting	14	8 3	14	5
Nausea	14		11	4
Abdominal pain	14	16	9	8
Constipation	10	8 7	8	6
Anorexia	5 2		6	4
Mucositis	2	1	2	5
HEMATOLOGIC				
	22	0	14	2 3 3 2
Leukopenia/Neutropenia	7	6 3 0	6	3
Anemia	5	3	1	3
Hemorrhage	1	0	4	2
Thrombocytopenia	_	_	_	_
Infection	8	3	1	4
without grade 3/4	1	0	2	0
neutropenia		-		
with grade 3/4	2 2	1	2	0 2
neutropenia -	2	0	4	2
Fever				
without grade 3/4				
neutropenia				
with grade 3/4				
neutropenia BODY AS A WHOLE				
Pain	19	22	17	13
	10		_ _ ,	10

Asthenia	15	19	13	12
METABOLIC AND				
NUTRITIONAL	9	7	9	6
Hepatic ^c				
DERMATOLOGIC				
Hand and foot	0	0	0	5
syndrome	2	0	1	3
Cutaneous signs ^d				
RESPIRATORY ^e	10	8	5	7
NEUROLOGIC ^f	12	13	9	4
CARDIOVASCULAR ⁹	9	3	4	2
OTHER ^h	32	28	12	14

^a Severity of adverse events based on NCI CTC (version 1.0)

The incidence of akathisia in clinical trials of the weekly dosage schedule was greater (8.5%, 4/47 patients) when prochlorperazine was administered on the same day as irinotecan hydrochloride injection than when these drugs were given on separate days (1.3%, 1/80 patients). The 8.5% incidence of akathisia, however, is within the range reported for use of prochlorperazine when given as a premedication for other chemotherapies.

6.2 Postmarketing Experience

The following adverse reactions have been identified during post approval use of irinotecan hydrochloride injection. Because these reactions are reported voluntarily from a population of uncertain size, it is not always possible to reliably estimate their frequency or establish a causal relationship to drug exposure.

Myocardial ischemic events have been observed following irinotecan hydrochloride injection therapy. Thromboembolic events have been observed in patients receiving irinotecan hydrochloride injection.

Symptomatic pancreatitis, asymptomatic pancreatic enzyme elevation have been reported. Increases in serum levels of transaminases (i.e., AST and ALT) in the absence of progressive liver metastasis have been observed.

Hyponatremia, mostly with diarrhea and vomiting, has been reported.

Transient dysarthria has been reported in patients treated with irinotecan hydrochloride injection; in some cases, the event was attributed to the cholinergic syndrome observed during or shortly after infusion of irinotecan.

b BSC = best supportive care

^c Hepatic includes events such as ascites and jaundice

^d Cutaneous signs include events such as rash

^e Respiratory includes events such as dyspnea and cough

^f Neurologic includes events such as somnolence

⁹ Cardiovascular includes events such as dysrhythmias, ischemia, and mechanical cardiac dysfunction

^h Other includes events such as accidental injury, hepatomegaly, syncope, vertigo, and weight loss

Interaction between irinotecan and neuromuscular blocking agents cannot be ruled out. Irinotecan has anticholinesterase activity, which may prolong the neuromuscular blocking effects of suxamethonium and the neuromuscular blockade of non-depolarizing drugs may be antagonized.

Infections: fungal and viral infections have been reported.

7 DRUG INTERACTIONS

7.1 5-Fluorouracil (5-FU) and Leucovorin (LV)

In a phase 1 clinical study involving irinotecan, 5-fluorouracil (5-FU), and leucovorin (LV) in 26 patients with solid tumors, the disposition of irinotecan was not substantially altered when the drugs were co-administered. Although the C_{max} and AUC_{0-24} of SN-38, the active metabolite, were reduced (by 14% and 8%, respectively) when irinotecan was followed by 5-FU and LV administration compared with when irinotecan was given alone, this sequence of administration was used in the combination trials and is recommended [see Dosage and Administration (2)]. Formal in vivo or in vitro drug interaction studies to evaluate the influence of irinotecan on the disposition of 5-FU and LV have not been conducted

7.2 Strong CYP3A4 Inducers

Exposure to irinotecan or its active metabolite SN-38 is substantially reduced in adult and pediatric patients concomitantly receiving the CYP3A4 enzyme-inducing anticonvulsants phenytoin, phenobarbital, carbamazepine, or St. John's wort. The appropriate starting dose for patients taking these or other strong inducers such as rifampin and rifabutin has not been defined. Consider substituting non-enzyme inducing therapies at least 2 weeks prior to initiation of irinotecan hydrochloride injection therapy. Do not administer strong CYP3A4 inducers with irinotecan hydrochloride injection unless there are no therapeutic alternatives.

7.3 Strong CYP3A4 or UGT1A1 Inhibitors

Irinotecan and its active metabolite, SN-38, are metabolized via the human cytochrome P450 3A4 isoenzyme (CYP3A4) and uridine diphosphate-glucuronosyl transferase 1A1 (UGT1A1), respectively, [see Clinical Pharmacology (12.3)]. Patients receiving concomitant ketoconazole, a CYP3A4 and UGT1A1 inhibitor, have increased exposure to irinotecan and its active metabolite SN-38. Coadministration of irinotecan hydrochloride injection with other inhibitors of CYP3A4 (e.g., clarithromycin, indinavir, itraconazole, lopinavir, nefazodone, nelfinavir, ritonavir, saquinavir, telaprevir, voriconazole) or UGT1A1 (e.g., atazanavir, gemfibrozil, indinavir) may increase systemic exposure to irinotecan or SN-38. Discontinue strong CYP3A4 inhibitors at least 1 week prior to starting irinotecan hydrochloride injection therapy. Do not administer strong CYP3A4 or UGT1A1 inhibitors with irinotecan hydrochloride injection unless there are no therapeutic alternatives.

8 USE IN SPECIFIC POPULATIONS

8.1 Pregnancy

Risk Summary

Based on findings from animal studies and its mechanism of action, irinotecan hydrochloride injection can cause fetal harm when administered to a pregnant woman [see Clinical Pharmacology (12.1)]. Available postmarketing and published data reporting the use of irinotecan hydrochloride injection in pregnant women, are insufficient and confounded by the concomitant use of other cytotoxic drugs, to evaluate for any drugassociated risk for major birth defects, miscarriage, or adverse maternal or fetal outcomes. In animal studies, intravenous administration of irinotecan to rats and rabbits during the period of organogenesis resulted in embryofetal mortality and teratogenicity in pregnant animals at exposures lower than the human exposure based on AUC at the clinical dose of 125 mg/m²(see Data). Advise pregnant women of the potential risk to a fetus.

In the U.S. general population, the estimated background risk of major birth defects and miscarriage in clinically recognized pregnancies is 2 to 4% and 15 to 20%, respectively.

Data

Animal Data

Radioactivity related to 14 C-irinotecan crosses the placenta of rats following intravenous administration. Intravenous administration of irinotecan to rats at a dose of 6 mg/kg/day (approximately 0.2 times the clinical exposure (AUC) at the 125 mg/m² dose based on exposure data from a separate rat study) during the period of organogenesis resulted in increased post-implantation loss and decreased numbers of live fetuses; at doses ≥ 1.2 mg/kg/day (approximately 0.03 times the clinical exposure (AUC) at the 125 mg/m² dose based on exposure data from a separate rat study) there were increases in a variety of external, visceral, and skeletal abnormalities. Administration of irinotecan to pregnant rabbits at a dose of 6 mg/kg (approximately half of the clinical dose of 125 mg/m² based on BSA) resulted in similar findings to those in rats, with increased post-implantation loss, decreased live fetuses, and increased external, visceral, and skeletal abnormalities.

Irinotecan administered to rat dams for the period following organogenesis through weaning at doses of 6 mg/kg/day caused decreased learning ability and decreased female body weights in the offspring.

8.2 Lactation

Risk Summary

Irinotecan and its metabolites are present in human milk. There is no information regarding the effects of irinotecan on the breastfed infant, or on milk production. Because of the potential for serious adverse reactions from irinotecan hydrochloride injection in the breastfed child, advise lactating women not to breastfeed during treatment with irinotecan hydrochloride injection and for 7 days after the final dose.

8.3 Females and Males of Reproductive Potential

Pregnancy Testing

Verify the pregnancy status in female patients of reproductive potential prior to initiating irinotecan hydrochloride injection.

Contraception

Irinotecan hydrochloride injection can cause fetal harm when administered to a pregnant woman.

Females

Advise female patients of reproductive potential to use effective contraception during treatment and for 6 months after the final dose of irinotecan hydrochloride injection [see Use in Specific Populations (8.1) and Nonclinical Toxicology (13.1)].

Males

Due to the potential for genotoxicity, advise male patients with female partners of reproductive potential to use condoms during treatment and for 3 months after the final dose of irinotecan hydrochloride injection [see Nonclinical Toxicology (13.1)].

Infertility

Females

Based on postmarketing reports, female fertility may be impaired by treatment with irinotecan hydrochloride injection. Menstrual dysfunction has been reported following irinotecan hydrochloride injection administration.

Males

Based on findings from animal studies, male fertility may be impaired by treatment with irinotecan hydrochloride injection [see Nonclinical Toxicology (13.1)].

8.4 Pediatric Use

The effectiveness of irinotecan in pediatric patients has not been established. Results from two open-label, single arm studies were evaluated. One hundred and seventy children with refractory solid tumors were enrolled in one phase 2 trial in which 50 mg/m² of irinotecan was infused for 5 consecutive days every 3 weeks. Grade 3-4 neutropenia was experienced by 54 (31.8%) patients. Neutropenia was complicated by fever in 15 (8.8%) patients. Grade 3-4 diarrhea was observed in 35 (20.6%) patients. This adverse event profile was comparable to that observed in adults. In the second phase 2 trial of 21 children with previously untreated rhabdomyosarcoma, 20 mg/m² of irinotecan was infused for 5 consecutive days on weeks 0, 1, 3 and 4. This single agent therapy was followed by multimodal therapy. Accrual to the single agent irinotecan phase was halted due to the high rate (28.6%) of progressive disease and the early deaths (14%). The adverse event profile was different in this study from that observed in adults; the most significant grade 3 or 4 adverse events were dehydration experienced by 6 patients (28.6%) associated with severe hypokalemia in 5 patients (23.8%) and hyponatremia in 3 patients (14.3%); in addition Grade 3-4 infection was reported in 5 patients (23.8%) (across all courses of therapy and irrespective of causal relationship).

Pharmacokinetic parameters for irinotecan and SN-38 were determined in 2 pediatric solid-tumor trials at dose levels of 50 mg/m² (60-min infusion, n=48) and 125 mg/m² (90-min infusion, n=6). Irinotecan clearance (mean \pm S.D.) was 17.3 \pm 6.7 L/h/m² for

the 50mg/m^2 dose and $16.2 \pm 4.6 \text{ L/h/m}^2$ for the 125 mg/m^2 dose, which is comparable to that in adults. Dose-normalized SN-38 AUC values were comparable between adults and children. Minimal accumulation of irinotecan and SN-38 was observed in children on daily dosing regimens [daily x 5 every 3 weeks or (daily x 5) x 2 weeks every 3 weeks].

8.5 Geriatric Use

Patients greater than 65 years of age should be closely monitored because of a greater risk of early and late diarrhea in this population [see Clinical Pharmacology (12.3) and Adverse Reactions (6.1)]. The starting dose of irinotecan hydrochloride injection in patients 70 years and older for the once-every-3-week-dosage schedule should be 300 mg/m² [see Clinical Pharmacology (12.3) and Dosage and Administration (2)].

The frequency of grade 3 and 4 late diarrhea by age was significantly greater in patients \geq 65 years than in patients <65 years (40% [53/133] versus 23% [40/171]; p=0.002). In another study of 183 patients treated on the weekly schedule, the frequency of grade 3 or 4 late diarrhea in patients \geq 65 years of age was 28.6% [26/91] and in patients <65 years of age was 23.9% [22/92].

8.6 Renal Impairment

The influence of renal impairment on the pharmacokinetics of irinotecan has not been evaluated. Therefore, use caution in patients with impaired renal function. Irinotecan hydrochloride injection is not recommended for use in patients on dialysis.

8.7 Hepatic Impairment

Irinotecan clearance is diminished in patients with hepatic impairment while exposure to the active metabolite SN-38 is increased relative to that in patients with normal hepatic function. The magnitude of these effects is proportional to the degree of liver impairment as measured by elevations in total bilirubin and transaminase concentrations. Therefore, use caution when administering irinotecan hydrochloride injection to patients with hepatic impairment. The tolerability of irinotecan in patients with hepatic dysfunction (bilirubin greater than 2 mg/dl) has not been assessed sufficiently, and no recommendations for dosing can be made [see Dosage and Administration (2.1), Warnings and Precautions (5.10) and Clinical Pharmacology (12.3)].

10 OVERDOSAGE

In U.S. phase 1 trials, single doses of up to 345 mg/m² of irinotecan were administered to patients with various cancers. Single doses of up to 750 mg/m² of irinotecan have been given in non-U.S. trials. The adverse events in these patients were similar to those reported with the recommended dosage and regimen. There have been reports of overdosage at doses up to approximately twice the recommended therapeutic dose, which may be fatal. The most significant adverse reactions reported were severe neutropenia and severe diarrhea. There is no known antidote for overdosage of irinotecan hydrochloride injection. Maximum supportive care should be instituted to prevent dehydration due to diarrhea and to treat any infectious complications.

11 DESCRIPTION

Irinotecan hydrochloride injection, USP is an antineoplastic agent of the topoisomerase I inhibitor class.

Irinotecan hydrochloride injection, USP is supplied as a sterile, pale yellow, clear, aqueous solution. Each milliliter of solution contains 20 mg of irinotecan hydrochloride (on the basis of the trihydrate salt), 45 mg of sorbitol, NF, and 0.9 mg of lactic acid, USP. The pH of the solution has been adjusted to 3.5 (range, 3.0 to 3.8) with sodium hydroxide or hydrochloric acid. Irinotecan hydrochloride injection, USP is intended for dilution with 5% Dextrose Injection, USP (D5W), or 0.9% Sodium Chloride Injection, USP, prior to intravenous infusion. The preferred diluent is 5% Dextrose Injection, USP.

Irinotecan hydrochloride is a semisynthetic derivative of camptothecin, an alkaloid extract from plants such as *Camptotheca acuminata* or is chemically synthesized.

The chemical name is (\mathbf{S})-4,11-diethyl-3,4,12,14-tetrahydro-4-hydroxy-3,14-dioxo1 \mathbf{H} -pyrano[3',4':6,7]-indolizino[1,2-b]quinolin-9-yl-[1,4'bipiperidine]-1'-carboxylate, monohydrochloride, trihydrate. Its empirical formula is $C_{33}H_{38}N_4O_6$ •HCl•3H₂O and molecular weight is 677.19. It is slightly soluble in water and organic solvents. Its structural formula is as follows:

Irinotecan Hydrochloride

12 CLINICAL PHARMACOLOGY

12.1 Mechanism of Action

Irinotecan is a derivative of camptothecin. Camptothecins interact specifically with the enzyme topoisomerase I, which relieves torsional strain in DNA by inducing reversible single-strand breaks. Irinotecan and its active metabolite SN-38 bind to the topoisomerase I-DNA complex and prevent religation of these single-strand breaks. Current research suggests that the cytotoxicity of irinotecan is due to double-strand DNA damage produced during DNA synthesis when replication enzymes interact with the ternary complex formed by topoisomerase I, DNA, and either irinotecan or SN-38. Mammalian cells cannot efficiently repair these double-strand breaks.

12.2 Pharmacodynamics

Irinotecan serves as a water-soluble precursor of the lipophilic metabolite SN-38. SN-38 is formed from irinotecan by carboxylesterase-mediated cleavage of the carbamate bond between the camptothecin moiety and the dipiperidino side chain. SN-38 is approximately 1000 times as potent as irinotecan as an inhibitor of topoisomerase I purified from human and rodent tumor cell lines. *In vitro* cytotoxicity assays show that the potency of SN-38 relative to irinotecan varies from 2-to 2000-fold; however, the plasma area under the concentration versus time curve (AUC) values for SN-38 are 2%

to 8% of irinotecan and SN-38 is 95% bound to plasma proteins compared to approximately 50% bound to plasma proteins for irinotecan [see Clinical Pharmacology (12.3)]. The precise contribution of SN-38 to the activity of irinotecan is thus unknown. Both irinotecan and SN-38 exist in an active lactone form and an inactive hydroxy acid anion form. A pH-dependent equilibrium exists between the two forms such that an acid pH promotes the formation of the lactone, while a more basic pH favors the hydroxy acid anion form.

Administration of irinotecan has resulted in antitumor activity in mice bearing cancers of rodent origin and in human carcinoma xenografts of various histological types.

12.3 Pharmacokinetics

After intravenous infusion of irinotecan in humans, irinotecan plasma concentrations decline in a multiexponential manner, with a mean terminal elimination half-life of about 6 to 12 hours. The mean terminal elimination half-life of the active metabolite SN-38 is about 10 to 20 hours. The half-lives of the lactone (active) forms of irinotecan and SN-38 are similar to those of total irinotecan and SN-38, as the lactone and hydroxy acid forms are in equilibrium.

Over the recommended dose range of 50 to 350 mg/m², the AUC of irinotecan increases linearly with dose; the AUC of SN-38 increases less than proportionally with dose. Maximum concentrations of the active metabolite SN-38 are generally seen within 1 hour following the end of a 90-minute infusion of irinotecan. Pharmacokinetic parameters for irinotecan and SN-38 following a 90-minute infusion of irinotecan at dose levels of 125 and 340 mg/m² determined in two clinical studies in patients with solid tumors are summarized in Table 9:

Table 9. Summary of Mean (±Standard Deviation) Irinotecan and SN-38 Pharmacokinetic Parameters in Patients with Solid Tumors

Dose		Irinotecan					SN-38	
(mg/m ²)	C _{max} (ng/mL)	AUC ₀₋₂₄ (ng·h/mL)	t _{1/2} (h)	V _z (L/m ²)	CL (L/h/m ²)	C _{max} (ng/mL)	AUC ₀₋₂₄ (ng·h/mL)	t _{1/2} (h)
125	1,660	10,200	5.8 ^a	110	13.3	26.3	229	10.4 ^a
(N=64)	±797	±3,270	±0.7	±48.5	±6.01	±11.9	±108	±3.1
340	3,392	20,604	11.7 ^b	234	13.9	56.0	474	21.0 ^b
(N=6)	±874	±6,027	±1.0	±69.6	±4.0	±28.2	±245	±4.3

C_{max} - Maximum plasma concentration

AUC ₀₋₂₄ - Area under the plasma concentration-time curve from time

0 to 24 hours after the end of the 90-minute infusion

t _{1/2} - Terminal elimination half-life

Vz -Volume of distribution of terminal elimination phase

CL -Total systemic clearance

^a Plasma specimens collected for 24 hours following the end of the 90-minute infusion.

^b Plasma specimens collected for 48 hours following the end of the 90-minute infusion.

Because of the longer collection period, these values provide a more accurate reflection of the terminal elimination half-lives of irinotecan and SN-38.

Distribution

Irinotecan exhibits moderate plasma protein binding (30% to 68% bound). SN-38 is highly bound to human plasma proteins (approximately 95% bound). The plasma protein to which irinotecan and SN-38 predominantly binds is albumin.

Elimination

Metabolism

Irinotecan is subject to extensive metabolic conversion by various enzyme systems, including esterases that form an active metabolite SN-38, and UGT1A1 which mediates the glucuronidation of SN-38 to form an inactive metabolite. SN-38 glucuronide had 1/50 to 1/100 the activity of SN-38. Patients who are homozygous for either the UGT1A1*28 or *6 alleles, or who are compound heterozygous for these alleles, have higher SN-38 AUC than patients with the wild-type UGT1A1 alleles [see Dosage and Administration (2.3), Warnings and Precautions (5.3), and Clinical Pharmacology (12.5)].

Irinotecan can also undergo CYP3A4-mediated oxidative metabolism to several inactive metabolites, one of which can be hydrolyzed by carboxylesterase to release the active metabolite SN-38.

Excretion

The disposition of irinotecan has not been fully elucidated in humans. The urinary excretion of irinotecan is 11% to 20%; SN-38, <1%; and SN-38 glucuronide, 3%. The cumulative biliary and urinary excretion of irinotecan and its metabolites (SN-38 and SN-38 glucuronide) over a period of 48 hours following administration of irinotecan in two patients ranged from approximately 25% (100 mg/m2) to 50% (300 mg/m2).

Specific Population

Geriatric Patients

The pharmacokinetics of irinotecan administered using the weekly schedule was evaluated in a study of 183 patients that was prospectively designed to investigate the effect of age on irinotecan toxicity. Results from this trial indicate that there are no differences in the pharmacokinetics of irinotecan, SN-38, and SN-38 glucuronide in patients <65 years of age compared with patients \geq 65 years of age. In a study of 162 patients that was not prospectively designed to investigate the effect of age, small (less than 18%) but statistically significant differences in dose-normalized irinotecan pharmacokinetic parameters in patients <65 years of age compared to patients \geq 65 years of age were observed. Although dose-normalized AUC₀₋₂₄ for SN-38 in patients \geq 65 years of age was 11% higher than in patients <65 years of age, this difference was not statistically significant. No change in the starting dose is recommended for geriatric patients receiving the weekly dosage schedule of irinotecan [see Dosage and Administration (2)].

Male and Female Patients

The pharmacokinetics of irinotecan do not appear to be influenced by gender.

Racial and Ethnic Groups

The influence of race on the pharmacokinetics of irinotecan has not been evaluated.

Patients with Renal Impairment

The influence of renal impairment on the pharmacokinetics of irinotecan has not been evaluated.

Patients with Hepatic Impairment

Irinotecan clearance is diminished in patients with hepatic impairment while exposure to the active metabolite SN-38 is increased relative to that in patients with normal hepatic function. The magnitude of these effects is proportional to the degree of liver impairment as measured by elevations in total bilirubin and transaminase concentrations. However, the tolerability of irinotecan in patients with hepatic dysfunction (bilirubin greater than 2 mg/dl) has not been assessed sufficiently.

Drug Interaction Studies

Clinical Studies and Model-Informed Approaches

Dexamethasone, a moderate CYP3A4 inducer, does not appear to alter the pharmacokinetics of irinotecan.

In Vitro Studies

Irinotecan and the metabolites SN-38 and aminopentane carboxylic acid (APC) do not inhibit cytochrome P-450 isozymes.

12.5 Pharmagenomics

The active metabolite SN-38 is further metabolized via UGT1A1. Genetic variants of the UGT1A1 gene such as the UGT1A1*28 [(TA)7] and *6 alleles lead to reduced UGT1A1 enzyme expression or activity and decreased function to a similar extent.

Individuals who are homozygous or compound (double) heterozygous for these alleles (e.g., *28/*28, *6/*6, *6/*28) are UGT1A1 poor metabolizers and are at increased risk for severe or life-threatening neutropenia from irinotecan hydrochloride due to elevated systemic exposure to SN-38.

The UGT1A1*6/*6 genotype should not be confused with 6/6 genotype, which is sometimes used to represent the genotype of individuals who are wild type for UGT1A1*28. Individuals who are heterozygous for either the UGT1A1*28 or *6 alleles (*1/*6, *1/*28) are UGT1A1 intermediate metabolizers and may also have an increased risk of severe or life-threatening neutropenia [see Dosage and Administration (2.3), Warnings and Precautions (5.3), and Clinical Pharmacology (12.3)].

Published studies have shown that individuals with UGT1A1*28 and *6 alleles may be at an increased risk of severe diarrhea. The risk evidence appears greater in UGT1A1*28 and *6 homozygous patients and in those taking irinotecan doses > 125 mg/m2 [see Warnings and Precautions (5.1)].

UGT1A1*28 and *6 alleles occur at various frequencies in different populations. Approximately 20% of Black or African American, 10% of White, and 2% of East Asian individuals are homozygous for the UGT1A1*28 allele. Approximately 2-6 % of East Asian individuals are homozygous for the UGT1A1*6 allele. The UGT1A1*6 allele is uncommon in Black or African American or in White individuals. Decreased function alleles other than UGT1A1*28 and *6 may be present in certain populations.

13 NONCLINICAL TOXICOLOGY

13.1 Carcinogenesis, Mutagenesis, Impairment of Fertility

Long-term carcinogenicity studies with irinotecan were not conducted. Rats were, however, administered intravenous doses of 2 mg/kg or 25 mg/kg irinotecan once per week for 13 weeks (in separate studies, the 25 mg/kg dose produced an irinotecan C_{max} and AUC that were about 7.0 times and 1.3 times the respective values in patients administered 125 mg/m² weekly) and were then allowed to recover for 91 weeks. Under these conditions, there was a significant linear trend with dose for the incidence of combined uterine horn endometrial stromal polyps and endometrial stromal sarcomas. Irinotecan was clastogenic both in vitro (chromosome aberrations in Chinese hamster ovary cells) and *in vivo* (micronucleus test in mice). Neither irinotecan nor its active metabolite SN-38 was mutagenic in the *in vitro* Ames assay.

No significant adverse effects on fertility and general reproductive performance were observed after intravenous administration of irinotecan in doses of up to 6 mg/kg/day to rats and rabbits; however, atrophy of male reproductive organs was observed after multiple daily irinotecan doses both in rodents at 20 mg/kg and in dogs at 0.4 mg/kg. In separate studies in rodents, this dose produced an irinotecan C_{max} and AUC about 5 and 1 times, respectively, of the corresponding values in patients administered 125 mg/m² weekly. In dogs this dose produced an irinotecan C_{max} and AUC about one-half and $1/15^{\text{th}}$, respectively, of the corresponding values in patients administered 125 mg/m² weekly.

14 CLINICAL STUDIES

Irinotecan has been studied in clinical trials in combination with 5-fluorouracil (5-FU) and leucovorin (LV) and as a single agent [see Dosage and Administration (2)]. When given as a component of combination-agent treatment, irinotecan was either given with a weekly schedule of bolus 5-FU/LV or with an every-2-week schedule of infusional 5-FU/LV. Weekly and once-every-3-week dosage schedules were used for the single-agent irinotecan studies. Clinical studies of combination and single-agent use are described below.

14.1 Metastatic Colorectal Cancer

First Line Therapy in Combination with 5-FU/LV: Studies 1 and 2

Two phase 3, randomized, controlled, multinational clinical trials support the use of irinotecan hydrochloride injection as first-line treatment of patients with metastatic carcinoma of the colon or rectum. In each study, combinations of irinotecan with 5-FU and LV were compared with 5-FU and LV alone. Study 1 compared combination irinotecan/bolus 5-FU/LV therapy given weekly with a standard bolus regimen of 5-FU/LV alone given daily for 5 days every 4 weeks; an irinotecan-alone treatment arm given on a weekly schedule was also included. Study 2 evaluated two different methods of administering infusional 5-FU/LV, with or without irinotecan. In both studies, concomitant medications such as antiemetics, atropine, and loperamide were given to patients for prophylaxis and/or management of symptoms from treatment. In Study 2, a 7-day course of fluoroquinolone antibiotic prophylaxis was given in patients whose diarrhea

persisted for greater than 24 hours despite loperamide or if they developed a fever in addition to diarrhea. Treatment with oral fluoroquinolone was also initiated in patients who developed an absolute neutrophil count (ANC) <500/mm³, even in the absence of fever or diarrhea. Patients in both studies also received treatment with intravenous antibiotics if they had persistent diarrhea or fever or if ileus developed.

In both studies, the combination of irinotecan/5-FU/LV therapy resulted in significant improvements in objective tumor response rates, time to tumor progression, and survival when compared with 5-FU/LV alone. These differences in survival were observed in spite of second-line therapy in a majority of patients on both arms, including crossover to irinotecan-containing regimens in the control arm. Patient characteristics and major efficacy results are shown in Table 10.

Table 10: Combination Dosage Schedule: Study Results

		Study 1	Study 2		
	Irinotecan + Bolus 5-FU/LV weekly x 4 every 6 weeks	Bolus 5- FU/LV daily x 5 every 4 weeks	Irinotecan weekly x 4 every 6 weeks	Irinotecan + Infusional 5-FU/LV	Infusional 5-FU/LV
Number of patients	231	226	226	198	187
Demographics	and treatmen	nt administrat	ion		
Female/Male (%)	34/65	45/54	35/64	33/67	47/53
Median age in years (range)	62 (25 to 85)	61 (19 to 85)	61 (30 to 87)	62 (27 to 75)	59 (24 to 75)
Performance status (%) 0 1 2	39 46 15	41 45 13	46 46 8	51 42 7	51 41 8
Primary tumor (%) Colon Rectum	81 17	85 14	84 15	55 45	65 35
Median time from diagnosis to randomization (months, range)	1.9 (0 to 161)	1.7 (0 to 203)	1.8 (0.1 to 185)	4.5 (0 to 88)	2.7 (0 to 104)
Prior adjuvant 5-FU therapy (%) No Yes	89 11	92 8	90 10	74 26	76 24
Median duration of study treatment ^a (months)	5.5	4.1	3.9	5.6	4.5

Median Relative Dose Intensity (%) ^a Irinotecan 5-FU	72 71	_ 86	75 —	87 86	_ 93		
Efficacy Result	Efficacy Results						
Confirmed	39	21	18	35	22		
objective tumor response rate ^b (%)				(p<0.005) ^c			
Median time to	7.0	4.3	4.2	6.7	4.4		
tumor progression ^d (months)	(p=0.004) ^d			(p<0.0	001) ^d		
Median survival	14.8	12.6	12.0	17.4	14.1		
(months)	(p<0.0	05) ^d		(p<0.	05) ^d		

^a Study 1: N=225 (irinotecan/5-FU/LV),N=219 (5-FU/LV),N=223 (irinotecan)

Study 2: N=199 (irinotecan/5-FU/LV),N=186 (5-FU/LV)

Improvement was noted with irinotecan-based combination therapy relative to 5-FU/LV when response rates and time to tumor progression were examined across the following demographic and disease-related subgroups (age, gender, ethnic origin, performance status, extent of organ involvement with cancer, time from diagnosis of cancer, prior adjuvant therapy, and baseline laboratory abnormalities). Figures 1 and 2 illustrate the Kaplan-Meier survival curves for the comparison of irinotecan/5-FU/LV versus 5-FU/LV in Studies 1 and 2, respectively.

Figure 1: Survival First-Line Irinotecan/5-FU/LV vs 5-FU/LV Study 1

b Confirmed ≥ 4 to 6 weeks after first evidence of objective response

^c Chi-square test

d Log-rank test

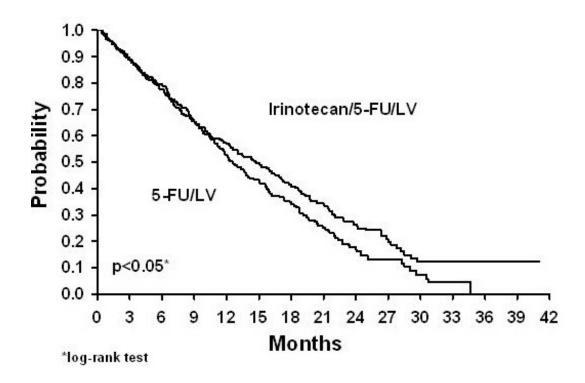
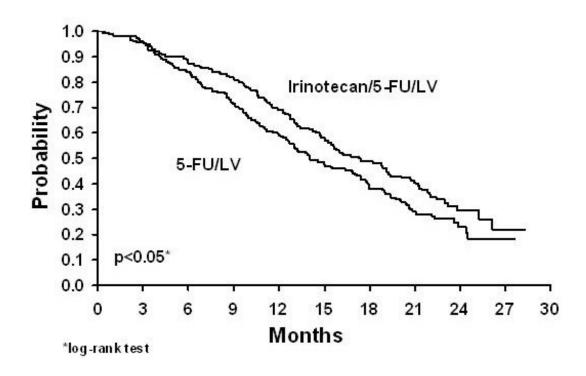


Figure 2: Survival First-Line Irinotecan/5-FU/LV vs 5-FU/LV Study 2



<u>Second-Line Therapy After 5-FU-Based Treatment</u> 4 Weekly Doses on a 6-Week Cycle: Studies 3, 4, and 5

Data from three open-label, single-agent, clinical studies, involving a total of 304 patients in 59 centers, support the use of irinotecan hydrochloride injection in the treatment of patients with metastatic cancer of the colon or rectum that has recurred or progressed

following treatment with 5-FU-based therapy. These studies were designed to evaluate tumor response rate and do not provide information on effects on survival and diseaserelated symptoms. In each study, irinotecan hydrochloride injection was administered in repeated 6-week cycles consisting of a 90-minute intravenous infusion once weekly for 4 weeks, followed by a 2-week rest period. Starting doses of irinotecan hydrochloride injection in these trials were 100, 125, or 150 mg/m², but the 150-mg/m² dose was poorly tolerated (due to high rates of grade 4 late diarrhea and febrile neutropenia). Study 3 enrolled 48 patients and was conducted by a single investigator at several regional hospitals. Study 4 was a multicenter study conducted by the North Central Cancer Treatment Group. All 90 patients enrolled in Study 4 received a starting dose of 125 mg/m². Study 5 was a multicenter study that enrolled 166 patients from 30 institutions. The initial dose in Study 5 was 125 mg/m² but was reduced to 100 mg/m² because the toxicity seen at the 125-mg/m² dose was perceived to be greater than that seen in previous studies. All patients in these studies had metastatic colorectal cancer, and the majority had disease that recurred or progressed following a 5-FU-based regimen administered for metastatic disease. The results of the individual studies are shown in Table 11.

Table 11: Weekly Dosage Schedule: Study Results

	Study				
	3	4	5		
Number of Patients	48	90	64	102	
Starting Dose (mg/m ² /week x 4)	125 ^a	125	125	100	
Demo	graphics and Treatm	<u>nent Administr</u>	ation		
Female/Male (%)	46/54	36/64	50/50	51/49	
Median Age in years (range)	63 (29 to 78)	63 (32 to 81)	61 (42 to 84)	64 (25 to 84)	
Ethnic Origin (%)					
White	79	96	81	91	
African American	12	4	11	5	
Hispanic	8	0	8	5 2	
Oriental/Asian	0	0	0	2	
Performance Status (%)					
0	60	38	59	44	
1	38	48	33	51	
2	2	14	8	5	
Primary Tumor (%)					
Colon	100	71	89	87	
Rectum	0	29	11	8	
Unknown	0	0	0	5	
Prior 5-FU Therapy (%)					
For Metastatic Disease					
≤ 6 months after					
Adjuvant	81	66	73	68	
> 6 months after	15	7	27	28	
Adjuvant	2	16	0	2	
Classification Unknown	2	12	0	3	
Drian Daktic/Abdaminal					

rnor reivic/Abdominal Irradiation (%)	3	29	0	0
Yes	0	9	2	4
Other	97	62	98	96
None	97	02	90	90
Duration of Treatment				
with irinotecan (median,	5	4	4	3
months)				
Relative Dose Intensity b	74	67	73	81
(median %)	74	07	75	01
	Efficacy			
Confirmed Objective	21	13	14	9
Response Rate (%) ^c	(9.3 to 32.3)	(6.3 to 20.4)	(5.5 to	(3.3 to
(95% CI)	(9.5 to 52.5)	(0.5 to 20.4)	22.6)	14.3)
Time to Response	2.6	1.5	2.8	2.8
(median, months)	2.0	1.5	2.0	2.0
Response Duration	6.4	5.9	5.6	6.4
(median, months)	0.4	5.9	5.0	0.4
Survival (median,	10.4	8.1	10.7	9.3
months)	10.4	0.1	10.7	9.5
1-Year Survival (%)	46	31	45	43

 $^{^{\}rm a}$ Nine patients received 150 mg/m $^{\rm 2}$ as a starting dose; two (22.2%) responded to irinotecan hydrochloride injection.

In the intent-to-treat analysis of the pooled data across all three studies, 193 of the 304 patients began therapy at the recommended starting dose of 125 mg/m². Among these 193 patients, 2 complete and 27 partial responses were observed, for an overall response rate of 15.0% (95% Confidence Interval [CI], 10.0% to 20.1%) at this starting dose. A considerably lower response rate was seen with a starting dose of 100 mg/m $^{\frac{1}{2}}$. The majority of responses were observed within the first two cycles of therapy, but responses did occur in later cycles of treatment (one response was observed after the eighth cycle). The median response duration for patients beginning therapy at 125 mg/m 2 was 5.8 months (range, 2.6 to 15.1 months). Of the 304 patients treated in the three studies, response rates to irinotecan hydrochloride injection were similar in males and females and among patients older and younger than 65 years. Rates were also similar in patients with cancer of the colon or cancer of the rectum and in patients with single and multiple metastatic sites. The response rate was 18.5% in patients with a performance status of 0 and 8.2% in patients with a performance status of 1 or 2. Patients with a performance status of 3 or 4 have not been studied. Over half of the patients responding to irinotecan hydrochloride injection had not responded to prior 5-FU. Patients who had received previous irradiation to the pelvis responded to irinotecan hydrochloride injection at approximately the same rate as those who had not previously received irradiation.

Once-Every-3-Week Dosage Schedule

Single Arm Study: Study 6

^b Relative dose intensity for irinotecan hydrochloride injection based on planned dose intensity of 100, 83.3, and 66.7 mg/m ²/wk corresponding with 150, 125, and 100 mg/m ² starting doses, respectively.

^c Confirmed \geq 4 to 6 weeks after first evidence of objective response.

Data from an open-label, single-agent, single-arm, multicenter, clinical study involving a total of 132 patients support a once every-3-week dosage schedule of irinotecan in the treatment of patients with metastatic cancer of the colon or rectum that recurred or progressed following treatment with 5-FU. Patients received a starting dose of 350 mg/m 2 given by 30-minute intravenous infusion once every 3 weeks. Among the 132 previously treated patients in this trial, the intent-to-treat response rate was 12.1% (95% CI, 7.0% to 18.1%).

Randomized Studies: Studies 7 and 8

Two multicenter, randomized, clinical studies further support the use of irinotecan given by the once-every-3-week dosage schedule in patients with metastatic colorectal cancer whose disease has recurred or progressed following prior 5-FU therapy. In Study 7, second-line irinotecan therapy plus best supportive care was compared with best supportive care alone. In Study 8, second-line irinotecan therapy was compared with infusional 5-FU-based therapy. In both studies, irinotecan was administered intravenously at a starting dose of 350 mg/m² over 90 minutes once every 3 weeks. The starting dose was 300 mg/m 2 for patients who were 70 years and older or who had a performance status of 2. The highest total dose permitted was 700 mg. Dose reductions and/or administration delays were permitted in the event of severe hematologic and/or nonhematologic toxicities while on treatment. Best supportive care was provided to patients in both arms of Study 7 and included antibiotics, analgesics, corticosteroids, transfusions, psychotherapy, or any other symptomatic therapy as clinically indicated. In both studies, concomitant medications such as antiemetics, atropine, and loperamide were given to patients for prophylaxis and/or management of symptoms from treatment. If late diarrhea persisted for greater than 24 hours despite loperamide, a 7-day course of fluoroguinolone antibiotic prophylaxis was given. Patients in the control arm of the Study 8 received one of the following 5-FU regimens: (1) LV. 200 mg/m² IV over 2 hours; followed by 5-FU, 400 mg/m² IV bolus; followed by 5-FU, 600 mg/m² continuous IV infusion over 22 hours on days 1 and 2 every 2 weeks; (2) 5-FU, 250 to 300 mg/m ²/day protracted continuous IV infusion until toxicity; (3) 5-FU, 2.6 to 3 g/m² IV over 24 hours every week for 6 weeks with or without LV, 20 to 500 mg/m ²/day every week IV for 6 weeks with 2-week rest between cycles. Patients were to be followed every 3 to 6 weeks for 1 year.

A total of 535 patients were randomized in the two studies at 94 centers. The primary endpoint in both studies was survival. The studies demonstrated a significant overall survival advantage for irinotecan compared with best supportive care (p=0.0001) and infusional 5-FU-based therapy (p=0.035) as shown in Figures 3 and 4. In Study 7, median survival for patients treated with irinotecan was 9.2 months compared with 6.5 months for patients receiving best supportive care. In Study 8, median survival for patients treated with irinotecan was 10.8 months compared with 8.5 months for patients receiving infusional 5-FU-based therapy. Multiple regression analyses determined that patients' baseline characteristics also had a significant effect on survival. When adjusted for performance status and other baseline prognostic factors, survival among patients treated with irinotecan remained significantly longer than in the control populations (p=0.001 for Study 7 and p=0.017 for Study 8). Measurements of pain, performance status, and weight loss were collected prospectively in the two studies; however, the plan for the analysis of these data was defined retrospectively. When comparing irinotecan with best supportive care in Study 7, this analysis showed a statistically significant advantage for irinotecan, with longer time to development of pain

(6.9 months versus 2.0 months), time to performance status deterioration (5.7 months versus 3.3 months), and time to > 5% weight loss (6.4 months versus 4.2 months). Additionally, 33.3% (33/99) of patients with a baseline performance status of 1 or 2 showed an improvement in performance status when treated with irinotecan versus 11.3% (7/62) of patients receiving best supportive care (p=0.002). Because of the inclusion of patients with non-measurable disease, intent-to-treat response rates could not be assessed.

Figure 3: Survival Second-Line Irinotecan vs Best Supportive Care (BSC) Study 7

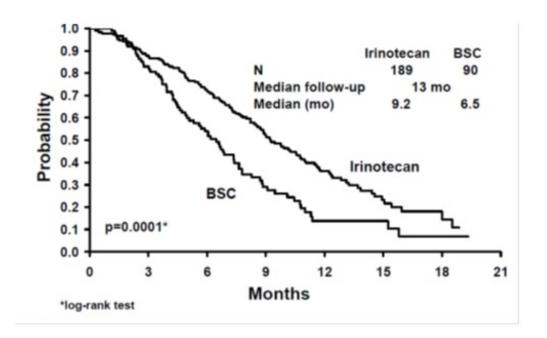


Figure 4: Survival Second-Line Irinotecan vs Infusion 5-FU Study 8

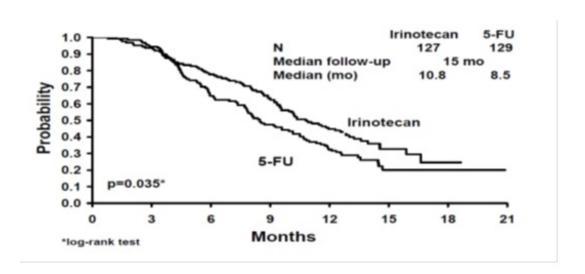


Table 12: Once-Every-3-Week Dosage Schedule: Study Results

	Study 7		Study 8		
	Irinotecan	BSC ^a	Irinotecan	5-FU	
Number of patients	189	90	127	129	
Demographics and	l treatment admin	istration			
Female/Male (%)	32/68	42/58	43/57	35/65	
Median age in years (range)	59 (22 to 75)	62 (34 to 75)	58 (30 to 75)	58 (25 to 75)	
Performance status					
(%) 0	47 39	31 46	58 35	54 43	
1 2	14	23	8	3	
Primary tumor (%)					
Colon	55	52	57	62	
Rectum	45	48	43	38	
Prior 5-FU therapy (%)					
For metastatic	70	63	58	68	
disease As adjuvant treatment	30	37	42	32	
Prior irradiation (%)	26	27	18	20	
Duration of study treatment (median, months)(Log-rank test)	4.1		4.2 (p=0.02)	2.8	
Relative dose					

intensity (median %)	94		95	81 to 99
Survival				
Survival (median, months) (Log-rank test)	9.2 (p=0.0001)	6.5	10.8 (p=0.035)	8.5

^a BSC = best supportive care

In the two randomized studies, the EORTC QLQ-C30 instrument was utilized. At the start of each cycle of therapy, patients completed a questionnaire consisting of 30 questions, such as "Did pain interfere with daily activities?" (1 = Not at All, to 4 = Very Much) and "Do you have any trouble taking a long walk?" (Yes or No). The answers from the 30 questions were converted into 15 subscales, that were scored from 0 to 100, and the global health status subscale that was derived from two questions about the patient's sense of general well being in the past week. The results as summarized in Table 13 are based on patients' worst post-baseline scores. In Study 7, a multivariate analysis and univariate analyses of the individual subscales were performed and corrected for multivariate testing. Patients receiving irinotecan reported significantly better results for the global health status, on two of five functional subscales, and on four of nine symptom subscales. As expected, patients receiving irinotecan noted significantly more diarrhea than those receiving best supportive care. In Study 8, the multivariate analysis on all 15 subscales did not indicate a statistically significant difference between irinotecan and infusional 5-FU.

Table 13: EORTC QLQ-C30: Mean Worst Post-Baseline Score a

QLQ-C30 Subscale		Study 7		Study 8		
	Irinotecan	BSC	p-value	Irinotecan	5-FU	p-value
Global health status	47	37	0.03	53	52	0.9
Functional scal	es					
Cognitive	77	68	0.07	79	83	0.9
Emotional	68	64	0.4	64	68	0.9
Social	58	47	0.06	65	67	0.9
Physical	60	40	0.0003	66	66	0.9
Role	53	35	0.02	54	57	0.9
Fatime.			ptom Scale		4.6	0.0
Fatigue	51	63	0.03	47	46	0.9
Appetite loss	37	57	0.0007	35	38	0.9
Pain assessment	41	56	0.009	38	34	0.9
Insomnia	39	47	0.3	39	33	0.9
Constipation	28	41	0.03	25	19	0.9
Dyspnea	31	40	0.2	25	24	0.9
Nausea/Vomiting	27	29	0.5	25	16	0.09

^b Relative dose intensity for irinotecan based on planned dose intensity of 116.7 and 100 mg/m 2 /wk corresponding with 350 and 300 mg/m 2 starting doses, respectively.

Financial impact	22	26	0.5	24	15	0.3
Diarrhea	32	19	0.01	32	22	0.2

^a For the five functional subscales and global health status subscale, higher scores imply better functioning, whereas, on the nine symptom subscales, higher scores imply more severe symptoms. The subscale scores of each patient were collected at each visit until the patient dropped out of the study.

15 REFERENCES

1. "OSHA Hazardous Drugs." OSHA. http://www.osha.gov/SLTC/hazardousdrugs/index.html

16 HOW SUPPLIED/STORAGE AND HANDLING

Irinotecan hydrochloride injection, USP is supplied as a sterile, pale yellow, clear, aqueous solution and is available in single-dose brown glass vials in the following package sizes:

PRESENTATION	NDC CODE
2 mL-fill vial containing 40 mg/2 mL (20 mg/mL) irinotecan	NDC 16714-027-
hydrochloride injection	01
5 mL- fill vial containing 100 mg/5 mL(20 mg/mL) irinotecan	NDC 16714-131-
hydrochloride injection	01

Store at 20° to25°C (68° to 77°F) [see USP Controlled Room Temperature]. Protect from light.

Keep the vial in the carton until the time of use.

Inspect the vial for damage and visible signs of leaks before removing from the carton. If damaged, incinerate the unopened package.

Irinotecan hydrochloride is a hazardous drug. Follow special handling and disposal procedures. $^{\!1}$

17 PATIENT COUNSELING INFORMATION

• Patients and caregivers should be informed of gastrointestinal complications, such as nausea, vomiting, abdominal cramping, and diarrhea. Patients should have loperamide readily available to begin treatment for late diarrhea (generally occurring more than 24 hours after administration of irinotecan hydrochloride injection). Begin loperamide at the first episode of poorly formed or loose stools or the earliest onset of bowel movements more frequent than normal. One dosage regimen for loperamide is 4 mg at the first onset of late diarrhea and then 2 mg every 2 hours until the patient is diarrhea-free for at least 12 hours. Loperamide is not recommended to be used for more than 48

consecutive hours at these doses, because of the risk of paralytic ileus. During the night, the patient may take 4 mg of loperamide every 4 hours. Patients should contact their physician if any of the following occur: diarrhea for the first time during treatment; black or bloody stools; symptoms of dehydration such as lightheadedness, dizziness, or faintness; inability to take fluids by mouth due to nausea or vomiting; or inability to get diarrhea under control within 24 hours.

- Patients should be warned about the potential for dizziness or visual disturbances which may occur within 24 hours following the administration of irinotecan hydrochloride injection.
- Explain the significance of routine blood cell counts. Instruct patients to monitor their temperature frequently and immediately report any occurrence of fever or infection.
- Embryo-Fetal Toxicity [see Warnings and Precautions (5.9), Use in Specific Populations (8.1, 8.3), Clinical Pharmacology (12.1) and Nonclinical Toxicology (13.1)]
- o Advise pregnant women and females of reproductive potential of the potential risk to a fetus and to inform their healthcare provider of a known or suspected pregnancy.
- o Advise females of reproductive potential to use effective contraception during treatment with irinotecan hydrochloride injection and for 6 months after the final dose.
- o Advise male patients with female partners of reproductive potential to use condoms during treatment and for 3 months after the final dose of irinotecan hydrochloride injection.
- Lactation
- o Advise women not to breastfeed during treatment with irinotecan hydrochloride injection and for at least 7 days after the final dose [see Use in Specific Populations (8.2)].
- Infertility
- o Advise females and males of reproductive potential that irinotecan hydrochloride injection may impair fertility [see Use in Specific Populations (8.3)].
- Patients should be alerted to the possibility of alopecia.
- Contains sorbitol.

Manufactured for:

Northstar Rx LLC, Memphis, TN 38141.

Manufactured by:

Gland Pharma Ltd, Visakhapatnam, Andhra Pradesh, 530049, India.

Revised 03/2022

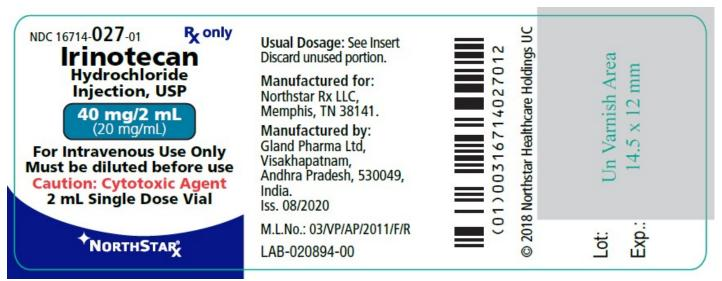
PSLEA-020438-02

PACKAGE LABEL.PRINCIPAL DISPLAY PANEL - 20 mg/mL - 2 mL VIAL LABEL

NDC 16714-027-01 Rx Only Irinotecan Hydrochloride Injection, USP 40 mg/2 mL

(20 mg/mL)
For Intravenous Use only
Must be diluted before use

Caution: Cytotoxic Agent 2 mL Single Dose Vial



PACKAGE LABEL.PRINCIPAL DISPLAY PANEL - 20 mg/mL - 2 mL CARTON LABEL

NDC 16714-027-01 Rx Only Irinotecan Hydrochloride Injection, USP 40 mg/2 mL

(20 mg/mL)

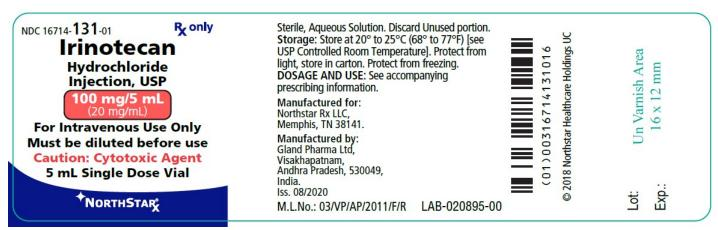
For Intravenous Use only Must be diluted before use

Caution: Cytotoxic Agent 2 mL Single Dose Vial Discard unused portion



PACKAGE LABEL.PRINCIPAL DISPLAY PANEL - 20 mg/mL - 5 mL VIAL LABEL NDC 16714-131-01 Rx Only Irinotecan Hydrochloride Injection, USP 100 mg/5 mL

(20 mg/mL)
For Intravenous Use only
Must be diluted before use
Caution: Cytotoxic Agent
5 mL Single Dose Vial



PACKAGE LABEL.PRINCIPAL DISPLAY PANEL - 20 mg/mL - 5 mL CARTON LABEL

NDC 16714-131-01 Rx Only Irinotecan Hydrochloride Injection, USP 100 mg/5 mL

(20 mg/mL)

For Intravenous Use only
Must be diluted before use
Caution: Cytotoxic Agent
5 mL Single Dose Vial
Discard unused portion



IRINOTECAN HYDROCHLORIDE

irinotecan hydrochloride injection

Product Information					
Product Type	HUMAN PRESCRIPTION DRUG	Item Code (Source)	NDC:16714-027		
Route of Administration	INTRAVENOUS				
Active Ingredient/Active	Moiety				

redient/Active Moiety		
Ingredient Name	Basis of Strength	Strength

IRINOTECAN HYDROCHLORIDE (UNII: 042LAQ1IIS) (IRINOTECAN -UNII:7673326042)

IRINOTECAN HYDROCHLORIDE 20 mg in 1 mL

Inactive Ingredients				
Ingredient Name	Strength			
LACTIC ACID (UNII: 33X04XA5AT)				
SODIUM HYDROXIDE (UNII: 55X04QC32I)				
HYDROCHLORIC ACID (UNII: QTT17582CB)				
SORBITOL (UNII: 506T60A25R)				

F	Packaging					
#	t Item Code	Package Description	Marketing Start Date	Marketing End Date		
1	NDC:16714- 027-01	1 in 1 CARTON	11/15/2020			
1		2 mL in 1 VIAL, SINGLE-DOSE; Type 0: Not a Combination Product				

Marketing Information				
Marketing Category	Application Number or Monograph Citation	Marketing Start Date	Marketing End Date	
ANDA	ANDA212993	11/15/2020		

IRINOTECAN HYDROCHLORIDE

irinotecan hydrochloride injection

Product Information				
Product Type	HUMAN PRESCRIPTION DRUG	Item Code (Source)	NDC:16714-131	
Route of Administration	INTRAVENOUS			

Active Ingredient/Active Moiety				
Ingredient Name	Basis of Strength	Strength		
IRINOTECAN HYDROCHLORIDE (UNII: 042LAQ1IIS) (IRINOTECAN - UNII: 7673326042)	IRINOTECAN HYDROCHLORIDE	20 mg in 1 mL		

Inactive Ingredients					
Ingredient Name	Strength				
LACTIC ACID (UNII: 33X04XA5AT)					
SODIUM HYDROXIDE (UNII: 55X04QC32I)					
HYDROCHLORIC ACID (UNII: QTT17582CB)					
SORBITOL (UNII: 506T60A25R)					

Packaging					
#	tem Code	Package Description	Marketing Start Date	Marketing End Date	
1	NDC:16714- 131-01	1 in 1 CARTON	11/15/2020		
1	_	5 mL in 1 VIAL, SINGLE-DOSE; Type 0: Not a Combination Product			

Marketing Information				
Marketing Category	Application Number or Monograph Citation	Marketing Start Date	Marketing End Date	
ANDA	ANDA212993	11/15/2020		

Labeler - Northstar Rx LLC (830546433)

Establishment				
Name	Address	ID/FEI	Business Operations	
Gland Pharma Limited		650540227	analysis(16714-027, 16714-131), manufacture(16714-027, 16714-131)	

Revised: 3/2022 Northstar Rx LLC