MILRINONE LACTATE IN DEXTROSE - milrinone lactate in dextrose injection, solution Hospira, Inc.

Milrinone Lactate in 5% Dextrose Injection

DESCRIPTION

Milrinone lactate is a member of a new class of bipyridine is inotropic/vasodilator agents with phosphodiesterase inhibitor activity, distinct from digitalis glycosides or catecholamines. Milrinone lactate is designated chemically as 1,6-dihydro-2-methyl-6-oxo-[3,4'-bipyridine]-5-carbonitrile lactate and has the following structure:

Milrinone is an off-white to tan crystalline compound with a molecular weight of 211.2 and a molecular formula of $C_{12}H_9N_3O$. It is freely soluble in dimethyl sulfoxide, very slightly soluble in methanol, practically insoluble in water and in chloroform. As the lactate salt, it is stable and colorless to pale yellow in solution. Milrinone is available as sterile aqueous solutions of the lactate salt of milrinone for infusion intravenously. The flexible containers provide two ready-to-use dilutions of milrinone in volumes of 100 mL and 200 mL of 5% Dextrose Injection. Each mL contains milrinone lactate equivalent to 200 mcg milrinone. The nominal concentration of lactic acid is 0.282 mg/mL. Each mL also contains 54.3 mg Dextrose Hydrous, USP. The pH is adjusted with lactic acid and/or sodium hydroxide pH 3.5 (3.2 - 4.0). The flexible container is manufactured from a specially designed multilayer plastic. Solutions in contact with the plastic container leach out certain chemical components from the plastic in very small amounts; however, biological testing was supportive of the safety of the plastic container materials. The flexible container has a foil overwrap. Water can permeate the plastic into the overwrap, but the amount is insufficient to significantly affect the premixed solution.

CLINICAL PHARMACOLOGY

Milrinone is a positive inotrope and vasodilator, with little chronotropic activity different in structure and mode of action from either the digitalis glycosides or catecholamines. Milrinone, at relevant inotropic and vasorelaxant concentrations, is a selective inhibitor of peak III cAMP phosphodiesterase isozyme in cardiac and vascular muscle. This inhibitory action is consistent with cAMP mediated increases in intracellular ionized calcium and contractile force in cardiac muscle, as well as with cAMP dependent contractile protein phosphorylation and relaxation in vascular muscle. Additional experimental evidence also indicates that milrinone is not a beta-adrenergic agonist nor does it inhibit sodium-potassium adenosine triphosphatase activity as do the digitalis glycosides.

Clinical studies in patients with congestive heart failure have shown that milrinone produces dose-related and plasma drug concentration-related increases in the maximum rate of increase of left ventricular pressure. Studies in normal subjects have shown that milrinone produces increases in the slope of the left ventricular pressure-dimension relationship, indicating a direct inotropic effect of the drug. Milrinone also produces dose-related and plasma concentration-related increases in forearm blood flow in patients with congestive heart failure, indicating a direct arterial vasodilator activity of the drug.

Both the inotropic and vasodilatory effects have been observed over the therapeutic range of plasma milrinone concentrations of 100 ng/mL to 300 ng/mL.

In addition to increasing myocardial contractility, milrinone improves diastolic function as evidenced by improvements in left ventricular diastolic relaxation.

The acute administration of intravenous milrinone has also been evaluated in clinical trials in excess of 1600 patients, with chronic heart failure, heart failure associated with cardiac surgery, and heart failure associated with myocardial infarction. The total

number of deaths, either on therapy or shortly thereafter (24 hours) was 15, less than 0.9%, few of which were thought to be drug-related.

PHARMACOKINETICS

Following intravenous injections of 12.5 mcg/kg to 125 mcg/kg to congestive heart failure patients, milrinone had a volume of distribution of 0.38 liters/kg, a mean terminal elimination half-life of 2.3 hours, and a clearance of 0.13 liters/kg/hr. Following intravenous infusions of 0.20 mcg/kg/min to 0.70 mcg/kg/min to congestive heart failure patients, the drug had a volume of distribution of about 0.45 liters/kg, a mean terminal elimination half-life of 2.4 hours, and a clearance of 0.14 liters/kg/hr. These pharmacokinetic parameters were not dose-dependent, and the area under the plasma concentration versus time curve following injections was significantly dose-dependent.

Milrinone has been shown (by equilibrium dialysis) to be approximately 70 % bound to human plasma protein.

The primary route of excretion of milrinone in man is via the urine. The major urinary excretions of orally administered milrinone in man are milrinone (83%) and its O-glucuronide metabolite (12%). Elimination in normal subjects via the urine is rapid, with approximately 60% recovered within the first two hours following do sing and approximately 90% recovered within the first eight hours following dosing. The mean renal clearance of milrinone is approximately 0.3 liters/min, indicative of active secretion.

PHARMACODYNAMICS

In patients with heart failure due to depressed myocardial function, milrinone produced a prompt dose and plasma concentration related increase in cardiac output and decreases in pulmonary capillary wedge pressure and vascular resistance, which were accompanied by mild-to-moderate increases in heart rate. Additionally, there is no increased effect on myocardial oxygen consumption. In uncontrolled studies, hemodynamic improvement during intravenous therapy with milrinone was accompanied by clinical symptomatic improvement, but the ability of milrinone to relieve symptoms has not been evaluated in controlled clinical trials. The great majority of patients experience improvements in hemodynamic function within 5 to 15 minutes of initiation of therapy.

In studies in congestive heart failure patients, milrinone when administered as a loading injection followed by a maintenance infusion produced significant mean initial increases in cardiac index of 25 percent, 38 percent, and 42 percent at dose regimens of 37.5 mcg/kg/0.375 mcg/kg/min, 50 mcg/kg/0.50 mcg/kg/min, and 75 mcg/kg/0.75 mcg/kg/min, respectively. Over the same range of loading injections and maintenance infusions, pulmonary capillary wedge pressure significantly decreased by 20 percent, 23 percent, and 36 percent, respectively, while systemic vascular resistance significantly decreased by 17 percent, 21 percent, and 37 percent. Mean arterial pressure fell by up to 5 percent at the two lower dose regimens, but by 17 percent at the highest dose. Patients evaluated for 48 hours maintained improvements in hemodynamic function, with no evidence of diminished response (tachyphylaxis). A smaller number of patients have received infusions of milrinone for periods up to 72 hours without evidence of tachyphylaxis.

The duration of therapy should depend upon patient responsiveness.

Milrinone has a favorable inotropic effect in fully digitalized patients without causing signs of glycoside toxicity. Theoretically, in cases of atrial flutter/fibrillation, it is possible that milrinone may increase ventricular response rate because of its slight enhancement of AV node conduction. In these cases, digitalis should be considered prior to the institution of therapy with milrinone.

Improvement in left ventricular function in patients with ischemic heart disease has been observed. The improvement has occurred without inducing symptoms or electrocardiographic signs of myocardial ischemia.

The steady-state plasma milrinone concentrations after approximately 6 to 12 hours of unchanging maintenance infusion of 0.50 mcg/kg/min are approximately 200 ng/mL. Near maximum favorable effects of milrinone on cardiac output and pulmonary capillary wedge pressure are seen at plasma milrinone concentrations in the 150 ng/mL to 250 ng/mL range.

INDICATIONS & USAGE

Milrinone is indicated for the short-term intravenous treatment of patients with acute decompensated heart failure. Patients receiving milrinone should be observed closely

with appropriate electrocardiographic equipment. The facility for immediate treatment of potential cardiac events, which may include life-threatening ventricular arrythmias, must be available. The majority of experience with intravenous milrinone has been in patients receiving digoxin and diuretics. There is no experience in controlled trials with infusions of milrinone for periods exceeding 48 hours.

CONTRAINDICATIONS

Milrinone is contraindicated in patients who are hypersensitive to it.

Solutions containing dextrose may be contraindicated in patients with known allergy to corn or corn products.

WARNINGS

Whether given orally or by continuous or intermittent intravenous infusion, milrinone has not been shown to be safe or effective in the longer (greater than 48 hours) treatment of patients with heart failure. In a multicenter trial of 1088 patients with Class III and IV heart failure, long-term oral treatment with milrinone was associated with no improvement in symptoms and an increased risk of hospitalization and death. In this study, patients with Class IV symptoms appeared to be at particular risk of life-threatening cardiovascular reactions. There is no evidence that milrinone given by long-term continuous or intermittent infusion does not carry a similar risk.

The use of milrinone both intravenously and orally has been associated with increased frequency of ventricular arrhythmias, including nonsustained ventricular tachycardia. Long-term oral use has been associated with an increased risk of sudden death. Hence, patients receiving milrinone should be observed closely with the use of continuous electrocardiographic monitoring to allow the prompt detection and management of ventricular arrhythmias.

PRECAUTIONS

General

Milrinone should not be used in patients with severe obstructive aortic or pulmonic valvular disease in lieu of surgical relief of the obstruction. Like other inotropic agents, it may aggravate outflow tract obstruction in hypertrophic subaortic stenosis.

Supraventricular and ventricular arrhythmias have been observed in the high-risk population treated. In some patients, injections of milrinone and oral milrinone have been shown to increase ventricular ectopy, including nonsustained ventricular tachycardia. The potential for arrhythmia, present in congestive heart failure itself, may be increased by many drugs or combinations of drugs. Patients receiving milrinone should be closely monitored during infusion.

Milrinone produces a slight shortening of AV node conduction time, indicating a potential for an increased ventricular response rate in patients with atrial flutter/fibrillation which is not controlled with digitalis therapy.

During therapy with milrinone, blood pressure and heart rate should be monitored and the rate of infusion slowed or stopped in patients showing excessive decreases in blood pressure. If prior vigorous diuretic therapy is suspected to have caused significant decreases in cardiac filling pressure, milrinone should be cautiously administered with monitoring of blood pressure, heart rate, and clinical symptom atology.

There is no experience in controlled trials with infusions of milrinone for periods exceeding 48 hours. Cases of infusion site reactions have been reported with intravenous milrinone therapy (see ADVERSE REACTIONS). Consequently, careful monitoring of the infusion site should be maintained to avoid possible extravasation.

Use in Acute Myocardial Infarction

No clinical studies have been conducted in patients in the acute phase of post myocardial infarction. Until further clinical experience with this class of drugs is gained, milrinone is not recommended in these patients.

Laboratory Tests

Fluid and electrolytes: Fluid and electrolyte changes and renal function should be carefully monitored during therapy with milrinone. Improvement in cardiac output with resultant diuresis may necessitate a reduction in the dose of diuretic. Potassium loss due to excessive diuresis may predispose digitalized patients to arrhythmias. Therefore,

hypokalemia should be corrected by potassium supplementation in advance of or during use of milrinone.

Drug Interactions

No untoward clinical manifestations have been observed in limited experience with patients in whom Milrinone was used concurrently with the following drugs: digitalis glycosides; lidocaine, quinidine; hydralazine, prazosin; isosorbide dinitrate, nitroglycerin; chlorthalidone, furosemide, hydrochlorothiazide, spironolactone; captopril; heparin, warfarin, diazepam, insulin; and potassium supplements.

Chemical Interactions

There is an immediate chemical interaction which is evidenced by the formation of a precipitate when furosemide is injected into an intravenous line of an infusion of milrinone. Therefore, furosemide should not be administered in intravenous lines containing milrinone.

Carcinogenesis, Mutagenesis, Impairment of Fertility

Twenty-four months of oral administration of milrinone to mice at doses up to 40 mg/kg/day (about 50 times the human oral therapeutic dose in a 50 kg patient) was unassociated with evidence of carcinogenic potential. Neither was there evidence of carcinogenic potential when milrinone was orally administered to rats at doses up to 5 mg/kg/day (about 6 times the human oral therapeutic dose) for twenty-four months or at 25 mg/kg/day (about 30 times the human oral therapeutic dose) for up to 18 months in males and 20 months in females. Whereas the Chinese Hamster Ovary Chromosome Aberration Assay was positive in the presence of a metabolic activation system, results from the Ames Test, the Mouse Lymphoma Assay, the Micronucleus Test, and the in vivo Rat Bone Marrow Metaphase Analysis indicated an absence of mutagenic potential. In reproductive performance studies in rats, milrinone had no effect on male or female fertility at oral doses up to 32 mg/kg/day.

Animal Toxicity

Oral and intravenous administration of toxic dosages of milrinone to rats and dogs resulted in myocardial degeneration/fibrosis and endocardial hemorrhage, principally affecting the left ventricular papillary muscles. Coronary vascular lesions characterized by periarterial edema and inflammation have been observed in dogs only. The myocardial/endocardial changes are similar to those produced by beta-adrenergic receptor agonists such as isoproterenol, while the vascular changes are similar to those produced by minoxidil and hydralazine. Doses within the recommended clinical dose range (up to 1.13 mg/kg/day) for congestive heart failure patients have not produced significant adverse effects in animals.

Pregnancy

Oral administration of milrinone to pregnant rats and rabbits during organogenesis produced no evidence of teratogenicity at dose levels up to 40 mg/kg/day and 12 mg/kg/day, respectively. Milrinone did not appear to be teratogenic when administered intravenously to pregnant rats at doses up to 3 mg/kg/day (about 2.5 times the maximum recommended clinical intravenous dose) or pregnant rabbits at doses up to 12 mg/kg/day, although an increased resorption rate was apparent at both 8 mg/kg/day and 12 mg/kg/day (intravenous) in the latter species. There are no adequate and well-controlled studies in pregnant women. Milrinone should be used during pregnancy only if the potential benefit justifies the potential risk to the fetus.

Nursing Mothers

Caution should be exercised when milrinone is administered to nursing women, since it is not known whether it is excreted in human milk.

Pediatric Use

Safety and effectiveness in pediatric patients have not been established.

Use in Elderly Patients

There are no special dosage recommendations for the elderly patient. Ninety percent of all patients administered milrinone in clinical studies were within the age range of 45 to 70 years, with a mean age of 61 years. Patients in all age groups demonstrated clinically and statistically significant responses. No age-related effects on the incidence of adverse reactions have been observed. Controlled pharmacokinetic studies have not disclosed any age -related effects on the distribution and elimination of milrinone.

ADVERSE REACTIONS

Cardiovascular Effects

In patients receiving milrinone in Phase II and III clinical trials, ventricular arrhythmias were reported in 12.1%: Ventricular ectopic activity, 8.5%; nonsustained ventricular tachycardia, 2.8%; sustained ventricular tachycardia, 1% and ventricular fibrillation, 0.2% (2 patients experienced more than one type of arrhythmia). Holter recordings demonstrated that in some patients injection of milrinone increased ventricular ectopy, including nonsustained ventricular tachycardia. Life-threatening arrhythmias were infrequent and when present have been associated with certain underlying factors such as preexisting arrhythmias, metabolic abnormalities (e.g.hypokalemia), abnormal digoxin levels and catheter insertion. Milrinone was not shown to be arrhythmogenic in an electro physiology study. Supraventricular arrhythmias were reported in 3.8% of the patients receiving milrinone. The incidence of both supraventricular and ventricular arrhythmias has not been related to the dose or plasma milrinone concentration.

Other cardiovascular adverse reactions include hypotension, 2.9% and angina/chest pain, 1.2%. In the post-marketing experience, there have been rare cases of "torsades de pointes" reported.

CNS Effects

Headaches, usually mild to moderate in severity, have been reported in 2.9% of patients receiving milrinone.

Other Effects

Other adverse reactions reported, but not definitely related to the administration of milrinone include hypokalemia, 0.6%; tremor, 0.4%; and thrombocytopenia, 0.4%.

Post-Marketing Adverse Event Reports

In addition to adverse events reported from clinical trials, the following events have been reported from worldwide post-marketing experience with Milrinone:

Isolated spontaneous reports of bronchospasm and anaphylactic shock.

Liver function test abnormalities and skin reactions such as rash.

Administration site conditions: Infusion site reaction.

OVERDOSAGE

Doses of milrinone may produce hypotension because of its vasodilator effect. If this occurs, administration of milrinone should be reduced or temporarily discontinued until the patient's condition stabilizes. No specific antidote is known, but general measures for circulatory support should be taken.

DOSAGE & ADMINISTRATION

Milrinone should be administered with a loading dose followed by a continuous infusion (maintenance dose) according to the following guidelines:

Loading Dose

50 mcg/kg: Administer slowly over 10 minutes

Note: Milrinone (200 mcg/mL) in Plastic Container is for intravenous infusion only. Dosage recommendations using a 1 mg /mL concentration of milrinone are included for informational purposes only.

The table below shows the loading dose in milliliters (mL) of milrinone (1 mg /mL) by patient body weight (kg).

Loading Dose (mL) Using 1 mg/mL Concentration

Patient Body Weight (kg)										
kg	30	40	50	60	70	80	90	100	110	120
mL	1.5	2	2.5	3	3.5	4	4.5	5	5.5	6

The loading dose may be given undiluted, but diluting to a rounded total volume of 10 or 20 mL (see appropriate package insert for diluents) may simplify the visualization of the injection rate.

Maintenance Dose

	Infusion Rate	Total Daily Dose(24	
		Hours)	
Minimum	0.375 mcg/kg/min	0.59 mg/kg	Administer as
Standard	0.50 mcg/kg/min	0.77 mg/kg	acontinuous
Maximum	0.75 mcg/kg/min	1.13 mg/kg	intravenousinfusion

The infusion rate should be adjusted according to hemodynamic and clinical response. Patients should be closely monitored. In controlled clinical studies, most patients showed an improvement in hemodynamic status as evidenced by increases in cardiac output and reductions in pulmonary capillary wedge pressure.

Note: See "Dosage Adjustment in Renally Impaired Patients." Dosage may be titrated to the maximum hemodynamic effect and should not exceed 1.13 mg/kg/day. Duration of therapy should depend upon patient responsiveness.

The maintenance dose in mL/hr by patient body weight (kg) may be determined by reference to the following table.

Milrinone Infusion Rate (mL/hr) Using 200 mcg/mL Concentration

Maintenance	Patient	atient Body Weight (kg)								
Dose(mcg/kg/min)	30	40	50	60	70	80	90	100	110	120
0.375	3.4	4.5	5.6	6.8	7.9	9	10.1	11.3	12.4	13.5
0.400	3.6	4.8	6	7.2	8.4	9.6	10.8	12	13.2	14.4
0.500	4.5	6	7.5	9	10.5	12	13.5	15	16.5	18
0.600	5.4	7.2	9	10.8	12.6	14.4	16.2	18	19.8	21.6
0.700	6.3	8.4	10.5	12.6	14.7	16.8	18.9	21	23.1	25.2
0.750	6.8	9	11.3	13.5	15.8	18	20.3	22.5	24.8	27

Dosage Adjustment in Renally Impaired Patients

Data obtained from patients with severe renal impairment (creatinine clearance = 0 to 30 mL/min) but without congestive heart failure have demonstrated that the presence of renal impairment significantly increases the terminal elimination half-life of milrinone. Reductions in infusion rate may be necessary in patients with renal impairment. For patients with clinical evidence of renal impairment, the recommended infusion rate can be obtained from the following table:

Creatinine Clearance	Infusion Rate	
(mL/min/1.73 m ²)	(mcg/kg/min)	
5	0.20	
10	0.23	
20	0.28	
30	0.33	
40	0.38	
50	0.43	

Parenteral drug products should be inspected visually for particulate matter and discoloration prior to administration, whenever solution and container permit. Milrinone Lactate in 5% Dextrose Injection is a clear, colorless to pale yellow solution.

DIRECTIONS FOR USE

When administering Milrinone Lactate in 5% Dextrose Injection by continuous infusion, it is advisable to use a calibrated electronic infusion device.

To open

Tear overwrap down side at slit and remove solution container. Some opacity of the plastic due to moisture absorption during the sterilization process may be observed. This is normal and does not affect the solution quality or safety. The opacity will diminish gradually. After removing overwrap, check for minute leaks by squeezing inner bag firmly. If leaks are found, discard solution as sterility may be impaired.

Preparation for Administration

Visually inspect the container. If the administration port protector is damaged, detached, or not present, discard container as solution path sterility may be impaired.

(Use aseptic technique)

- 1. Suspend container from eyelet support.
- 2. Remove top portion of twist off port at bottom of container.
- 3. Attach administration set. Refer to complete directions accompanying set.

Caution: Do not administer simultaneously with blood. Do not use plastic containers in series connections. Such use could result in air embolism due to residual air being drawn from the primary container before administration of the fluid from the secondary container is complete.

HOW SUPPLIED

Milrinone Lactate in 5% Dextrose Injection, 0.2 mg/mL for intravenous infusion, is supplied in 100 mL and 200 mL single port infusion bag as follows:

NDC No.	Milrinone Lactate in 5% Dextrose Injection (200 mcg (0.2 mg) per mL)	Package Factor
0409-2045-10		10 bags per carton
0409-1983-10	40 mg per 200 mL Single-Dose flexible container bag	10 bags per carton

Storage Conditions

Exposure of pharmaceutical products to heat should be minimized. Avoid excessive heat. Protect from freezing. It is recommended that the product be stored at 20° C to 25° C (68° F to 77° F). [See USP Controlled Room Temperature]; however, brief exposure up to 40° C (104° F) does not adversely affect the product.

Discard unused portion.

Sterile, Nonpyrogenic, Preservative-free, DEHP-free, PVC-free. The container and container closure are not made with natural rubber latex.

Manufactured by Gland Pharma Limited D.P. Pally, Hyderabad - 500043, India



Distributed by Hospira, Inc., Lake Forest, IL 60045 USA

PSLEA-020492-00 Revised: 04/2021

100 mL Bag Label NDC 0409-2045-01

MILRINONE LACTATE 100 ml BAG

100 mL - Single Dose

NDC 0409-2045-01 Rx only

Milrinone Lactate in 5% Dextrose Injection 20 mg/100 mL

(200 mcg (0.2 mg) per mL*)

For Intravenous Use

*Each mL contains milrinone lactate equivalent to 0.2 mg milrinone, 0.282 mg lactic acid, 54.3 mg dextrose hydrous USP in Water for Injection USP. The pH is adjusted with lactic acid and/or sodium hydroxide pH 3.5 (3.2 - 4.0).

STERILE, NONPYROGENIC. NO PRESERVATIVE IS ADDED.

Usual Dosage: Intravenously as directed by a physician. See package insert.

Cautions: Check for minute leaks by squeezing bag firmly. If leaks are found, discard bag as sterility may be impaired. Must not be used in series connections. Do not administer simultaneously with blood. Use only if solution is clear colorless to pale yellow.

Recommended Storage: Store at 20°C to 25°C (68°F to 77°F) [see USP Controlled Room Temperature]. However brief exposure up to 40°C (104°F) does not adversely affect the product. Protect from freezing. Avoid excessive heat.

Manufactured by Gland Pharma Limited D.P.Pally,

Distributed by Hospira, Inc., Lake Forest, IL 60045 USA

PPFLE-031012-01



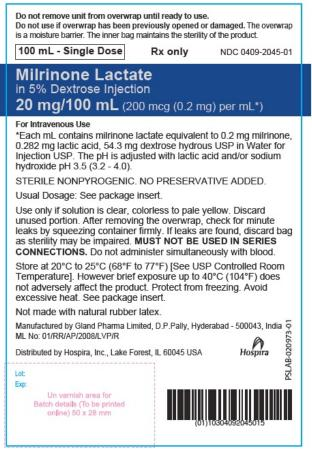
Hospira

Hyderabad - 500043, India

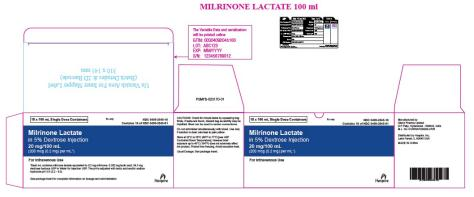
ML No: 01/RR/AP/2008/LVP/R

100 mL Pouch Label NDC 0409-2045-01

MILRINONE LACTATE 100 ml Over Wrap label Front



100 mL Carton Label NDC 0409-2045-10



Milninone Lactate in 5% Dextrose Injection 40 mg/200 mL

200 mL Bag Label NDC 0409-1983-01 200 mL - Single Dose

NDC 0409-1983-01 **Rx only**

Milrinone Lactate

in 5% Dextrose Injection

40 mg/200 mL

(200 mcg (0.2 mg) per mL*)

For Intravenous Use

*Each mL contains milrinone lactate equivalent to 0.2 mg milrinone, 0.282 mg lactic acid, 54.3 mg dextrose hydrous USP in Water for Injection USP. The pH is adjusted with lactic acid and/or sodium hydroxide pH 3.5 (3.2 - 4.0).

STERILE, NONPYROGENIC. NO PRESERVATIVE IS ADDED.

Usual Dosage: Intravenously as directed by a physician. See package insert.

Cautions: Check for minute leaks by squeezing bag firmly. If leaks are found, discard bag as sterility may be impaired. **Must not be used in series connections.** Do not administer simultaneously with blood. Use only if solution is clear colorless to pale yellow.

Recommended Storage: Store at 20°C to 25°C (68°F to 77°F) [see USP Controlled Room Temperature]. However brief exposure up to 40°C (104°F) does not adversely affect the product. Protect from freezing. Avoid excessive heat.

Manufactured by Gland Pharma Limited D.P.Pally, Hyderabad – 500043, India ML No: 01/RR/AP/2008/LVP/R



Distributed by Hospira, Inc., Lake Forest, IL 60045 USA

PPFLE-031011-01


200 mL Pouch Label NDC 0409-1983-01

Milrinone 200 mL Pouch Label

Do not remove unit from overwrap until ready to use. Do not use if overwrap has been previously opened or damaged. The overwrap is a moisture barrier. The inner bag maintains the sterility of the product. 200 mL - Single Dose Rx only NDC 0409-1983-01 Milrinone Lactate in 5% Dextrose Injection 40 mg/200 mL (200 mcg (0.2 mg) per mL*) For Intravenous Use *Each mL contains milrinone lactate equivalent to 0.2 mg milrinone, 0.282 mg lactic acid, 54.3 mg dextrose hydrous USP in Water for Injection USP. The pH is adjusted with lactic acid and/or sodium hydroxide pH 3.5 (3.2 - 4.0). STERILE NONPYROGENIC. NO PRESERVATIVE ADDED. Usual Dosage: See package insert. Use only if solution is clear, colorless to pale yellow. Discard unused portion. After removing the overwrap, check for minute leaks by squeezing container firmly. If leaks are found, discard bag as sterility may be impaired. MUST NOT BE USED IN SERIES CONNECTIONS. Do not administer simultaneously with blood. Store at 20°C to 25°C (68°F to 77°F) [See USP Controlled Room Temperature]. However brief exposure up to 40°C (104°F) does not adversely affect the product. Protect from freezing. Avoid excessive heat. See package insert. Not made with natural rubber latex Manufactured by Gland Pharma Limited, D.P.Pally, Hyderabad - 500043, India ML No: 01/RR/AP/2008/LVP/R PSLAB-020972-01 Hospira Distributed by Hospira, Inc., Lake Forest, IL 60045 USA Ехр: Un varnish area for

200 mL Carton Label NDC 0409-1983-10

Batch details (To be printed online) 50 x 28 mm



MILRINONE LACTATE IN DEXTROSE milrinone lactate in dextrose injection, solution **Product Information Product Type** HUMAN PRESCRIPTION DRUG Item Code (Source) NDC:0409-2045 INTRAVENOUS **Route of Administration Active Ingredient/Active Moiety Ingredient Name** Basis of Strength Strength MILRINONE LACTATE (UNII: 9K8XR81MO8) (MILRINONE - UNII: JU9YAX04C7) MILRINONE 0.2 mg in 1 mL **Inactive Ingredients** Strenath **Ingredient Name** LACTIC ACID, UNSPECIFIED FORM (UNII: 33X04XA5AT) 0.282 mg in 1 mL DEXTROSE MONOHYDRATE (UNII: LX22YL083G) 54.3 mg in 1 mL

WATER (UNII: 059QF0KO0R)

SODIUM HYDROXIDE (UNII: 55X04QC32I)

	_	-	
- -			
Pac	ка	ОΠ	na
		Э:	3

#	Item Code	Package Description	Marketing Start Date	Marketing End Date
1	NDC:0409-2045- 10	10 in 1 CARTON	04/04/2022	
1	NDC:0409-2045- 01	1 in 1 POUCH		
1		100 mL in 1 BAG; Type 0: Not a Combination Product		

Marketing Information

Marketing	Application Number or Monograph	Marketing Start	Marketing End
Category	Citation	Date	Date
ANDA	ANDA213585	04/04/2022	

MILRINONE LACTATE IN DEXTROSE

milrinone lactate in dextrose injection, solution

Product Information

Product Type	HUMAN PRESCRIPTION DRUG	Item Code (Source)	NDC:0409-1983
Route of Administration	INTRAVENOUS		

Active Ingredient/Active Moiety

Ingredient Name	Basis of Strength	Strength	
MILRINONE LACTATE (UNII: 9K8XR81M08) (MILRINONE - UNII: JU9YAX04C7)	MILRINONE	0.2 mg in 1 mL	

Inactive Ingredients

Ingredient Name	Strength
LACTIC ACID, UNSPECIFIED FORM (UNII: 33X04XA5AT)	0.282 mg in 1 mL
DEXTROSE MONOHYDRATE (UNII: LX22YL083G)	54.3 mg in 1 mL
WATER (UNII: 059QF0KO0R)	
SODIUM HYDROXIDE (UNII: 55X04OC32I)	

Packaging

#	Item Code	Package Description	Marketing Start Date	Marketing End Date
1	NDC:0409-1983- 10	10 in 1 CARTON	10/04/2021	
1	NDC:0409-1983- 01	1 in 1 POUCH		
1		200 mL in 1 BAG; Type 0: Not a Combination Product		

Marketing Information

i iui keung miermanen							
Marketing Category	Application Number or Monograph Citation	Marketing Start Date	Marketing End Date				
ANDA	ANDA213585	10/04/2021					

Labeler - Hospira, Inc. (141588017)

Establishment

Name	Address	ID/FEI	Business Operations	
Gland Pharma Limited		918601238	ANALYSIS(0409-1983, 0409-2045), MANUFACTURE(0409-1983, 0409-2045), PACK(0409-1983, 0409-2045)	

Establishment

Litabilishinent								
Name	Address	ID/FEI	Business Operations					
Wuhan Biocause Pharmaceutical Development Co.,		544983661	API MANUFACTURE(0409-1983, 0409- 2045)					

Revised: 3/2022 Hospira, Inc.