Cyclosporine Capsules, USP (MODIFIED) (Soft Gelatin Capsules)

Rx only Prescribing Information

WARNING

Only physicians experienced in management of systemic immunosuppressive therapy for the indicated disease should prescribe cyclosporine capsules (modified). At doses used in solid organ transplantation, only physicians experienced in immunosuppressive therapy and management of organ transplant recipients should prescribe cyclosporine capsules (modified). Patients receiving the drug should be managed in facilities equipped and staffed with adequate laboratory and supportive medical resources. The physician responsible for maintenance therapy should have complete information requisite for the follow-up of the patient.

Cyclosporine capsules (modified), a systemic immunosuppressant, may increase the susceptibility to infection and the development of neoplasia. In kidney, liver, and heart transplant patients cyclosporine capsules (modified) may be administered with other immunosuppressive agents. Increased susceptibility to infection and the possible development of lymphoma and other neoplasms may result from the increase in the degree of immunosuppression in transplant patients.

Cyclosporine capsules (modified) have increased bioavailability in comparison to Sandimmune[®] Soft Gelatin Capsules (cyclosporine capsules, USP) [NON-MODIFIED]. Cyclosporine capsules (modified) and Sandimmune[®] are not bioequivalent and cannot be used interchangeably without physician supervision. For a given trough concentration, cyclosporine exposure will be greater with cyclosporine capsules (modified) than with Sandimmune[®]. If a patient who is receiving exceptionally high doses of Sandimmune[®] is converted to cyclosporine capsules (modified), particular caution should be exercised. Cyclosporine blood concentrations should be monitored in transplant and rheumatoid arthritis patients taking cyclosporine capsules (modified) to avoid toxicity due to high concentrations. Dose adjustments should be made in transplant patients to minimize possible organ rejection due to low concentrations obtained using current assays must be done with detailed knowledge of the assay methods employed *(see* DOSAGE AND ADMINISTRATION).

For Psoriasis Patients (see also BOXED WARNING above)

Psoriasis patients previously treated with PUVA and to a lesser extent, methotrexate or other immunosuppressive agents, UVB, coal tar, or radiation therapy, are at an increased risk of developing skin malignancies when taking cyclosporine capsules (modified). Cyclosporine, the active ingredient in cyclosporine capsules (modified), in recommended dosages, can cause systemic hypertension and nephrotoxicity. The risk increases with increasing dose and duration of cyclosporine therapy. Renal dysfunction, including structural kidney damage, is a potential consequence of cyclosporine, and therefore, renal function must be monitored during therapy.

DESCRIPTION

Cyclosporine capsule, USP (modified) is an oral formulation of cyclosporine that immediately forms a microemulsion in an aqueous environment.

Cyclosporine, USP, the active principle in cyclosporine capsules, USP (modified), is a cyclic polypeptide immunosuppressant agent consisting of 11 amino acids. It is produced as a metabolite by the fungus species Beauveria nivea.

Chemically, cyclosporine, USP is designated as $[R-[R^*,R^*-(E)]]$ -cyclic-(*L*-alanyl-*D*-alanyl-*N*-methyl-*L*-leucyl-*N*-methyl-*L*-valyl-3-hydroxy-*N*,4-dimethyl-*L*-2-amino-6-octenoyl-*L*- α -aminobutyryl-*N*-methylglycyl-*N*-methyl-*L*-leucyl-*L*-valyl-*N*-methyl-*L*-leucyl).

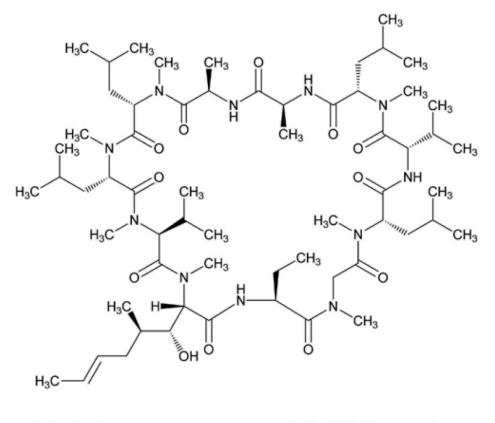
Cyclosporine capsules, USP (modified) (Soft Gelatin Capsules) are available in 25 mg, 50 mg and 100 mg strengths.

Each 25 mg capsule contains:

cyclosporine, USP	25 mg
benzyl alcohol	7.79% v/v (8.13% wt/vol.)
Each 50 mg capsule contains:	
cyclosporine, USP	50 mg
benzyl alcohol	7.79% v/v (8.13% wt/vol.)
Each 100 mg capsule contains: cyclosporine, USP	100 mg
benzyl alcohol	

Inactive Ingredients: Polyethylene glycol 400, polyoxyl 35 castor oil, and propylene glycol monolaurate. The capsule shell contains the following inactive ingredients: gelatin, glycerine, iron oxide black (25 mg and 100 mg capsules only) and titanium dioxide. The capsule imprinting ink contains hypromellose, iron oxide black, and propylene glycol.

The chemical structure of cyclosporine is:



C 62H 111N 11O 12

M.W. 1202.61 g per mol

CLINICAL PHARMACOLOGY

Cyclosporine is a potent immunosuppressive agent that in animals prolongs survival of allogeneic transplants involving skin, kidney, liver, heart, pancreas, bone marrow, small intestine, and lung. Cyclosporine has been demonstrated to suppress some humoral immunity and to a greater extent, cell-mediated immune reactions such as allograft rejection, delayed hypersensitivity, experimental allergic encephalomyelitis, Freund's adjuvant arthritis, and graft versus host disease in many animal species for a variety of organs.

The effectiveness of cyclosporine results from specific and reversible inhibition of immunocompetent lymphocytes in the G_0 - and G_1 -phase of the cell cycle. T-lymphocytes are preferentially inhibited. The T- helper cell is the main target, although the T-suppressor cell may also be suppressed. Cyclosporine also inhibits lymphokine production and release, including interleukin-2.

No effects on phagocytic function (changes in enzyme secretions, chemotactic migration of granulocytes, macrophage migration, carbon clearance in vivo) have been detected in animals. Cyclosporine does not cause bone marrow suppression in animal models or man.

Pharmacokinetics

The immunosuppressive activity of cyclosporine is primarily due to parent drug. Following oral administration, absorption of cyclosporine is incomplete. The extent of absorption of cyclosporine is dependent on the individual patient, the patient population, and the formulation. Elimination of cyclosporine is primarily biliary with only 6% of the dose (parent drug and metabolites) excreted in urine. The disposition of cyclosporine from blood is generally biphasic, with a terminal half-life of approximately 8.4 hours (range 5 to 18 hours). Following intravenous administration, the blood clearance of cyclosporine (assay: HPLC) is approximately 5 to 7 mL/min/kg in adult recipients of renal or liver allografts. Blood cyclosporine clearance appears to be slightly slower in cardiac transplant patients.

Cyclosporine capsules [MODIFIED] and cyclosporine oral solution [MODIFIED] are bioequivalent.

The relationship between administered dose and exposure (area under the concentration versus time curve, AUC) is linear within the therapeutic dose range. The intersubject variability (total, %CV) of cyclosporine exposure (AUC) when cyclosporine capsule (modified) or Sandimmune[®] is administered ranges from approximately 20% to 50% in renal transplant patients. This intersubject variability contributes to the need for individualization of the dosing regimen for optimal therapy (see DOSAGE AND ADMINISTRATION). Intrasubject variability of AUC in renal transplant recipients (%CV) was 9% to 21% for cyclosporine capsule (modified) and 19% to 26% for Sandimmune[®]. In the same studies, intrasubject variability of trough concentrations (%CV) was 17% to 30% for cyclosporine capsule (modified) and 16% to 38% for Sandimmune[®].

Absorption

Cyclosporine capsule (modified) has increased bioavailability compared to Sandimmune[®]. The absolute bioavailability of cyclosporine administered as Sandimmune[®] is dependent on the patient population, estimated to be less than 10% in liver transplant patients and as great as 89% in some renal transplant patients. The absolute bioavailability of cyclosporine administered as cyclosporine capsule (modified) has not been determined in adults. In studies of renal transplant, rheumatoid arthritis and psoriasis patients, the mean cyclosporine AUC was approximately 20% to 50% greater and the peak blood cyclosporine concentration (C_{max}) was approximately 40% to 106% greater following administration of cyclosporine capsule (modified) compared to following administration of Sandimmune[®]. The dose normalized AUC in de novo liver transplant patients administered cyclosporine capsule (modified) 28 days after transplantation was 50% greater and C_{max} was 90% greater than in those patients administered Sandimmune[®]. AUC and C_{max} are also increased (cyclosporine capsule (modified) relative to Sandimmune[®]) in heart transplant patients, but data are very limited. Although the AUC and C_{max} values are higher on cyclosporine capsule (modified) relative to Sandimmune[®], the predose trough concentrations (dose-normalized) are similar for the two formulations.

Following oral administration of cyclosporine capsule (modified), the time to peak blood cyclosporine concentrations (T_{max}) ranged from 1.5 to 2 hours. The administration of food with cyclosporine capsule (modified) decreases the cyclosporine AUC and C_{max} . A high fat meal (669 kcal, 45 grams fat) consumed within one-half hour before cyclosporine capsule (modified) administration decreased the AUC by 13% and C_{max} by 33%. The effects of a low-fat meal (667 kcal, 15 grams fat) were similar.

The effect of T-tube diversion of bile on the absorption of cyclosporine from cyclosporine capsule (modified) was investigated in eleven de novo liver transplant patients. When the patients were administered cyclosporine capsule (modified) with and without T- tube diversion of bile, very little difference in absorption was observed, as measured by the change in maximal cyclosporine blood concentrations from pre-dose values with the T-tube closed relative to when it was open: $6.9\pm41\%$ (range 55% to 68%).

	Dose/day ¹	Pharmacok Dose/weight	CL/F	CL/F			
Patient Population	(mg/d)	(mg/kg/d)	(ng·hr/mL)	(ng/mL)	(ng/mL)	(mL/min)	(mL/min/kg)
De novo renal transplant ⁴	597±174	7.95±2.81	8772±2089	1802±428	361±129	593±204	7.8±2.9
Week 4 (N=37) Stable renal							
transplant ⁴ (N=55) De novo liver		4.10±1.58	6035±2194	1333±469	251±116	492±140	5.9±2.1

```
transplant<sup>5</sup> 458±190 6.89±3.68 7187±28161555±740 <sup>268±101</sup> 577±309
                                                                                       8.6 \pm 5.7
 Week 4
  (N=18)
 De novo
rheumatoid
                         2.37±0.36 2641±877 728±263 96.4±37.7613±196
 arthritis<sup>6</sup>
            182 \pm 55.6
                                                                                       8.3 \pm 2.8
 (N=23)
 De novo
                           ^{2.48\pm0.65} 2324±1048 655±186 74.9±46.7723±186
                                                                                       10.2 \pm 3.9
           189±69.8
psoriasis<sup>6</sup>
 Week 4
  (N=18)
```

¹Total daily dose was divided into two doses administered every 12 hours.

²AUC was measured over one dosing interval.

³Trough concentration was measured just prior to the morning cyclosporine capsule (modified) dose, approximately 12 hours after the previous dose.

⁴Assay: TDx specific monoclonal fluorescence polarization immunoassay.

⁵Assay: Cyclo-trac specific monoclonal radioimmunoassay.

⁶Assay: INCSTAR specific monoclonal radioimmunoassay.

Distribution

Cyclosporine is distributed largely outside the blood volume. The steady state volume of distribution during intravenous dosing has been reported as 3 to 5 L/kg in solid organ transplant recipients. In blood, the distribution is concentration dependent. Approximately 33% to 47% is in plasma, 4% to 9% in lymphocytes, 5% to 12% in granulocytes, and 41% to 58% in erythrocytes. At high concentrations, the binding capacity of leukocytes and erythrocytes becomes saturated. In plasma, approximately 90% is bound to proteins, primarily lipoproteins. Cyclosporine is excreted in human milk (see <u>PRECAUTIONS</u>, <u>Nursing Mothers</u>).

Metabolism

Cyclosporine is extensively metabolized by the cytochrome P-450 3A enzyme system in the liver, and to a lesser degree in the gastrointestinal tract, and the kidney. The metabolism of cyclosporine can be altered by the coadministration of a variety of agents (*see* PRECAUTIONS, Drug Interactions). At least 25 metabolites have been identified from human bile, feces, blood, and urine. The biological activity of the metabolites and their contributions to toxicity are considerably less than those of the parent compound. The major metabolites (M1, M9, and M4N) result from oxidation at the 1-beta, 9-gamma, and 4-N-demethylated positions, respectively. At steady state following the oral administration of Sandimmune[®], the mean AUCs for blood concentrations of M1, M9, and M4N are about 70%, 21%, and 7.5% of the AUC for blood cyclosporine concentrations, respectively. Based on blood concentration data from stable renal transplant patients (13 patients administered cyclosporine capsule (modified) and Sandimmune[®] in a crossover study), and bile concentration data from de novo liver transplant patients (4 administered cyclosporine capsule (modified), 3 administered Sandimmune[®]), the percentage of dose present as M1, M9, and M4N metabolites is similar when either cyclosporine capsule (modified) or Sandimmune[®] is administered.

Excretion

Only 0.1% of a cyclosporine dose is excreted unchanged in the urine. Elimination is primarily biliary with only 6% of the dose (parent drug and metabolites) excreted in the urine. Neither dialysis nor renal failure alters cyclosporine clearance significantly.

Drug Interactions

(See PRECAUTIONS, Drug Interactions) When diclofenac or methotrexate was coadministered with cyclosporine in rheumatoid arthritis patients, the AUC of diclofenac and methotrexate, each was significantly increased (see PRECAUTIONS, Drug Interactions). No clinically significant pharmacokinetic interactions occurred between cyclosporine and aspirin, ketoprofen, piroxicam, or indomethacin.

Specific Populations

Renal Impairment

In a study performed in 4 subjects with end-stage renal disease (creatinine clearance <5 mL/min), an intravenous infusion of 3.5 mg/kg of cyclosporine over 4 hours administered at the end of a hemodialysis session resulted in a mean volume of distribution (Vdss) of 3.49 L/kg and systemic clearance (CL) of 0.369 L/hr/kg. This systemic CL (0.369 L/hr/kg) was approximately two thirds of the mean systemic CL (0.56 L/hr/kg) of cyclosporine in historical control subjects with normal renal function. In 5 liver transplant patients, the mean clearance of cyclosporine on and off hemodialysis

was 463 mL/min and 398 mL/min, respectively. Less than 1% of the dose of cyclosporine was recovered in the dialysate.

Hepatic Impairment

Cyclosporine is extensively metabolized by the liver. Since severe hepatic impairment may result in significantly increased cyclosporine exposures, the dosage of cyclosporine may need to be reduced in these patients.

Pediatric Population

Pharmacokinetic data from pediatric patients administered cyclosporine capsule (modified) or Sandimmune[®] are very limited. In 15 renal transplant patients aged 3 to 16 years, cyclosporine whole blood clearance after IV administration of Sandimmune[®] was 10.6±3.7 mL/min/kg (assay: Cyclo-trac specific RIA). In a study of 7 renal transplant patients aged 2 to 16, the cyclosporine clearance ranged from 9.8 to 15.5 mL/min/kg. In 9 liver transplant patients aged 0.6 to 5.6 years, clearance was 9.3±5.4 mL/min/kg (assay: HPLC).

In the pediatric population, cyclosporine capsule (modified) also demonstrates an increased bioavailability as compared to Sandimmune[®]. In 7 liver de novo transplant patients aged 1.4 to 10 years, the absolute bioavailability of cyclosporine capsule (modified) was 43% (range 30% to 68%) and for Sandimmune[®] in the same individuals absolute bioavailability was 28% (range 17% to 42%).

	Pediatric Pharmacokinetic Parameters (mean±SD)						
Patient	Dose/day	Dose/weight	AUC ¹	C max	CL/F	CL/F	
Population	(mg/d)	(mg/kg/d)	(ng·hr/mL)	(ng/mL)	(mL/min)	(mL/min/kg)	
Stable liver							
transplant ²							
Age 2 to 8,							
Dosed TID (N=9)	101±25	5.95 ± 1.32	2163±801	629±219	285±94	16.6±4.3	
Age 8 to 15,							
Dosed BID	188±55	4.96±2.09	4272±1462	975±281	378±80	10.2 ± 4	
(N=8)							
Stable liver							
transplant ³							
Age 3, Dosed	120	8.33	5832	1050	171	11.9	
BID (N=1)	120	0.55	J052	1030	1/1	11.9	
Age 8 to 15,							
Dosed BID	158±55	5.51 ± 1.91	4452±2475	1013+635	328+121	11.0 ± 1.9	
(N=5)				10152055	, 2201121		
Stable renal							
transplant ³							
Age 7 to 15,							
Dosed BID (N=5)	328±83	7.37±4.11	6922±1988	1827±487	′ 418±143	8.7±2.9	

¹AUC was measured over one dosing interval

²Assay: Cyclo-trac specific monoclonal radioimmunoassay

³Assay: TDx specific monoclonal fluorescence polarization immunoassay

Geriatric Population

Comparison of single dose data from both normal elderly volunteers (N=18, mean age 69 years) and elderly rheumatoid arthritis patients (N=16, mean age 68 years) to single dose data in young adult volunteers (N=16, mean age 26 years) showed no significant difference in the pharmacokinetic parameters.

CLINICAL TRIALS

Rheumatoid Arthritis

The effectiveness of Sandimmune[®] and cyclosporine capsules (modified) in the treatment of severe rheumatoid arthritis was evaluated in 5 clinical studies involving a total of 728 cyclosporine treated patients and 273 placebo treated patients.

A summary of the results is presented for the "responder" rates per treatment group, with a responder being defined as a patient having completed the trial with a 20% improvement in the tender and the swollen joint count and a 20% improvement in 2 of 4 of investigator global, patient global, disability, and erythrocyte sedimentation rates (ESR) for the Studies 651 and 652 and 3 of 5 of investigator global, patient global, disability, visual analog pain, and ESR for Studies 2008, 654 and 302.

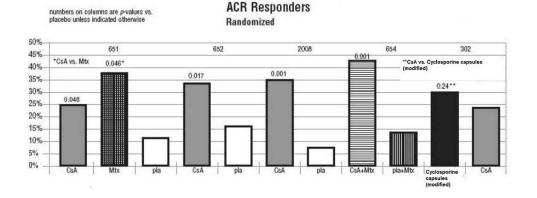
Study 651 enrolled 264 patients with active rheumatoid arthritis with at least 20 involved joints, who had failed at least one major RA drug, using a 3:3:2 randomization to one of the following three groups: (1) cyclosporine dosed at 2.5 to 5 mg/kg/day, (2) methotrexate at 7.5 to 15 mg/week, or (3) placebo. Treatment duration was 24 weeks. The mean cyclosporine dose at the last visit was 3.1 mg/kg/day. See Graph below.

Study 652 enrolled 250 patients with active RA with >6 active painful or tender joints who had failed at least one major RA drug. Patients were randomized using a 3:3:2 randomization to 1 of 3 treatment arms: (1)1.5 to 5 mg/kg/day of cyclosporine, (2) 2.5 to 5 mg/kg/day of cyclosporine, and (3) placebo. Treatment duration was 16 weeks. The mean cyclosporine dose for group 2 at the last visit was 2.92 mg/kg/day. See Graph below.

Study 2008 enrolled 144 patients with active RA and >6 active joints who had unsuccessful treatment courses of aspirin and gold or Penicillamine. Patients were randomized to 1 of 2 treatment groups (1) cyclosporine 2.5 to 5 mg/kg/day with adjustments after the first month to achieve a target trough level and (2) placebo. Treatment duration was 24 weeks. The mean cyclosporine dose at the last visit was 3.63 mg/kg/day. See Graph below.

Study 654 enrolled 148 patients who remained with active joint counts of 6 or more despite treatment with maximally tolerated methotrexate doses for at least three months. Patients continued to take their current dose of methotrexate and were randomized to receive, in addition, one of the following medications: (1) cyclosporine 2.5 mg/kg/day with dose increases of 0.5 mg/kg/day at weeks 2 and 4 if there was no evidence of toxicity and further increases of 0.5 mg/kg/day at weeks 8 and 16 if a <30% decrease in active joint count occurred without any significant toxicity; dose decreases could be made at any time for toxicity or (2) placebo. Treatment duration was 24 weeks. The mean cyclosporine dose at the last visit was 2.8 mg/kg/day (range: 1.3 to 4.1). See Graph below.

Study 302 enrolled 299 patients with severe active RA, 99% of whom were unresponsive or intolerant to at least one prior major RA drug. Patients were randomized to 1 of 2 treatment groups (1) cyclosporine capsule (modified) and (2) cyclosporine, both of which were started at 2.5 mg/kg/day and increased after 4 weeks for inefficacy in increments of 0.5 mg/kg/day to a maximum of 5 mg/kg/day and decreased at any time for toxicity. Treatment duration was 24 weeks. The mean cyclosporine dose at the last visit was 2.91 mg/kg/day (range: 0.72 to 5.17) for cyclosporine capsule (modified) and 3.27 mg/kg/day (range: 0.73 to 5.68) for cyclosporine. See Graph below.



INDICATIONS AND USAGE

Kidney, Liver, and Heart Transplantation

Cyclosporine capsules (modified) is indicated for the prophylaxis of organ rejection in kidney, liver, and heart allogeneic transplants. Cyclosporine capsules (modified) has been used in combination with azathioprine and corticosteroids.

Rheumatoid Arthritis

Cyclosporine capsules (modified) is indicated for the treatment of patients with severe active, rheumatoid arthritis where the disease has not adequately responded to methotrexate. Cyclosporine capsules (modified) can be used in combination with methotrexate in rheumatoid arthritis patients who do not respond adequately to methotrexate alone.

Psoriasis

Cyclosporine capsules (modified) is indicated for the treatment of adult, nonimmunocompromised patients with severe (i.e., extensive and/or disabling), recalcitrant, plaque psoriasis who have failed to respond to at least one systemic therapy (e.g., PUVA, retinoids, or methotrexate) or in patients for whom other systemic therapies are contraindicated or cannot be tolerated.

While rebound rarely occurs, most patients will experience relapse with cyclosporine capsules (modified) as with other therapies upon cessation of treatment.

CONTRAINDICATIONS

General

Cyclosporine capsules (modified) is contraindicated in patients with a hypersensitivity to cyclosporine or to any of the ingredients of the formulation.

Rheumatoid Arthritis

Rheumatoid arthritis patients with abnormal renal function, uncontrolled hypertension, or malignancies should not receive cyclosporine capsules (modified).

Psoriasis

Psoriasis patients who are treated with cyclosporine capsules (modified) should not receive concomitant PUVA or UVB therapy, methotrexate or other immunosuppressive agents, coal tar or radiation therapy. Psoriasis patients with abnormal renal function, uncontrolled hypertension, or malignancies should not receive cyclosporine capsules (modified).

WARNINGS

(See also BOXED WARNING)

All Patients

Cyclosporine, the active ingredient of cyclosporine capsules (modified), can cause nephrotoxicity and hepatotoxicity. The risk increases with increasing doses of cyclosporine. Renal dysfunction including structural kidney damage is a potential consequence of cyclosporine capsules (modified) and therefore renal function must be monitored during therapy. **Care should be taken in using cyclosporine with nephrotoxic drugs (see PRECAUTIONS)**.

Patients receiving cyclosporine capsules (modified) require frequent monitoring of serum creatinine (*see Special Monitoring under DOSAGE AND ADMINISTRATION*). Elderly patients should be monitored with particular care, since decreases in renal function also occur with age. If patients are not properly monitored and doses are not properly adjusted, cyclosporine therapy can be associated with the occurrence of structural kidney damage and persistent renal dysfunction.

An increase in serum creatinine and BUN may occur during cyclosporine capsules (modified) therapy and reflect a reduction in the glomerular filtration rate. Impaired renal function at any time requires close monitoring, and frequent dosage adjustment may be indicated. The frequency and severity of serum creatinine elevations increase with dose and duration of cyclosporine therapy. These elevations are likely to become more pronounced without dose reduction or discontinuation.

Because cyclosporine capsules (modified) is not bioequivalent to Sandimmune[®], conversion from cyclosporine capsules (modified) to Sandimmune[®] using a 1:1 ratio (mg/kg/day) may result in lower cyclosporine blood concentrations. Conversion from cyclosporine capsules (modified) to Sandimmune[®] should be made with increased monitoring to avoid the potential of underdosing.

Kidney, Liver, and Heart Transplant

Nephrotoxicity

Cyclosporine, the active ingredient of cyclosporine capsules (modified), can cause nephrotoxicity and hepatotoxicity when used in high doses. It is not unusual for serum creatinine and BUN levels to be elevated during cyclosporine therapy. These elevations in renal transplant patients do not necessarily indicate rejection, and each patient must be fully evaluated before dosage adjustment is initiated.

Based on the historical Sandimmune[®] experience with oral solution, nephrotoxicity associated with cyclosporine had been noted in 25% of cases of renal transplantation, 38% of cases of cardiac transplantation, and 37% of cases of liver transplantation. Mild nephrotoxicity was generally noted 2 to 3 months after renal transplant and consisted of an arrest in the fall of the pre-operative elevations of BUN and creatinine at a range of 35 to 45 mg/dL and 2 to 2.5 mg/dL, respectively. These elevations were often responsive to cyclosporine dosage reduction.

More overt nephrotoxicity was seen early after transplantation and was characterized by a rapidly rising BUN and creatinine. Since these events are similar to renal rejection episodes, care must be taken to differentiate between them. This form of nephrotoxicity is usually responsive to cyclosporine dosage reduction.

Although specific diagnostic criteria which reliably differentiate renal graft rejection from drug toxicity have not been found, a number of parameters have been significantly associated with one or the other. It should be noted however, that up to 20% of patients may have simultaneous nephrotoxicity and rejection.

	Nephroto	xicity vs. Rejection
Parameter	Nephrotoxicity	Rejection
History	Donor > 50 years old or hypotensive Prolonged kidney preservation Prolonged anastomosis time Concomitant nephrotoxic drugs	Anti-donor immune response Retransplant patient
Clinical	Often > 6 weeks postop ^b Prolonged initial nonfunction (acute tubular necrosis)	Often < 4 weeks postop ^b Fever > 37.5°C Weight gain > 0.5 kg Graft swelling and tenderness Decrease in daily urine volume > 500 mL
	CyA serum trough level > 200	(or 50%)
Laboratory	ng/mL	CyA serum trough level < 150 ng/mL
	Gradual rise in Cr (< 0.15 mg/dL/day) ^a Cr plateau < 25% above	Rapid rise in Cr (> 0.3 mg/dL/day) ^a
	baseline	Cr > 25% above baseline
	BUN/Cr ≥ 20 Arteriolopathy (medial	BUN/Cr < 20
Biopsy	hypertrophy ^a ,	Endovasculitis ^c (proliferation ^a ,
	hyalinosis, nodular deposits, intimal	intimal arteritis ^b , necrosis, sclerosis)
	thickening, endothelial vacuolization,	
	progressive scarring) Tubular atrophy, isometric vacuolization, isolated calcifications Minimal edema	Tubulitis with RBC ^b and WBC ^b casts, some irregular vacuolization Interstitial edema ^c and hemorrhage ^b
	Mild focal infiltrates ^c	Diffuse moderate to severe mononuclear infiltrates ^d
	Diffuse interstitial fibrosis, often striped form	Glomerulitis (mononuclear cells) ^c
Aspiration	onen scipea form	Inflammatory infiltrate with mononuclear
Cytology	CyA deposits in tubular and endothelial cells	phagocytes, macrophages, lymphoblastoid cells, and
	Fine isometric vacuolization of tubular	activated T-cells These strongly express HLA-DR
	cells Tubular cells with vacualization	antigens Degenerative tubular cells, plasma cells,
Urine Cytology	and	and
	granularization Intracapsular pressure < 40	lymphocyturia > 20% of sediment
Manometry	mm Hg ^b Unchanged graft cross	Intracapsular pressure > 40 mm Hg ^b
Ultrasonograph		Increase in graft cross sectional area AP diameter ≥ Transverse diameter
Magnetic Resonance	Normal appearance	Loss of distinct corticomedullary junction, swelling
Imagery		image intensity of parachyma approaching that
Radionuclide	Normal or generally decreased	of psoas, loss of hilar fat I
Scan	perfusion	Patchy arterial flow Decrease in perfusion > decrease in
	Decrease in tubular function	tubular function

	(¹³¹ I-hippuran) > decrease in	Increased uptake of Indium 111 labeled
	perfusion	platelets or
	(^{99m} Tc DTPA)	Tc-99m in colloid
Therapy	Responds to decreased	Responds to increased steroids or
	cyclosporine	antilymphocyte globulin

 $^{a}p < 0.05$, $^{b}p < 0.01$, $^{c}p < 0.001$, $^{d}p < 0.0001$

A form of a cyclosporine-associated nephropathy is characterized by serial deterioration in renal function and morphologic changes in the kidneys. From 5% to 15% of transplant recipients who have received cyclosporine will fail to show a reduction in rising serum creatinine despite a decrease or discontinuation of cyclosporine therapy. Renal biopsies from these patients will demonstrate one or several of the following alterations: tubular vacuolization, tubular microcalcifications, peritubular capillary congestion, arteriolopathy, and a striped form of interstitial fibrosis with tubular atrophy. Though none of these morphologic changes is entirely specific, a diagnosis of cyclosporine-associated structural nephrotoxicity requires evidence of these findings.

When considering the development of cyclosporine-associated nephropathy, it is noteworthy that several authors have reported an association between the appearance of interstitial fibrosis and higher cumulative doses or persistently high circulating trough concentrations of cyclosporine. This is particularly true during the first 6 post-transplant months when the dosage tends to be highest and when, in kidney recipients, the organ appears to be most vulnerable to the toxic effects of cyclosporine. Among other contributing factors to the development of interstitial fibrosis in these patients are prolonged perfusion time, warm ischemia time, as well as episodes of acute toxicity, and acute and chronic rejection. The reversibility of interstitial fibrosis and its correlation to renal function have not yet been determined. Reversibility of arteriolopathy has been reported after stopping cyclosporine or lowering the dosage.

Impaired renal function at any time requires close monitoring, and frequent dosage adjustment may be indicated.

In the event of severe and unremitting rejection, when rescue therapy with pulse steroids and monoclonal antibodies fail to reverse the rejection episode, it may be preferable to switch to alternative immunosuppressive therapy rather than increase the cyclosporine capsules (modified) dose to excessive blood concentrations.

Due to the potential for additive or synergistic impairment of renal function, caution should be exercised when coadministering cyclosporine capsules (modified) with other drugs that may impair renal function (*see PRECAUTIONS, Drug Interactions*).

Thrombotic Microangiopathy

Occasionally patients have developed a syndrome of thrombocytopenia and microangiopathic hemolytic anemia which may result in graft failure. The vasculopathy can occur in the absence of rejection and is accompanied by avid platelet consumption within the graft as demonstrated by Indium 111 labeled platelet studies. Neither the pathogenesis nor the management of this syndrome is clear. Though resolution has occurred after reduction or discontinuation of cyclosporine and 1) administration of streptokinase and heparin or 2) plasmapheresis, this appears to depend upon early detection with Indium 111 labeled platelet scans (*see ADVERSE REACTIONS*).

Hyperkalemia

Significant hyperkalemia (sometimes associated with hyperchloremic metabolic acidosis) and hyperuricemia have been seen occasionally in individual patients.

Hepatotoxicity

Cases of hepatotoxicity and liver injury, including cholestasis, jaundice, hepatitis, and liver failure, have been reported in patients treated with cyclosporine. Most reports included patients with significant co-morbidities, underlying conditions and other confounding factors including infectious complications and comedications with hepatotoxic potential. In some cases, mainly in transplant patients, fatal outcomes have been reported (*see ADVERSE REACTIONS*, *Postmarketing Experience*, *Kidney*, *Liver and Heart Transplantation*).

Hepatotoxicity, usually manifested by elevations in hepatic enzymes and bilirubin, was reported in patients treated with cyclosporine in clinical trials: 4% in renal transplantation, 7% in cardiac transplantation, and 4% in liver transplantation. This was usually noted during the first month of therapy when high doses of cyclosporine were used. The chemistry elevations usually decreased with a reduction in dosage.

Malignancies

As in patients receiving other immunosuppressants, those patients receiving cyclosporine are at increased risk for development of lymphomas and other malignancies, particularly those of the skin. Patients taking cyclosporine should be

warned to avoid excess ultraviolet light exposure. The increased risk appears related to the intensity and duration of immunosuppression rather than to the use of specific agents. Because of the danger of oversuppression of the immune system resulting in increased risk of infection or malignancy, a treatment regimen containing multiple immunosuppressants should be used with caution. Some malignancies may be fatal. Transplant patients receiving cyclosporine are at increased risk for serious infection with fatal outcome.

Serious Infections

Patients receiving immunosuppressants, including cyclosporine capsules (modified), are at increased risk of developing bacterial, viral, fungal, and protozoal infections, including opportunistic infections. These infections may lead to serious, including fatal, outcomes (see BOXED WARNING, and **ADVERSE REACTIONS**).

Polyoma Virus Infections

Patients receiving immunosuppressants, including cyclosporine capsules (modified), are at increased risk for opportunistic infections, including polyoma virus infections. Polyoma virus infections in transplant patients may have serious, and sometimes, fatal outcomes. These include cases of JC virus-associated progressive multifocal leukoencephalopathy (PML), and polyoma virus-associated nephropathy (PVAN), especially due to BK virus infection, which have been observed in patients receiving cyclosporine. PVAN is associated with serious outcomes, including deteriorating renal function and renal graft loss, *(see ADVERSE REACTIONS , Postmarketing Experience , Kidney, Liver and Heart Transplantation)*. Patient monitoring may help detect patients at risk for PVAN.

Cases of PML have been reported in patients treated with cyclosporine capsules (modified). PML, which is sometimes fatal, commonly presents with hemiparesis, apathy, confusion, cognitive deficiencies and ataxia. Risk factors for PML include treatment with immunosuppressant therapies and impairment of immune function. In immunosuppressed patients, physicians should consider PML in the differential diagnosis in patients reporting neurological symptoms and consultation with a neurologist should be considered as clinically indicated.

Consideration should be given to reducing the total immunosuppression in transplant patients who develop PML or PVAN. However, reduced immunosuppression may place the graft at risk.

Neurotoxicity

There have been reports of convulsions in adult and pediatric patients receiving cyclosporine, particularly in combination with high dose methylprednisolone.

Encephalopathy, including Posterior Reversible Encephalopathy Syndrome (PRES), has been described both in post-marketing reports and in the literature. Manifestations include impaired consciousness, convulsions, visual disturbances (including blindness), loss of motor function, movement disorders and psychiatric disturbances. In many cases, changes in the white matter have been detected using imaging techniques and pathologic specimens. Predisposing factors, such as hypertension, hypomagnesemia, hypocholesterolemia, high-dose corticosteroids, high cyclosporine blood concentrations, and graft-versus-host disease, have been noted in many but not all of the reported cases. The changes in most cases have been reversible upon discontinuation of cyclosporine, and in some cases improvement was noted after reduction of dose. It appears that patients receiving liver transplant are more susceptible to encephalopathy than those receiving kidney transplant. Another rare manifestation of cyclosporine--induced neurotoxicity, occurring in transplant patients more frequently than in other indications, is optic disc edema including papilloedema, with possible visual impairment, secondary to benign intracranial hypertension.

Care should be taken in using cyclosporine with nephrotoxic drugs (*see PRECAUTIONS*).

Rheumatoid Arthritis

Cyclosporine nephropathy was detected in renal biopsies of 6 out of 60 (10%) rheumatoid arthritis patients after the average treatment duration of 19 months. Only one patient, out of these 6 patients, was treated with a dose \leq 4 mg/kg/day. Serum creatinine improved in all but one patient after discontinuation of cyclosporine. The "maximal creatinine increase" appears to be a factor in predicting cyclosporine nephropathy.

There is a potential, as with other immunosuppressive agents, for an increase in the occurrence of malignant lymphomas with cyclosporine. It is not clear whether the risk with cyclosporine is greater than that in rheumatoid arthritis patients or in rheumatoid arthritis patients on cytotoxic treatment for this indication. Five cases of lymphoma were detected: four in a survey of approximately 2,300 patients treated with cyclosporine for rheumatoid arthritis, and another case of lymphoma was reported in a clinical trial.

Although other tumors (12 skin cancers, 24 solid tumors of diverse types, and 1 multiple myeloma) were also reported in this survey, epidemiologic analyses did not support a relationship to cyclosporine other than for malignant lymphomas.

Patients should be thoroughly evaluated before and during cyclosporine capsules (modified) treatment for the development of malignancies. Moreover, use of cyclosporine capsules (modified) therapy with other immunosuppressive agents may induce an excessive immunosuppression which is known to increase the risk of malignancy.

Psoriasis

(See also **BOXED WARNING** for Psoriasis)

Since cyclosporine is a potent immunosuppressive agent with a number of potentially serious side effects, the risks and benefits of using cyclosporine capsules (modified) should be considered before treatment of patients with psoriasis. Cyclosporine, the active ingredient in cyclosporine capsules (modified), can cause nephrotoxicity and hypertension (*see PRECAUTIONS*) and the risk increases with increasing dose and duration of therapy. Patients who may be at increased risk, such as those with abnormal renal function, uncontrolled hypertension or malignancies, should not receive cyclosporine capsules (modified).

Renal dysfunction is a potential consequence of cyclosporine capsules (modified) therefore renal function must be monitored during therapy.

Patients receiving cyclosporine capsules (modified) require frequent monitoring of serum creatinine (*see <u>Special Monitoring</u>* under <u>DOSAGE AND ADMINISTRATION</u>). Elderly patients should be monitored with particular care, since decreases in renal function also occur with age. If patients are not properly monitored and doses are not properly adjusted, cyclosporine therapy can cause structural kidney damage and persistent renal dysfunction.

An increase in serum creatinine and BUN may occur during cyclosporine capsules (modified) therapy and reflects a reduction in the glomerular filtration rate.

Kidney biopsies from 86 psoriasis patients treated for a mean duration of 23 months with 1.2 to 7.6 mg/kg/day of cyclosporine showed evidence of cyclosporine nephropathy in 18/86 (21%) of the patients.

The pathology consisted of renal tubular atrophy and interstitial fibrosis. On repeat biopsy of 13 of these patients maintained on various dosages of cyclosporine for a mean of 2 additional years, the number with cyclosporine induced nephropathy rose to 26/86 (30%). The majority of patients (19/26) were on a dose of \geq 5 mg/kg/day (the highest recommended dose is 4 mg/kg/day). The patients were also on cyclosporine for greater than 15 months (18/26) and/or had a clinically significant increase in serum creatinine for greater than 1 month (21/26). Creatinine levels returned to normal range in 7 of 11 patients in whom cyclosporine therapy was discontinued.

There is an increased risk for the development of skin and lymphoproliferative malignancies in cyclosporine-treated psoriasis patients. The relative risk of malignancies is comparable to that observed in psoriasis patients treated with other immunosuppressive agents.

Tumors were reported in 32 (2.2%) of 1439 psoriasis patients treated with cyclosporine worldwide from clinical trials. Additional tumors have been reported in 7 patients in cyclosporine postmarketing experience. Skin malignancies were reported in 16 (1.1%) of these patients; all but 2 of them had previously received PUVA therapy. Methotrexate was received by 7 patients. UVB and coal tar had been used by 2 and 3 patients, respectively. Seven patients had either a history of previous skin cancer or a potentially predisposing lesion was present prior to cyclosporine exposure. Of the 16 patients with skin cancer, 11 patients had 18 squamous cell carcinomas and 7 patients had 10 basal cell carcinomas.

There were two lymphoproliferative malignancies; one case of non-Hodgkin's lymphoma which required chemotherapy, and one case of mycosis fungoides which regressed spontaneously upon discontinuation of cyclosporine. There were four cases of benign lymphocytic infiltration: 3 regressed spontaneously upon discontinuation of cyclosporine, while the fourth regressed despite continuation of the drug. The remainder of the malignancies, 13 cases (0.9%), involved various organs.

Patients should not be treated concurrently with cyclosporine and PUVA or UVB, other radiation therapy, or other immunosuppressive agents, because of the possibility of excessive immunosuppression and the subsequent risk of malignancies (see <u>CONTRAINDICATIONS</u>). Patients should also be warned to protect themselves appropriately when in the sun, and to avoid excessive sun exposure. Patients should be thoroughly evaluated before and during treatment for the presence of malignancies remembering that malignant lesions may be hidden by psoriatic plaques. Skin lesions not typical of psoriasis should be biopsied before starting treatment. Patients should be treated with cyclosporine capsules (modified) only after complete

PRECAUTIONS

General

Hypertension

Cyclosporine is the active ingredient of cyclosporine capsules (modified). Hypertension is a common side effect of cyclosporine therapy which may persist (see <u>ADVERSE</u> <u>REACTIONS</u> and <u>DOSAGE AND ADMINISTRATION</u> for monitoring recommendations). Mild or moderate hypertension is encountered more frequently than

severe hypertension and the incidence decreases over time. In recipients of kidney, liver, and heart allografts treated with cyclosporine, antihypertensive therapy may be required (see *Special Monitoring of Rheumatoid Arthritis* and *Psoriasis Patients*). However, since cyclosporine may cause hyperkalemia, potassium-sparing diuretics should not be used. While calcium antagonists can be effective agents in treating cyclosporine-associated hypertension, they can interfere with cyclosporine metabolism (see *Drug Interactions*).

Vaccination

During treatment with cyclosporine, vaccination may be less effective; and the use of live attenuated vaccines should be avoided.

Special Monitoring of Rheumatoid Arthritis Patients

Before initiating treatment, a careful physical examination, including blood pressure measurements (on at least two occasions) and two creatinine levels to estimate baseline should be performed. Blood pressure and serum creatinine should be evaluated every 2 weeks during the initial 3 months and then monthly if the patient is stable. It is advisable to monitor serum creatinine and blood pressure always after an increase of the dose of nonsteroidal anti-inflammatory drugs (NSAIDs) and after initiation of new NSAID therapy during cyclosporine capsules (modified) treatment. If coadministered with methotrexate, CBC and liver function tests are recommended to be monitored monthly (see also *PRECAUTIONS, General, Hypertension*).

In patients who are receiving cyclosporine, the dose of cyclosporine capsules (modified) should be decreased by 25% to 50% if hypertension occurs. If hypertension persists, the dose of cyclosporine capsules (modified) should be further reduced or blood pressure should be controlled with antihypertensive agents. In most cases, blood pressure has returned to baseline when cyclosporine was discontinued.

In placebo-controlled trials of rheumatoid arthritis patients, systolic hypertension (defined as an occurrence of two systolic blood pressure readings >140 mmHg) and diastolic hypertension (defined as two diastolic blood pressure readings >90 mmHg) occurred in 33% and 19% of patients treated with cyclosporine, respectively. The corresponding placebo rates were 22% and 8%.

Special Monitoring for Psoriasis Patients

Before initiating treatment, a careful dermatological and physical examination, including blood pressure measurements (on at least two occasions) should be performed. Since cyclosporine capsules (modified) is an immunosuppressive agent, patients should be evaluated for the presence of occult infection on their first physical examination and for the presence of tumors initially, and throughout treatment with cyclosporine capsules (modified). Skin lesions not typical for psoriasis should be biopsied before starting cyclosporine capsules (modified). Patients with malignant or premalignant changes of the skin should be treated with cyclosporine capsules (modified) only after appropriate treatment of such lesions and if no other treatment option exists.

Baseline laboratories should include serum creatinine (on two occasions), BUN, CBC, serum magnesium, potassium, uric acid, and lipids.

The risk of cyclosporine nephropathy is reduced when the starting dose is low (2.5 mg/kg/day), the maximum dose does not exceed 4 mg/kg/day, serum creatinine is monitored regularly while cyclosporine is administered, and the dose of cyclosporine capsules (modified) is decreased when the rise in creatinine is greater than or equal to 25% above the patient's pretreatment level. The increase in creatinine is generally reversible upon timely decrease of the dose of cyclosporine capsules (modified) or its discontinuation.

Serum creatinine and BUN should be evaluated every 2 weeks during the initial 3 months of therapy and then monthly if the patient is stable. If the serum creatinine is greater than or equal to 25% above the patient's pretreatment level, serum creatinine should be repeated within two weeks. If the change in serum creatinine remains greater than or

equal to 25% above baseline, cyclosporine capsules (modified) should be reduced by 25% to 50%. If at **any time** the serum creatinine increases by greater than or equal to 50% above pretreatment level, cyclosporine capsules (modified) should be reduced by 25% to 50%. Cyclosporine should be discontinued if reversibility (within 25% of baseline) of serum creatinine is not achievable after two dosage modifications. It is advisable to monitor serum creatinine after an increase of the dose of nonsteroidal anti-inflammatory drug and after initiation of new nonsteroidal anti-inflammatory therapy during cyclosporine capsules (modified) treatment.

Blood pressure should be evaluated every 2 weeks during the initial 3 months of therapy and then monthly if the patient is stable, or more frequently when dosage adjustments are made. Patients without a history of previous hypertension before initiation of treatment with cyclosporine capsules (modified), should have the drug reduced by 25% to 50% if found to have sustained hypertension. If the patient continues to be hypertensive despite multiple reductions of cyclosporine capsules (modified), then cyclosporine capsules (modified) should be discontinued. For patients with treated hypertension, before the initiation of cyclosporine capsules (modified) therapy, their medication should be adjusted to control hypertension while on cyclosporine capsules (modified). Cyclosporine capsules (modified) should be discontinued if a change in hypertension management is not effective or tolerable.

CBC, uric acid, potassium, lipids, and magnesium should also be monitored every 2 weeks for the first 3 months of therapy, and then monthly if the patient is stable or more frequently when dosage adjustments are made. Cyclosporine capsules (modified) dosage should be reduced by 25% to 50% for any abnormality of clinical concern.

In controlled trials of cyclosporine in psoriasis patients, cyclosporine blood concentrations did not correlate well with either improvement or with side effects such as renal dysfunction.

Information for Patients: Patients should be advised that any change of cyclosporine formulation should be made cautiously and only under physician supervision because it may result in the need for a change in dosage.

Patients should be informed of the necessity of repeated laboratory tests while they are receiving cyclosporine. Patients should be advised of the potential risks during pregnancy and informed of the increased risk of neoplasia. Patients should also be informed of the risk of hypertension and renal dysfunction.

Patients should be advised that during treatment with cyclosporine, vaccination may be less effective and the use of live attenuated vaccines should be avoided.

Patients should be given careful dosage instructions.

Patients should be advised to take cyclosporine capsules (modified) on a consistent schedule with regard to time of day and relation to meals. Grapefruit and grapefruit juice affect metabolism, increasing blood concentration of cyclosporine, thus should be avoided.

Cyclosporine may impact the ability to drive and use machines. Patients should be advised to exercise care when driving or using machines if they experience neurological disturbances including confusion, somnolence, or dizziness and discuss with their healthcare provider (*see WARNINGS and ADVERSE REACTIONS*).

Laboratory Tests

In all patients treated with cyclosporine, renal and liver functions should be assessed repeatedly by measurement of serum creatinine, BUN, serum bilirubin, and liver enzymes. Serum lipids, magnesium, and potassium should also be monitored. Cyclosporine blood concentrations should be routinely monitored in transplant patients (see DOSAGE AND ADMINISTRATION, Blood Concentration Monitoring in Transplant Patients), and periodically monitored in rheumatoid arthritis patients.

Drug Interactions

A. Effect of Drugs and Other Agents on Cyclosporine Pharmacokinetics and/or Safety

All of the individual drugs cited below are well substantiated to interact with cyclosporine. In addition, concomitant use of NSAIDs with cyclosporine, particularly in the setting of dehydration, may potentiate renal dysfunction. Caution should be exercised when using other drugs which are known to impair renal function (*see* <u>WARNINGS</u>, <u>Nephrotoxicity</u>).

Drugs That May Potentiate Renal Dysfunction

Antibiotics	<u>Antineoplastic</u> s	<u>Antifungals</u>	<u>Drugs</u>	<u>Agents</u>	<u>Immunosuppressives</u>	Other Drugs
ciprofloxacin gentamicin tobramycin vancomycin trimethoprim with sulfamethoxazolo	melphalan e	amphotericin B ketoconazole	azapropazor colchicine diclofenac naproxen sulindac	n cimetidine ranitidine	tacrolimus	fibric acid derivatives (e.g., bezafibrate, fenofibrate) methotrexate

During the concomitant use of a drug that may exhibit additive or synergistic renal impairment with cyclosporine, close monitoring of renal function (in particular serum creatinine) should be performed. If a significant impairment of renal function occurs, the dosage of the coadministered drug should be reduced or an alternative treatment considered.

Cyclosporine is extensively metabolized by CYP 3A isoenzymes, in particular CYP3A4, and is a substrate of the multidrug efflux transporter P-glycoprotein. Various agents are known to either increase or decrease plasma or whole blood concentrations of cyclosporine usually by inhibition or induction of CYP3A4 or P-glycoprotein transporter or both. Compounds that decrease cyclosporine absorption, such as orlistat, should be avoided. Appropriate cyclosporine capsules (modified) dosage adjustment to achieve the desired cyclosporine concentrations is essential when drugs that significantly alter cyclosporine concentrations are used concomitantly (see <u>Blood Concentration</u> <u>Monitoring</u>).

1. Drugs That Increase Cyclosporine Concentrations

<u>Calcium</u>	
<u>Channel</u>	
<u>Blockers</u> <u>Antifungals</u> <u>Antibiotics</u> <u>Glucocorticoids</u>	<u>Other Drugs</u>
diltiazem fluconazole azithromycin methylprednisolone	allopurinol
nicardipineitraconazole clarithromycin	amiodarone
verapamil ketoconazoleerythromycin	bromocriptine
voriconazole quinupristin/	colchicine
dalfopristin	danazol
	imatinib
	metoclopramide
	nefazodone
	oral contraceptives

HIV Protease inhibitors

The HIV protease inhibitors (e.g., indinavir, nelfinavir, ritonavir, and saquinavir) are known to inhibit cytochrome P-450 3A and thus could potentially increase the concentrations of cyclosporine, however no formal studies of the interaction are available. Care should be exercised when these drugs are administered concomitantly.

Grapefruit juice

Grapefruit and grapefruit juice affect metabolism, increasing blood concentrations of cyclosporine, thus should be avoided.

2. Drugs/Dietary Supplements That Decrease Cyclosporine Concentrations

Antibiotic.	<u>sAnticonvulsants</u>	<u>sOther Drugs/Di</u>	etarySupplements
nafcillin	carbamazepine	bosentan	St. John's Wort
rifampin	oxcarbazepine	octreotide	
	phenobarbital	orlistat	
	phenytoin	sulfinpyrazone	
		terbinafine	
		ticlopidine	

Bosentan

Coadministration of bosentan (250 to 1,000 mg every 12 hours based on tolerability) and cyclosporine (300 mg every 12 hours for 2 days then dosing to achieve a C_{min} of 200 to 250 ng/mL) for 7 days in healthy subjects resulted in decreases in the cyclosporine mean dose-normalized AUC, C_{max} , and trough concentration of approximately 50%, 30%, and 60%, respectively, compared to when cyclosporine was given alone (see *Effect of Cyclosporine on the Pharmacokinetics and/or Safety of Other Drugs or Agents*). Coadministration of cyclosporine with bosentan should

be avoided.

Boceprevir

Coadministration of boceprevir (800 mg three times daily for 7 days) and cyclosporine (100 mg single dose) in healthy subjects resulted in increases in the mean AUC and C_{max} of cyclosporine approximately 2.7-fold and 2-fold, respectively, compared to when cyclosporine was given alone.

Telaprevir

Coadministration of telaprevir (750 mg every 8 hours for 11 days) with cyclosporine (10 mg on day 8) in healthy subjects resulted in increases in the mean dose-normalized AUC and C_{max} of cyclosporine approximately 4.5-fold and 1.3-fold, respectively, compared to when cyclosporine (100 mg single dose) was given alone.

St. John's Wort

There have been reports of a serious drug interaction between cyclosporine and the herbal dietary supplement St. John's Wort. This interaction has been reported to produce a marked reduction in the blood concentrations of cyclosporine, resulting in subtherapeutic levels, rejection of transplanted organs, and graft loss.

Rifabutin

Rifabutin is known to increase the metabolism of other drugs metabolized by the cytochrome P-450 system. The interaction between rifabutin and cyclosporine has not been studied. Care should be exercised when these two drugs are administered concomitantly.

B. Effect of Cyclosporine on the Pharmacokinetics and/or Safety of Other Drugs or Agents

Cyclosporine is an inhibitor of CYP3A4 and of multiple drug efflux transporters (e.g., Pglycoprotein) and may increase plasma concentrations of comedications that are substrates of CYP3A4, P-glycoprotein or organic anion transporter proteins.

Cyclosporine may reduce the clearance of digoxin, colchicine, prednisolone, HMG-CoA reductase inhibitors (statins), and, aliskiren, bosentan, dabigatran, repaglinide, NSAIDs, sirolimus, etoposide, and other drugs.

See the full prescribing information of the other drug for further information and specific recommendations. The decision on coadministration of cyclosporine with other drugs or agents should be made by the healthcare provider following the careful assessment of benefits and risks.

Digoxin

Severe digitalis toxicity has been seen within days of starting cyclosporine in several patients taking digoxin. If digoxin is used concurrently with cyclosporine, serum digoxin concentrations should be monitored.

Colchicine

There are reports on the potential of cyclosporine to enhance the toxic effects of colchicine such as myopathy and neuropathy, especially in patients with renal dysfunction. Concomitant administration of cyclosporine and colchicine results in significant increases in colchicine plasma concentrations. If colchicine is used concurrently with cyclosporine, a reduction in the dosage of colchicine is recommended.

HMG-CoA reductase inhibitors (statins)

Literature and postmarketing cases of myotoxicity, including muscle pain and weakness, myositis, and rhabdomyolysis, have been reported with concomitant administration of cyclosporine with lovastatin, simvastatin, atorvastatin, pravastatin, and, rarely fluvastatin. When concurrently administered with cyclosporine, the dosage of these statins should be reduced according to label recommendations. Statin therapy needs to be temporarily withheld or discontinued in patients with signs and symptoms of myopathy or those with risk factors predisposing to severe renal injury, including renal failure, secondary to rhabdomyolysis.

Repaglinide

Cyclosporine may increase the plasma concentrations of repaglinide and thereby increase the risk of hypoglycemia. In 12 healthy male subjects who received two doses of 100 mg cyclosporine capsule orally 12 hours apart with a single dose of 0.25 mg repaglinide tablet (one-half of a 0.5 mg tablet) orally 13 hours after the cyclosporine initial dose, the repaglinide mean C_{max} and AUC were increased 1.8-fold (range: 0.6 to 3.7-fold) and 2.4-fold (range 1.2 to 5.3-fold), respectively. Close monitoring of blood glucose level is advisable for a patient taking cyclosporine and repaglinide concomitantly.

Ambrisentan

Coadministration of ambrisentan (5 mg daily) and cyclosporine (100 to 150 mg twice daily initially, then dosing to achieve C_{min} 150 to 200 ng/mL) for 8 days in healthy subjects resulted in mean increases in ambrisentan AUC and C_{max} of approximately 2-fold and 1.5-fold, respectively, compared to ambrisentan alone. When coadministering ambrisentan with cyclosporine, the ambrisentan dose should not be titrated to the recommended maximum daily dose.

Anthracycline antibiotics

High doses of cyclosporine (e.g., at starting intravenous dose of 16 mg/kg/day) may increase the exposure to anthracycline antibiotics (e.g., doxorubicin, mitoxantrone, daunorubicin) in cancer patients.

Aliskiren

Cyclosporine alters the pharmacokinetics of aliskiren, a substrate of P-glycoprotein and CYP3A4. In 14 healthy subjects who received concomitantly single doses of cyclosporine (200 mg) and reduced dose aliskiren (75 mg), the mean C_{max} of aliskiren was increased by approximately 2.5-fold (90% CI: 1.96 to 3.17) and the mean AUC by approximately 4.3-fold (90% CI: 3.52 to 5.21), compared to when these subjects received aliskiren alone. The concomitant administration of aliskiren with cyclosporine prolonged the median aliskiren elimination half-life (26 hours versus 43 to 45 hours) and the T_{max} (0.5 hours versus 1.5 to 2 hours). The mean AUC and C_{max} of cyclosporine were comparable to reported literature values. Coadministration of cyclosporine and aliskiren in these subjects also resulted in an increase in the number and/or intensity of adverse events, mainly headache, hot flush, nausea, vomiting, and somnolence. The coadministration of cyclosporine with aliskiren is not recommended.

Bosentan

In healthy subjects, coadministration of bosentan and cyclosporine resulted in timedependent mean increases in dose-normalized bosentan trough concentrations (i.e., approximately 21-fold on day 1 and 2- fold on day 8 (steady state)) compared to when bosentan was given alone as a single dose on day 1 (see <u>Effect of Drugs and Other</u> <u>Agents on Cyclosporine Pharmacokinetics and/or Safety</u>).

Coadministration of cyclosporine with bosentan should be avoided.

Dabigatran

The effect of cyclosporine on dabigatran concentrations had not been formally studied. Concomitant administration of dabigatran and cyclosporine may result in increased plasma dabigatran concentrations due to the P-gp inhibitory activity of cyclosporine. Coadministration of cyclosporine with dabigatran should be avoided.

Potassium-Sparing Diuretics

Cyclosporine should not be used with potassium-sparing diuretics because hyperkalemia can occur. Caution is also required when cyclosporine is co-administered with potassium sparing drugs (e.g., angiotensin converting enzyme inhibitors, angiotensin II receptor antagonists), potassium-containing drugs as well as in patients on a potassium rich diet. Control of potassium levels in these situations is advisable.

Nonsteroidal Anti-inflammatory Drug (NSAID) Interactions

Clinical status and serum creatinine should be closely monitored when cyclosporine is used with NSAIDs in rheumatoid arthritis patients (*see <u>WARNINGS</u>*).

Pharmacodynamic interactions have been reported to occur between cyclosporine and both naproxen and sulindac, in that concomitant use is associated with additive decreases in renal function, as determined by ^{99m}Tc-diethylenetriaminepentaacetic acid (DTPA) and (p-aminohippuric acid) PAH clearances. Although concomitant administration of diclofenac does not affect blood concentrations of cyclosporine, it has been associated with approximate doubling of diclofenac blood concentrations and occasional reports of reversible decreases in renal function. Consequently, the dose of diclofenac should be in the lower end of the therapeutic range.

Methotrexate Interaction

Preliminary data indicate that when methotrexate and cyclosporine were coadministered to rheumatoid arthritis patients (N=20), methotrexate concentrations (AUC_s) were increased approximately 30% and the concentrations (AUC_s) of its metabolite, 7-hydroxy methotrexate, were decreased by approximately 80%. The clinical significance of this interaction is not known. Cyclosporine concentrations do not appear to have been altered (N=6).

Sirolimus

Elevations in serum creatinine were observed in studies using sirolimus in combination with full-dose cyclosporine. This effect is often reversible with cyclosporine dose reduction. Simultaneous coadministration of cyclosporine significantly increases blood levels of sirolimus. To minimize increases in sirolimus concentrations, it is recommended that sirolimus be given 4 hours after cyclosporine administration.

Nifedipine

Frequent gingival hyperplasia when nifedipine is given concurrently with cyclosporine has been reported. The concomitant use of nifedipine should be avoided in patients in whom gingival hyperplasia develops as a side effect of cyclosporine.

Methylprednisolone

Convulsions when high dose methylprednisolone is given concurrently with cyclosporine have been reported.

Other Immunosuppressive Drugs and Agents

Psoriasis patients receiving other immunosuppressive agents or radiation therapy (including PUVA and UVB) should not receive concurrent cyclosporine because of the possibility of excessive immunosuppression.

Interactions resulting in decrease of other drug levels

Cyclosporine inhibits the enterohepatic circulation of mycophenolic acid (MPA). Concomitant administration of cyclosporine and mycophenolate mofetil or mycophenolate sodium in transplant patients may decrease the mean exposure of MPA by 20 to 50% when compared with other immunosuppressants, which could reduce efficacy of mycophenolate mofetil or mycophenolate sodium. Monitor patients for alterations in efficacy of mycophenolate mofetil or mycophenolate sodium, when they are co-administered with cyclosporine.

C. Effect of Cyclosporine on the Efficacy of Live Vaccines

During treatment with cyclosporine, vaccination may be less effective. The use of live vaccines should be avoided.

For additional information on Cyclosporine Drug Interactions please contact Apotex Corp. at 1-800-706-5575.

Carcinogenesis, Mutagenesis, and Impairment of Fertility

Carcinogenicity studies were carried out in male and female rats and mice. In the 78week mouse study, evidence of a statistically significant trend was found for lymphocytic lymphomas in females, and the incidence of hepatocellular carcinomas in mid-dose (0.03 times the maximum recommended human dose (MRHD) based on body surface area (BSA) males significantly exceeded the control value. In the 24-month rat study, pancreatic islet cell adenomas significantly exceeded the control rate in the low dose level (0.006 times the MRHD based on BSA). The hepatocellular carcinomas and pancreatic islet cell adenomas were not dose related. Published reports indicate that cotreatment of hairless mice with UV irradiation and cyclosporine or other immunosuppressive agents shorten the time to skin tumor formation compared to UV irradiation alone.

Cyclosporine has not been found to be mutagenic/genotoxic in the Ames Test, the V79-HGPRT Test, the micronucleus test in mice and Chinese hamsters, the chromosomeaberration tests in Chinese hamster bone-marrow, the mouse dominant lethal assay, and the DNA-repair test in sperm from treated mice. A recent study analyzing sister chromatid exchange (SCE) induction by cyclosporine using human lymphocytes in vitro gave indication of a positive effect (i.e., induction of SCE), at high concentrations in this system.

In a fertility study in rats, increased perinatal mortality and impaired postnatal development of F1 pups were observed at 15 mg/kg/day (0.2 times the MRHD based on BSA). No adverse effects on fertility and reproduction were observed up to 5 mg/kg/day (0.06 times the MRHD based on BSA) in male and female rats.

Widely distributed papillomatosis of the skin was observed after chronic treatment of dogs with cyclosporine at 9 times the human initial psoriasis treatment dose of 2.5 mg/kg, where doses are expressed on a body surface area basis. This papillomatosis showed a spontaneous regression upon discontinuation of cyclosporine.

An increased incidence of malignancy is a recognized complication of immunosuppression in recipients of organ transplants and patients with rheumatoid arthritis and psoriasis. The most common forms of neoplasms are non-Hodgkin's lymphoma and carcinomas of the skin. The risk of malignancies in cyclosporine recipients is higher than in the normal, healthy population but similar to that in patients receiving other immunosuppressive therapies. Reduction or discontinuance of immunosuppression may cause the lesions to regress.

In psoriasis patients on cyclosporine, development of malignancies, especially those of the skin has been reported (*see_WARNINGS*). Skin lesions not typical for psoriasis should be biopsied before starting cyclosporine treatment. Patients with malignant or premalignant changes of the skin should be treated with cyclosporine only after appropriate treatment of such lesions and if no other treatment option exists.

Pregnancy

Pregnancy Exposure Registry

There is a pregnancy exposure registry that monitors pregnancy outcomes in women exposed to cyclosporine, including cyclosporine capsules (modified), during pregnancy. Encourage women who are taking cyclosporine capsules (modified) during pregnancy to enroll in the Transplant Pregnancy Registry International (TPRI) by calling 1-877-955-8677 or visiting <u>https://www.transplantpregnancyregistry.org</u>.

Risk Summary

Available data from published literature, including the Transplant Pregnancy Registry International, observational cohort studies, case-controlled studies, meta-analysis, case series, and case reports, over decades of use with cyclosporine in pregnancy have not identified a drug associated risk of major birth defects, or miscarriage. Adverse maternal or fetal outcomes including hypertension, preeclampsia, preterm birth, and low birth weight are increased in patients treated with cyclosporine. However, patients receiving cyclosporine during pregnancy have underlying medical conditions and may be treated with concomitant medications that limit the interpretability of these findings (see Data).

Embryo-fetal developmental (EFD) studies in rats and rabbits with cyclosporine have shown embryo-fetal toxicity at dose levels below the maximum recommended human dose (MRHD) based on body surface area (BSA).

The estimated background risk of major birth defects and miscarriage for the indicated populations is unknown. All pregnancies have a background risk of birth defect, loss, or other adverse outcomes. In the U.S. general population, the estimated background risk of major birth defects and miscarriage in clinically recognized pregnancies is 2% to 4% and 15% to 20%, respectively.

<u>Data</u>

Human Data

Available data from the National Transplantation Pregnancy Registry (NTPR) including 622 pregnancies in renal, liver, and heart transplant recipients exposed to cyclosporine during pregnancy found that the overall rate of major birth defects, live birth rates, and miscarriage rates were comparable to the general population. Maternal and fetal adverse outcomes, including the rate of hypertension, preeclampsia, premature births, and low birth weight infants appear to be increased in transplant recipients treated with cyclosporine compared to the general population. However, these patients have underlying medical conditions that confound the above findings.

Animal Data

Animal studies have shown reproductive toxicity in rats and rabbits.

Three EFD studies (two oral and one intravenous) are available in rats. In two EFD studies, pregnant rats were orally administered with cyclosporine either at doses of 10, 17, 30, 100 and 300 mg/kg/day or 4, 10 and 25 mg/kg/day from gestation day (GD) 6 to 15 or from GD 7 to 17, respectively. Maternal toxicity characterized by mortality, clinical signs of toxicity and impaired body weight gain were observed at 30 mg/kg/day and above. Cyclosporine was embryo- and fetotoxic as indicated by increased embryonic mortality and reduced fetal weight together with skeletal retardations in rats at 25 mg/kg/day and above. In addition, ventricular septal defect was observed at 25 mg/kg/day in fetuses. In the first study, the oral no observed effect level (NOEL) for both dams and fetuses was 17 mg/kg/day (0.2 times the MRHD based on BSA). In the other oral study, the NOEL for dams and fetuses were 10 and 4 mg/kg/day (0.13 and 0.05 times the MRHD based on BSA), respectively. In the IV EFD study, rats were administered with 3, 6 and 12 mg/kg/day of cyclosporine from GD 7 to 17. An increase in post implantation loss was observed at 12 mg/kg/day; ventricular septal defect was observed at \geq 6 mg/kg/day in fetuses. The IV NOEL for dams and fetus were 6 and 3 mg/kg/day (0.08 and 0.04 times the MRHD, respectively, based on BSA), respectively, after IV administration.

In rabbits, cyclosporine was orally administered at dose levels of 10, 30, 100 or 300 mg/kg/day from GD 6 to 18. At 100 mg/kg/day and above, reduction in body weight gain of dams and at 300 mg/kg/day abortions were observed. Maternal toxicity, embryo-fetotoxicity as indicated by increased pre- and postnatal mortality, reduced fetal weight together with skeletal retardations were observed at 100 mg/kg/day and above. The

NOEL for dams and fetuses was 30 mg/kg/day (1 times the MRHD based on BSA).

In two published research studies, rabbits exposed to cyclosporine *in utero* (10 mg/kg/day subcutaneously) demonstrated reduced numbers of nephrons, renal hypertrophy, systemic hypertension and progressive renal insufficiency up to 35 weeks of age. These findings have not been demonstrated in other species and their relevance for humans is unknown.

In a peri- and postnatal development study in rats, pregnant rats were orally administered with cyclosporine (5, 15 or 45 mg/kg/day) from GD 15 until end of lactation. At 45 mg/kg/day (0.5 times the MRHD based on BSA), increased pre and postnatal mortality of offspring and reduced body weight gain of surviving pups were observed. Cyclosporine up to 15 mg/kg/day (0.2 times the MRHD based on BSA) had no effect on pregnancy, pre and postnatal development of offspring.

Nursing Mothers

Risk Summary

Cyclosporine and its metabolites are present in human milk following oral and intravenous administration. Adverse effects on the breastfed infant have not been reported. There are no data on the effects of the drug on milk production. Lactating women are encouraged to avoid additional alcohol intake during treatment. The developmental and health benefits of breastfeeding should be considered along with the mother's clinical need for cyclosporine capsules (modified) and any potential adverse effects on the breastfed infant from cyclosporine capsules (modified) or from the underlying maternal condition.

Pediatric Use

Although no adequate and well-controlled studies have been completed in children, transplant recipients as young as one year of age have received cyclosporine capsules (modified) with no unusual adverse effects. The safety and efficacy of cyclosporine capsules (modified) treatment in children with juvenile rheumatoid arthritis or psoriasis below the age of 18 have not been established.

Geriatric Use

In rheumatoid arthritis clinical trials with cyclosporine, 17.5% of patients were age 65 or older. These patients were more likely to develop systolic hypertension on therapy, and more likely to show serum creatinine rises \geq 50% above the baseline after 3 to 4 months of therapy.

Clinical studies of cyclosporine capsules (modified) in transplant and psoriasis patients did not include a sufficient number of subjects aged 65 and over to determine whether they respond differently from younger subjects. Other reported clinical experiences have not identified differences in response between the elderly and younger patients. In general, dose selection for an elderly patient should be cautious, usually starting at the low end of the dosing range, reflecting the greater frequency of decreased hepatic, renal, or cardiac function, and of concomitant disease or other drug therapy.

ADVERSE REACTIONS

Kidney, Liver, and Heart Transplantation

The principal adverse reactions of cyclosporine therapy are renal dysfunction, tremor, hirsutism, hypertension, and gum hyperplasia.

Hypertension

Hypertension, which is usually mild to moderate, may occur in approximately 50% of patients following renal transplantation and in most cardiac transplant patients.

Glomerular Capillary Thrombosis

Glomerular capillary thrombosis has been found in patients treated with cyclosporine and may progress to graft failure. The pathologic changes resembled those seen in the hemolytic-uremic syndrome and included thrombosis of the renal microvasculature, with platelet-fibrin thrombi occluding glomerular capillaries and afferent arterioles, microangiopathic hemolytic anemia, thrombocytopenia, and decreased renal function. Similar findings have been observed when other immunosuppressives have been employed post-transplantation.

Hypomagnesemia

Hypomagnesemia has been reported in some, but not all, patients exhibiting convulsions while on cyclosporine therapy. Although magnesium-depletion studies in normal subjects suggest that hypomagnesemia is associated with neurologic disorders, multiple factors, including hypertension, high dose methylprednisolone, hypocholesterolemia, and nephrotoxicity associated with high plasma concentrations of cyclosporine appear to be

related to the neurological manifestations of cyclosporine toxicity.

Clinical Studies

In controlled studies, the nature, severity, and incidence of the adverse events that were observed in 493 transplanted patients treated with cyclosporine capsules (modified) were comparable with those observed in 208 transplanted patients who received Sandimmune[®] in these same studies when the dosage of the two drugs was adjusted to achieve the same cyclosporine blood trough concentrations.

Based on the historical experience with Sandimmune[®], the following reactions occurred in 3% or greater of 892 patients involved in clinical trials of kidney, heart, and liver transplants.

	Patients	Cyclosporine Patients (Sandimmune®)			
Sandimmune®	⁰ Azathioprine	Kidney	Heart	Liver	
(N=227)	(N=228)	(N=705)	(N=112)	(N=75)	
%	%	%	%	%	
22	6	25	20		
32	6	25	38	37	
26	18	13	53	27	
4	< 1	2	< 1	0	
21	< 1	21	28	45	
6	8	2	2	1	
12	0	21	31	55	
3	1	1	=	5	
2	< 1	2	15	4	
	_		_		
				16	
3	< 1	3	4	8	
2	< 1	4	10	4	
~ 1	<i>-</i> 1	1	7	4	
~ 1	~ 1	-	,	-	
< 1	0	< 1	7	0	
	C C			Ū	
3	0	1	2	1	
< 1	0	4	0	4	
2	19	< 1	6	0	
< 1	0	1	6	1	
< 1	0	4	3	7	
< 1	0	< 1	4	3	
	(N=227) % 32 26 4 21 6 12 3 2 4 3 2 < 1 < 1 3 < 1 2 < 1 2 < 1	(N=227) (N=228) $\frac{\%}{8}$ $\frac{32}{6}$ $\frac{26}{4}$ $\frac{18}{<1}$ $\frac{21}{6}$ $\frac{18}{<1}$ $\frac{21}{6}$ $\frac{11}{8}$ $\frac{12}{3}$ $\frac{1}{1}$ $\frac{4}{3}$ $\frac{0}{<1}$ $\frac{4}{<}$ $\frac{0}{<1}$ $\frac{4}{<}$ $\frac{0}{<1}$ $\frac{4}{<}$ $\frac{0}{<1}$ $\frac{4}{<}$ $\frac{0}{<1}$ $\frac{2}{<}$ $\frac{19}{<}$ $\frac{2}{<}$ $\frac{19}{<}$ $\frac{1}{<}$ 0	(N=227)(N=228)(N=705) $\%$ $\%$ $\%$ 32 6 25 26 18 13 4 <1 2 21 <1 21 6 8 2 12 0 21 3 1 1 2 <1 2 4 0 9 3 <1 3 2 <1 4 <1 <1 4 <1 <1 4 <1 0 1 3 0 1 3 0 1 <1 0 4 2 19 <1 <1 0 4	(N=227)(N=228)(N=705) (N=112) $\%$ $\%$ $\%$ $\%$ 32 6 25 38 26 18 13 53 4 <1 2 <1 21 <1 21 28 6 8 2 2 12 0 21 31 3 1 1 4 2 2 13 4 0 9 5 4 0 9 5 4 0 9 5 4 0 9 5 4 0 2 14 2 <1 4 10 <1 <1 4 7 3 0 1 2 1 0 4 0 2 19 <1 6 <1 0 4 3	

Among 705 kidney transplant patients treated with cyclosporine oral solution (Sandimmune[®]) in clinical trials, the reason for treatment discontinuation was renal toxicity in 5.4%, infection in 0.9%, lack of efficacy in 1.4%, acute tubular necrosis in 1%, lymphoproliferative disorders in 0.3%, hypertension in 0.3%, and other reasons in 0.7% of the patients.

The following reactions occurred in 2% or less of cyclosporine-treated patients: allergic reactions, anemia, anorexia, confusion, conjunctivitis, edema, fever, brittle fingernails, gastritis, hearing loss, hiccups, hyperglycemia, migraine (cyclosporine capsules (modified)), muscle pain, peptic ulcer, thrombocytopenia, tinnitus.

The following reactions occurred rarely: anxiety, chest pain, constipation, depression, hair breaking, hematuria, joint pain, lethargy, mouth sores, myocardial infarction, night sweats, pancreatitis, pruritus, swallowing difficulty, tingling, upper GI bleeding, visual

disturbance, weakness, weight loss.

Patients receiving immunosuppressive therapies, including cyclosporine and cyclosporine -containing regimens, are at increased risk of infections (viral, bacterial, fungal, parasitic). Both generalized and localized infections can occur. Pre-existing infections may also be aggravated. Fatal outcomes have been reported (*see* **WARNINGS**).

	Cyclosporine Treatment	Azathioprine with Steroids*
	(N=227)	(N=228)
Complication	% of Complications	% of Complications
Septicemia	5.3	4.8
Abscesses	4.4	5.3
Systemic Fungal Infection	2.2	3.9
Local Fungal Infection	7.5	9.6
Cytomegalovirus	4.8	12.3
Other Viral Infections	15.9	18.4
Urinary Tract Infections	21.1	20.2
Wound and Skin Infections	7.0	10.1
Pneumonia	6.2	9.2
*Some patients also received ALG.		

Postmarketing Experience, Kidney, Liver and Heart Transplantation

Hepatotoxicity

Cases of hepatotoxicity and liver injury, including cholestasis, jaundice, hepatitis and liver failure; serious and/or fatal outcomes have been reported (*see WARNINGS*, *Hepatotoxicity*).

Increased Risk of Infections

Cases of JC virus-associated progressive multifocal leukoencephalopathy (PML), sometimes fatal; and polyoma virus-associated nephropathy (PVAN), especially BK virus resulting in graft loss have been reported (*see WARNINGS*, *Polyoma Virus Infection*).

Headache, including Migraine

Cases of migraine have been reported. In some cases, patients have been unable to continue cyclosporine, however, the final decision on treatment discontinuation should be made by the treating physician following the careful assessment of benefits versus risks.

Pain of lower extremities

Isolated cases of pain of lower extremities have been reported in association with cyclosporine. Pain of lower extremities has also been noted as part of Calcineurin-Inhibitor Induced Pain Syndrome (CIPS) as described in the literature.

Rheumatoid Arthritis

The principal adverse reactions associated with the use of cyclosporine in rheumatoid arthritis are renal dysfunction (*see WARNINGS*), hypertension (*see PRECAUTIONS*), headache, gastrointestinal disturbances, and hirsutism/hypertrichosis.

In rheumatoid arthritis patients treated in clinical trials within the recommended dose range, cyclosporine therapy was discontinued in 5.3% of the patients because of hypertension and in 7% of the patients because of increased creatinine. These changes are usually reversible with timely dose decrease or drug discontinuation. The frequency and severity of serum creatinine elevations increase with dose and duration of cyclosporine therapy. These elevations are likely to become more pronounced without dose reduction or discontinuation.

The following adverse events occurred in controlled clinical trials:

	Cyclosporine capsules (modified)/Sandimmune® Rheumatoid Arthritis							
	Percentage of Patients with Adverse Events ≥3% in any Cyclosporine Treated Group							
		Studies Study 202	Study	Study	Study	Studies		
		651+652+2008 Study 302	654	654	302	651+652+2008		
Body	Droforrad Tarm	Sandimmune ^{®†} Sandimmune [®] Methotrexate		Methotrex	atecyclosporine capsu	lles,		

System	(N=269)	(N=155)	&Sandimmune®(N=74) ariaceou (N=73)	(moamea) (N=143)	ศลกลาก(เก=รกา)
Autonomic Nervous Sys	tem Disorders					
Flushing	2%	2%	3%	0%	5%	2%
Body As A Whole-Gener	al Disorders					
Accidental	0%	1%	10%	4%	4%	0%
Trauma						
Edema NOS*	5%	14%	12%	4%	10%	<1%
Fatigue	6%	3%	8%	12%	3%	7%
Fever	2%	3%	0%	0%	2%	4%
Influenza-like	<1%	6%	1%	0%	3%	2%
symptoms						
Pain	6%	9%	10%	15%	13%	4%
Rigors	1%	1%	4%	0%	3%	1%
Cardiovascular Disorder						
Arrhythmia	2%	5%	5%	6%	2%	1%
Chest Pain	4%	5%	1%	1%	6%	1%
Hypertension	8%	26%	16%	12%	25%	2%
Central and Peripheral N	ervous System [Disorders				
Dizziness	8%	6%	7%	3%	8%	3%
Headache	17%	23%	22%	11%	25%	9%
Migraine	2%	3%	0%	0%	3%	1%
Paresthesia	8%	7%	8%	4%	11%	1%
Tremor	8%	7%	7%	3%	13%	4%
Gastrointestinal System						
Abdominal Pain	15%	15%	15%	7%	15%	10%
Anorexia	3%	3%	1%	0%	3%	3%
Diarrhea	12%	12%	18%	15%	13%	8%
Dyspepsia	12%	12%	10%	8%	8%	4%
Flatulence						
Gastrointestinal	5%	5%	5%	4%	4%	1%
Disorder NOS*	0%	2%	1%	4%	4%	0%
Gingivitis	4%	3%	0%	4 % 0%	4 % 0%	1%
-		3% 4%	1%	3%	4%	1%
Gum Hyperplasia						
Nausea	23%	14%	24%	15%	18%	14%
Rectal	00/	20/	0.07	00/	7.0/	7.0/
Hemorrhage	0%	3%	0%	0%	1%	1%
Stomatitis	7%	5%	16%	12%	6%	8%
Vomiting	9%	8%	14%	7%	6%	5%
Hearing and Vestibular D	Disorders					
Ear Disorder	0%	5%	0%	0%	1%	0%
NOS*						
Metabolic and Nutritiona						
Hypomagnesem		4%	0%	0%	6%	0%
Musculosketal System D						
Arthropathy	0%	5%	0%	1%	4%	0%
Leg Cramps /						
Involuntary						
Muscle						
Contractions	2%	11%	11%	3%	12%	1%
Psychiatric Disorders						
Depression	3%	6%	3%	1%	1%	2%
Insomnia	4%	1%	1%	0%	3%	2%
Renal						
Creatinine	43%	39%	55%	19%	48%	13%
elevations ≥30%	45%	3970	55%	1970	40 %	1370
Creatinine	24%	18%	26%	8%	18%	3%
elevations ≥50%	2470	1070	20%	0 70	1070	570
Reproductive Disorders,	Female					
Leukorrhea	1%	0%	4%	0%	1%	0%
Menstrual						
Disorder	3%	2%	1%	0%	1%	1%
Respiratory System Disc	orders					
Bronchitis	1%	3%	1%	0%	1%	3%
Coughing	5%	3%	5%	7%	4%	4%
Dyspnea	5%	1%	3%	3%	1%	2%
Infection NOS*	9%	5%	0%	7%	3%	10%
Pharyngitis	3%	5%	5%	6%	4%	4%
			- • -			

	Pneumonia	1%	0%	4%	0%	1%	1%
	Rhinitis	0%	3%	11%	10%	1%	0%
	Sinusitis	4%	4%	8%	4%	3%	3%
	Upper Respiratory Tract	0%	14%	23%	15%	13%	0%
Skin ar	nd Appendages Dis	sorders					
	Alopecia	3%	0%	1%	1%	4%	4%
	Bullous Eruption	1%	0%	4%	1%	1%	1%
	Hypertrichosis	19%	17%	12%	0%	15%	3%
	Rash	7%	12%	10%	7%	8%	10%
	Skin Ulceration	1%	1%	3%	4%	0%	2%
Urinary	/ System Disorder	S					
	Dysuria	0%	0%	11%	3%	1%	2%
	Micturition						
	Frequency	2%	4%	3%	1%	2%	2%
	NPN, Increased	0%	19%	12%	0%	18%	0%
	Urinary Tract Infection	0%	3%	5%	4%	3%	0%
Vascul	ar (Extracardiac) [Disorders					
	Purpura	3%	4%	1%	1%	2%	0%
[†] Includ	es patients in 2.5	mg/kg/day dose	group only. *N	IOS=Not Otherwise Spe	cified.		

In addition, the following adverse events have been reported in 1% to <3% of the rheumatoid arthritis patients in the cyclosporine treatment group in controlled clinical trials.

Autonomic Nervous System: dry mouth, increased sweating

Body as a Whole: allergy, asthenia, hot flushes, malaise, overdose, procedure NOS*, tumor NOS*, weight decrease, weight increase

Cardiovascular: abnormal heart sounds, cardiac failure, myocardial infarction, peripheral ischemia

Central and Peripheral Nervous System: hypoesthesia, neuropathy, vertigo

Endocrine: goiter

Gastrointestinal: constipation, dysphagia, enanthema, eructation, esophagitis, gastric ulcer, gastritis, gastroenteritis, gingival bleeding, glossitis, peptic ulcer, salivary gland enlargement, tongue disorder, tooth disorder

Infection: abscess, bacterial infection, cellulitis, folliculitis, fungal infection, herpes simplex, herpes zoster, renal abscess, moniliasis, tonsillitis, viral infection

Hematologic: anemia, epistaxis, leukopenia, lymphadenopathy

Liver and Biliary System: bilirubinemia

Metabolic and Nutritional: diabetes mellitus, hyperkalemia, hyperuricemia, hypoglycemia

Musculoskeletal System: arthralgia, bone fracture, bursitis, joint dislocation, myalgia, stiffness, synovial cyst, tendon disorder

Neoplasms: breast fibroadenosis, carcinoma

Psychiatric: anxiety, confusion, decreased libido, emotional lability, impaired concentration, increased libido, nervousness, paroniria, somnolence

Reproductive (Female): breast pain, uterine hemorrhage

Respiratory System: abnormal chest sounds, bronchospasm

Skin and Appendages: abnormal pigmentation, angioedema, dermatitis, dry skin, eczema, nail disorder, pruritus, skin disorder, urticaria

Special Senses: abnormal vision, cataract, conjunctivitis, deafness, eye pain, taste perversion, tinnitus, vestibular disorder

Urinary System: abnormal urine, hematuria, increased BUN, micturition urgency, nocturia, polyuria, pyelonephritis, urinary incontinence

*NOS=Not Otherwise Specified

Psoriasis

The principal adverse reactions associated with the use of cyclosporine in patients with psoriasis are renal dysfunction, headache, hypertension, hypertriglyceridemia, hirsutism/hypertrichosis, paresthesia or hyperesthesia, influenza-like symptoms, nausea/vomiting, diarrhea, abdominal discomfort, lethargy, and musculoskeletal or joint

pain.

In psoriasis patients treated in US controlled clinical studies within the recommended dose range, cyclosporine therapy was discontinued in 1% of the patients because of hypertension and in 5.4% of the patients because of increased creatinine. In the majority of cases, these changes were reversible after dose reduction or discontinuation of cyclosporine.

There has been one reported death associated with the use of cyclosporine in psoriasis. A 27-year-old male developed renal deterioration and was continued on cyclosporine. He had progressive renal failure leading to death.

Frequency and severity of serum creatinine increases with dose and duration of cyclosporine therapy. These elevations are likely to become more pronounced and may result in irreversible renal damage without dose reduction or discontinuation.

Adverse Events	Dccurring in 3% or Mo Clinical	re of Psoriasis Patients Trials	in Controlled
Body System*	Preferred Term	Cyclosporine capsules (modified) (N=182)	Sandimmune® (N=185)
Infection or Potentia Infection	I	24.7%	24.3%
	Influenza-Like Symptoms	9.9%	8.1%
	Upper Respiratory Trac Infections	^t 7.7%	11.3%
Cardiovascular System		28.0%	25.4%
Urinary System	Hypertension**	27.5% 24.2%	25.4% 16.2%
Central and	Increased Creatinine	19.8%	15.7%
Peripheral Nervous System		26.4%	20.5%
	Headache Paresthesia	15.9% 7.1%	14.0% 4.8%
Musculoskeletal System		13.2%	8.7%
	Arthralgia	6.0%	1.1%
Body As a Whole- General		29.1%	22.2%
	Pain	4.4%	3.2%
Metabolic and Nutritional		9.3%	9.7%
Reproductive, Femal	e	8.5% (4 of 47 females)	11.5% (6 of 52 females)
Resistance Mechanism		18.7%	21.1%
Skin and Appendages		17.6%	15.1%
	Hypertrichosis	6.6%	5.4%
Respiratory System	Duonokoonoono	5.0%	6.5%
	Bronchospasm, Coughing, Dyspnea, Rhinitis	5.0%	4.9%
Psychiatric		5.0%	3.8%
Gastrointestinal System		19.8%	28.7%
	Abdominal Pain	2.7%	6.0%
	Diarrhea	5.0%	5.9%
	Dyspepsia	2.2%	3.2%
	Gum Hyperplasia	3.8%	6.0%
	Nausea	5.5%	5.9%
White cell and RES		4.4%	2.7%
*Total percentage of $\geq 160 \text{ mm Hg and/or}$		n **Newly occurring hyper	tension=SBP

The following events occurred in 1% to less than 3% of psoriasis patients treated with cyclosporine:

Cardiovascular: chest pain

Central and Peripheral Nervous System: appetite increased, insomnia, dizziness, nervousness, vertigo

Gastrointestinal: abdominal distention, constipation, gingival bleeding

Liver and Biliary System: hyperbilirubinemia

Neoplasms: skin malignancies [squamous cell (0.9%) and basal cell (0.4%) carcinomas]

Reticuloendothelial: platelet, bleeding, and clotting disorders, red blood cell disorder

Respiratory: infection, viral and other infection

Skin and Appendages: acne, folliculitis, keratosis, pruritus, rash, dry skin

Urinary System: micturition frequency

Vision: abnormal vision

Mild hypomagnesemia and hyperkalemia may occur but are asymptomatic. Increases in uric acid may occur and attacks of gout have been rarely reported. A minor and dose related hyperbilirubinemia has been observed in the absence of hepatocellular damage. Cyclosporine therapy may be associated with a modest increase of serum triglycerides or cholesterol. Elevations of triglycerides (>750 mg/dL) occur in about 15% of psoriasis patients; elevations of cholesterol (>300 mg/dL) are observed in less than 3% of psoriasis patients. Generally these laboratory abnormalities are reversible upon dose reduction or discontinuation of cyclosporine.

Postmarketing Experience, Psoriasis

Cases of transformation to erythrodermic psoriasis or generalized pustular psoriasis upon either withdrawal or reduction of cyclosporine in patients with chronic plaque psoriasis have been reported.

OVERDOSAGE

There is a minimal experience with cyclosporine overdosage. Forced emesis and gastric lavage can be of value up to 2 hours after administration of cyclosporine capsules (modified). Transient hepatotoxicity and nephrotoxicity may occur which should resolve following drug withdrawal. Oral doses of cyclosporine up to 10 g (about 150 mg/kg) have been tolerated with relatively minor clinical consequences, such as vomiting, drowsiness, headache, tachycardia and, in a few patients, moderately severe, reversible impairment of renal function. However, serious symptoms of intoxication have been reported following accidental parenteral overdosage with cyclosporine in premature neonates. General supportive measures and symptomatic treatment should be followed in all cases of overdosage. Cyclosporine is not dialyzable to any great extent, nor is it cleared well by charcoal hemoperfusion. The oral dosage at which half of experimental animals are estimated to die is 31 times, 39 times, and >54 times the human maintenance dose for transplant patients (6 mg/kg; corrections based on body surface area) in mice, rats, and rabbits.

DOSAGE AND ADMINISTRATION

Cyclosporine capsules (modified) has increased bioavailability in comparison to Sandimmune[®]. Cyclosporine capsules (modified) and Sandimmune[®] are not bioequivalent and cannot be used interchangeably without physician supervision.

The daily dose of cyclosporine capsules (modified) should always be given in two divided doses (BID). It is recommended that cyclosporine capsules (modified) be administered on a consistent schedule with regard to time of day and relation to meals. Grapefruit and grapefruit juice affect metabolism, increasing blood concentration of cyclosporine, thus should be avoided.

Specific Populations

Renal Impairment in Kidney, Liver, and Heart Transplantation

Cyclosporine undergoes minimal renal elimination and its pharmacokinetics do not appear to be significantly altered in patients with end-stage renal disease who receive routine hemodialysis treatments (see <u>CLINICAL PHARMACOLOGY</u>). However, due to its nephrotoxic potential (see <u>WARNINGS</u>), careful monitoring of renal function is recommended; cyclosporine dosage should be reduced if indicated (see<u>WARNINGS</u> and <u>PRECAUTIONS</u>).

Renal Impairment in Rheumatoid Arthritis and Psoriasis

Patients with impaired renal function should not receive cyclosporine (*see* **CONTRAINDICATIONS**, **WARNINGS** and **PRECAUTIONS**).

Hepatic Impairment

The clearance of cyclosporine may be significantly reduced in severe liver disease patients (*see <u>CLINICAL PHARMACOLOGY</u>*). Dose reduction may be necessary in patients with severe liver impairment to maintain blood concentrations within the recommended target range (*see <u>WARNINGS</u>* and <u>PRECAUTIONS</u>).

Newly Transplanted Patients

The initial oral dose of cyclosporine capsules (modified) can be given 4 to 12 hours prior to transplantation or be given postoperatively. The initial dose of cyclosporine capsules (modified) varies depending on the transplanted organ and the other immunosuppressive agents included in the immunosuppressive protocol. In newly transplanted patients, the initial oral dose of cyclosporine capsules (modified) is the same as the initial oral dose of Sandimmune[®]. Suggested initial doses are available from the results of a 1994 survey of the use of Sandimmune[®] in US transplant centers. The mean \pm SD initial doses were 9 ± 3 mg/kg/day for renal transplant patients (75 centers), 8 ± 4 mg/kg/day for liver transplant patients (30 centers), and 7 ± 3 mg/kg/day for heart transplant patients (24 centers). Total daily doses were divided into two equal daily doses. The cyclosporine capsules (modified) dose is subsequently adjusted to achieve a pre-defined cyclosporine blood concentration (see Blood Concentration Monitoring in Transplant Patients, below). If cyclosporine trough blood concentrations are used, the target range is the same for cyclosporine capsules (modified) as for Sandimmune[®]. Using the same trough concentration target range for cyclosporine capsules (modified) as for Sandimmune[®] results in greater cyclosporine exposure when cyclosporine capsules (modified) is administered (see *Pharmacokinetics*, **Absorption**). Dosing should be titrated based on clinical assessments of rejection and tolerability. Lower cyclosporine capsules (modified) doses may be sufficient as maintenance therapy.

Adjunct therapy with adrenal corticosteroids is recommended initially. Different tapering dosage schedules of prednisone appear to achieve similar results. A representative dosage schedule based on the patient's weight started with 2 mg/kg/day for the first 4 days tapered to 1 mg/kg/day by 1 week, 0.6 mg/kg/day by 2 weeks, 0.3 mg/kg/day by 1 month, and 0.15 mg/kg/day by 2 months and thereafter as a maintenance dose. Steroid doses may be further tapered on an individualized basis depending on status of patient and function of graft. Adjustments in dosage of prednisone must be made according to the clinical situation.

Conversion from Sandimmune $^{\rm to}$ to cyclosporine capsules (modified) in Transplant Patients

In transplanted patients who are considered for conversion to cyclosporine capsules (modified) from Sandimmune[®], cyclosporine capsules (modified) should be started with the same daily dose as was previously used with Sandimmune[®] (1:1 dose conversion). The cyclosporine capsules (modified) dose should subsequently be adjusted to attain the pre-conversion cyclosporine blood trough concentration. Using the same trough concentration target range for cyclosporine capsules (modified) as for Sandimmune[®] results in greater cyclosporine exposure when cyclosporine capsules (modified) is administered (*see <u>Pharmacokinetics</u>, Absorption*). Patients with suspected poor absorption of Sandimmune[®] require different dosing strategies (*see <u>Transplant</u> Patients with Poor Absorption of Sandimmune[®]*, below). In some patients, the increase in blood trough concentration is more pronounced and may be of clinical significance.

Until the blood trough concentration attains the pre-conversion value, it is strongly recommended that the cyclosporine blood trough concentration be monitored every 4 to 7 days after conversion to cyclosporine capsules (modified). In addition, clinical safety parameters such as serum creatinine and blood pressure should be monitored every two weeks during the first two months after conversion. If the blood trough concentrations are outside the desired range and/or if the clinical safety parameters worsen, the dosage of cyclosporine capsules (modified) must be adjusted accordingly.

Transplant Patients with Poor Absorption of Sandimmune®

Patients with lower than expected cyclosporine blood trough concentrations in relation to the oral dose of Sandimmune[®] may have poor or inconsistent absorption of cyclosporine from Sandimmune[®]. After conversion to cyclosporine capsules (modified), patients tend to have higher cyclosporine concentrations. **Due to the increase in bioavailability of cyclosporine following conversion to cyclosporine capsules** (modified), the cyclosporine blood trough concentration may exceed the target range. Particular caution should be exercised when converting **patients to cyclosporine capsules (modified) at doses greater than 10 mg/kg/day.** The dose of cyclosporine capsules (modified) should be titrated individually based on cyclosporine trough concentrations, tolerability, and clinical response. In this population the cyclosporine blood trough concentration should be measured more frequently, at least twice a week (daily, if initial dose exceeds 10 mg/kg/day) until the concentration stabilizes within the desired range.

Rheumatoid Arthritis

The initial dose of cyclosporine capsules (modified) is 2.5 mg/kg/day, taken twice daily as a divided (BID) oral dose. Salicylates, NSAIDS, and oral corticosteroids may be continued (see <u>WARNINGS</u> and <u>PRECAUTIONS</u>, <u>Drug Interactions</u>). Onset of action generally occurs between 4 and 8 weeks. If insufficient clinical benefit is seen and tolerability is good (including serum creatinine less than 30% above baseline), the dose may be increased by 0.5 to 0.75 mg/kg/day after 8 weeks and again after 12 weeks to a maximum of 4 mg/kg/day. If no benefit is seen by 16 weeks of therapy, cyclosporine capsules (modified) therapy should be discontinued.

Dose decreases by 25% to 50% should be made at any time to control adverse events, e.g., hypertension elevations in serum creatinine (30% above patient's pretreatment level) or clinically significant laboratory abnormalities (*see* **WARNINGS** and **PRECAUTIONS**).

If dose reduction is not effective in controlling abnormalities or if the adverse event or abnormality is severe, cyclosporine capsules (modified) should be discontinued. The same initial dose and dosage range should be used if cyclosporine capsules (modified) is combined with the recommended dose of methotrexate. Most patients can be treated with cyclosporine capsules (modified) doses of 3 mg/kg/day or below when combined with methotrexate doses of up to 15 mg/week (*see CLINICAL PHARMACOLOGY*, *Clinical Trials*).

There is limited long-term treatment data. Recurrence of rheumatoid arthritis disease activity is generally apparent within 4 weeks after stopping cyclosporine.

Psoriasis

The initial dose of cyclosporine capsules (modified) should be 2.5 mg/kg/day. Cyclosporine capsules (modified) should be taken twice daily, as a divided (1.25 mg/kg BID) oral dose. Patients should be kept at that dose for at least 4 weeks, barring adverse events. If significant clinical improvement has not occurred in patients by that time, the patient's dosage should be increased at 2-week intervals. Based on patient response, dose increases of approximately 0.5 mg/kg/day should be made to a maximum of 4 mg/kg/day.

Dose decreases by 25% to 50% should be made at any time to control adverse events, e.g., hypertension, elevations in serum creatinine (\geq 25% above the patient's pretreatment level), or clinically significant laboratory abnormalities. If dose reduction is not effective in controlling abnormalities, or if the adverse event or abnormality is severe, cyclosporine capsules (modified) should be discontinued (*see* <u>Special</u> <u>Monitoring of Psoriasis Patients</u>).

Patients generally show some improvement in the clinical manifestations of psoriasis in 2 weeks. Satisfactory control and stabilization of the disease may take 12 to 16 weeks to achieve. Results of a dose-titration clinical trial with cyclosporine indicate that an improvement of psoriasis by 75% or more (based on PASI) was achieved in 51% of the patients after 8 weeks and in 79% of the patients after 16 weeks.

Treatment should be discontinued if satisfactory response cannot be achieved after 6 weeks at 4 mg/kg/day or the patient's maximum tolerated dose. Once a patient is adequately controlled and appears stable the dose of cyclosporine capsules (modified) should be lowered, and the patient treated with the lowest dose that maintains an adequate response (this should not necessarily be total clearing of the patient). In clinical trials, cyclosporine doses at the lower end of the recommended dosage range were effective in maintaining a satisfactory response in 60% of the patients. Doses below 2.5 mg/kg/day may also be equally effective.

Upon stopping treatment with cyclosporine, relapse will occur in approximately 6 weeks (50% of the patients) to 16 weeks (75% of the patients). In the majority of patients rebound does not occur after cessation of treatment with cyclosporine. Thirteen cases of transformation of chronic plaque psoriasis to more severe forms of psoriasis have been reported. There were 9 cases of pustular and 4 cases of erythrodermic psoriasis. Long term experience with cyclosporine capsules (modified) in psoriasis patients is limited and continuous treatment for extended periods greater than one year is not recommended. Alternation with other forms of treatment should be considered in the long term management of patients with this life long disease.

Blood Concentration Monitoring in Transplant Patients

Transplant centers have found blood concentration monitoring of cyclosporine to be an essential component of patient management. Of importance to blood concentration analysis are the type of assay used, the transplanted organ, and other immunosuppressant agents being administered. While no fixed relationship has been established, blood concentration monitoring may assist in the clinical evaluation of

rejection and toxicity, dose adjustments, and the assessment of compliance.

Various assays have been used to measure blood concentrations of cyclosporine. Older studies using a nonspecific assay often cited concentrations that were roughly twice those of the specific assays. Therefore, comparison between concentrations in the published literature and an individual patient concentration using current assays must be made with detailed knowledge of the assay methods employed. Current assay results are also not interchangeable and their use should be guided by their approved labeling. A discussion of the different assay methods is contained in Annals of Clinical Biochemistry 1994;31:420 to 446. While several assays and assay matrices are available, there is a consensus that parent-compound-specific assays correlate best with clinical events. Of these, HPLC is the standard reference, but the monoclonal antibody RIAs and the monoclonal antibody FPIA offer sensitivity, reproducibility, and convenience. Most clinicians base their monitoring on trough cyclosporine concentrations. Applied Pharmacokinetics, Principles of Therapeutic Drug Monitoring (1992) contains a broad discussion of cyclosporine pharmacokinetics and drug monitoring techniques. Blood concentration monitoring is not a replacement for renal function monitoring or tissue biopsies.

HOW SUPPLIED

Cyclosporine capsules, USP (modified) (Soft Gelatin Capsules)

25 mg

An oval, opaque grey colored soft gel capsule filled with liquid, printed with "C25" in black ink across one side.

Packages of 30 unit-dose blisters (NDC 60505-4630-3).

50 mg

An oblong, opaque off-white colored soft gel capsule filled with liquid, printed with "C50" in black ink across one side.

Packages of 30 unit-dose blisters (NDC 60505-4631-3).

100 mg

An oblong opaque grey colored soft gel capsule filled with liquid, printed with "C100" in black ink across one side.

Packages of 30 unit-dose blisters (NDC 60505-4632-3).

Store and Dispense

Store at 20°C to 25°C (68°F to 77°F); excursions permitted to 15°C to 30°C (59°F to 86°F) [see USP Controlled Room Temperature].

Dispense in original unit-dose container.

Cyclosporine Capsules, USP (MODIFIED) (Soft Gelatin Capsules)

All registered trademarks in this document are the property of their respective owners.

Manufactured by Manufactured for

Catalent Ontario Limited Apotex Corp.Windsor, OntorioWeston, FloridaCanada N9C 3R5USA 33326

Revised: November 2023

Revision: 4

PRINCIPAL DISPLAY PANEL - 25 mg

Representative sample of the labeling (See HOW SUPPLIED section for complete listing)


APOTEX CORP. NDC 60505-4630-3

Cyclosporine Capsules, USP

25 mg

Rx

30 count



PRINCIPAL DISPLAY PANEL - 50 mg


Representative sample of the labeling (SeeHOW SUPPLIED section for complete listing)

APOTEX CORP. NDC 60505-4631-3

CycloSPORINE Capsules, USP Modified 50 mg

Rx

30 count



PRINCIPAL DISPLAY PANEL-100 mg

Representative sample of the labeling (See HOW SUPPLIED section for complete listing)


APOTEX CORP. NDC 60505-4632-3

Cyclosporine Capsules, USP

100 mg

Rx

30 count



CYCLOSPORINE	., 1410	DFIED				
cyclosporine capsule,	liquid fi	lled				
Product Informat	ion					
Product Type		HUMAN PRESCRIPTION DRUG	Item Coo	de (Source)	NDC:6	0505-4630
Route of Administrat	tion	ORAL				
Active Ingredient/	Active	Moiety				
	Ingro	edient Name		Basis of Stre	ength	Strength
CYCLOSPORINE (UNII: 8	3HN0GTJ6	D) (CYCLOSPORINE - UNII:83HN00	GTJ6D)	CYCLOSPORINE		25 mg
Inactive Ingredien	nts					
		Ingredient Name				Strength
HYDROLYZED PORCINE	COLLAG	EN (ENZYMATIC; 3000 MW) (U	NII: 0K9R945	73C)		
PROPYLENE GLYCOL M	ONOLAU	RATE (UNII: 668Z5835Z3)				
TITANIUM DIOXIDE (UNI	I: 15FIX9V	′2JP)				
POLYOXYL 35 CASTOR	OIL (UNII	6D4M1DAL6O)				
GLYCERIN (UNII: PDC6A3	C0OX)					
POLYETHYLENE GLYCO						
FERROSOFERRIC OXIDE	(UNII: XI	40M87F357)				
PROPYLENE GLYCOL (U						
HYPROMELLOSE 2910	(15000 N	IPA.S) (UNII: 288VBX44JC)				
Product Characte	ristics					
		que grey) S	core		no so	ore

Fla	avor	Imp	orint Code	C25
Contains				
Pa	ackaging			
#	Item Code	Package Description	Marketing Start Date	Marketing End Date
1	NDC:60505- 4630-3	30 in 1 CARTON	11/05/2019	
1		10 in 1 BLISTER PACK; Type 0: Not a Combination Product		
Μ	larketing	Information		
	Marketing Category	Application Number or Monograph Citation	Marketing Start Date	Marketing End Date
AN	DA	ANDA210721	11/05/2019	

Ρ	roduct Info	rmation								
P	oduct Type		HUMAN PRESCRIPTION DRUG	Item Co	de (Source)	NDC:6	0505-4631			
	oute of Admin	istration	ORAL							
A	tive Ingred	ient/Active	Moiety							
		Ingre	edient Name		Basis of St	rength	Streng			
c٦		UNII: 83HN0GTJ6	D) (CYCLOSPORINE - UNII:83HN0G	TJ6D)	CYCLOSPORINE	1	50 mg			
In	active Ingre	edients								
Ingredient Name										
Ingredient Name Strength HYDROLYZED PORCINE COLLAGEN (ENZYMATIC; 3000 MW) (UNII: 0K9R94573C)										
			RATE (UNII: 668Z5835Z3)							
	LYOXYL 35 CA	•	6D4M1DAL6O)							
	YCERIN (UNII: P	GLYCERIN (UNII: PDC6A3C0OX)								
POLYETHYLENE GLYCOL 400 (UNII: B697894SGQ)										
PR	OPYLENE GLYC	OL (UNII: 6DC9	Q167V3)							
PR Fe	OPYLENE GLYC RROSOFERRIC	OL (UNII: 6DC90 OXIDE (UNII: XN	Q167V3)							
PR FE	OPYLENE GLYC RROSOFERRIC	OL (UNII: 6DC90 OXIDE (UNII: XN	Q167V3) 10M87F357)							
PR FE HY	OPYLENE GLYC RROSOFERRIC	OL (UNII: 6DC90 OXIDE (UNII: XN 2910 (15000 M	Q167V3) 10M87F357)							
PR FE HY	OPYLENE GLYC RROSOFERRIC 'PROMELLOSE	OL (UNII: 6DC90 OXIDE (UNII: XN 2910 (15000 M	Q167V3) 10M87F357) IPA.S) (UNII: 288VBX44JC)	Score		no s	core			
PR FE HY PI Co	OPYLENE GLYC RROSOFERRIC 'PROMELLOSE : 'Oduct Char	OL (UNII: 6DC90 OXIDE (UNII: XN 2910 (15000 M acteristics	Q167V3) 10M87F357) IPA.S) (UNII: 288VBX44JC)	Score Size		no s 18m				
PR FE HY PI Cc Sł	OPYLENE GLYC RROSOFERRIC PROMELLOSE roduct Char	COL (UNII: 6DC90 OXIDE (UNII: XM 2910 (15000 M acteristics WHITE (Opaq	Q167V3) 10M87F357) IPA.S) (UNII: 288VBX44JC)		Code		ım			
PR FE HY Co SP Fla	OPYLENE GLYC RROSOFERRIC PROMELLOSE roduct Char llor ape	COL (UNII: 6DC90 OXIDE (UNII: XM 2910 (15000 M acteristics WHITE (Opaq	Q167V3) 10M87F357) IPA.S) (UNII: 288VBX44JC)	Size	Code	18m	ım			
PR FE HY Co SP Fl	OPYLENE GLYC RROSOFERRIC PROMELLOSE roduct Char lor lape avor	COL (UNII: 6DC90 OXIDE (UNII: XM 2910 (15000 M acteristics WHITE (Opaq	Q167V3) 10M87F357) IPA.S) (UNII: 288VBX44JC)	Size	Code	18m	ım			
PR FE HY Cc Sh Fla	OPYLENE GLYC RROSOFERRIC PROMELLOSE roduct Char lor lape avor	COL (UNII: 6DC90 OXIDE (UNII: XM 2910 (15000 M acteristics WHITE (Opaq	Q167V3) 10M87F357) IPA.S) (UNII: 288VBX44JC)	Size Imprint		18m C50	nm			
	OPYLENE GLYC RROSOFERRIC PROMELLOSE roduct Char olor hape avor ntains	COL (UNII: 6DC9 OXIDE (UNII: XM 2910 (15000 M acteristics WHITE (Opaq CAPSULE	Q167V3) 10M87F357) IPA.S) (UNII: 288VBX44JC)	Size Imprint Marke	Code eting Start Date	18m C50 Marke	ım			
PR FE HY CC Sh Fla CC Pa #	OPYLENE GLYC RROSOFERRIC PROMELLOSE toduct Char olor ape avor ontains ackaging	COL (UNII: 6DC9 OXIDE (UNII: XM 2910 (15000 M acteristics WHITE (Opaq CAPSULE	2167V3) 10M87F357) IPA.S) (UNII: 288VBX44JC) ue off-white) ckage Description	Size Imprint Marke	eting Start Date	18m C50 Marke	nm eting End			
PR FE N CC SI FI CC Pi #	OPYLENE GLYC RROSOFERRIC PROMELLOSE for lor ape avor ontains ackaging Item Code NDC:60505-	COL (UNII: 6DC90 OXIDE (UNII: XM 2910 (15000 M acteristics WHITE (Opaq CAPSULE Pa 30 in 1 CARTOI	2167V3) 10M87F357) IPA.S) (UNII: 288VBX44JC) ue off-white) ckage Description	Size Imprint Marke	eting Start Date	18m C50 Marke	nm eting End			
PR FE N CC SI FI CC Pi #	OPYLENE GLYC RROSOFERRIC PROMELLOSE Toduct Char olor ape avor ontains ackaging Item Code NDC:60505-	COL (UNII: 6DC9 OXIDE (UNII: XN 2910 (15000 M ACTERISTICS WHITE (Opaq CAPSULE 30 in 1 CARTOL 5 in 1 BLISTER	Q167V3) 10M87F357) IPA.S) (UNII: 288VBX44JC) ue off-white) ckage Description	Size Imprint Marke	eting Start Date	18m C50 Marke	nm eting End			
PR FE HY CC SI FI CC P T 1	OPYLENE GLYC RROSOFERRIC PROMELLOSE Toduct Char olor ape avor ontains ackaging Item Code NDC:60505-	COL (UNII: 6DC9 OXIDE (UNII: XM 2910 (15000 M acteristics WHITE (Opaq CAPSULE 30 in 1 CARTOI 5 in 1 BLISTER Product	Q167V3) 10M87F357) IPA.S) (UNII: 288VBX44JC) ue off-white) ckage Description N PACK; Type 0: Not a Combination	Size Imprint Marke	eting Start Date	18m C50 Marke	nm eting End			
PR FE HY CC Sh Fli CC Pi # 1	OPYLENE GLYC RROSOFERRIC PROMELLOSE for lape avor ontains ackaging item Code NDC:60505- 4631-3	COL (UNII: 6DC90 OXIDE (UNII: XM 2910 (15000 M CAPSULE CAPSULE 30 in 1 CARTON 5 in 1 BLISTER Product	Q167V3) 10M87F357) IPA.S) (UNII: 288VBX44JC) ue off-white) ckage Description N PACK; Type 0: Not a Combination	Size Imprint Marke 11/05/202	eting Start Date	18m C50 Marke D	nm eting End			

CYCLOSPORINE, MODFIED	
cyclosporine capsule, liquid filled	

P								
-	roduct Infor	mation						
P	roduct Type		HUMAN PRESCRIPTION DRUG	Item Co	de (Source)	NDC:6	0505-4632	
Re	oute of Admin	istration	ORAL					
A	ctive Ingred	ient/Active	Moiety					
		Ingre	edient Name		Basis of St	ength	Strength	
C١	CLOSPORINE (U	JNII: 83HN0GTJ6	D) (CYCLOSPORINE - UNII:83HN0	GTJ6D)	CYCLOSPORINE		100 mg	
In	active Ingre	edients						
			Ingredient Name				Strength	
H١	DROLYZED POI	RCINE COLLAG	EN (ENZYMATIC; 3000 MW)	UNII: 0K9R945	73C)			
PR	OPYLENE GLYC	OL MONOLAU	RATE (UNII: 668Z5835Z3)					
τľ	TANIUM DIOXID	E (UNII: 15FIX9V	(2JP)					
POLYOXYL 35 CASTOR OIL (UNII: 6D4M1DAL6O)								
GL	YCERIN (UNII: PI	DC6A3C0OX)						
PC	DLYETHYLENE G	LYCOL 400 (U	NII: B697894SGQ)					
	RROSOFERRIC							
PR	OPYLENE GLYC	OL (UNII: 6DC9	Q167V3)					
н	PROMELLOSE	2910 (12000 k	1PA.S) (UNII: 288VBX44JC)					
P	roduct Char	acteristics						
	olor	GRAY (Opa	que Grav)	Score		no so	ore	
	nape	CAPSULE		Size		21mm		
	avor			Imprint Code		C100		
	ontains					0100		
	, inclumine							
P	ackaging							
				Marke	ting Start	Marke	ting End	
#	Item Code	Pa	ckage Description		Marketing Start Date		Marketing End Date	
	NDC:60505- 4632-3 30 in 1 CARTON			11/05/2019				
1		30 in 1 CARTO	N	11/05/20	19			
1 1			N PACK; Type 0: Not a Combinatic		19			
_		6 in 1 BLISTER			9			
1		6 in 1 BLISTER Product	PACK; Type 0: Not a Combinatio					
1	4632-3 larketing Marketing	6 in 1 BLISTER Product	PACK; Type 0: Not a Combinatio	on l	eting Start Date		eting End Date	
1 M	4632-3	6 in 1 BLISTER Product	PACK; Type 0: Not a Combination	on l	eting Start Date			

Labeler - Apotex Corp. (845263701)

Revised: 9/2024

Apotex Corp.