NEOSTIGMINE METHYLSULFATE- neostigmine methylsulfate injection, solution

Fresenius Kabi USA, LLC

HIGHLIGHTS OF PRESCRIBING INFORMATION These highlights do not include all the information needed to use NEOSTIGMINE METHYLSULFATE injection safely and effectively. See full prescribing information for NEOSTIGMINE METHYLSULFATE injection.

NEOSTIGMINE METHYLSULFATE injection, for intravenous use

Initial U.S. Approval: 1939

INDICATIONS AND USAGE
Neostigmine Methylsulfate, a cholinesterase inhibitor, is indicated for reversal of the effects of
nondepolarizing neuromuscular blocking agents (NMBA) after surgery (1).

----- DOSAGE AND ADMINISTRATION

<u>Dosage</u>

- Should be administered by trained healthcare providers (2.1)
- Recommend use of a peripheral nerve stimulator to determine whether neostigmine methylsulfate should be administered and to monitor recovery from neuromuscular blockade (2.1).
- Recommended dosage range is 0.03 mg/kg to 0.07mg/kg for reversing nondepolarizing neuromuscular block when administered with an anticholinergic agent (atropine or glycopyrrolate) (2.2, 2.3, 2.4)
 - For reversal of NMBAs with shorter half-lives, when first twitch response is substantially greater than 10% of baseline, or when a second twitch is present: 0.03 mg/kg by intravenous route (2.2)
 - For reversal of NMBAs with longer half-lives or when first twitch response is close to 10% of baseline: 0.07 mg/kg by intravenous route (2.2)
- Maximum total dosage is 0.07 mg/kg or up to a total of 5 mg (whichever is less) (2.2)
- An anticholinergic agent, e.g., atropine sulfate or glycopyrrolate, should be administered prior to or concomitantly with neostigmine methylsulfate (2.4)

Dose of Anticholinergic Agent (atropine or glycopyrrolate)

• Administer atropine sulfate (~15 mcg/kg) or glycopyrrolate (~10 mcg/kg) intravenously either several minutes before or concomitantly with neostigmine methylsulfate (using separate syringes) (2.4)

DOSAGE FORMS AND STRENGTHS
Injection: 0.5 mg/mL and 1 mg/mL solution in 10 mL multiple does vial in packages of 10 vials (3)

- Hypersensitivity to neostigmine (4)
- Peritonitis or mechanical obstruction of urinary or intestinal tracts (4)

------ WARNINGS AND PRECAUTIONS ------

- <u>Bradycardia</u>: Atropine or glycopyrrolate should be administered prior to administration of neostigmine methylsulfate injection to lessen risk of bradycardia (5.1)
- <u>Coexisting Conditions</u>: patients with known cardiac disease, cardiac arrhythmias, or recent coronary artery occlusion may be particularly sensitive to the hemodynamic effects of neostigmine; their blood pressure and electrocardiogram should be continuously monitored with the initiation of neostigmine treatment and for a duration sufficient to assure hemodynamic stability. (5.2)
- <u>Neuromuscular Dysfunction</u>: Can occur if large doses of neostigmine methylsulfate are administered when there is minimal neuromuscular blockade; reduce the dose if recovery from neuromuscular blockade is nearly complete. (5.4)

The most common adverse reactions include bradycardia and nausea and vomiting. (6)

To report SUSPECTED ADVERSE REACTIONS, contact Fresenius Kabi USA, LLC at 1-800-551-

7176 or FDA at 1-800-FDA-1088 or www.fda.gov/medwatch .

Pregnancy: No human data and limited animal exist. Use only if clearly needed. (8)

Revised: 6/2022

FULL PRESCRIBING INFORMATION: CONTENTS*

1 INDICATIONS AND USAGE

2 DOSAGE AND ADMINISTRATION

- 2.1 Important Dosage and Administration Instructions
- 2.2 Recommended Dosage in Adults
- 2.3 Recommended Dosage in Pediatric Patients including Neonates
- 2.4 Concomitant or Pre-Administration of Anticholinergic Agents

3 DOSAGE FORMS AND STRENGTHS

4 CONTRAINDICATIONS

5 WARNINGS AND PRECAUTIONS

- 5.1 Bradycardia
- 5.2 Cardiovascular Complications
- 5.3 Hypersensitivity (Anaphylaxis)
- 5.4 Neuromuscular Dysfunction
- 5.5 Cholinergic Crisis

6 ADVERSE REACTIONS

- 6.1 Clinical Trial Experience
- 6.2 Post-Marketing Experience

7 DRUG INTERACTIONS

- 7.1 Depolarizing Muscle relaxants
- 7.2 Antibiotics

8 USE IN SPECIFIC POPULATIONS

- 8.1 Pregnancy-
- 8.2 Lactation
- 8.4 Pediatric Use
- 8.5 Geriatric Use
- 8.6 Renal Impairment
- 8.7 Hepatic Impairment

10 OVERDOSAGE

11 DESCRIPTION

12 CLINICAL PHARMACOLOGY

- 12.1 Mechanism of Action-
- 12.2 Pharmacodynamics
- 12.3 Pharmacokinetics

13 NONCLINICAL TOXICOLOGY

13.1 Carcinogenesis, Mutagenesis, Impairment of Fertility

14 CLINICAL STUDIES

16 HOW SUPPLIED/STORAGE AND HANDLING

* Sections or subsections omitted from the full prescribing information are not listed.

FULL PRESCRIBING INFORMATION

1 INDICATIONS AND USAGE

Neostigmine Methylsulfate Injection, a cholinesterase inhibitor, is indicated for reversal of the effects of nondepolarizing neuromuscular blocking agents (NMBA) after surgery.

2 DOSAGE AND ADMINISTRATION

2.1 Important Dosage and Administration Instructions

- Neostigmine should be administered by trained healthcare providers familiar with the use, actions, characteristics, and complications of neuromuscular blocking agents (NMBA) and neuromuscular block reversal agents.
- Prior to Neostigmine Methylsulfate Injection administration and up until complete recovery of normal ventilation, the patient should be well ventilated and a patent airway maintained.
- Use a peripheral nerve stimulator capable of delivering a train-of-four (TOF) stimulus to evaluate the extent of recovery of neuromuscular function, and to determine the time of the first dose and the need for additional doses of Neostigmine Methylsulfate Injection.
- Prior to the administration of Neostigmine Methylsulfate Injection, there must be a twitch response to the first stimulus in the TOF of at least 10% of its baseline level (i.e., the response prior to NMBA administration).
- Dose selection should be based on the extent of spontaneous recovery at time of injection, half-life of the neuromuscular blocking agent (NMBA) to be reversed, and need for rapid NMBA reversal.
- Patients should continue to be monitored for adequacy of reversal of the effect of NMBAs for a period of time that would assure full recovery based on the patient's medical condition and the pharmacokinetics of neostigmine and the NMBA used.
- Neostigmine Methylsulfate Injection is administered by intravenous bolus injection. Additional, carefully adjusted bolus doses are administered according to the patient's response.
- An anticholinergic agent (e.g., atropine or glycopyrrolate) should be administered prior to or concomitantly with Neostigmine Methylsulfate Injection [*see Dosage and Administration (2.4), Warnings and Precautions (5.5)*].
- TOF monitoring alone should not be relied upon to determine the adequacy of reversal of neuromuscular blockade. Satisfactory recovery should be judged by the patient's ability to maintain a patent airway, adequacy of ventilation, and skeletal muscle tone.

2.2 Recommended Dosage in Adults

- The recommended dose range of Neostigmine Methylsulfate Injection is 0.03 mg/kg to 0.07 mg/kg administered as an intravenous bolus.
- A dose less than 0.04 mg/kg is recommended for reversal of the effect of NMBAs with shorter half-lives (e.g., rocuronium), or when the first twitch response to the TOF stimulus is substantially greater than 10% of baseline, or when a second twitch is present.

- A dose of 0.07 mg/kg is recommended for the reversal of the effect of NMBAs with longer half-lives (e.g., vecuronium or pancuronium), or when first twitch response is not substantially greater than 10% of baseline, or if there is need for more rapid recovery.
- Additional doses may be required. The recommended maximum total dose is 0.07 mg/kg or up to a total of 5 mg, whichever is less.

2.3 Recommended Dosage in Pediatric Patients including Neonates

Adult guidelines should be followed when Neostigmine Methylsulfate Injection is administered to pediatric patients. Pediatric patients require Neostigmine Methylsulfate Injection doses similar to those for adult patients.

2.4 Concomitant or Pre-Administration of Anticholinergic Agents

An anticholinergic agent (e.g., atropine sulfate or glycopyrrolate) should be administered intravenously several minutes prior to or with Neostigmine Methylsulfate Injection administration using separate syringes. For bradycardic patients, the anticholinergic agent should be administered prior to Neostigmine Methylsulfate Injection.

3 DOSAGE FORMS AND STRENGTHS

Injection: 0.5 mg/mL and 1 mg/mL solution in 10 mL multiple-dose vials in package of 10 vials.

4 CONTRAINDICATIONS

Neostigmine is contraindicated in patients with:

- known hypersensitivity to neostigmine methylsulfate (known hypersensitivity reactions have included urticaria, angioedema, erythema multiforme, generalized rash, facial swelling, peripheral edema, pyrexia, flushing, hypotension, bronchospasm, bradycardia and anaphylaxis).
- peritonitis or mechanical obstruction of the urinary or intestinal tracts.

5 WARNINGS AND PRECAUTIONS

5.1 Bradycardia

Neostigmine has been associated with bradycardia. An anticholinergic agent, (e.g., atropine sulfate or glycopyrrolate) should be administered prior to Neostigmine Methylsulfate Injection administration to lessen the risk of bradycardia [*see Dosage and Administration (2.4)*].

5.2 Cardiovascular Complications

Cardiac arrhythmias, nonspecific electrocardiogram changes, cardiac arrest, syncope and hypotension have been reported with neostigmine methylsulfate. In patients with certain cardiovascular conditions such as coronary artery disease, cardiac arrhythmias or recent acute coronary syndrome, the risk of blood pressure and heart rate complications may be increased. Risk of these complications may also be increased in patients with myasthenia gravis. Standard antagonism with anticholinergics (e.g., atropine) is generally successful to mitigate the risk of cardiovascular complications.

5.3 Hypersensitivity (Anaphylaxis)

Hypersensitivity reactions including anaphylaxis have been reported with neostigmine. Ensure that appropriate medical support measures, including atropine, cardiopulmonary resuscitation equipment, and medications to treat anaphylaxis are readily available.

5.4 Neuromuscular Dysfunction

Neuromuscular dysfunction has been associated with administration of large doses of neostigmine when neuromuscular blockade is minimal. To mitigate the risk of neuromuscular dysfunction, consider reducing the dose of neostigmine if recovery from neuromuscular blockade is nearly complete.

5.5 Cholinergic Crisis

Overdosage of neostigmine may cause cholinesterase inhibitor toxicity or cholinergic crisis which may be difficult to differentiate from myasthenia crisis since both conditions present with similar symptoms. Both conditions result in extreme muscle weakness but require radically different treatments. Cholinergic crisis requires immediate withdrawal of all anticholinergic medication and immediate use of atropine [*see Overdosage (10)*].

6 ADVERSE REACTIONS

6.1 Clinical Trial Experience

Because clinical trials are conducted under widely varying conditions, adverse reaction rates observed in the clinical trials of a drug cannot be directly compared to rates in the clinical trials of another drug and may not reflect the rates observed in practice.

The following serious adverse reactions are described below and elsewhere in the labeling:

- Bradycardia [see Warnings and Precautions (5.1)]
- Cardiovascular Complications [see Warnings and Precautions (5.2)]
- Hypersensitivity (Anaphylaxis) [see Warnings and Precautions (5.3)]

Adverse reactions to neostigmine methylsulfate are most often attributable to exaggerated pharmacological effects, in particular, at muscarinic receptor sites. The use of an anticholinergic agent, e.g., atropine sulfate or glycopyrrolate, may prevent or mitigate these reactions.

Quantitative adverse event data are available from trials of neostigmine methylsulfate in which 200 adult patients were exposed to the product. Adverse reactions that occurred with an overall frequency of 1% or greater included the following:

Allergic: Allergic reactions and anaphylaxis.

Neurological: Dizziness, syncope, weakness, convulsions, loss of consciousness, drowsiness, headache, dysarthria, miosis and visual changes.

Cardiovascular: Cardiac arrhythmias including bradycardia, tachycardia,

atrioventricular block and nodal rhythm, as well as cardiac arrest, and hypotension.

Respiratory: Increased oral, pharyngeal and bronchial secretions, dyspnea, respiratory depression, oxygen desaturation, respiratory arrest and bronchospasm.

Dermatologic: Diaphoresis, flushing, rash, pruritus, and urticaria.

Gastrointestinal: Dry mouth, nausea, emesis, flatulence and increased peristalsis.

Genitourinary: Increased urinary frequency.

Musculoskeletal: Muscle cramps and spasm, arthralgia.

Psychiatric: Insomnia

General: Incision site complication, pharyngolaryngeal pain, procedural complication, procedural pain

6.2 Post-Marketing Experience

The following adverse reactions have been identified during parenteral use of neostigmine methylsulfate. Because these reactions are reported voluntarily from a population of uncertain size, it is not always possible to reliably estimate their frequency or establish a causal relationship to drug exposure.

Allergic Disorders: Allergic reactions, anaphylaxis

Nervous System Disorders: Convulsions, drowsiness, dysarthria, fasciculation, loss of consciousness, miosis, visual changes

Cardiovascular Disorders: Cardiac arrest, cardiac arrhythmias (A-V block, nodal rhythm), hypotension, nonspecific EKG changes, syncope

Respiratory, Thoracic and Mediastinal Disorders: Bronchospasm; increased oral, pharyngeal and bronchial secretions; respiratory arrest; respiratory depression

Skin and Subcutaneous Tissue Disorders: Rash, urticaria diaphoresis, flushing

Gastrointestinal Disorders: Bowel cramps, diarrhea, flatulence, increased peristalsis

Renal and Urinary Disorders: Urinary frequency

Musculoskeletal and Connective Tissue Disorders: Arthralgia, muscle cramps, spasms, weakness

7 DRUG INTERACTIONS

The pharmacokinetic interaction between neostigmine methylsulfate and other drugs has not been studied. Neostigmine methylsulfate is metabolized by microsomal enzymes in the liver. Closely monitor patients for a longer period of time when using Neostigmine Methylsulfate Injection with other drugs which may alter the activity of metabolizing enzymes or transporters.

7.1 Depolarizing Muscle relaxants

Use of neostigmine to reverse the effects of depolarizing muscle relaxants such as succinylcholine is not recommended, because it may prolong the phase-1 block.

7.2 Antibiotics

Certain antibiotics, particularly neomycin, streptomycin and kanamycin have nondepolarizing neuromuscular blocking action, and therefore, neostigmine dose adjustments may be required to reverse neuromuscular block in patients who have been taking these drugs. There was no effect on neostigmine action on rocuronium reversal by cefuroxime, metronidazole, cefuroxime or metronidazole.

8 USE IN SPECIFIC POPULATIONS

8.1 Pregnancy-

<u>Risk Summary</u>

There are no adequate or well-controlled studies of Neostigmine Methylsulfate Injection in pregnant women. It is not known whether Neostigmine Methylsulfate Injection can cause fetal harm when administered to a pregnant woman or can affect reproductive capacity. The incidence of malformations in human pregnancies has not been established for neostigmine as the data are limited. All pregnancies, regardless of drug exposure, have a background risk of 2 to 4% for major birth defects, and 15 to 20% for pregnancy loss.

No adverse effects were noted in rats or rabbits treated with human equivalent doses of neostigmine methylsulfate doses up to 8.1 and 13 mcg/kg/day, respectively, during organogenesis (0.1 to 0.2-times the maximum recommended human dose of 5 mg/60 kg person/day based on body surface area comparisons).

Anticholinesterase drugs, including neostigmine may cause uterine irritability and induce premature labor when administered to pregnant women near term.

Neostigmine Methylsulfate Injection should be given to a pregnant woman only if clearly needed.

<u>Data</u>

Animal Data

In embryofetal development studies, rats and rabbits were administered neostigmine methylsulfate at human equivalent doses (HED, on a mg/m ² basis) of 1.6, 4 and 8.1 mcg/kg/day 3.2, 8.1, and

13 mcg/kg/day, respectively, during the period of organogenesis (Gestation Days 6 through 17 for rats and Gestation Days 6 through 18 for rabbits). There was no evidence for a teratogenic effect in rats and rabbits up to HED 8.1 and 13 mcg/kg/day, which are approximately 0.097-times and 0.16-times the MRHD of 5 mg/60 kg, respectively in the presence of minimal maternal toxicity (tremors, ataxia, and prostration). The studies resulted in exposures in the animals well below predicted exposures in humans.

In a pre- and postnatal development study in rats, neostigmine methylsulfate was administered to pregnant female rats at human equivalent doses (HED) of 1.6, 4 and 8.1 mcg/kg/day from Day 6 of gestation through Day 20 of lactation, with weaning on Day 21. There were no adverse effects on physical development, behavior, learning ability, or fertility in the offspring occurred at HED doses up 8.1 mcg/kg/day which is 0.097times the MRHD of 5 mg/60 kg on a mg/m² basis in the presence of minimal maternal toxicity (tremors, ataxia, and prostration). The studies resulted in exposures in the animals well below predicted exposures in humans.

8.2 Lactation

It is not known whether Neostigmine Methylsulfate Injection is excreted in human milk. Because many drugs are excreted in human milk and because of the potential for serious adverse reactions from Neostigmine Methylsulfate Injection in nursing infants, a decision should be made whether to discontinue nursing or to discontinue the drug, taking into account the importance of the drug to the mother.

8.4 Pediatric Use

Data from published literature support the intravenous use of neostigmine methylsulfate for reversal of nondepolarizing neuromuscular blocking agents in all pediatric age groups.

Recovery of neuromuscular activity occurs more rapidly with smaller doses of cholinesterase inhibitors in infants and children than in adults. However, infants and small children may be at greater risk of complications from incomplete reversal of neuromuscular blockade due to decreased respiratory reserve. The risks associated with incomplete reversal outweigh any risk from giving higher doses of Neostigmine Methylsulfate (up to 0.07 mg/kg or up to a total of 5 mg, whichever is lower).

The dose of Neostigmine Methylsulfate required to reverse neuromuscular blockade in children varies between 0.03 mg to 0.07 mg/kg, the same dose range shown to be effective in adults, and should be selected using the same criteria as used for adult patients [see Clinical Pharmacology (12.3)].

Since the blood pressure in pediatric patients, particularly infants and neonates is sensitive to changes in heart rate, the effects of an anticholinergic agent (e.g., atropine) should be observed prior to administration of neostigmine to lessen the probability of bradycardia and hypotension.

8.5 Geriatric Use

Elderly patients are likely to have decreased renal function, which may prolong the duration of action of neostigmine methylsulfate. However, elderly patients also experience slower spontaneous recovery from neuromuscular blocking agents. Therefore, dosage adjustments are generally not needed in geriatric patients; however, they should be monitored for longer periods than younger adults to assure additional doses of Neostigmine Methylsulfate Injection are not required. The duration of monitoring should be predicated on the anticipated duration of action for the neuromuscular blocking agents used on the patient.

8.6 Renal Impairment

Elimination half-life of neostigmine was prolonged in anephric patients compared to normal subjects, so neostigmine concentration may increase in patients with impaired renal functions. Although no adjustments to Neostigmine Methylsulfate Injection dosing appear to be warranted in patients with impaired renal function, they should be closely monitored for a longer period of time.

To assure the effects of the neuromuscular blocking agent, particularly one cleared by the kidneys, do not persist beyond those of Neostigmine Methylsulfate Injection, the interval for re-dosing the neuromuscular blocking agent during the surgical procedure may be useful in determining whether, and to what extent, post-operative monitoring needs to be extended.

8.7 Hepatic Impairment

The pharmacokinetics of neostigmine methylsulfate in patients with hepatic impairment have not been studied. Neostigmine is metabolized by microsomal enzymes in the liver so neostigmine concentration may increase in patients with impaired hepatic functions. Although no adjustments to the dosing of Neostigmine Methylsulfate Injection appear to be warranted in patients with hepatic insufficiency, patients should be carefully monitored for a longer period of time.

If hepatically cleared neuromuscular blocking agents were used during the surgical procedure, their duration of action may also be prolonged by hepatic insufficiency. This could result in the effects of the neuromuscular blocking agent outlasting those of Neostigmine Methylsulfate Injection. In this regard, the interval for re-dosing the neuromuscular blocking agent during the surgical procedure may be useful in determining whether, and to what extent, post-operative monitoring needs to be extended.

10 OVERDOSAGE

Muscarinic symptoms (nausea, vomiting, diarrhea, sweating, increased bronchial and salivary secretions, and bradycardia) may appear with overdosage of neostigmine methylsulfate, but may be managed by the use of additional atropine or glycopyrrolate. The possibility of iatrogenic overdose can be lessened by carefully monitoring the muscle twitch response to peripheral nerve stimulation. Should overdosage occur, ventilation should be supported by artificial means until the adequacy of spontaneous respiration is assured, and cardiac function should be monitored.

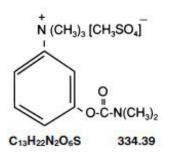
Overdosage of neostigmine may also cause a cholinergic crisis, which is characterized by increasing muscle weakness, and through involvement of the muscles of respiration, may result in death if not promptly treated.

The treatment of an overdose of neostigmine includes immediate withdrawal of all anticholinergic medication and immediate use of atropine is also recommended. Assistance of ventilation may be required if respiration is severely depressed.

Myasthenic crisis, due to an increase in the severity of the disease, is also accompanied by extreme muscle weakness and may be difficult to distinguish from cholinergic crisis on a symptomatic basis. However, such differentiation is extremely important because increases in the dose of neostigmine methylsulfate or other drugs in this class, in the presence of cholinergic crisis or of a refractory or "insensitive" state, could have grave consequences. The two types of crises may be differentiated by the use of edrophonium chloride as well as by clinical judgment. Treatment of the two conditions differs radically. Whereas the presence of myasthenic crisis requires more intensive anticholinesterase therapy, cholinergic crisis calls for the prompt withdrawal of all drugs of this type. The immediate use of atropine in cholinergic crisis is also recommended. Atropine may also be used to lessen gastrointestinal side effects or other muscarinic reactions; but such use, by masking signs of overdosage, can lead to inadvertent induction of cholinergic crisis.

11 DESCRIPTION

Neostigmine Methylsulfate Injection, USP, a cholinesterase inhibitor, has an empirical formula of C $_{13}$ H $_{22}$ N $_2$ O $_6$ S, a molecular weight of 334.39 g/mol and the following structural formula:



Neostigmine Methylsulfate Injection is formulated with neostigmine methylsulfate, a white crystalline powder, chemically designated as (m-hydroxyphenyl) trimethylammonium methylsulfate dimethylcarbamate.

Neostigmine Methylsulfate Injection, USP is available in two dosage strengths; 0.5 mg/mL, and 1 mg/mL in 10 mL multiple dose amber glass vials.

The composition per mL is as follows:

Ingredients	mg/	mL
Neostigmine Methylsulfate	0.5	1
Phenol (as Liquefied Phenol, USP)	4.5	4.5
Sodium Acetate, USP (Trihydrate)	0.2	0.2
Water for Injection	q.s.	q.s

Phenol is added as a preservative. Acetic acid and/or sodium hydroxide may have been added for pH adjustment.

12 CLINICAL PHARMACOLOGY

12.1 Mechanism of Action-

Neostigmine methylsulfate is a competitive cholinesterase inhibitor. By reducing the breakdown of acetylcholine, neostigmine methylsulfate induces an increase in acetylcholine in the synaptic cleft which competes for the same binding site as nondepolarizing neuromuscular blocking agents, and reverses the neuromuscular blockade.

12.2 Pharmacodynamics

Neostigmine is an anticholinesterase agent, and inhibits the hydrolysis of acetylcholine by competing with acetylcholine for binding to acetylcholinesterase at sites of cholinergic transmission. By reducing the breakdown of acetylcholine, neuromuscular transmission is facilitated. Neostigmine also has direct postsynaptic cholinomimetic effects which can be managed clinically by the co-administration of atropine or glycopyrrolate.

12.3 Pharmacokinetics

Distribution

Protein binding of neostigmine to human serum albumin ranges from 15 to 25%. The observed volume of distribution is between 0.12 and 1.4 L/kg following intravenous injection.

Elimination

Neostigmine is metabolized by microsomal enzymes in the liver and the observed elimination half-life reported is between 24 and 113 minutes.

Metabolism

Neostigmine is metabolized by microsomal enzymes in the liver.

Excretion

The observed elimination half-life reported is between 24 and 113 minutes following intravenous injection.

Specific Populations

Pediatric Population:

After intravenous administration as a 2-minute infusion (infants 2 to 10 months old: 100 mcg/kg; children 1 to 6 years old: 70 mcg/kg), the elimination half-life for infants and children were 39 ± 5 min and 48 ± 16 min (mean \pm SD), respectively. Clearance for infants and children were 13.6 ± 2.8 and 11.1 ± 2.7 mL/min/kg (mean \pm SD), respectively.

Renal Impairment

Elimination half-life was prolonged in anephric patients compared to normal subjects; elimination half-life for normal, transplant and anephric patients were 79.8 \pm 48.6, 104.7 \pm 64 and 181 \pm 54 min (mean \pm SD), respectively.

Hepatic Impairment

The pharmacokinetics of neostigmine in patients with hepatic impairment has not been studied. Neostigmine is metabolized by microsomal enzymes in the liver and its concentration may increase in patients with impaired hepatic functions.

Drug Interactions

The pharmacokinetic interaction between neostigmine and other drugs has not been studied. Neostigmine concentration may increase or decrease if concomitantly used drugs inhibit or induce the activity of metabolizing enzymes or transporters, respectively.

13 NONCLINICAL TOXICOLOGY

13.1 Carcinogenesis, Mutagenesis, Impairment of Fertility

Carcinogenesis:

Long-term animal studies have not been performed to evaluate the carcinogenic potential of neostigmine methylsulfate.

Mutagenesis:

Neostigmine Methylsulfate Injection was not genotoxic in the *in vitro* bacterial reverse mutation assay (Ames test), in the *in vitro* chromosome aberration assay, or the *in vivo* rat micronucleus assay.

Impairment of Fertility:

In a fertility and early embryonic development study in rats, male rats were treated for 28 days prior to mating and female rats were treated for 14 days prior to mating with intravenous neostigmine methylsulfate (human equivalent doses of 1.6, 4, and 8.1 mcg/kg/day, based on body surface area). No adverse effects were reported at any dose (up to 0.1-times the MRHD of 5 mg/60 kg person based on a body surface area comparison).

14 CLINICAL STUDIES

Data from published literature support the intravenous use of neostigmine methylsulfate for reversal of nondepolarizing neuromuscular blocking agents. Randomized, spontaneous-recovery-controlled or placebo-controlled studies using similar efficacy endpoints evaluated a total of 404 adult and 80 pediatric patients undergoing various surgical procedures. Patients had reductions in their recovery time from neuromuscular blockade with neostigmine methylsulfate treatment compared to spontaneous recovery and placebo treatments.

16 HOW SUPPLIED/STORAGE AND HANDLING

Neostigmine Methylsulfate Injection, USP is available in 10 mL multiple dose amber glass vials containing a clear, colorless solution.

Product Code	Unit of Sale	Strength	Each
410310	NDC 63323-413-10	5 mg per 10 mL	NDC 63323-413-01
	Unit of 10	(0.5 mg per mL)	10 mL Multiple Dose Vial
RF410510	NDC 65219-811-10	10 mg per 10 mL	NDC 65219-811-01
	Unit of 10	(1 mg per mL)	10 mL Multiple Dose Vial
			This product contains an RFID.
410510	NDC 63323-415-10	10 mg per 10 mL	NDC 63323-415-01
	Unit of 10	(1 mg per mL)	10 mL Multiple Dose Vial

Store at 20° to 25°C (68° to 77°F) [see USP Controlled Room Temperature] and protect from light. Store vials in tray until ready for use.

This container closure is not made with natural rubber latex.



451438A

PACKAGE LABEL - PRINCIPAL DISPLAY - Neostigmine 10 mL Vial Label

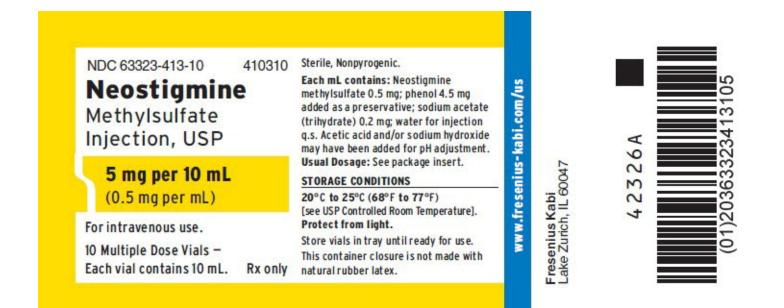
NDC 63323-413-01 410310

Neostigmine Methylsulfate Injection, USP
5 mg per 10 mL
(0.5 mg per mL)
For intravenous use.
10 mL Multiple Dose Vial Rx only



NDC 63323-413-10 410310

Neostigmine Methylsulfate Injection, USP 5 mg per 10 mL (0.5 mg per mL) For intravenous use. 10 Multiple Dose Vials -Each vial contains 10 mL. Rx only



PACKAGE LABEL - PRINCIPAL DISPLAY - Neostigmine 10 mL Vial Label

NDC 63323-415-01 410510

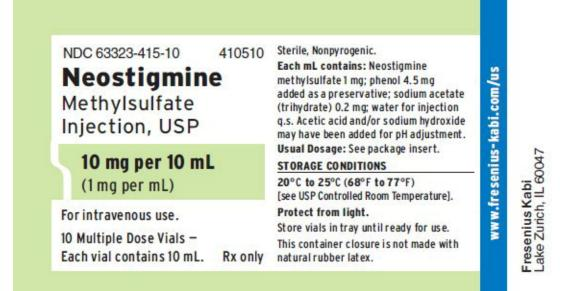
Neostigmine Methylsulfate Injection, USP
10 mg per 10 mL
(1 mg per mL)
For intravenous use.
10 mL Multiple Dose Vial Rx only

NDC 63323-415-01 410510 Neostigmine Methylsulfate Injection, USP	Sterile, Nonpyrogenic. Each mL contains: Neostigmine methylsulfate 1 mg; phenol 4.5 mg added as a preservative; sodium acetate (trihydrate) 0.2 mg; water for biotection of the second sec	bi.com/us		5-01 3	9 A
10 mg per 10 mL (1 mg per mL)	injection q.s. Acetic acid and/or sodium hydroxide may have been added for pH adjustment. Usual Dosage: See package insert. STORAGE CONDITIONS	www.fresenius-kabi.com/us	h, IL 60047	323-41	40306
For intravenous use. 10 mL Multiple Dose Vial Rx only	20°C to 25°C (68°F to 77°F) [see USP Controlled Room Temperature]. Protect from light. Store vials in tray until ready for use.	www.fr	Fresenius M Lake Zurich,	3 <mark>63</mark>	

PACKAGE LABEL - PRINCIPAL DISPLAY - Neostigmine 10 mL Vial Tray Label

NDC 63323-415-10 410510

Neostigmine Methylsulfate Injection, USP 10 mg per 10 mL (1 mg per mL) For intravenous use. 10 Multiple Dose Vials -Each vial contains 10 mL. Rx only





NEOSTIGMINE METHYLSULFATE neostigmine methylsulfate injection, solution **Product Information** HUMAN PRESCRIPTION DRUG Item Code (Source) NDC:63323-413 **Product Type Route of Administration INTRAVENOUS Active Ingredient/Active Moiety Basis of Strength Ingredient Name** Strength NEOSTIGMINE METHYLSULFATE (UNII: 98IMH7M386) (NEOSTIGMINE -NEOSTIGMINE 0.5 ma UNII:3982TWQ96G) METHYLSULFATE in 1 mL **Inactive Ingredients Ingredient Name** Strength PHENOL (UNII: 339NCG44TV) 4.5 mg in 1 mL **SODIUM ACETATE** (UNII: 4550K0SC9B) 0.2 mg in 1 mL ACETIC ACID (UNII: Q40Q9N063P) SODIUM HYDROXIDE (UNII: 55X04QC32I) WATER (UNII: 059QF0KO0R) Packaging **Marketing Start Marketing End** # Item Code **Package Description** Date Date 1 NDC:63323-10 in 1 TRAY 01/08/2015 413-10 1 NDC:63323-10 mL in 1 VIAL, MULTI-DOSE; Type 0: Not a 413-01 **Combination Product Marketing Information Application Number or Monograph Marketing Start Marketing End** Marketing Citation Date Category Date NDA NDA203629 01/08/2015

NEOSTIGMINE METHYLSULFATE neostigmine methylsulfate injection, solution Product Information								
Product Type	Product Type HUMAN PRESCRIPTION DRUG Item Code (Source) NDC:63323-415							
Route of Administration	INTRAVENOUS							

		Ingradiant Nama		Pac	ic of Str	onath	Strongt		
		Ingredient Name			is of Str	ength	Strengt		
	OSTIGMINE M I:3982TWQ96G	ETHYLSULFATE (UNII: 98IMH7M386) (NEOSTIO)	SMINE -		FIGMINE 'LSULFATE		1 mg in 1 mL		
Ina	active Ingr	edients							
		Ingredient Name				Streng	th		
PH	ENOL (UNII: 33	9NCG44TV)			4.5 mg in	1 mL			
		E (UNII: 4550K0SC9B)			0.2 mg in	1 mL			
		III: Q40Q9N063P)							
50	DIUM HYDRO)	(IDE (UNII: 55X04QC32I)							
		WATER (UNII: 059QF0KO0R)							
	TER (UNII: 059	QF0KO0R)							
WA	TER (UNII: 059	QF0KO0R)							
wa Pa		QF0KO0R) Package Description	Ma	orketir Dat	ng Start te		eting End Date		
Pa #	ckaging								
WA Pa #	item Code	Package Description		Dat					
WA Pa # 1 [2]	Item Code NDC:63323- 415-10 NDC:63323-	Package Description 10 in 1 TRAY 10 mL in 1 VIAL, MULTI-DOSE; Type 0: Not a		Dat					
WA # 1 [2]	Item Code NDC:63323- 415-10 NDC:63323- 415-01	Package Description 10 in 1 TRAY 10 mL in 1 VIAL, MULTI-DOSE; Type 0: Not a		Dat					
WA # 1 [2]	Item Code NDC:63323- 415-10 NDC:63323- 415-01	Package Description 10 in 1 TRAY 10 mL in 1 VIAL, MULTI-DOSE; Type 0: Not a Combination Product	01/0	Da 1 8/2015	te 9 Start	Marke			

Labeler - Fresenius Kabi USA, LLC (608775388)

Establishment							
Name	Address	ID/FEI	Business Operations				
Fresenius Kabi USA, LLC		840771732	manufacture(63323-413, 63323-415) , analysis(63323-413, 63323-415)				
Establishment							
Name	Address	ID/FEI	Business Operations				

 Fresenius Kabi USA, LLC
 023648251
 manufacture(63323-413, 63323-415)
 , analysis(63323-413, 63323-415)

Revised: 12/2022

Fresenius Kabi USA, LLC