-----

HIGHLIGHTS OF PRESCRIBING INFORMATION These highlights do not include all the information needed to use RILUTEK <sup>®</sup> safely and effectively. See full prescribing information for RILUTEK
RILUTEK (riluzole) tablets, for oral use Initial U.S. Approval: 1995
RILUTEK is indicated for the treatment of amyotrophic lateral sclerosis (ALS) (1)
<ul> <li>Recommended dosage: 50 mg twice daily, taken at least 1 hour before or 2 hours after a meal (2)</li> <li>Measure serum aminotransferases before and during treatment (2, 5.1)</li> </ul>
Patients with a history of severe hypersensitivity reactions to riluzole or to any of its components (4) WARNINGS AND PRECAUTIONS
<ul> <li>Hepatic injury: Use of RILUTEK is not recommended in patients with baseline elevations of serum aminotransferases greater than 5 times upper limit of normal; discontinue RILUTEK if there is evidence of liver dysfunction (5.1)</li> <li>Neutropenia: Advise patients to report any febrile illness (5.2)</li> <li>Interstitial lung disease: Discontinue RILUTEK if interstitial lung disease develops (5.3)</li> </ul>
Most common adverse reactions (incidence greater than or equal to 5% and greater than placebo) were asthenia, nausea, dizziness, decreased lung function, and abdominal pain (6.1)
To report SUSPECTED ADVERSE REACTIONS, contact Covis Pharma at 1-866-488-4423 or FDA at 1-800- FDA-1088 or www.fda.gov/medwatch.
DRUG INTERACTIONS
<ul> <li>Strong to moderate CYP1A2 inhibitors: Coadministration may increase RILUTEK-associated adverse reactions (7.1)</li> <li>Strong to moderate CYP1A2 inducers: Coadministration may result in decreased efficacy (7.2)</li> <li>Hepatotoxic drugs: RILUTEK-treated patients that take other hepatotoxic drugs may be at increased risk for hepatotoxicity (7.3)</li> </ul>
Pregnancy: Based on animal data, may cause fetal harm (8.1)
See 17 for PATIENT COUNSELING INFORMATION.

Revised: 5/2024

FULL PRESCRIBING INFORMATION: CONTENTS\* 1 INDICATIONS AND USAGE 2 DOSAGE AND ADMINISTRATION 3 DOSAGE FORMS AND STRENGTHS

#### **4 CONTRAINDICATIONS**

#### **5 WARNINGS AND PRECAUTIONS**

- 5.1 Hepatic Injury
- 5.2 Neutropenia
- 5.3 Interstitial Lung Disease

#### **6 ADVERSE REACTIONS**

- 6.1 Clinical Trials Experience
- 6.2 Postmarketing Experience

## 7 DRUG INTERACTIONS

- 7.1 Agents that may Increase Riluzole Blood Concentrations
- 7.2 Agents that may Decrease Riluzole Plasma Concentrations
- 7.3 Hepatotoxic Drugs

## **8 USE IN SPECIFIC POPULATIONS**

- 8.1 Pregnancy
- 8.2 Lactation
- 8.3 Females and Males of Reproductive Potential
- 8.4 Pediatric Use
- 8.5 Geriatric Use
- 8.6 Hepatic Impairment
- 8.7 Japanese Patients

#### 10 OVERDOSAGE

#### **11 DESCRIPTION**

## **12 CLINICAL PHARMACOLOGY**

- 12.1 Mechanism of Action
- 12.2 Pharmacodynamics
- 12.3 Pharmacokinetics

## **13 NONCLINICAL TOXICOLOGY**

13.1 Carcinogenesis, Mutagenesis, Impairment of Fertility

#### **14 CLINICAL STUDIES**

## **16 HOW SUPPLIED/STORAGE AND HANDLING**

#### **17 PATIENT COUNSELING INFORMATION**

\* Sections or subsections omitted from the full prescribing information are not listed.

#### FULL PRESCRIBING INFORMATION

#### **1 INDICATIONS AND USAGE**

RILUTEK is indicated for the treatment of amyotrophic lateral sclerosis (ALS).

## **2 DOSAGE AND ADMINISTRATION**

The recommended dosage for RILUTEK is 50 mg taken orally twice daily. RILUTEK should be taken at least 1 hour before or 2 hours after a meal [see Clinical Pharmacology (12.3)].

Measure serum aminotransferases before and during treatment with RILUTEK [see

Warnings and Precautions (5.1)].

## **3 DOSAGE FORMS AND STRENGTHS**

Tablets: 50 mg film-coated, capsule-shaped, white, with "RPR 202" on one side.

## **4 CONTRAINDICATIONS**

RILUTEK is contraindicated in patients with a history of severe hypersensitivity reactions to riluzole or to any of its components (anaphylaxis has occurred) [see Adverse Reactions (6.1)].

## **5 WARNINGS AND PRECAUTIONS**

## 5.1 Hepatic Injury

Cases of drug-induced liver injury, some of which were fatal, have been reported in patients taking RILUTEK. Asymptomatic elevations of hepatic transaminases have also been reported, and in some patients have recurred upon rechallenge with RILUTEK.

In clinical studies, the incidence of elevations in hepatic transaminases was greater in RILUTEK-treated patients than placebo-treated patients. The incidence of elevations of ALT above 5 times the upper limit of normal (ULN) was 2% in RILUTEK-treated patients. Maximum increases in ALT occurred within 3 months after starting RILUTEK. About 50% and 8% of RILUTEK-treated patients in pooled Studies 1 and 2, had at least one elevated ALT level above ULN and above 3 times ULN, respectively [see Clinical Studies (14)].

Monitor patients for signs and symptoms of hepatic injury, every month for the first 3 months of treatment, and periodically thereafter. The use of RILUTEK is not recommended if patients develop hepatic transaminase levels greater than 5 times the ULN. Discontinue RILUTEK if there is evidence of liver dysfunction (e.g., elevated bilirubin).

## 5.2 Neutropenia

Cases of severe neutropenia (absolute neutrophil count less than 500 per mm<sup>3</sup>) within the first 2 months of RILUTEK treatment have been reported. Advise patients to report febrile illnesses.

## 5.3 Interstitial Lung Disease

Interstitial lung disease, including hypersensitivity pneumonitis, has occurred in patients taking RILUTEK. Discontinue RILUTEK immediately if interstitial lung disease develops.

## **6 ADVERSE REACTIONS**

The following adverse reactions are described below and elsewhere in the labeling:

- Hepatic Injury [see Warnings and Precautions (5.1)]
- Neutropenia [see Warnings and Precautions (5.2)]

• Interstitial lung disease [see Warnings and Precautions (5.3)]

## 6.1 Clinical Trials Experience

Because clinical trials are conducted under widely varying conditions, adverse reaction rates observed in the clinical trials of a drug cannot be directly compared to rates in the clinical trials of another drug and may not reflect the rates observed in practice.

#### Adverse Reactions in Controlled Clinical Trials

In the placebo-controlled clinical trials in patients with ALS (Study 1 and 2), a total of 313 patients received RILUTEK 50 mg twice daily [see Clinical Studies (14)]. The most common adverse reactions in the RILUTEK group (in at least 5% of patients and more frequently than in the placebo group) were asthenia, nausea, dizziness, decreased lung function, and abdominal pain. The most common adverse reactions leading to discontinuation in the RILUTEK group were nausea, abdominal pain, constipation, and elevated ALT.

There was no difference in rates of adverse reactions leading to discontinuation in females and males. However, the incidence of dizziness was higher in females (11%) than in males (4%). The adverse reaction profile was similar in older and younger patients. There were insufficient data to determine if there were differences in the adverse reaction profile in different races.

Table 1 lists adverse reactions that occurred in at least 2% of RILUTEK-treated patients (50 mg twice daily) in pooled Study 1 and 2, and at a higher rate than placebo.

# Table 1. Adverse Reactions in Pooled Placebo-Controlled Trials (Studies 1 and2) in Patients with ALS

	RILUTEK 50 mg twice daily (N=313)	Placebo (N=320)
Asthenia	19%	12%
Nausea	16%	11%
Decreased lung function	10%	9%
Hypertension	5%	4%
Abdominal pain	5%	4%
Vomiting	4%	2%
Arthralgia	4%	3%
Dizziness	4%	3%
Dry mouth	4%	3%
Insomnia	4%	3%
Pruritus	4%	3%
Tachycardia	3%	1%

Flatulence	3%	2%
Increased cough	3%	2%
Peripheral edema	3%	2%
Urinary Tract Infection	3%	2%
Circumoral paresthesia	2%	0%
Somnolence	2%	1%
Vertigo	2%	1%
Eczema	2%	1%

## 6.2 Postmarketing Experience

The following adverse reactions have been identified during postapproval use of RILUTEK. Because these reactions are reported voluntarily from a population of uncertain size, it is not always possible to reliably estimate their frequency or establish a causal relationship to drug exposure.

- Acute hepatitis and icteric toxic hepatitis [see Warnings and Precautions (5.1)]
- Renal tubular impairment
- Pancreatitis

## **7 DRUG INTERACTIONS**

## 7.1 Agents that may Increase Riluzole Blood Concentrations

#### CYP1A2 inhibitors

Co-administration of RILUTEK (a CYP1A substrate) with CYP1A2 inhibitors was not evaluated in a clinical trial; however, in vitro findings suggest an increase in riluzole exposure is likely. The concomitant use of strong or moderate CYP1A2 inhibitors (e.g., ciprofloxacin, enoxacin, fluvoxamine, methoxsalen, mexiletine, oral contraceptives, thiabendazole, vemurafenib, zileuton) with RILUTEK may increase the risk of RILUTEKassociated adverse reactions [see Clinical Pharmacology (12.3)].

## 7.2 Agents that may Decrease Riluzole Plasma Concentrations

#### CYP1A2 inducers

Co-administration of RILUTEK (a CYP1A substrate) with CYP1A2 inducers was not evaluated in a clinical trial; however, in vitro findings suggest a decrease in riluzole exposure is likely. Lower exposures may result in decreased efficacy [see Clinical Pharmacology (12.3)].

## 7.3 Hepatotoxic Drugs

Clinical trials in ALS patients excluded patients on concomitant medications which were potentially hepatotoxic (e.g., allopurinol, methyldopa, sulfasalazine). RILUTEK-treated patients who take other hepatotoxic drugs may be at an increased risk for hepatotoxicity [see Warnings and Precautions (5.1)].

## **8 USE IN SPECIFIC POPULATIONS**

#### 8.1 Pregnancy

#### Risk Summary

There are no studies of RILUTEK in pregnant women, and case reports have been inadequate to inform the drug-associated risk. The background risk for major birth defects and miscarriage in patients with amyotrophic lateral sclerosis is unknown. In the U.S. general population, the background risk of major birth defects and miscarriage in clinically recognized pregnancies is 2-4% and 15-20%, respectively.

In studies in which riluzole was administered orally to pregnant animals, developmental toxicity (decreased embryofetal/offspring viability, growth, and functional development) was observed at clinically relevant doses [see Data]. Based on these results, women should be advised of a possible risk to the fetus associated with use of RILUTEK during pregnancy.

#### <u>Data</u>

#### Animal Data

Oral administration of riluzole (3, 9, or 27 mg/kg/day) to pregnant rats during the period of organogenesis resulted in decreases in fetal growth (body weight and length) at the high dose. The mid dose, a no-effect dose for embryofetal developmental toxicity, is approximately equal to the recommended human daily dose (RHDD, 100 mg) on a mg/m<sup>2</sup> basis. When riluzole was administered orally (3, 10, or 60 mg/kg/day) to pregnant rabbits during the period of organogenesis, embryofetal mortality was increased at the high dose and fetal body weight was decreased and morphological variations increased at all but the lowest dose tested. The no-effect dose (3 mg/kg/day) for embryofetal developmental toxicity is less than the RHDD on a mg/m<sup>2</sup> basis. Maternal toxicity was observed at the highest dose tested in rat and rabbit.

When riluzole was orally administered (3, 8, or 15 mg/kg/day) to male and female rats prior to and during mating and to female rats throughout gestation and lactation, increased embryofetal mortality and decreased postnatal offspring viability, growth, and functional development were observed at the high dose. The mid dose, a no-effect dose for pre- and postnatal developmental toxicity, is approximately equal to the RHDD on a mg/m<sup>2</sup> basis.

#### 8.2 Lactation

#### <u>Risk Summary</u>

It is not known if riluzole is excreted in human milk. Riluzole or its metabolites have been detected in milk of lactating rats. Women should be advised that many drugs are excreted in human milk and that the potential for serious adverse reactions in nursing infants from RILUTEK is unknown.

## 8.3 Females and Males of Reproductive Potential

In rats, oral administration of riluzole resulted in decreased fertility indices and increases

in embryolethality [see Nonclinical Toxicology (13.1)].

#### 8.4 Pediatric Use

Safety and effectiveness of RILUTEK in pediatric patients have not been established.

## 8.5 Geriatric Use

In clinical studies of RILUTEK, 30% of patients were 65 years and over. No overall differences in safety or effectiveness were observed between these subjects and younger subjects, and other reported clinical experience has not identified differences in responses between the elderly and younger patients, but greater sensitivity of some older individuals cannot be ruled out.

## 8.6 Hepatic Impairment

Patients with mild [Child-Pugh's (CP) score A] or moderate (CP score B) hepatic impairment had increases in AUC compared to patients with normal hepatic function. Thus, patients with mild or moderate hepatic impairment may be at increased risk of adverse reactions. The impact of severe hepatic impairment on riluzole exposure is unknown.

Use of RILUTEK is not recommended in patients with baseline elevations of serum aminotransferases greater than 5 times upper limit of normal or evidence of liver dysfunction (e.g., elevated bilirubin) [*Clinical Pharmacology (12.3)*].

## 8.7 Japanese Patients

Japanese patients are more likely to have higher riluzole concentrations. Consequently, the risk of adverse reactions may be greater in Japanese patients [see Clinical Pharmacology (12.3)].

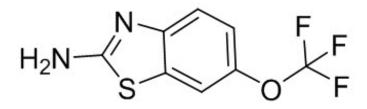
## **10 OVERDOSAGE**

Reported symptoms of overdose following ingestion of RILUTEK ranging from 1.5 to 3 grams (30 to 60 times the recommended dose) included acute toxic encephalopathy, coma, drowsiness, memory loss, and methemoglobinemia.

No specific antidote for the treatment of RILUTEK overdose is available. For current information on the management of poisoning or overdosage, contact the National Poison Control Center at 1-800-222-1222 or www.poison.org.

## **11 DESCRIPTION**

RILUTEK (riluzole) is a member of the benzothiazole class. The chemical designation for riluzole is 2-amino-6-(trifluoromethoxy)benzothiazole. Its molecular formula is  $C_8H_5F_3N_2OS$ , and its molecular weight is 234.2. The chemical structure is:



RILUTEK is a white to slightly yellow powder that is very soluble in dimethylformamide, dimethylsulfoxide, and methanol; freely soluble in dichloromethane; sparingly soluble in 0.1 N HCl; and very slightly soluble in water and in 0.1 N NaOH.

Each film-coated tablet for oral use contains 50 mg of riluzole and the following inactive ingredients: anhydrous dibasic calcium phosphate, colloidal silicon dioxide, croscarmellose sodium, hypromellose, magnesium stearate, microcrystalline cellulose, polyethylene glycol, and titanium dioxide.

#### **12 CLINICAL PHARMACOLOGY**

#### 12.1 Mechanism of Action

The mechanism by which riluzole exerts its therapeutic effects in patients with ALS is unknown.

#### **12.2 Pharmacodynamics**

The clinical pharmacodynamics of riluzole has not been determined in humans.

#### **12.3 Pharmacokinetics**

Table 2 displays the pharmacokinetic parameters of riluzole.

Absorption	
Bioavailability (oral)	Approximately 60%
Dose Proportionality	Linear over a dose range of 25 mg to 100 mg every 12 hours (1/2 to 2 times the recommended dosage)
Food effect	AUC $\downarrow$ 20% and Cmax $\downarrow$ 45% (high fat meal)
Distribution	
Plasma Protein Binding	96% (Mainly to albumin and lipoproteins)
Elimination	
Elimination half-life	<ul><li>12 hours (CV=35%)</li><li>The high interindividual variability in the</li></ul>

#### Table 2. Pharmacokinetic Parameters of Riluzole

 The high interindividual variability in the clearance of riluzole is potentially attributable to variability of CYP1A2. The clinical implications are not known.

Accumulation	Approximately 2-fold
Metabolism	
Fraction metabolized (% dose)	At least 88%
Primary metabolic pathway(s) [ <i>in</i> <i>vitro</i> ]	<ul> <li>Oxidation: CYP1A2</li> <li>Direct and sequential glucoronidation: UGT- HP4</li> </ul>
Active Metabolites	Some metabolites appear pharmacologically active in vitro, but the clinical implications are not known.
Excretion	
Primary elimination pathways (% dose)	<ul> <li>Feces: 5%</li> <li>Urine: 90% (2% unchanged riluzole)</li> </ul>

#### Specific Populations

#### Hepatic Impairment

Compared with healthy volunteers, the AUC of riluzole was approximately 1.7-fold greater in patients with mild chronic hepatic impairment (CP score A) and approximately 3-fold greater in patients with moderate chronic hepatic impairment (CP score B). The pharmacokinetics of riluzole have not been studied in patients with severe hepatic impairment (CP score C) [see Use in Specific Populations (8.6)].

#### Race

The clearance of riluzole was 50% lower in male Japanese subjects than in Caucasian subjects, after normalizing for body weight [see Use in Specific Populations (8.7)].

#### Gender

The mean AUC of riluzole was approximately 45% higher in female patients than male patients.

#### Smokers

The clearance of riluzole in tobacco smokers was 20% greater than in nonsmokers.

Geriatric Patients and Patients with Moderate to Severe Renal Impairment

Age 65 years or older, and moderate to severe renal impairment do not have a meaningful effect on the pharmacokinetics of riluzole. The pharmacokinetics of riluzole in patients undergoing hemodialysis are unknown.

#### **Drug Interaction Studies**

Drugs Highly Bound To Plasma Proteins

Riluzole and warfarin are highly bound to plasma proteins. In vitro, riluzole did not show any displacement of warfarin from plasma proteins. Riluzole binding to plasma proteins was unaffected by warfarin, digoxin, imipramine and quinine at high therapeutic concentrations in vitro.

## **13 NONCLINICAL TOXICOLOGY**

## 13.1 Carcinogenesis, Mutagenesis, Impairment of Fertility

#### <u>Carcinogenesis</u>

Riluzole was not carcinogenic in mice or rats when administered for 2 years at daily oral doses up to 20 and 10 mg/kg/day, respectively, which are approximately equal to the recommended human daily dose (RHDD, 100 mg) on a mg/m<sup>2</sup> basis.

#### <u>Mutagenesis</u>

Riluzole was negative in in vitro (bacterial reverse mutation (Ames), mouse lymphoma *tk*, chromosomal aberration assay in human lymphocytes), and in vivo (rat cytogenetic and mouse micronucleus) assays.

N-hydroxyriluzole, the major active metabolite of riluzole, was positive for clastogenicity in the in vitro mouse lymphoma *tk* assay and in the in vitro micronucleus assay using the same mouse lymphoma cell line. N-hydroxyriluzole was negative in the HPRT gene mutation assay, the Ames assay (with and without rat or hamster S9), the in vitro chromosomal aberration assay in human lymphocytes, and the in vivo mouse micronucleus assay.

#### Impairment of Fertility

When riluzole (3, 8, or 15 mg/kg) was administered orally to male and female rats prior to and during mating and continuing in females throughout gestation and lactation, fertility indices were decreased and embryolethality was increased at the high dose. This dose was also associated with maternal toxicity. The mid dose, a no-effect dose for effects on fertility and early embryonic development, is approximately equal to the RHDD on a mg/m<sup>2</sup> basis.

## **14 CLINICAL STUDIES**

The efficacy of RILUTEK was demonstrated in two studies (Study 1 and 2) that evaluated RILUTEK 50 mg twice daily in patients with amyotrophic lateral sclerosis (ALS). Both studies included patients with either familial or sporadic ALS, a disease duration of less than 5 years, and a baseline forced vital capacity greater than or equal to 60% of normal.

Study 1 was a randomized, double-blind, placebo-controlled clinical study that enrolled 155 patients with ALS. Patients were randomized to receive RILUTEK 50 mg twice daily (n=77) or placebo (n=78) and were followed for at least 13 months (up to a maximum duration of 18 months). The clinical outcome measure was time to tracheostomy or death.

The time to tracheostomy or death was longer for patients receiving RILUTEK compared to placebo. There was an early increase in survival in patients receiving RILUTEK

compared to placebo. Figure 1 displays the survival curves for time to death or tracheostomy. The vertical axis represents the proportion of individuals alive without tracheostomy at various times following treatment initiation (horizontal axis). Although these survival curves were not statistically significantly different when evaluated by the analysis specified in the study protocol (Logrank test p=0.12), the difference was found to be significant by another appropriate analysis (Wilcoxon test p=0.05). As seen in Figure 1, the study showed an early increase in survival in patients given RILUTEK. Among the patients in whom the endpoint of tracheostomy or death was reached during the study, the difference in median survival between the RILUTEK 50 mg twice daily and placebo groups was approximately 90 days.

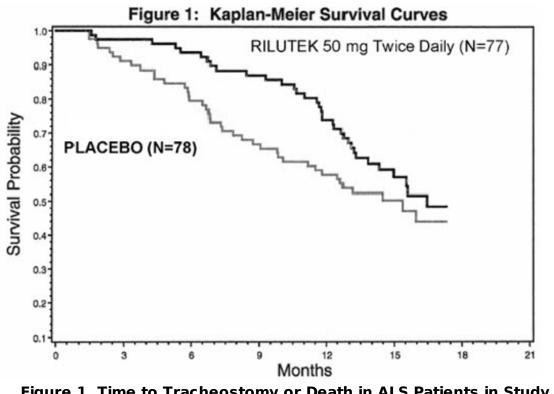


Figure 1. Time to Tracheostomy or Death in ALS Patients in Study 1 (Kaplan-Meier Curves)

Study 2 was a randomized, double-blind, placebo-controlled clinical study that enrolled 959 patients with ALS. Patients were randomized to RILUTEK 50 mg twice daily (n=236) or placebo (n=242) and were followed for at least 12 months (up to a maximum duration of 18 months). The clinical outcome measure was time to tracheostomy or death.

The time to tracheostomy or death was longer for patients receiving RILUTEK compared to placebo. Figure 2 displays the survival curves for time to death or tracheostomy for patients randomized to either RILUTEK 100 mg per day or placebo. Although these survival curves were not statistically significantly different when evaluated by the analysis specified in the study protocol (Logrank test p=0.076), the difference was found to be significant by another appropriate analysis (Wilcoxon test p=0.05). Not displayed in Figure 2 are the results of RILUTEK 50 mg per day (one-half of the recommended daily dose), which could not be statistically distinguished from placebo, or the results of RILUTEK 200 mg per day (two times the recommended daily dose), which were not distinguishable from the 100 mg per day results. Among the patients in whom the endpoint of tracheostomy or death was reached during the study, the difference in median survival between RILUTEK and placebo was approximately 60 days.

Although RILUTEK improved survival in both studies, measures of muscle strength and neurological function did not show a benefit.

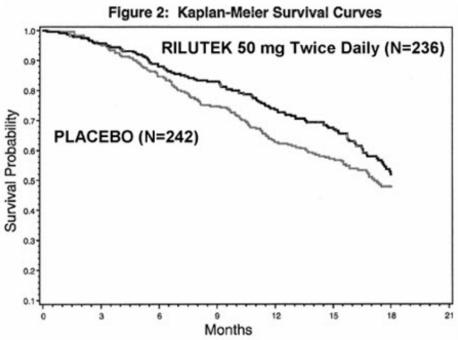


Figure 2. Time to Tracheostomy or Death in ALS Patients in Study 2 (Kaplan-Meier Curves)

#### **16 HOW SUPPLIED/STORAGE AND HANDLING**

RILUTEK 50 mg tablets are white, capsule-shaped, film-coated, and engraved with "RPR 202" on one side. RILUTEK is supplied in bottles of 60 tablets, NDC 70515-700-60.

Store at controlled room temperature, 20°C to 25°C (68°F to 77°F), and protect from bright light.

#### **17 PATIENT COUNSELING INFORMATION**

Advise patients to inform their healthcare provider if they experience:

- Yellowing of the whites of the eyes [see Warnings and Precautions (5.1)]
- Fever [see Warnings and Precautions (5.2)]
- Respiratory symptoms—for example, dry cough and difficult or labored breathing [see Warnings and Precautions (5.3)]

Manufactured for: Covis Pharma Zug, 6300 Switzerland

©2020, Covis Pharma

## COVIS

## **PRINCIPAL DISPLAY PANEL - BOTTLE**



**Bottle Label** 

NDC 70515-700-60

#### ™ RILUTEK®

riluzole

#### Tablets

50 mg

60 Tablets

Covis

**Rx Only** Each RILUTEK<sup>®</sup> Tablet contains 50mg riluzole. **Usual Dosage:** One tablet every 12 hours by oral route. See package insert for full prescribing information. **WARNING:** Keep out of reach of children.

Lot: Exp.:

Store at controlled room temperature 20-25°C (68-77°F). Protect from bright light.

Mfd. for: **Covis Pharma** Zug, 6300 Switzerland ©2016 Made in France Rev. 5/16 100254

naz	LUTEK zole tablet					
Pr	oduct Infor	mation				
Pro	oduct Type		HUMAN PRESCRIPTION DRUG	Item Code (Sour	ce) N	DC:70515-700
	ute of Admini	stration	ORAL			
Ac	tive Ingredi	ent/Active	Moiety			
		Ingredie	ent Name	Basis of Str	rength	Strength
rilu	zole (UNII: 7LJ08	87RS6F) (riluzole	e - UNII:7LJ087RS6F)	riluzole		50 mg
Ina	active Ingre	dients				
			Ingredient Name			Strength
			PHOSPHATE (UNII: L11K75P92J)			
			(UNII: OP1R32D61U)			
	con dioxide (UN					
ma	gnesium steara					
	ccarmallaca co	odium (UNII: M2				
ΗYI	PROMELLOSE,	UNSPECIFIED	(UNII: 3NXW29V3WO)			
HYI pol	PROMELLOSE, ( yethylene glyc	UNSPECIFIED ol 6000 (UNII:	(UNII: 3NXW29V3WO) 30IQX730WE)			
HYI pol	PROMELLOSE,	UNSPECIFIED ol 6000 (UNII:	(UNII: 3NXW29V3WO) 30IQX730WE)			
HYI pol	PROMELLOSE, ( yethylene glyc	UNSPECIFIED ol 6000 (UNII:	(UNII: 3NXW29V3WO) 30IQX730WE)			
HYI pol tita	PROMELLOSE, ( yethylene glyc	UNSPECIFIED ol 6000 (UNII: UNII: 15FIX9V2JI	(UNII: 3NXW29V3WO) 30IQX730WE)			
HYI pol tita <b>Pr</b>	PROMELLOSE, ( yethylene glyc nium dioxide ( oduct Chara	UNSPECIFIED ol 6000 (UNII: UNII: 15FIX9V2JI	(UNII: 3NXW29V3WO) 30IQX730WE)	Score	r	no score
HYI pol tita <b>Pr</b> Col	PROMELLOSE, I yethylene glyc inium dioxide ( oduct Chara lor	UNSPECIFIED ol 6000 (UNII: UNII: 15FIX9V2JI Acteristics WHITE	(UNII: 3NXW29V3WO) 30IQX730WE) ?)	Score Size		no score 10mm
HYI pol tita Pr Col Sha	PROMELLOSE, ( yethylene glyc nium dioxide ( oduct Chara	UNSPECIFIED ol 6000 (UNII: UNII: 15FIX9V2JI	(UNII: 3NXW29V3WO) 30IQX730WE) ?)		1	
HYI pol tita <b>Pr</b> Col Sha Fla	PROMELLOSE, I yethylene glyc nium dioxide ( oduct Chara lor ape	UNSPECIFIED ol 6000 (UNII: UNII: 15FIX9V2JI Acteristics WHITE	(UNII: 3NXW29V3WO) 30IQX730WE) ?)	Size	1	10mm
HYI pol tita Pr Col Sha Fla	PROMELLOSE, I yethylene glyc inium dioxide ( oduct Chara lor ape vor	UNSPECIFIED ol 6000 (UNII: UNII: 15FIX9V2JI Acteristics WHITE	(UNII: 3NXW29V3WO) 30IQX730WE) ?)	Size	1	10mm
HYI pol tita Col Sha Fla Col	PROMELLOSE, I yethylene glyc nium dioxide ( oduct Chara lor ape vor ntains	UNSPECIFIED ol 6000 (UNII: UNII: 15FIX9V2JI Acteristics WHITE	(UNII: 3NXW29V3WO) 30IQX730WE) ?)	Size	1	10mm
HYI pol tita Col Sha Fla Col	PROMELLOSE, I yethylene glyc inium dioxide ( oduct Chara lor ape vor	UNSPECIFIED ol 6000 (UNII: UNII: 15FIX9V2JI Acteristics WHITE	(UNII: 3NXW29V3WO) 30IQX730WE) ?)	Size Imprint Code	Ţ	10mm RPR;202
HYI pol tita Col Shi Col Pa	PROMELLOSE, I yethylene glyc nium dioxide ( oduct Chara lor ape vor ntains	UNSPECIFIED ol 6000 (UNII: UNII: 15FIX9V2)F Acteristics WHITE OVAL (capsu	(UNII: 3NXW29V3WO) 30IQX730WE) ?)	Size	Ţ	10mm
HYI pol tita Col Sha Col Pa #	PROMELLOSE, I yethylene glyc nium dioxide ( oduct Chara lor ape vor ntains ckaging	UNSPECIFIED ol 6000 (UNII: UNII: 15FIX9V2)F Acteristics WHITE OVAL (capsu	(UNII: 3NXW29V3WO) 30IQX730WE) >) Ile-shaped) <b>:kage Description</b>	Size Imprint Code Marketing Star	Ţ	10mm RPR;202 rketing End Date
HYI pol tita Col Sha Col Pa #	PROMELLOSE, I yethylene glyc inium dioxide ( oduct Chara lor ape vor ntains ckaging Item Code NDC:70515-700-	UNSPECIFIED ol 6000 (UNII: UNII: 15FIX9V2JF ACTERISTICS WHITE OVAL (capsu Pac 1 in 1 CARTON	(UNII: 3NXW29V3WO) 30IQX730WE) >) Ile-shaped) <b>:kage Description</b>	Size Imprint Code Marketing Star Date	t Mar	10mm RPR;202 rketing End Date
HYI pol tita Col Sha Fla Col Pa #	PROMELLOSE, I yethylene glyc inium dioxide ( oduct Chara lor ape vor ntains ckaging Item Code NDC:70515-700-	UNSPECIFIED ol 6000 (UNII: UNII: 15FIX9V2JF ACTERISTICS WHITE OVAL (capsu Pac 1 in 1 CARTON 60 in 1 BOTTL	(UNII: 3NXW29V3WO) 30IQX730WE) >) Ile-shaped) <b>:kage Description</b>	Size Imprint Code Marketing Star Date	t Mar	10mm RPR;202 rketing End Date
HYI pol tita Col Shi Fla Col Pa # 1	PROMELLOSE, I yethylene glyc inium dioxide ( oduct Chara lor ape vor ntains ckaging Item Code NDC:70515-700-	UNSPECIFIED ol 6000 (UNII: UNII: 15FIX9V2JF ACTERISTICS WHITE OVAL (capsu OVAL (capsu 1 in 1 CARTON 60 in 1 BOTTL Product	(UNII: 3NXW29V3WO) 30IQX730WE) >) Ile-shaped) <b>: :kage Description</b> I E; Type 0: Not a Combination	Size Imprint Code Marketing Star Date	t Mar	10mm RPR;202 rketing End Date
HYI pol tita Col Shi Fla Col Pa # 1	PROMELLOSE, I yethylene glyc inium dioxide ( oduct Chara lor ape vor ntains ckaging item Code	UNSPECIFIED ol 6000 (UNII: UNII: 15FIX9V2)F ACTERISTICS WHITE OVAL (capsu Pad 1 in 1 CARTON 60 in 1 BOTTL Product	(UNII: 3NXW29V3WO) 30IQX730WE) >) Ile-shaped) <b>: :kage Description</b> I E; Type 0: Not a Combination	Size Imprint Code Marketing Star Date 08/01/2016	t Ma 05/31/3	10mm RPR;202 rketing End Date

Revised: 5/2024

Covis Pharma US, Inc