IPRATROPIUM BROMIDE- ipratropium bromide solution Aidarex Pharmaceuticals LLC

IPRATROPIUM BROMIDE INHALATION SOLUTION, 0.02%

Prescribing Information

Rx Only

DESCRIPTION

The active ingredient, ipratropium bromide monohydrate, USP, is an anticholinergic bronchodilator chemically described as 8-azoniabicyclo [3.2.1]- octane, 3-(3-hydroxy-1-oxo-2-phenylpropoxy)-8-methyl-8-(1-methylethyl)-, bromide, monohydrate (endo, syn)-, (\pm)-; a synthetic quaternary ammonium compound, chemically related to atropine.

Ipratropium Bromide Monohydrate C₂₀H₃₀BrNO₃•H₂O Mol.Wt. 430.4

Ipratropium bromide is a white crystalline substance, freely soluble in water and lower alcohols. It is a quaternary ammonium compound and thus exists in an ionized state in aqueous solutions. It is relatively insoluble in non-polar media.

Ipratropium Bromide Inhalation Solution is administered by oral inhalation with the aid of a nebulizer. It contains ipratropium bromide, USP 0.02% (anhydrous basis) in a sterile, preservative-free, isotonic saline solution, pH-adjusted to 3.4 (3 to 4) with hydrochloric acid.

CLINICAL PHARMACOLOGY

Ipratropium bromide is an anticholinergic (parasympatholytic) agent that, based on animal studies, appears to inhibit vagally mediated reflexes by antagonizing the action of acetylcholine, the transmitter agent released from the vagus nerve.

Anticholinergics prevent the increases in intracellular concentration of cyclic guanosine monophosphate (cyclic GMP) that are caused by interaction of acetylcholine with the muscarinic receptor on bronchial smooth muscle.

The bronchodilation following inhalation of ipratropium bromide is primarily a local, site-specific effect, not a systemic one. Much of an administered dose is swallowed but not absorbed, as shown by fecal excretion studies. Following nebulization of a 2 mg dose, a mean 7% of the dose was absorbed into the systemic circulation either from the surface of the lung or from the gastrointestinal tract. The half-life of elimination is about 1.6 hours after intravenous administration. Ipratropium bromide is minimally (0 to 9% *in vitro*) bound to plasma albumin and a_1 -acid glycoproteins. It is partially metabolized. Autoradiographic studies in rats have shown that ipratropium bromide does not penetrate the blood-brain barrier. Ipratropium bromide has not been studied in patients with hepatic or renal

insufficiency. It should be used with caution in those patient populations.

In controlled 12-week studies in patients with bronchospasm associated with chronic obstructive pulmonary disease (chronic bronchitis and emphysema) significant improvements in pulmonary function (FEV $_1$ increases of 15% or more) occurred within 15 to 30 minutes, reached a peak in 1 to 2 hours, and persisted for periods of 4 to 5 hours in the majority of patients, with about 25% to 38% of the patients demonstrating increases of 15% or more for at least 7 to 8 hours. Continued effectiveness of ipratropium bromide inhalation solution was demonstrated throughout the 12-week period. In addition, significant increases in forced vital capacity (FVC) have been demonstrated. However, ipratropium bromide did not consistently produce significant improvement in subjective symptom scores nor in quality of life scores over the 12-week duration of study.

Additional controlled 12-week studies were conducted to evaluate the safety and effectiveness of ipratropium bromide inhalation solution administered concomitantly with the beta adrenergic bronchodilator solutions metaproterenol and albuterol compared with the administration of each of the beta agonists alone. Combined therapy produced significant additional improvement in FEV $_1$ and FVC. On combined therapy, the median duration of 15% improvement in FEV $_1$ was 5 to 7 hours, compared with 3 to 4 hours in patients receiving a beta agonist alone.

INDICATIONS AND USAGE

Ipratropium Bromide Inhalation Solution administered either alone or with other bronchodilators, especially beta adrenergics, is indicated as a bronchodilator for maintenance treatment of bronchospasm associated with chronic obstructive pulmonary disease, including chronic bronchitis and emphysema.

CONTRAINDICATIONS

Ipratropium bromide is contraindicated in known or suspected cases of hypersensitivity to ipratropium bromide, or to atropine and its derivatives.

WARNINGS

The use of ipratropium bromide inhalation solution as a single agent for the relief of bronchospasm in acute COPD exacerbation has not been adequately studied. Drugs with faster onset of action may be preferable as initial therapy in this situation. Combination of ipratropium bromide and beta agonists has not been shown to be more effective than either drug alone in reversing the bronchospasm associated with acute COPD exacerbation.

Immediate hypersensitivity reactions may occur after administration of ipratropium bromide, as demonstrated by rare cases of urticaria, angioedema, rash, bronchospasm and oropharyngeal edema.

PRECAUTIONS

General

Ipratropium bromide should be used with caution in patients with narrow-angle glaucoma, prostatic hypertrophy or bladder-neck obstruction.

Information for Patients

Patients should be advised that temporary blurring of vision, precipitation or worsening of narrowangle glaucoma or eye pain may result if the solution comes into direct contact with the eyes. Use of a nebulizer with mouthpiece rather than face mask may be preferable, to reduce the likelihood of the nebulizer solution reaching the eyes. Patients should be advised that ipratropium bromide inhalation solution can be mixed in the nebulizer with albuterol or metaproterenol if used within one hour. Drug stability and safety of Ipratropium Bromide Inhalation Solution when mixed with other drugs in a nebulizer have not been established. Patients should be reminded that ipratropium bromide inhalation solution should be used consistently as prescribed throughout the course of therapy.

Drug Interactions

Ipratropium bromide has been shown to be a safe and effective bronchodilator when used in conjunction with beta adrenergic bronchodilators. Ipratropium bromide has also been used with other pulmonary medications, including methylxanthines and corticosteroids, without adverse drug interactions.

Carcinogenesis, Mutagenesis, Impairment of Fertility

Two-year oral carcinogenicity studies in rats and mice have revealed no carcinogenic potential at dietary doses up to 6 mg/kg/day of ipratropium bromide.

Results of various mutagenicity studies (Ames test, mouse dominant lethal test, mouse micronucleus test and chromosome aberration of bone marrow in Chinese hamsters) were negative.

Fertility of male or female rats at oral doses up to 50 mg/kg/day was unaffected by ipratropium bromide administration. At doses above 90 mg/kg increased resorption and decreased conception rates were observed.

Pregnancy

TERATOGENIC EFFECTS

Pregnancy Category B

Oral reproduction studies performed in mice, rats and rabbits at doses of 10, 100, and 125 mg/kg respectively, and inhalation reproduction studies in rats and rabbits at doses of 1.5 and 1.8 mg/kg (or approximately 38 and 45 times the recommended human daily dose) respectively, have demonstrated no evidence of teratogenic effects as a result of ipratropium bromide. However, no adequate or well-controlled studies have been conducted in pregnant women. Because animal reproduction studies are not always predictive of human response, ipratropium bromide should be used during pregnancy only if clearly needed.

Nursing Mothers

It is not known whether ipratropium bromide is excreted in human milk. Although lipid-insoluble quaternary bases pass into breast milk, it is unlikely that ipratropium bromide would reach the infant to a significant extent, especially when taken by inhalation since ipratropium bromide is not well absorbed systemically after inhalation or oral administration. However, because many drugs are excreted in human milk, caution should be exercised when ipratropium bromide is administered to a nursing woman.

Pediatric Use

Safety and effectiveness in the pediatric population below the age of 12 have not been established.

ADVERSE REACTIONS

Adverse reaction information concerning ipratropium bromide inhalation solution is derived from 12-week active-controlled clinical trials. Additional information is derived from foreign post-marketing experience and the published literature.

All adverse events, regardless of drug relationship, reported by three percent or more patients in the 12-week controlled clinical trials appear in the table below.

Additional adverse reactions reported in less than three percent of the patients treated with ipratropium bromide include tachycardia, palpitations, eye pain, urinary retention, urinary tract infection and

urticaria. Cases of precipitation or worsening of narrow-angle glaucoma, mydriasis, and acute eye pain have been reported.

Lower respiratory adverse reactions (bronchitis, dyspnea and bronchospasm) were the most common events leading to discontinuation of ipratropium bromide therapy in the 12-week trials. Headache, mouth dryness and aggravation of COPD symptoms are more common when the total daily dose of ipratropium bromide equals or exceeds 2,000 mcg.

Allergic-type reactions such as skin-rash, angioedema of tongue, lips and face, urticaria, laryngospasm and anaphylactic reaction have been reported. Many of the patients had a history of allergies to other drugs and/or foods.

All Adverse Events, from a Double-blind, Parallel, 12-week Study of patients with COPD*

<u>Ipratropium Metaproterenol Metaproterenol Albuterol</u> (500 mcg (15 mg t.i.d.) (500 mcg t.i.d./ (2.5 mg t.i.d.) 15 mg t.i.d.) t.i.d.)	pratropium/ <u>Albuterol</u> (500 mcg t.i.d./ 2.5 mg t.i.d.) n = 100
1500 mcg ti.d. 15mg ti.d.	(500 mcg t.i.d./ 2.5 mg t.i.d.)
ti.d.) 15 mg ti.d.) t.id.) 2 m = 219 n = 212 n = 108 n = 205 Body as a Whole-General Disorders 8 5.2 6.5 6.3 Headache 6.4 5.2 6.5 6.3 Pain 4.1 3.3 0.9 2.9 Influenza-like symptoms 3.7 4.7 6.5 0.5 Back Pain 3.2 1.9 1.9 2.4 Chest Pain 3.2 4.2 5.6 2.0 Cardiovascular Disorders 4.9 1.9 0.9 1.5 Hypertension/Hypertension 0.9 1.9 0.9 1.5 Aggravated Central & Peripheral Nervous System 3.3 1.9 3.9 Disziness 2.3 3.3 1.9 3.9 Insommia 0.9 7.1 8.3 1.0 Nervousness 0.5 4.7 6.5 1.0 Gastrointestinal System Disorders Mouth Dryness <	t.i.d./ 2.5 mg t.i.d.)
Body as a Whole-General Disorders Headache 6.4 5.2 6.5 6.3 Pain 4.1 3.3 0.9 2.9 Influenza-like symptoms 3.7 4.7 6.5 0.5 Back Pain 3.2 1.9 1.9 2.4 Chest Pain 3.2 4.2 5.6 2.0 Cardiovascular Disorders Hypertension/Hypertension 0.9 1.9 0.9 1.5 Aggravated Central & Peripheral Nervous System Dizziness 2.3 3.3 1.9 3.9 Insomnia 0.9 0.5 4.6 1.0 Tremor 0.9 7.1 8.3 1.0 Nervousness 0.5 4.7 6.5 1.0 Gastrointestinal System Disorders Mouth Dryness 3.2 0.0 1.9 2.0 Nausea 4.1 3.8 1.9 2.9	n = 100
Disorders Headache 6.4 5.2 6.5 6.3 Pain 4.1 3.3 0.9 2.9 Influenza-like symptoms 3.7 4.7 6.5 0.5 Back Pain 3.2 1.9 1.9 2.4 Chest Pain 3.2 4.2 5.6 2.0 Cardiovascular Disorders Hypertension/Hypertension 0.9 1.9 0.9 1.5 Aggravated Central & Peripheral Nervous System Dizziness 2.3 3.3 1.9 3.9 Insomnia 0.9 0.5 4.6 1.0 Tremor 0.9 7.1 8.3 1.0 Nervousness 0.5 4.7 6.5 1.0 Gastrointestinal System Disorders Mouth Dryness 3.2 0.0 1.9 2.0 Nausea 4.1 3.8 1.9 2.9	
Pain 4.1 3.3 0.9 2.9 Influenza-like symptoms 3.7 4.7 6.5 0.5 Back Pain 3.2 1.9 1.9 2.4 Chest Pain 3.2 4.2 5.6 2.0 Cardiovascular Disorders Hypertension/Hypertension 0.9 1.9 0.9 1.5 Aggravated Central & Peripheral Nervous System Dizziness 2.3 3.3 1.9 3.9 Insomnia 0.9 0.5 4.6 1.0 Tremor 0.9 7.1 8.3 1.0 Nervousness 0.5 4.7 6.5 1.0 Gastrointestinal System Disorders 3.2 0.0 1.9 2.0 Mouth Dryness 3.2 0.0 1.9 2.0 Nausea 4.1 3.8 1.9 2.9	
Influenza-like symptoms 3.7 4.7 6.5 0.5 Back Pain 3.2 1.9 1.9 2.4 Chest Pain 3.2 4.2 5.6 2.0 Cardiovascular Disorders Hypertension/Hypertension 0.9 1.9 0.9 1.5 Aggravated Central & Peripheral Nervous System Dizziness 2.3 3.3 1.9 3.9 Insomnia 0.9 0.5 4.6 1.0 Tremor 0.9 7.1 8.3 1.0 Nervousness 0.5 4.7 6.5 1.0 Gastrointestinal System Disorders Mouth Dryness 3.2 0.0 1.9 2.0 Nausea 4.1 3.8 1.9 2.9	9.0
Back Pain 3.2 1.9 1.9 2.4 Chest Pain 3.2 4.2 5.6 2.0 Cardiovascular Disorders Hypertension/Hypertension 0.9 1.9 0.9 1.5 Aggravated Central & Peripheral Nervous System Dizziness 2.3 3.3 1.9 3.9 Insomnia 0.9 0.5 4.6 1.0 Tremor 0.9 7.1 8.3 1.0 Nervousness 0.5 4.7 6.5 1.0 Gastrointestinal System Disorders Nouth Dryness 3.2 0.0 1.9 2.0 Nausea 4.1 3.8 1.9 2.9	5.0
Chest Pain 3.2 4.2 5.6 2.0 Cardiovascular Disorders Hypertension/Hypertension 0.9 1.9 0.9 1.5 Aggravated Central & Peripheral Nervous System Dizziness 2.3 3.3 1.9 3.9 Insomnia 0.9 0.5 4.6 1.0 Tremor 0.9 7.1 8.3 1.0 Nervousness 0.5 4.7 6.5 1.0 Gastrointestinal System Disorders Mouth Dryness 3.2 0.0 1.9 2.0 Nausea 4.1 3.8 1.9 2.9	1.0
Cardiovascular Disorders Hypertension/Hypertension 0.9 1.9 0.9 1.5 Aggravated Central & Peripheral Nervous System Dizziness 2.3 3.3 1.9 3.9 Insomnia 0.9 0.5 4.6 1.0 Tremor 0.9 7.1 8.3 1.0 Nervousness 0.5 4.7 6.5 1.0 Gastrointestinal System Disorders Mouth Dryness 3.2 0.0 1.9 2.0 Nausea 4.1 3.8 1.9 2.9	0.0
Hypertension/Hypertension 0.9 1.9 0.9 1.5 Aggravated Central & Peripheral Nervous System 3.3 1.9 3.9 Dizziness 2.3 3.3 1.9 3.9 Insomnia 0.9 0.5 4.6 1.0 Tremor 0.9 7.1 8.3 1.0 Nervousness 0.5 4.7 6.5 1.0 Gastrointestinal System Disorders Mouth Dryness 3.2 0.0 1.9 2.0 Nausea 4.1 3.8 1.9 2.9	1.0
Aggravated Central & Peripheral Nervous System Dizziness 2.3 3.3 1.9 3.9 Insomnia 0.9 0.5 4.6 1.0 Tremor 0.9 7.1 8.3 1.0 Nervousness 0.5 4.7 6.5 1.0 Gastrointestinal System Disorders Mouth Dryness 3.2 0.0 1.9 2.0 Nausea 4.1 3.8 1.9 2.9	
System Dizziness 2.3 3.3 1.9 3.9 Insomnia 0.9 0.5 4.6 1.0 Tremor 0.9 7.1 8.3 1.0 Nervousness 0.5 4.7 6.5 1.0 Gastrointestinal System Disorders System 3.2 0.0 1.9 2.0 Nausea 4.1 3.8 1.9 2.9	4.0
Dizziness 2.3 3.3 1.9 3.9 Insomnia 0.9 0.5 4.6 1.0 Tremor 0.9 7.1 8.3 1.0 Nervousness 0.5 4.7 6.5 1.0 Gastrointestinal System Disorders Mouth Dryness 3.2 0.0 1.9 2.0 Nausea 4.1 3.8 1.9 2.9	
Tremor 0.9 7.1 8.3 1.0 Nervousness 0.5 4.7 6.5 1.0 Gastrointestinal System Disorders Mouth Dryness 3.2 0.0 1.9 2.0 Nausea 4.1 3.8 1.9 2.9	4.0
Nervousness 0.5 4.7 6.5 1.0 Gastrointestinal System Disorders Disorders 3.2 0.0 1.9 2.0 Nausea 4.1 3.8 1.9 2.9	1.0
Gastrointestinal System Disorders Mouth Dryness 3.2 0.0 1.9 2.0 Nausea 4.1 3.8 1.9 2.9	0.0
Disorders Mouth Dryness 3.2 0.0 1.9 2.0 Nausea 4.1 3.8 1.9 2.9	1.0
Nausea 4.1 3.8 1.9 2.9	
	3.0
Constination 0.9 0.0 3.7 1.0	2.0
Consupation 0.5 0.0 5.7 1.0	1.0
<u>Musculo-skeletal System</u>	
<u>Disorders</u>	
Arthritis 0.9 1.4 0.9 0.5	3.0
Respiratory System Disorders (Lower)	
Coughing 4.6 8.0 6.5 5.4	6.0
Dyspnea 9.6 13.2 16.7 12.7	9.0
Bronchitis 14.6 24.5 15.7 16.6	20.0
Bronchospasm 2.3 2.8 4.6 5.4	5.0

Sputum Increased	1.4	1.4	4.6	3.4	0.0
Respiratory Disorder	0.0	6.1	6.5	2.0	4.0
Respiratory System Disorders					
(Upper)					
Upper Respiratory Tract	13.2	11.3	9.3	12.2	16.0
Infection					
Pharyngitis	3.7	4.2	5.6	2.9	4.0
Rhinitis	2.3	4.2	1.9	2.4	0.0
Sinusitus	2.3	2.8	0.9	5.4	4.0

^{*} All adverse events, regardless of drug relationship, reported by three percent or more patients in the 12-week controlled clinical trials.

OVERDOSAGE

Acute systemic overdosage by inhalation solution is unlikely since ipratropium bromide is not well absorbed after inhalation at up to four-fold the recommended dose, or after oral administration at up to forty-fold the recommended dose. The oral LD_{50} of ipratropium bromide ranged between 1001 and 2010 mg/kg in mice; between 1667 and 4000 mg/kg in rats; and between 400 and 1300 mg/kg in dogs.

DOSAGE AND ADMINISTRATION

The usual dosage of ipratropium bromide inhalation solution is 500 mcg (1 Unit-Dose Vial) administered three to four times a day by oral nebulization, with doses 6 to 8 hours apart. Ipratropium bromide inhalation solution unit-dose vials contain 500 mcg ipratropium bromide, USP anhydrous in 2.5 mL normal saline. Ipratropium bromide inhalation solution can be mixed in the nebulizer with albuterol or metaproterenol if used within one hour. Drug stability and safety of Ipratropium Bromide Inhalation Solution when mixed with other drugs in a nebulizer have not been established.

HOW SUPPLIED

Ipratropium Bromide Inhalation Solution Unit Dose Vial is supplied as a 0.02% clear, colorless solution containing 2.5 mL.

NDC 53217-0008-01, 60 vials per carton / 30 vials per foil pouch

Each vial is made from a low density polyethylene (LDPE) resin.

Vials are supplied in a foil pouch.

Store between 59°F (15°C) and 86°F (30°C).

Protect from light.

Store unused vials in the foil pouch.

ATTENTION PHARMACIST: Detach "Patient's Instructions for Use" from Package Insert and dispense with solution.

Rx Only

Manufactured by:

The Ritedose Corporation Columbia, SC 29203 for Ritedose Pharmaceuticals, LLC Columbia, SC 29203 To report SUSPECTED ADVERSE REACTIONS, contact Ritedose Pharmaceuticals, LLC at 1-855-806-3300 or FDA at 1-800-FDA-1088 orwww.fda.gov/medwatch

Repackaged By:
Aidarex Pharmaceuticals LLC,
Corona, CA 92880
RPIN0044
JAN 2013

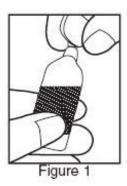
Patient's Instructions for Use

Ipratropium Bromide

Inhalation Solution 0.02%

Read complete instructions carefully before using.

• 1.Twist open the top of one unit dose vial and squeeze the contents into the nebulizer reservoir. (Figure 1).



2.Connect the nebulizer reservoir to the mouthpiece or face mask (Figure 2).




Figure 2

- 3.Connect the nebulizer to the compressor.
- 4.Sit in a comfortable, upright position; place the mouthpiece in your mouth (Figure 3) or put on the
 face mask and turn on the compressor. If a face mask is used, care should be taken to avoid leakage
 around the mask as temporary blurring of vision, pupil enlargement, precipitation or worsening of
 narrow angle glaucoma, or eye pain may occur if the solution comes into direct contact with the
 eyes.



- 5.**Breathe as calmly, deeply, and evenly** as possible until no more mist is formed in the nebulizer chamber (about 5 to 15 minutes). At this point, the treatment is finished.
- 6.Clean the nebulizer (see manufacturer's instructions).

Note: Use only as directed by your physician. More frequent administration or higher doses are not recommended. Ipratropium Bromide Inhalation Solution can be mixed in the nebulizer with albuterol or metaproterenol if used within one hour but not with other drugs. Drug stability and safety of Ipratropium Bromide Inhalation Solution when mixed with other drugs in the nebulizer have not been established.

Store between 59°F (15°C) and 86°F (30°). Protect from light. Store unused vials in the foil pouch.

ADDITIONAL INSTRUCTIONS:			

Manufactured by:
The Ritedose Corporation
Columbia, SC 29203 for
Ritedose Pharmaceuticals, LLC
Columbia, SC 29203

To report SUSPECTED ADVERSE REACTIONS, contact Ritedose Pharmaceuticals, LLC at 1-855-806-3300 or FDA at 1-800-FDA-1088 orwww.fda.gov/medwatch

Repackaged By:
Aidarex Pharmaceuticals LLC,
Corona, CA 92880
JAN 2013

PRINCIPAL DISPLAY PANEL - 60 Ampule Carton

NDC 53217-0008-01

Ipratropium Bromide

Inhalation Solution, 0.02%

 $0.5 \, \text{mg} / 2.5 \, \text{mL}$

FOR ORAL INHALATION ONLY

INGREDIENTS: Each low density polyethylene vial contains: 2.5 mL Ipratropium Bromide 0.02%, preservative free, isotonic sterile aqueous solution containing sodium chloride. Adjusted to pH 3.4 (3 to 4)

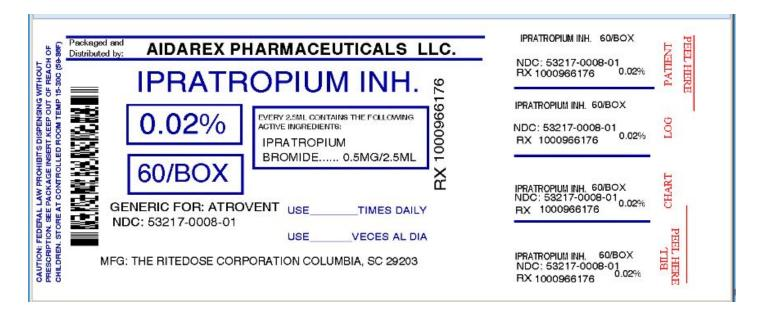
with hydrochloric acid.

Usual Dosage: See accompanying prescribing information.

Store between 15° and 30°C (59° and 86°F). Protect from light. Store unused vials in the foil pouch.

ATTENTION PHARMACIST: Detach "Patient's Instructions For Use" from package insert and dispense with solution.

Rx Only



IPRATROPIUM BROMIDE ipratropium bromide solution **Product Information** Product Type HUMAN PRESCRIPTION DRUG **Item Code (Source)** NDC:53217-008(NDC:76204-100) **Route of Administration** RESPIRATORY (INHALATION) **Active Ingredient/Active Moiety Ingredient Name Basis of Strength** Strength IPRATRO PIUM BRO MIDE (UNII: J697UZ2A9J) (IPRATRO PIUM -IPRATROPIUM BROMIDE 0.5 mg UNII:GR88G0I6UL) **ANHYDROUS** in 2.5 mL **Inactive Ingredients**

Ingredient Name	Strength
SODIUM CHLORIDE (UNII: 451W47IQ8X)	
HYDRO CHLO RIC ACID (UNII: QTT17582CB)	
WATER (UNII: 059QF0KO0R)	

Packaging			
# Item Co	de Package Description	Marketing Start Date	Marketing End Date
1 NDC:53217-008	-01 2 in 1 CARTON		
1	30 in 1 POUCH		
1	2.5 mL in 1 AMPULE		

Marketing Information				
Marketing Category	Application Number or Monograph Citation	Marketing Start Date	Marketing End Date	
ANDA	ANDA075693	0 2/0 1/20 11		

Labeler - Aidarex Pharmaceuticals LLC (801503249)

Revised: 10/2013 Aidarex Pharmaceuticals LLC