HIGHLIGHTS OF PRESCRIBING INFORMATION These highlights do not include all the information needed to use LEVOFLOXACIN INJECTION safely and effectively. See full prescribing information for LEVOFLOXACIN INJECTION.

LEVOFLOXACIN in 5% dextrose injection, solution for intravenous use.

WARNING: SERIOUS ADVERSE REACTIONS INCLUDING TENDINITIS PERIPHERAL NEUROPATHY, CENTRAL NERVOUS SYSTEM EFFECTS OF MYASTHENIA GRAVIS	
See full prescribing information for complete boxed	warning.
Fluoroquinolones, including levofloxacin, have been associated wi potentially irreversible serious adverse reactions that have occurr including:	
<ul> <li>Tendinitis and tendon rupture (5.2)</li> <li>Peripheral neuropathy (5.3)</li> </ul>	
<ul> <li>Central nervous system effects (5.4)</li> <li>Discontinue levofloxacin immediately and avoid the use of fluoroq levofloxacin, in patients who experience any of these serious advo</li> </ul>	
Fluoroquinolones, including levofloxacin, may exacerbate muscle weakness in patients with myasthenia gravis. Avoid levofloxacin in patients with a known history of myasthenia gravis [see Warnings and Precautions (5.5)].	
Because fluoroquinolones, including levofloxacin, have been asso adverse reactions (5.1-5.15), reserve levofloxacin for use in patien alternative treatment options for the following indications: • Uncomplicated urinary tract infection (1.12) • Acute bacterial exacerbation of chronic bronchitis (1.13) • Acute bacterial sinusitis (1.14)	
RECENT MAJOR CHANGES	
Managin and Anagonatic and Comband Managona Combany Effects (E. 4)	7/2018
	3/2010
Warnings and Precautions, Central Nervous System Effects (5.4) Warnings and Precautions, Risk of Aortic Aneurysm and Dissection (5.9) Warnings and Precautions, Blood Glucose Disturbances (5.13)	3/2019 7/2018

- Chronic Datterial prostatus (1.6)
  Inhalational Anthrax, Post-Exposure (1.7)
  Plague (1.8)
  Urinary Tract Infections: Complicated (1.9, 1.10) and Uncomplicated (1.12)
  Acute Pyelonephritis (1.11)
  Acute Bacterial Exacerbation of Chronic Bronchitis (1.13)
  Acute Bacterial Sinusitis (1.14)

<u>Usage</u> To reduce the development of drug-resistant bacteria and maintain the effectiveness of levofloxacin and other antibacterial drugs, levofloxacin should be used only to treat or prevent infections that are proven or strongly suspected to be caused by bacteria (1.15).

DOSAGE AND ADMINISTRATION
 Dosage in patients with normal renal function (2.1)

Type of Infection	Dose Every 24 hours	Duration (days)
Nosocomial Pneumonia (1.1)	750 mg	7 to 14
Community Acquired Pneumonia (1.2)	500 mg	7 to 14
Community Acquired Pneumonia (1.3)	750 mg	5
Complicated Skin and Skin Structure Infections (SSSI) (1.4)	750 mg	7 to 14
Uncomplicated SSSI (1.5)	500 mg	7 to 10
Chronic Bacterial Prostatitis (1.6)	500 mg	28
Inhalational Anthrax (Post-Exposure) (1.7)	boomg	20
Adults and Pediatric Patients > 50 kg	500 mg	60
Pediatric Patients < 50 kg and $\ge$ 6 months of age	8 mg/kg BID (not to exceed 250 mg/dose)	60
Plague (1.8)		
Adults and Pediatric Patients > 50 kg	500 mg	10 to 14
Pediatric Patients < 50 kg and ≥ 6 months of age	8 mg/kg BID (not to exceed 250 mg/dose)	10 to 14
Complicated Urinary Tract Infection (1.9) or Acute Pyelonephritis (1.11)	750 mg	5
Complicated Urinary Tract Infection (1.10) or Acute Pyelonephritis (1.11)	250 mg	10
Uncomplicated Urinary Tract Infection (1.12)	250 mg	3
Acute Bacterial Exacerbation of Chronic Bronchitis (1.13)	500 mg	7
Acute Bacterial Sinusitis (1.14)	750 mg	5
. ,	500 mg	10 to 14

Adjust dose for creatinine clearance < 50 mL/min (2.3, 8.6, 12.3)</li>
IV Injection Premix: Slow IV infusion only, over 60 or 90 minutes depending on dose. Avoid rapid or bolus IV (2.5)
Do not mix with other medications in IV line (2.6)

------ DOSAGE FORMS AND STRENGTHS

Formulation (3)	Strength	-
Injection: premix single-use flexible containers	250 mg in 50 mL	
injection: premix single-use liexible containers	500 mg in 100 mL	
	750 mg in 150 mL	

CONTRAINDICATIONS

Known hypersensitivity to levofloxacin injection or other quinolones (4, 5.7)

WARNINGS AND PRECAUTIONS
 Anaphylactic reactions and allergic skin reactions, serious, occasionally fatal, may occur after first dose
 (4, 5.7)

(4, 5.7)
Hematologic (including agranulocytosis, thrombocytopenia), and renal toxicities may occur after multiple doses (5.6)
Hepatotoxicity: Severe, and sometimes fatal, hepatotoxicity has been reported. Discontinue immediately if signs and symptoms of hepatitis occur (5.8)
Clostridium difficile-associated colitis: evaluate if diarrhea occurs (5.10)

Prolongation of the QT interval and isolated cases of torsade de pointes have been reported. Avoid use in patients with known prolongation, those with hypokalemia, and with other drugs that prolong the QT interval (5.11, 8.5)

#### ADVERSE REACTIONS

The most common reactions (≥3%) were nausea, headache, diarrhea, insomnia, constipation and dizziness (6.2)

To report SUSPECTED ADVERSE REACTIONS, contact AuroMedics Pharma LLC at 1-866-850-2876 or FDA at 1-800-FDA-1088 or www.fda.gov/medwatch. DRUG INTERACTIONS ....

Interacting Drug	Interaction
Multivalent cation-containing products	Do not co-administer the intravenous formulation in the
including antacids, metal cations or	same IV line with a multivalent cation, e.g., magnesium (2.4,
didanosine	7.1)
Warfarin	Effect may be enhanced. Monitor prothrombin time, INR,
	watch for bleeding (7.2)
Antidiabetic agents	Carefully monitor blood glucose (5.13, 7.3)

#### ..... USE IN SPECIFIC POPULATIONS ......

- Geriatrics: Severe hepatotoxicity has been reported. The majority of reports describe patients 65 years of age or older (5.8, 8.5, 17). May have increased risk of tendinopathy (including rupture), especially with concomitant corticosteroid use (5.2, 8.5, 17). May be more susceptible to prolongation of the QT interval. (5.11, 8.5, 17).
- Pediatrics: Musculoskeletal disorders (arthralgia, arthritis, tendinopathy, and gait abnormality) seen in more levolfoxacin-treated patients than in comparator. Shown to cause arthropathy and gala abilitriantly seen in osteochondrosis in juvenile animals (5.12, 84, 13.2). Safety in pediatric patients treated for more than 14 days has not been studied. Risk-benefit appropriate only for the treatment of inhalational anthrax (post-exposure) (1.7, 2.2, 8.4, 14.9) and plague (1.8, 2.2, 8.4, 14.10)

See 17 for PATIENT COUNSELING INFORMATION and Medication Guide.

Revised: 3/2019

#### FULL PRESCRIBING INFORMATION: CONTENTS\* WARNING: SERIOUS ADVERSE REACTIONS INCLUDING TENDINITIS, TENDON RUPTURE, PERIPHERAL NEUROPATHY, CENTRAL NERVOUS SYSTEM EFFECTS AND EXACERBATION OF MYASTHENIA GRAVIS 1 INDICATIONS AND USAGE

- 1.1 Nosocomial Pneumonia
- 1.2 Community-Acquired Pneumonia: 7 to 14 day Treatment Regimen
- 1.3 Community-Acquired Pneumonia: 5-day Treatment Regimen
- 1.4 Complicated Skin and Skin Structure Infections 1.5 Uncomplicated Skin and Skin Structure Infections
- 1.6 Chronic Bacterial Prostatitis
- 1.7 Inhalational Anthrax (Post-Exposure)
- 1.8 Plague
- 1.9 Complicated Urinary Tract Infections: 5-day Treatment Regimen
- 1.10 Complicated Urinary Tract Infections: 10-day Treatment Regimen
- 1.11 Acute Pyelonephritis: 5 or 10-day Treatment Regimen 1.12 Uncomplicated Urinary Tract Infections
- 1.13 Acute Bacterial Exacerbation of Chronic Bronchitis
- 1.14 Acute Bacterial Sinusitis: 5-day and 10 to 14 day Treatment Regimens

#### 1.15 Usage 2 DOSAGE AND ADMINISTRATION

- 2.1 Dosage in Adult Patients with Normal Renal Function
- 2.2 Dosage in Pediatric Patients
- 2.3 Dosage Adjustment in Adults with Renal Impairment
- 2.4 Drug Interaction With Chelation Agents: Antacids, Sucralfate, Metal Cations, Multivitamins
- 2.5 Administration Instructions
- 2.6 Preparation of Intravenous Product 3 DOSAGE FORMS AND STRENGTHS
- **4 CONTRAINDICATIONS**

#### **5 WARNINGS AND PRECAUTIONS**

- 5.1 Disabling and Potentially Irreversible Serious Adverse Reactions Including Tendinitis and Tendon Rupture, Peripheral Neuropathy, and Central Nervous System
- Effects
- 5.2 Tendinitis and Tendon Rupture
- 5.3 Peripheral Neuropathy
- 5.4 Central Nervous System Effects
- 5.5 Exacerbation of Myasthenia Gravis
- 5.6 Other Serious and Sometimes Fatal Adverse Reactions
- 5.7 Hypersensitivity Reactions
- 5.8 Hepatotoxicity
- 5.9 Risk of Aortic Aneurysm and Dissection
- 5.10 Clostridium difficile-Associated Diarrhea
- 5.11 Prolongation of the QT Interval 5.12 Musculoskeletal Disorders in Pediatric Patients and Arthropathic Effects in
- Animals 5.13 Blood Glucose Disturbances
- 5.14 Photosensitivity/Phototoxicity
- 5.15 Development of Drug Resistant Bacteria
- 6 ADVERSE REACTIONS
- 6.1 Serious and Otherwise Important Adverse Reactions
- 6.2 Clinical Trial Experience
- 6.3 Postmarketing Experience
- **7 DRUG INTERACTIONS**
- 7.1 Chelation Agents: Antacids, Sucralfate, Metal Cations, Multivitamins
- 7.2 Warfarin
- 7.3 Antidiabetic Agents
- 7.4 Non-Steroidal Anti-Inflammatory Drugs
- 7.5 Theophylline
- 7.6 Cyclosporine
- 7.7 Digoxin
- 7.8 Probenecid and Cimetidine
- 7.9 Interactions with Laboratory or Diagnostic Testing 8 USE IN SPECIFIC POPULATIONS

- 8.1 Pregnancy
- 8.3 Nursing Mothers
- 8.4 Pediatric Use
- 8.5 Geriatric Use
- 8.6 Renal Impairment
- 8.7 Hepatic İmpairment **10 OVERDOSAGE**

### 11 DESCRIPTION

- **12 CLINICAL PHARMACOLOGY**
- 12.1 Mechanism of Action
- 12.3 Pharmacokinetics
- 12.4 Microbiology
- **13 NONCLINICAL TOXICOLOGY**
- 13.1 Carcinogenesis, Mutagenesis, Impairment of Fertility
- 13.2 Animal Toxicology and/or Pharmacology
- **14 CLINICAL STUDIES** 14.1 Nosocomial Pneumonia
- 14.2 Community-Acquired Pneumonia: 7 to 14 day Treatment Regimen
- 14.3 Community-Acquired Pneumonia: 5-day Treatment Regimen
- 14.4 Acute Bacterial Sinusitis: 5-day and 10 to 14 day Treatment Regimens
- 14.5 Complicated Skin and Skin Structure Infections
- 14.6 Chronic Bacterial Prostatitis
- 14.7 Complicated Urinary Tract Infections and Acute Pyelonephritis: 5-day Treatment
- Regimen
- 14.8 Complicated Urinary Tract Infections and Acute Pyelonephritis: 10-day
- Treatment Regimen 14.9 Inhalational Anthrax (Post-Exposure)

## 14.10 Plague 16 HOW SUPPLIED/STORAGE AND HANDLING

16.3 Levofloxacin Injection Pre-Mixed Solution, Single-Use in Flexible Container

**17 PATIENT COUNSELING INFORMATION** Sections or subsections omitted from the full prescribing information are not listed.

#### FULL PRESCRIBING INFORMATION

WARNING: SERIOUS ADVERSE REACTIONS INCLUDING TENDINITIS, TENDON RUPTURE, PERIPHERAL NEUROPATHY, CENTRAL NERVOUS SYSTEM EFFECTS AND EXACERBATION OF MYASTHENIA GRAVIS

Fluoroquinolones, including levofloxacin, have been associated with disabling and potentially irreversible serious adverse reactions that have occurred together [see Warnings and Precautions (5.1)], includina:

- Tendinitis and tendon rupture [see Warnings and Precautions (5.2)1
- Peripheral neuropathy [see Warnings and Precautions (5,3)] Central nervous system effects [see Warnings and Precautions (5.4)]

Discontinue levofloxacin immediately and avoid the use of

fluoroquinolones, including levofloxacin, in patients who experience any of these serious adverse reactions [see Warnings and Precautions (5.1)1

- Fluoroquinolones, including levofloxacin, may exacerbate muscle weakness in patients with myasthenia gravis. Avoid levofloxacin in patients with a known history of myasthenia gravis [see Warnings and Precautions (5.5)1.
- Because fluoroquinolones, including levofloxacin, have been associated with serious adverse reactions [see Warnings and Precautions (5.1-5.15)], reserve levofloxacin for use in patients who have no alternative treatment options for the following indications:
  - Uncomplicated urinary tract infection [see Indications and Usage (1.12)
  - Acute bacterial exacerbation of chronic bronchitis [see Indications and Usage (1.13)]
  - Acute bacterial sinusitis [see Indications and Usage (1.14)].

#### **1 INDICATIONS AND USAGE**

Levofloxacin injection is indicated for the treatment of adults ( $\geq$ 18 years of age) with mild, moderate, and severe infections caused by susceptible isolates of the designated microorganisms in the conditions listed in this section. Levofloxacin injection is indicated when intravenous administration offers a route of administration advantageous to the patient (e.g., patient cannot tolerate an oral dosage form).

#### 1.1 Nosocomial Pneumonia

Levofloxacin injection is indicated for the treatment of nosocomial pneumonia due to methicillin-susceptible Staphylococcus aureus, Pseudomonas aeruginosa, Serratia marcescens, Escherichia coli, Klebsiella pneumoniae, Haemophilus influenzae, or Streptococcus pneumoniae. Adjunctive therapy should be used as clinically indicated. Where Pseudomonas aeruginosa is a documented or presumptive pathogen, combination therapy with an anti-pseudomonal β-lactam is recommended [see Clinical Studies (14.1)].

#### 1.2 Community-Acquired Pneumonia: 7 to 14 day Treatment Regimen

Levofloxacin injection is indicated for the treatment of community-acquired pneumonia due to methicillin-susceptible Staphylococcus aureus, Streptococcus pneumoniae (including multi-drug-resistant Streptococcus pneumoniae [MDRSP]), Haemophilus influenzae, Haemophilus parainfluenzae, Klebsiella pneumoniae, Moraxella catarrhalis, Chlamydophila pneumoniae, Legionella pneumophila, or Mycoplasma pneumoniae

#### [see Dosage and Administration (2.1) and Clinical Studies (14.2)].

MDRSP isolates are isolates resistant to two or more of the following antibacterials: penicillin (MIC  $\geq 2$  mcg/mL), 2<sup>nd</sup> generation cephalosporins, e.g., cefuroxime, macrolides, tetracyclines and trimethoprim/sulfamethoxazole.

#### 1.3 Community-Acquired Pneumonia: 5-day Treatment Regimen

Levofloxacin injection is indicated for the treatment of community-acquired pneumonia due to *Streptococcus pneumoniae* (excluding multi-drug-resistant isolates [MDRSP]), Haemophilus influenzae, Haemophilus parainfluenzae, Mycoplasma pneumoniae, or Chlamydophila pneumoniae [see Dosage and Administration (2.1) and Clinical Studies (14.3)].

#### 1.4 Complicated Skin and Skin Structure Infections

Levofloxacin injection is indicated for the treatment of complicated skin and skin structure infections due to methicillin-susceptible *Staphylococcus aureus, Enterococcus faecalis, Streptococcus pyogenes,* or *Proteus mirabilis [see Clinical Studies (14.5)]*.

#### 1.5 Uncomplicated Skin and Skin Structure Infections

Levofloxacin injection is indicated for the treatment of uncomplicated skin and skin structure infections (mild to moderate) including abscesses, cellulitis, furuncles, impetigo, pyoderma, wound infections, due to methicillin-susceptible *Staphylococcus aureus*, or *Streptococcus pyogenes*.

#### 1.6 Chronic Bacterial Prostatitis

Levofloxacin injection is indicated for the treatment of chronic bacterial prostatitis due to Escherichia coli, Enterococcus faecalis, or methicillin-susceptible Staphylococcus epidermidis [see Clinical Studies (14.6)].

#### 1.7 Inhalational Anthrax (Post-Exposure)

Levofloxacin injection is indicated for inhalational anthrax (post-exposure) to reduce the incidence or progression of disease following exposure to aerosolized *Bacillus anthracis*. The effectiveness of levofloxacin injection is based on plasma concentrations achieved in humans, a surrogate endpoint reasonably likely to predict clinical benefit. Levofloxacin injection has not been tested in humans for the post-exposure prevention of inhalation anthrax. The safety of levofloxacin in adults for durations of therapy beyond 28 days or in pediatric patients for durations of therapy beyond 14 days has not been studied. Prolonged levofloxacin therapy should only be used when the benefit outweighs the risk *[see Dosage and Administration (2.1, 2.2)* and *Clinical Studies (14.9)]*.

#### 1.8 Plague

Levofloxacin injection is indicated for treatment of plague, including pneumonic and septicemic plague, due to Yersinia pestis (Y. pestis) and prophylaxis for plague in adults and pediatric patients, 6 months of age and older. Efficacy studies of levofloxacin could not be conducted in humans with plague for ethical and feasibility reasons. Therefore, approval of this indication was based on an efficacy study conducted in animals [see Dosage and Administration (2.1, 2.2) and Clinical Studies (14.10)].

#### 1.9 Complicated Urinary Tract Infections: 5-day Treatment Regimen

Levofloxacin injection is indicated for the treatment of complicated urinary tract infections due to *Escherichia coli, Klebsiella pneumoniae,* or *Proteus mirabilis* [see Clinical Studies (14.7)].

#### 1.10 Complicated Urinary Tract Infections: 10-day Treatment Regimen

Levofloxacin injection is indicated for the treatment of complicated urinary tract infections (mild to moderate) due to *Enterococcus faecalis*, *Enterobacter cloacae*, *Escherichia coli*, *Klebsiella pneumoniae*, *Proteus mirabilis*, or *Pseudomonas aeruginosa* [see Clinical Studies (14.8)].

#### 1.11 Acute Pyelonephritis: 5 or 10-day Treatment Regimen

Levofloxacin injection is indicated for the treatment of acute pyelonephritis caused by *Escherichia coli*, including cases with concurrent bacteremia *[see Clinical Studies (14.7, 14.8)]*.

#### 1.12 Uncomplicated Urinary Tract Infections

Levofloxacin injection is indicated for the treatment of uncomplicated urinary tract infections (mild to moderate) due to *Escherichia coli, Klebsiella pneumoniae,* or *Staphylococcus saprophyticus*.

Because fluoroquinolones, including levofloxacin injection, have been associated with serious adverse reactions [see Warnings and Precautions (5.1-5.15)] and for some patients uncomplicated urinary tract infection is self-limiting, reserve levofloxacin injection for treatment of uncomplicated urinary tract infections in patients who have no alternative treatment options.

#### 1.13 Acute Bacterial Exacerbation of Chronic Bronchitis

Levofloxacin injection is indicated for the treatment of acute bacterial exacerbation of chronic bronchitis (ABECB) due to methicillin-susceptible *Staphylococcus aureus*, *Streptococcus pneumoniae*, *Haemophilus influenzae*, *Haemophilus parainfluenzae*, or *Moraxella catarrhalis*.

Because fluoroquinolones, including levofloxacin injection, have been associated with serious adverse reactions [see Warnings and Precautions (5.1-5.15)] and for some patients ABECB is self-limiting, reserve levofloxacin injection for treatment of ABECB in patients who have no alternative treatment options.

#### 1.14 Acute Bacterial Sinusitis: 5-day and 10 to 14 day Treatment Regimens

Levofloxacin injection is indicated for the treatment of acute bacterial sinusitis (ABS) due to Streptococcus pneumoniae, Haemophilus influenzae, or Moraxella catarrhalis [see Clinical Studies (14.4)].

Because fluoroquinolones, including levofloxacin injection, have been associated with serious adverse reactions [see Warnings and Precautions (5.1-5.15)] and for some patients ABS is self-limiting, reserve levofloxacin injection for treatment of ABS in patients who have no alternative treatment options.

#### 1.15 Usage

To reduce the development of drug-resistant bacteria and maintain the effectiveness of levofloxacin injection and other antibacterial drugs, levofloxacin injection should be used only to treat or prevent infections that are proven or strongly suspected to be caused by susceptible bacteria. When culture and susceptibility information are available, they should be considered in selecting or modifying antibacterial therapy. In the absence of such data, local epidemiology and susceptibility patterns may contribute to the empiric selection of therapy.

#### Culture and susceptibility testing

Appropriate culture and susceptibility tests should be performed before treatment in order to isolate and identify organisms causing the infection and to determine their susceptibility to levofloxacin [see Microbiology (12.4)]. Therapy with levofloxacin may be initiated before results of these tests are known; once results become available, appropriate therapy should be selected.

As with other drugs in this class, some isolates of Pseudomonas aeruginosa may develop resistance fairly rapidly during treatment with levofloxacin. Culture and susceptibility testing performed periodically during therapy will provide information about the continued susceptibility of the pathogens to the antimicrobial agent and also the possible emergence of bacterial resistance.

#### 2 DOSAGE AND ADMINISTRATION

#### 2.1 Dosage in Adult Patients with Normal Renal Function

The usual dose of levofloxacin injection is 250 mg or 500 mg administered by slow infusion over 60 minutes every 24 hours or 750 mg administered by slow infusion over 90 minutes every 24 hours, as indicated by infection and described in Table 1.

These recommendations apply to patients with creatinine clearance  $\geq$  50 mL/min. For patients with creatinine clearance <50 mL/min, adjustments to the dosing regimen are . required [see Dosage and Administration (2.3)].

#### Table 1: Dosage in Adult Patients with Normal Renal Function (creatinine clearance ≥ 50 mL/min)

Type of Infection*	Dosed Every 24	Duration
Type of Intection	hours	(days)†
Nosocomial Pneumonia	750 mg	7 to 14
Community Acquired Pneumonia <sup>‡</sup>	500 mg	7 to 14
Community Acquired Pneumonia <sup>§</sup>	750 mg	5
Complicated Skin and Skin Structure Infections (SSSI)	750 mg	7 to 14
Uncomplicated SSSI	500 mg	7 to 10
Chronic Bacterial Prostatitis	500 mg	28
Inhalational Anthrax (Post-Exposure), adult and	500 mg	60 <sup>ß</sup>
pediatric patients > 50 kg $^{P,B}$	_	
Pediatric patients < 50 kg and $\geq$ 6 months of age <sup>P,B</sup>	see Table 2 below (2.2)	60 <sup>ß</sup>
Plague, adult and pediatric patients > 50 kg <sup>à</sup>	500 mg	10 to 14
Pediatric patients < 50 kg and $\geq$ 6 months of age	see Table 2 below (2.2)	10 to 14
Complicated Urinary Tract Infection (cUTI) or Acute	750 mg	5
Pyelonephritis (AP) <sup>¶</sup>	_	
Complicated Urinary Tract Infection (cUTI) or Acute	250 mg	10
Pyelonephritis (AP) <sup>#</sup>	_	
Uncomplicated Urinary Tract Infection	250 mg	3
Acute Bacterial Exacerbation of Chronic Bronchitis	500 mg	7
(ABECB)	500 mg	/
Acute Bacterial Sinusitis (ABS)	750 mg	5
	500 mg	10 to 14

\* Due to the designated pathogens [see Indications and Usage (1)].

<sup>†</sup> Sequential therapy (intravenous to oral) may be instituted at the discretion of the

physician. <sup>‡</sup> Due to methicillin-susceptible *Staphylococcus aureus*, *Streptococcus pneumoniae* (including multi-drug-resistant isolates [MDRSP]), Haemophilus influenzae, Haemophilus parainfluenzae, Klebsiella pneumoniae, Moraxella catarrhalis, Chlamydophila pneumoniae, Legionella pneumophila, or Mycoplasma pneumoniae [see Indications and Usage (1.2)].

<sup>6</sup> Due to Streptococcus pneumoniae (excluding multi-drug-resistant isolates [MDRSP]), Haemophilus influenzae, Haemophilus parainfluenzae, Mycoplasma pneumoniae, or

Chlamydophila pneumoniae [see Indications and Usage (1.3)]. <sup>¶</sup> This regimen is indicated for cUTI due to Escherichia coli, Klebsiella pneumoniae, Proteus mirabilis and AP due to E. coli, including cases with concurrent bacteremia.

# This regimen is indicated for cUTI due to Enterococcus faecalis. Enterococcus cloacae. Escherichia coli, Klebsiella pneumoniae, Proteus mirabilis, Pseudomonas aeruginosa; and for AP due to E. coli.

<sup>b</sup> Drug administration should begin as soon as possible after suspected or confirmed exposure to aerosolized B. anthracis. This indication is based on a surrogate endpoint. Levofloxacin plasma concentrations achieved in humans are reasonably likely to predict clinical benefit [see Clinical Studies (14.9)]. <sup>®</sup> The safety of levofloxacin in adults for durations of therapy beyond 28 days or in

pediatric patients for durations beyond 14 days has not been studied. An increased incidence of musculoskeletal adverse events compared to controls has been observed in pediatric patients [see Warnings and Precautions (5.11), Use in Specific Populations

(8.4), and Clinical Studies (14.9)]. Prolonged levofloxacin therapy should only be used when the benefit outweighs the risk. <sup>à</sup> Drug administration should begin as soon as possible after suspected or confirmed

<sup>a</sup> Drug administration should begin as soon as possible after suspected or confirmed exposure to Yersinia pestis. Higher doses of levofloxacin typically used for treatment of pneumonia can be used for treatment of plague, if clinically indicated.

#### 2.2 Dosage in Pediatric Patients

The dosage in pediatric patients  $\geq$  6 months of age is described below in Table 2.

Table 2: Dosage in Pediatric Patients ≥ 6 months of age

Type of Infection*	Dose	Freq. Once every	Duration <sup>†</sup>
Inhalational Anthrax (post-exposure) ‡,§			
Pediatric patients > 50 kg	500 mg	24 hr	60 days§
Pediatric patients < 50 kg and ≥ 6 months of age	8 mg/kg (not to exceed 250 mg per dose)	12 hr	60 days§
Plague <sup>¶</sup>			
Pediatric patients > 50 kg	500 mg	24 hr	10 to 14 days
Pediatric patients < 50 kg and $\geq$ 6 months of age	8 mg/kg (not to exceed 250 mg per dose)	12 hr	10 to 14 days

<sup>\*</sup> Due to Bacillus anthracis [see Indications and Usage (1.13)] and Yersinia pestis [see Indications and Usage (1.14)].

 $^{\dagger}$  Sequential therapy (intravenous to oral) may be instituted at the discretion of the physician.

<sup>‡</sup> Drug administration should begin as soon as possible after suspected or confirmed exposure to aerosolized *B. anthracis.* This indication is based on a surrogate endpoint. Levofloxacin plasma concentrations achieved in humans are reasonably likely to predict clinical benefit [see Clinical Studies (14.9)]

<sup>§</sup> The safety of levofloxacin in pediatric patients for durations of therapy beyond 14 days has not been studied. An increased incidence of musculoskeletal adverse events compared to controls has been observed in pediatric patients [see Warnings and Precautions (5.11), Use in Specific Populations (8.4), and Clinical Studies (14.9)]. Prolonged levofloxacin therapy should only be used when the benefit outweighs the risk.

<sup>¶</sup> Drug administration should begin as soon as possible after suspected or confirmed exposure to Yersinia pestis.

#### 2.3 Dosage Adjustment in Adults with Renal Impairment

Administer levofloxacin injection with caution in the presence of renal insufficiency. Careful clinical observation and appropriate laboratory studies should be performed prior to and during therapy since elimination of levofloxacin may be reduced.

No adjustment is necessary for patients with a creatinine clearance  $\geq$  50 mL/min.

In patients with impaired renal function (creatinine clearance < 50 mL/min), adjustment of the dosage regimen is necessary to avoid the accumulation of levofloxacin due to decreased clearance [see Use in Specific Populations (8.6)].

Table 3 shows how to adjust dose based on creatinine clearance.

 Table 3: Dosage Adjustment in Adult Patients with Renal Impairment (creatinine clearance < 50 mL/min)</th>

Dosage in Normal Renal Function Every 24 hours	Creatinine Clearance 20 to 49 mL/min	Creatinine Clearance 10 to 19 mL/min	Hemodialysis or Chronic Ambulatory Peritoneal Dialysis (CAPD)
750 mg	750 mg every 48 hours	750 mg initial dose, then	750 mg initial dose, then
	nouis	500 mg every 48 hours	500 mg every 48 hours
500 mg	500 mg initial dose, then 250 mg every 24 hours	500 mg initial dose, then 250 mg every 48 hours	500 mg initial dose, then 250 mg every 48 hours
250 mg	No dosage adjustment required	250 mg every 48 hours. If treating uncomplicated UTI, then no dosage adjustment is required	No information on dosing adjustment is available

## 2.4 Drug Interaction With Chelation Agents: Antacids, Sucralfate, Metal Cations, Multivitamins

Levofloxacin injection should not be co-administered with any solution containing multivalent cations, e.g., magnesium, through the same intravenous line [see Dosage and Administration (2.6)].

#### 2.5 Administration Instructions

Caution: Rapid or bolus intravenous infusion of levofloxacin injection has been

associated with hypotension and must be avoided. Levofloxacin injection should be infused intravenously slowly over a period of not less than 60 or 90 minutes, depending on the dosage. Levofloxacin injection should be administered only by intravenous infusion. It is not for intramuscular, intrathecal, intraperitoneal, or subcutaneous administration.

#### Hydration for Patients Receiving Levofloxacin Injection

Adequate hydration of patients receiving intravenous levofloxacin injection should be maintained to prevent the formation of highly concentrated urine. Crystalluria and cylindruria have been reported with quinolones [see Adverse Reactions (6.1) and Patient Counseling Information (17)].

#### 2.6 Preparation of Intravenous Product

Parenteral drug products should be inspected visually for particulate matter and discoloration prior to administration, whenever solution and container permit.

Because only limited data are available on the compatibility of levofloxacin injection with other intravenous substances, additives or other medications should not be added to levofloxacin injection premix in single-use flexible containers, or infused simultaneously through the same intravenous line. If the same intravenous line is used for sequential infusion of several different drugs, the line should be flushed before and after infusion of levofloxacin injection with an infusion solution compatible with levofloxacin injection and with any other drug(s) administered via this common line.

#### Levofloxacin Injection Premix in Single-Use Flexible Containers (5 mg/mL)

Levofloxacin injection is supplied in flexible containers within a foil overwrap. These contain a premixed, ready to use levofloxacin solution in 5% dextrose ( $D_5W$ ) for single-use. The 100 mL premixed flexible containers contain either 250 mg/50 mL or 500 mg/100 mL of levofloxacin solution. The 200 mL flexible container contains 750 mg/150 mL of levofloxacin solution. The 200 mL flexible container is 5 mg/mL. No further dilution of these preparations is necessary. Because the premix flexible containers are for single-use only, any unused portion should be discarded.

Instructions for the Use of Levofloxacin Injection Premix in Flexible Containers:

- Tear outer wrap at the notch and remove solution container.
   Check the container for minute leaks by squeezing the inner bag firmly. If leaks are
- found, or if the seal is not intact, discard the solution, as the sterility may be compromised.
- 3. Do not use if the solution is cloudy or a precipitate is present.
- 4. Use sterile equipment.
- WARNING: Do not use flexible containers in series connections. Such use could result in air embolism due to residual air being drawn from the primary container before administration of the fluid from the secondary container is complete.

#### Preparation for Administration:

- 1. Close flow control clamp of administration set.
- 2. Remove cover from port at bottom of container.
- 3. Insert piercing pin of administration set into port with a twisting motion until the pin is firmly seated. **NOTE: See full directions on administration set carton.**
- 4. Suspend container from hanger.
- Squeeze and release drip chamber to establish proper fluid level in chamber during infusion of Levofloxacin Injection Premix in Flexible Containers.
- 6. Open flow control clamp to expel air from set. Close clamp.
- 7. Regulate rate of administration with flow control clamp

#### **3 DOSAGE FORMS AND STRENGTHS**

INJECTION (5 mg/mL in 5% Dextrose)  $\ensuremath{\mathsf{Premix}}$  in Single-Use Flexible Containers, for intravenous infusion

- 100 mL container, fill volume 50 mL (equivalent to 250 mg levofloxacin)
- 100 mL container, fill volume 100 mL (equivalent to 500 mg levofloxacin)
  200 mL container, fill volume 150 mL (equivalent to 750 mg levofloxacin)

#### 4 CONTRAINDICATIONS

Levofloxacin injection is contraindicated in persons with known hypersensitivity to levofloxacin, or other quinolone antibacterials [see Warnings and Precautions (5.3)].

#### **5 WARNINGS AND PRECAUTIONS**

#### 5.1 Disabling and Potentially Irreversible Serious Adverse Reactions Including Tendinitis and Tendon Rupture, Peripheral Neuropathy, and Central Nervous System Effects

Fluoroquinolones, including levofloxacin, have been associated with disabling and potentially irreversible serious adverse reactions from different body systems that can occur together in the same patient. Commonly seen adverse reactions include tendinitis, tendon rupture, arthralgia, myalgia, peripheral neuropathy, and central nervous system effects (hallucinations, anxiety, depression, insomnia, severe headaches, and confusion). These reactions can occur within hours to weeks after starting levofloxacin. Patients of any age or without pre-existing risk factors have experienced these adverse reactions [*see Warnings and Precautions* (*5.2, 5.3, 5.4*)].

Discontinue levofloxacin immediately at the first signs or symptoms of any serious adverse reaction. In addition, avoid the use of fluoroquinolones, including levofloxacin, in patients who have experienced any of these serious adverse reactions associated with fluoroquinolones.

#### 5.2 Tendinitis and Tendon Rupture

Fluoroquinolones, including levofloxacin, have been associated with an increased risk of tendinitis and tendon rupture in all ages [see Warnings and Precautions (5.1) and Adverse Reactions (6.2)]. This adverse reaction most frequently involves the Achilles tendon and has also been reported with the rotator cuff (the shoulder), the hand, the biceps, the thumb, and other tendon sites. Tendinitis or tendon rupture can occur within hours or days of starting levofloxacin or as long as several months after completion of fluoroquinolone therapy. Tendinitis and tendon rupture can occur bilaterally.

The risk of developing fluoroquinolone-associated tendinitis and tendon rupture is increased in patients over 60 years of age, in those taking corticosteroid drugs, and in patients with kidney, heart or lung transplants. Other factors that may independently increase the risk of tendon rupture include strenuous physical activity, renal failure, and previous tendon disorders such as rheumatoid arthritis. Tendinitis and tendon rupture have been reported in patients taking fluoroquinolones who do not have the above risk factors. Discontinue levofloxacin immediately if the patient experiences pain, swelling, inflammation or rupture of a tendon. Patients should be advised to rest at the first sign of tendinitis or tendon rupture, and to contact their healthcare provider regarding changing to a non-quinolone antimicrobial drug. Avoid levofloxacin in patients who have a history of tendon (17)].

#### 5.3 Peripheral Neuropathy

Fluoroquinolones, including levofloxacin, have been associated with an increased risk of peripheral neuropathy. Cases of sensory or sensorimotor axonal polyneuropathy affecting small and/or large axons resulting in paresthesias, hypoesthesias, dysesthesias and weakness have been reported in patients receiving fluoroquinolones, including levofloxacin. Symptoms may occur soon after initiation of levofloxacin and may be irreversible in some patients *[see Warnings and Precautions (5.1) and Adverse Reactions (6.1, 6.2)]*.

Discontinue levofloxacin immediately if the patient experiences symptoms of neuropathy including pain, burning, tingling, numbness, and/or weakness or other alterations of sensation including light touch, pain, temperature, position sense, and vibratory sensation. Avoid fluoroquinolones, including levofloxacin, in patients who have previously experienced peripheral neuropathy [see Adverse Reactions (6), Patient Counseling Information (17)].

#### 5.4 Central Nervous System Effects

#### Psychiatric Adverse Reactions

Fluoroquinolones, including levofloxacin, have been associated with an increased risk of psychiatric adverse reactions, including: toxic psychoses, hallucinations, or paranoia; depression, or suicidal thoughts; anxiety, agitation, restlessness, or nervousness; confusion, delirium, disorientation, or disturbances in attention; insomnia or nightmares; memory impairment. Attempted or completed suicide have been reported, especially in patients with a medical history of depression, or an underlying risk factor for depression. These reactions may occur following the first dose. If these reactions occur in patients receiving levofloxacin, discontinue levofloxacin and institute appropriate measures.

Central Nervous System Adverse Reactions of Seizures, Increased Intracranial Pressure, and Tremors

Fluoroquinolones, including levofloxacin, have been associated with an increased risk of seizures (convulsions), increased intracranial pressure (including pseudotumor cerebri), tremors, and lightheadedness. As with other fluoroquinolones, levofloxacin should be used with caution in patients with a known or suspected central nervous system (CNS) disorder that may predispose them to seizures or lower the seizure threshold (e.g., severe cerebral arteriosclerosis, epilepsy) or in the presence of other risk factors that may predispose them to seizures or lower the seizure threshold (e.g., certain drug therapy, renal dysfunction). If these reactions occur in patients receiving levofloxacin, discontinue levofloxacin and institute appropriate measures. [see Adverse Reactions (6); Drug Interactions (7.4, 7.5); Patient Counseling Information (17)].

#### 5.5 Exacerbation of Myasthenia Gravis

Fluoroquinolones, including levofloxacin, have neuromuscular blocking activity and may exacerbate muscle weakness in patients with myasthenia gravis. Postmarketing serious adverse reactions including deaths and requirement for ventilatory support, have been associated with fluoroquinolone use in patients with myasthenia gravis. Avoid levofloxacin in patients with a known history of myasthenia gravis [see Adverse Reactions (6.3); Patient Counseling Information (17)].

#### 5.6 Other Serious and Sometimes Fatal Adverse Reactions

Other serious and sometimes fatal adverse reactions, some due to hypersensitivity, and some due to uncertain etiology, have been reported rarely in patients receiving therapy with fluoroquinolones, including levofloxacin. These events may be severe and generally occur following the administration of multiple doses. Clinical manifestations may include one or more of the following:

- fever, rash, or severe dermatologic reactions (e.g., toxic epidermal necrolysis,
- Stevens-Johnson Syndrome);
- vasculitis; arthralgia; myalgia; serum sickness;
- allergic pneumonitis;
- interstitial nephritis; acute renal insufficiency or failure;
- hepatitis; jaundice; acute hepatic necrosis or failure;
- anemia, including hemolytic and aplastic; thrombocytopenia, including thrombotic thrombocytopenic purpura; leukopenia; agranulocytosis; pancytopenia; and/or other hematologic abnormalities.

Discontinue levofloxacin immediately at the first appearance of skin rash, jaundice, or any other sign of hypersensitivity and institute supportive measures [see Adverse Reactions (6); Patient Counseling Information (17)].

#### 5.7 Hypersensitivity Reactions

Serious and occasionally fatal hypersensitivity and/or anaphylactic reactions have been reported in patients receiving therapy with fluoroquinolones, including levofloxacin. These reactions often occur following the first dose. Some reactions have been accompanied by cardiovascular collapse, hypotension/shock, seizure, loss of consciousness, tingling, angioedema (including tongue, laryngeal, throat, or facial edema/swelling), airway obstruction (including bronchospasm, shortness of breath, and acute respiratory distress), dyspnea, urticaria, itching, and other serious skin reactions. Levofloxacin should be discontinued immediately at the first appearance of a skin rash or any other sign of hypersensitivity. Serious acute hypersensitivity reactions may require treatment with epinephrine and other resuscitative measures, including oxygen, intravenous fluids, antihistamines, corticosteroids, pressor amines, and airway management, as clinically indicated [see Adverse Reactions (6); Patient Counseling Information (17)].

#### 5.8 Hepatotoxicity

Post-marketing reports of severe hepatotoxicity (including acute hepatitis and fatal events) have been received for patients treated with levofloxacin. No evidence of serious drug-associated hepatotoxicity was detected in clinical trials of over 7,000 patients. Severe hepatotoxicity generally occurred within 14 days of initiation of therapy and most cases occurred within 6 days. Most cases of severe hepatotoxicity were not associated with hypersensitivity [see Warnings and Precautions (5.6)]. The majority of fatal hepatotoxicity reports occurred in patients 65 years of age or older and most were not associated with hypersensitivity. Levofloxacin should be discontinued immediately if the patient develops signs and symptoms of hepatitis [see Adverse Reactions (6); Patient Counseling Information (17)].

#### 5.9 Risk of Aortic Aneurysm and Dissection

Epidemiologic studies report an increased rate of aortic aneurysm and dissection within two months following use of fluoroquinolones, particularly in elderly patients. The cause for the increased risk has not been identified. In patients with a known aortic aneurysm or patients who are at greater risk for aortic aneurysms, reserve levofloxacin for use only when there are no alternative antibacterial treatments available.

#### 5.10 Clostridium difficile-Associated Diarrhea

Clostridium difficile-associated diarrhea (CDAD) has been reported with use of nearly all antibacterial agents, including levofloxacin, and may range in severity from mild diarrhea to fatal colitis. Treatment with antibacterial agents alters the normal flora of the colon leading to overgrowth of *C. difficile*.

*C. difficile* produces toxins A and B which contribute to the development of CDAD. Hypertoxin producing strains of *C. difficile* cause increased morbidity and mortality, as these infections can be refractory to antimicrobial therapy and may require colectomy. CDAD must be considered in all patients who present with diarrhea following antibiotic use. Careful medical history is necessary since CDAD has been reported to occur over two months after the administration of antibacterial agents.

If CDAD is suspected or confirmed, ongoing antibiotic use not directed against *C. difficile* may need to be discontinued. Appropriate fluid and electrolyte management, protein supplementation, antibiotic treatment of *C. difficile*, and surgical evaluation should be instituted as clinically indicated [see Adverse Reactions (6.2), Patient Counseling Information (17)].

#### 5.11 Prolongation of the QT Interval

Some fluoroquinolones, including levofloxacin, have been associated with prolongation of the QT interval on the electrocardiogram and infrequent cases of arrhythmia. Rare cases of torsade de pointes have been spontaneously reported during postmarketing surveillance in patients receiving fluoroquinolones, including levofloxacin. Levofloxacin should be avoided in patients with known prolongation of the QT interval, patients with uncorrected hypokalemia, and patients receiving Class IA (quinidine, procainamide), or Class III (amiodarone, sotalol) antiarrhythmic agents. Elderly patients may be more susceptible to drug-associated effects on the QT interval [see Adverse Reactions (6.3), Use in Specific Populations (8.5), and Patient Counseling Information (17)].

## 5.12 Musculoskeletal Disorders in Pediatric Patients and Arthropathic Effects in Animals

Levofloxacin is indicated in pediatric patients (6 months of age and older) only for the prevention of inhalational anthrax (post-exposure) and for plague [see Indications and Usage (1.7, 1.8)]. An increased incidence of musculoskeletal disorders (arthralgia, arthritis, tendinopathy, and gait abnormality) compared to controls has been observed in pediatric patients receiving levofloxacin [see Use in Specific Populations (8.4)].

In immature rats and dogs, the oral and intravenous administration of levofloxacin resulted in increased osteochondrosis. Histopathological examination of the weightbearing joints of immature dogs dosed with levofloxacin revealed persistent lesions of the cartilage. Other fluoroquinolones also produce similar erosions in the weight-bearing joints and other signs of arthropathy in immature animals of various species [see Animal Toxicology and/or Pharmacology (13.2)].

#### 5.13 Blood Glucose Disturbances

Fluoroquinolones, including levofloxacin, have been associated with disturbances of blood glucose, including symptomatic hyperglycemia and hypoglycemia, usually in diabetic patients receiving concomitant treatment with an oral hypoglycemic agent (e.g., glyburide) or with insulin. In these patients, careful monitoring of blood glucose is recommended. Severe cases of hypoglycemia resulting in coma or death have been reported. If a hypoglycemic reaction occurs in a patient being treated with levofloxacin, discontinue levofloxacin and initiate appropriate therapy immediately [see Adverse Reactions (6.2); Drug Interactions (7.3); Patient Counseling Information (17)].

#### 5.14 Photosensitivity/Phototoxicity

Moderate to severe photosensitivity/phototoxicity reactions, the latter of which may manifest as exaggerated sunburn reactions (e.g., burning, erythema, exudation, vesicles, blistering, edema) involving areas exposed to light (typically the face, "V" area

of the neck, extensor surfaces of the forearms, dorsa of the hands), can be associated with the use of fluoroquinolones after sun or UV light exposure. Therefore, excessive exposure to these sources of light should be avoided. Drug therapy should be discontinued if photosensitivity/phototoxicity occurs [see Adverse Reactions (6.3); Patient Counseling Information (17)].

#### 5.15 Development of Drug Resistant Bacteria

Prescribing levofloxacin in the absence of a proven or strongly suspected bacterial infection or a prophylactic indication is unlikely to provide benefit to the patient and increases the risk of the development of drug-resistant bacteria [see Patient Counseling Information (17)].

#### **6 ADVERSE REACTIONS**

#### 6.1 Serious and Otherwise Important Adverse Reactions

The following serious and otherwise important adverse drug reactions are discussed in greater detail in other sections of labeling:

- Disabling and Potentially Irreversible Serious Adverse Reactions [see Warnings and Precautions (5.1)]
- Tendinitis and Tendon Rupture [see Warnings and Precautions (5.2)]
- Peripheral Neuropathy [see Warnings and Precautions (5.3)]
- Central Nervous System Effects [see Warnings and Precautions (5.4)] Exacerbation of Myasthenia Gravis [see Warnings and Precautions (5.5)]
- Other Serious and Sometimes Fatal Adverse Reactions [see Warnings and Precautions (5.6)]
- Hypersensitivity Reactions [see Warnings and Precautions (5.7)]
- Hepatotoxicity [see Warnings and Precautions (5.8)]
- Risk of Aortic Aneurysm and Dissection [see Warnings and Precautions (5.9)]
- Clostridium difficile-Associated Diarrhea [see Warnings and Precautions (5:10)]
   Prolongation of the QT Interval [see Warnings and Precautions (5:11)]
- Musculoskeletal Disorders in Pediatric Patients [see Warnings and Precautions (5.12)]
- Blood Glucose Disturbances [see Warnings and Precautions (5.13)]
- Photosensitivity/Phototoxicity [see Warnings and Precautions (5.14)]
- Development of Drug Resistant Bacteria [see Warnings and Precautions (5.15)]

Hypotension has been associated with rapid or bolus intravenous infusion of levofloxacin. Levofloxacin should be infused slowly over 60 to 90 minutes, depending on dosage [see Dosage and Administration (2.5)].

Crystalluria and cylindruria have been reported with quinolones, including levofloxacin. Therefore, adequate hydration of patients receiving levofloxacin should be maintained to prevent the formation of a highly concentrated urine [see Dosage and Administration 

#### 6.2 Clinical Trial Experience

Because clinical trials are conducted under widely varying conditions, adverse reaction rates observed in the clinical trials of a drug cannot be directly compared to rates in the clinical trials of another drug and may not reflect the rates observed in practice.

The data described below reflect exposure to levofloxacin in 7537 patients in 29 pooled Phase 3 clinical trials. The population studied had a mean age of 50 years (approximately 74% of the population was < 65 years of age), 50% were male, 71% were Caucasian, 19% were Black. Patients were treated with levofloxacin for a wide variety of infectious diseases [see Indications and Usage (1)]. Patients received levofloxacin doses of 750 mg once daily, 250 mg once daily, or 500 mg once or twice daily. Treatment duration was usually 3 to 14 days, and the mean number of days on therapy was 10 days.

The overall incidence, type and distribution of adverse reactions was similar in patients receiving levofloxacin doses of 750 mg once daily, 250 mg once daily, and 500 mg once or twice daily. Discontinuation of levofloxacin due to adverse drug reactions occurred in 4.3% of patients overall, 3.8% of patients treated with the 250 mg and 500 mg doses and 5.4% of patients treated with the 750 mg dose. The most common adverse drug reactions leading to discontinuation with the 250 and 500 mg doses were gastrointestinal (1.4%), primarily nausea (0.6%); vomiting (0.4%); dizziness (0.3%); and headache (0.2%). The most common adverse drug reactions leading to discontinuation with the 750 mg dose were gastrointestinal (1.2%), primarily nausea (0.6%), vomiting (0.5%); dizziness (0.3%); and headache (0.3%).

Adverse reactions occurring in ≥1% of levofloxacin-treated patients and less common adverse reactions, occurring in 0.1 to <1% of levofloxacin-treated patients, are shown in Table 4 and Table 5, respectively. The most common adverse drug reactions ( $\geq$ 3%) are nausea, headache, diarrhea, insomnia, constipation, and dizziness.

#### Table 4: Common (≥1%) Adverse Reactions Reported in Clinical Trials with Levofloxacin

System/Organ Class	Adverse Reaction	%
		(N = 7537)
Infections and	moniliasis	1
Infestations		
Psychiatric Disorders	insomnia <sup>*</sup> [see Warnings and Precautions (5.4)]	4
Nervous System	headache	6
Disorders	dizziness [see Warnings and Precautions (5.4)]	3
Respiratory, Thoracic and Mediastinal	dyspnea [see Warnings and Precautions (5.7)]	1
Disorders		
Gastrointestinal	nausea	7
Disorders	diarrhea	5
	constipation	3
	abdominal pain	2

	vomiting	2
	dyspepsia	2
Skin and	rash [see Warnings and Precautions (5.7)]	2
Subcutaneous Tissue	pruritus	1
Disorders		
Reproductive System	vaginitis	1†
and Breast Disorders		
General Disorders and	edema	1
Administration Site	injection site reaction	1
Conditions	chest pain	1
* N = 7274	· ·	·
+ N 2750 (		

† N = 3758 (women)

#### Table 5: Less Common (0.1 to 1%) Adverse Reactions Reported in Clinical Trials with Levofloxacin (N = 7537)

System/Organ Class	Adverse Reaction
Infections and Infestations	genital moniliasis
Blood and Lymphatic Systen	
Disorders	thrombocytopenia
	granulocytopenia
	[see Warnings and Precautions (5.6)]
Immune System Disorders	allergic reaction [see Warnings and Precautions (5.6,
Metabolism and Nutrition	5.7)] hyperglycemia
Disorders	hypoglycemia
Disorders	[see Warnings and Precautions (5.13)]
	hyperkalemia
Psychiatric Disorders	anxiety
i sychiatric Disorders	agitation
	confusion
	depression
	hallucination
	nightmare*
	[see Warnings and Precautions (5.4)]
	sleep disorder*
	anorexia
	abnormal dreaming*
Nervous System Disorders	tremor
······································	convulsions
	[see Warnings and Precautions (5.4)]
	paresthesia [see Warnings and Precautions (5.3)]
	vertigo
	hypertonia
	hyperkinesias
	abnormal gait
	somnolence*
	syncope
Respiratory, Thoracic and	epistaxis
Mediastinal Disorders	
Cardiac Disorders	cardiac arrest
	palpitation
	ventricular tachycardia
	ventricular arrhythmia
Vascular Disorders	phlebitis
Gastrointestinal Disorders	gastritis
	stomatitis
	pancreatitis
	esophagitis
	gastroenteritis
	glossitis
	pseudomembranous/C. difficile colitis [see Warnings
	and Precautions (5.10)]
Hepatobiliary Disorders	abnormal hepatic function
	increased hepatic enzymes
	increased alkaline phosphatase
Skin and Subcutaneous	urticaria [see Warnings and Precautions (5.7)]
Tissue Disorders	
Musculoskeletal and	arthralgia
Connective Tissue Disorders	
	[see Warnings and Precautions (5.2)]
	myalgia
Barral and Heimann Bird	skeletal pain
Renal and Urinary Disorders	
	acute renal failure [see Warnings and Precautions (5.6)]
* N = 7274	

\* N = 7274

In clinical trials using multiple-dose therapy, ophthalmologic abnormalities, including cataracts and multiple punctate lenticular opacities, have been noted in patients undergoing treatment with quinolones, including levofloxacin. The relationship of the drugs to these events is not presently established.

#### 6.3 Postmarketing Experience

Table 6 lists adverse reactions that have been identified during post-approval use of levofloxacin. Because these reactions are reported voluntarily from a population of uncertain size, it is not always possible to reliably estimate their frequency or establish a causal relationship to drug exposure.

#### Table 6: Postmarketing Reports of Adverse Drug Reactions

System/Organ Class	Adverse Reaction
Blood and Lymphatic	pancytopenia

System Disorders	aplastic anemia
	leukopenia
	hemolytic anemia
	[see Warnings and Precautions (5.6)] eosinophilia
Immune System	hypersensitivity reactions, sometimes fatal including:
Disorders	anaphylactic/anaphylactoid reactions
	anaphylactic shock
	angioneurotic edema serum sickness
	[see Warnings and Precautions (5.6, 5.7)]
<b>Psychiatric Disorders</b>	psychosis
	paranoia
	isolated reports of suicidal ideation, suicide attempt and
No.	completed suicide [see Warnings and Precautions (5.4)]
Nervous System Disorders	exacerbation of myasthenia gravis [see Warnings and Precautions (5.5)]
Districters	anosmia
	ageusia
	parosmia
	dysgeusia
	peripheral neuropathy (may be irreversible) [see Warnings and
	Precautions (5.3)] isolated reports of encephalopathy
	abnormal electroencephalogram (EEG)
	dysphonia
	pseudotumor cerebri [see Warnings and Precautions (5.4)]
Eye Disorders	uveitis
	vision disturbance, including diplopia
	visual acuity reduced
	vision blurred scotoma
Ear and Labyrinth	hypoacusis
Disorders	tinnitus
Cardiac Disorders	isolated reports of torsade de pointes
	electrocardiogram QT prolonged
	[see Warnings and Precautions (5.11)]
Vascular Disorders	tachycardia vasodilatation
Respiratory, Thoracic	
and Mediastinal	Precautions (5.6)]
Disorders	
Hepatobiliary	hepatic failure (including fatal cases)
Disorders	hepatitis jaundice
	[see Warnings and Precautions (5.6), (5.8)]
Skin and	bullous eruptions to include:
Subcutaneous Tissue	
Disorders	toxic epidermal necrolysis
	Acute Generalized Exanthematous Pustulosis (AGEP)
	fixed drug eruptions erythema multiforme
	[see Warnings and Precautions (5.6)]
	photosensitivity/phototoxicity reaction [see Warnings and
	Precautions (5.14)]
	leukocytoclastic vasculitis
Musculoskeletal and	tendon rupture [see Warnings and Precautions (5.2)]
Connective Tissue Disorders	muscle injury, including rupture rhabdomyolysis
Renal and Urinary	interstitial nephritis [see Warnings and Precautions (5.6)]
Disorders	
General Disorders	multi-organ failure
and Administration	pyrexia
Site Conditions	anathus salain tinan ana lan anal
Investigations	prothrombin time prolonged international normalized ratio prolonged
	muscle enzymes increased
L	

#### **7 DRUG INTERACTIONS**

#### 7.1 Chelation Agents: Antacids, Sucralfate, Metal Cations, Multivitamins

#### Levofloxacin Injection

There are no data concerning an interaction of intravenous fluoroquinolones with oral antacids, sucralfate, multivitamins, didanosine, or metal cations. However, no fluoroquinolone should be co-administered with any solution containing multivalent cations, e.g., magnesium, through the same intravenous line [see Dosage and Administration (2.5)].

#### 7.2 Warfarin

No significant effect of levofloxacin on the peak plasma concentrations, AUC, and other disposition parameters for R- and S-warfarin was detected in a clinical study involving healthy volunteers. Similarly, no apparent effect of warfarin on levofloxacin absorption and disposition was observed. However, there have been reports during the postmarketing experience in patients that levofloxacin enhances the effects of warfarin. Elevations of the prothrombin time in the setting of concurrent warfarin and levofloxacin use have been associated with episodes of bleeding. Prothrombin time, International Normalized Ratio (INR), or other suitable anticoagulation tests should be closely monitored if levofloxacin is administered concomitantly with warfarin. Patients should also be monitored for evidence of bleeding [see Adverse Reactions (6.3); Patient Counseling Information (17)].

#### 7.3 Antidiabetic Agents

Disturbances of blood glucose, including hyperglycemia and hypoglycemia, have been reported in patients treated concomitantly with fluoroquinolones and an antidiabetic agent. Therefore, careful monitoring of blood glucose is recommended when these agents are co-administered [see Warnings and Precautions (5.13); Adverse Reactions (6.2); Patient Counseling Information (17)].

#### 7.4 Non-Steroidal Anti-Inflammatory Drugs

The concomitant administration of a non-steroidal anti-inflammatory drug with a fluoroquinolone, including levofloxacin, may increase the risk of CNS stimulation and convulsive seizures [see Warnings and Precautions (5.4)].

#### 7.5 Theophylline

No significant effect of levofloxacin on the plasma concentrations, AUC, and other disposition parameters for theophylline was detected in a clinical study involving healthy volunteers. Similarly, no apparent effect of theophylline on levofloxacin absorption and disposition was observed. However, concomitant administration of other fluoroquinolones with theophylline has resulted in prolonged elimination half-life, elevated serum theophylline levels, and a subsequent increase in the risk of theophylline-related adverse reactions in the patient population. Therefore, theophylline levels should be closely monitored and appropriate dosage adjustments made when levofloxacin is co-administered. Adverse reactions, including seizures, may occur with or without an elevation in serum theophylline levels [see Warnings and Precautions (5.4)].

#### 7.6 Cyclosporine

No significant effect of levofloxacin on the peak plasma concentrations, AUC, and other disposition parameters for cyclosporine was detected in a clinical study involving healthy volunteers. However, elevated serum levels of cyclosporine have been reported in the patient population when co-administered with some other fluoroquinolones. Levofloxacin C<sub>max</sub> and k<sub>e</sub> were slightly lower while T<sub>max</sub> and t<sub>1/2</sub> were slightly longer in the presence of cyclosporine than those observed in other studies without concomitant medication. The differences, however, are not considered to be clinically significant. Therefore, no dosage adjustment is required for levofloxacin or cyclosporine when administered concomitantly.

#### 7.7 Digoxin

No significant effect of levofloxacin on the peak plasma concentrations, AUC, and other disposition parameters for digoxin was detected in a clinical study involving healthy volunteers. Levofloxacin absorption and disposition kinetics were similar in the presence or absence of digoxin. Therefore, no dosage adjustment for levofloxacin or digoxin is required when administered concomitantly.

#### 7.8 Probenecid and Cimetidine

No significant effect of probenecid or cimetidine on the  $C_{max}$  of levofloxacin was observed in a clinical study involving healthy volunteers. The AUC and  $t_{1/2}$  of levofloxacin were higher while CL/F and CL<sub>R</sub> were lower during concomitant treatment of levofloxacin with probenecid or cimetidine compared to levofloxacin alone. However, these changes do not warrant dosage adjustment for levofloxacin when probenecid or cimetidine is co-administered.

#### 7.9 Interactions with Laboratory or Diagnostic Testing

Some fluoroquinolones, including levofloxacin, may produce false-positive urine screening results for opiates using commercially available immunoassay kits. Confirmation of positive opiate screens by more specific methods may be necessary.

#### **8 USE IN SPECIFIC POPULATIONS**

#### 8.1 Pregnancy

Pregnancy Category C. Levofloxacin was not teratogenic in rats at oral doses as high as 810 mg/kg/day which corresponds to 9.4 times the highest recommended human dose based upon relative body surface area, or at intravenous doses as high as 160 mg/kg/day corresponding to 1.9 times the highest recommended human dose based upon relative body surface area. The oral dose of 810 mg/kg/day to rats caused decreased fetal body weight and increased fetal mortality. No teratogenicity was observed when rabbits were dosed orally as high as 50 mg/kg/day which corresponds to 1.1 times the highest recommended human dose based upon relative body surface area, or when dose distance or gave, or when dosed intravenously as high as 25 mg/kg/day, corresponding to 0.5 times the highest recommended human dose based upon relative body surface area.

There are, however, no adequate and well-controlled studies in pregnant women. Levofloxacin should be used during pregnancy only if the potential benefit justifies the potential risk to the fetus.

#### 8.3 Nursing Mothers

Based on data on other fluoroquinolones and very limited data on levofloxacin, it can be presumed that levofloxacin will be excreted in human milk. Because of the potential for serious adverse reactions from levofloxacin in nursing infants, a decision should be made whether to discontinue nursing or to discontinue the drug, taking into account the importance of the drug to the mother.

#### 8.4 Pediatric Use

Quinolones, including levofloxacin, cause arthropathy and osteochondrosis in juvenile animals of several species. [see Warnings and Precautions (5.12) and Animal Toxicology and/or Pharmacology (13.2)].\_

#### Pharmacokinetics following intravenous administration

The pharmacokinetics of levofloxacin following a single intravenous dose were investigated in pediatric patients ranging in age from six months to 16 years. Pediatric patients cleared levofloxacin faster than adult patients resulting in lower plasma exposures than adults for a given mg/kg dose [see Clinical Pharmacology (12.3) and Clinical Studies (14.9)].

#### Inhalational Anthrax (Post-Exposure)

Levofloxacin is indicated in pediatric patients 6 months of age and older, for inhalational anthrax (post-exposure). The risk-benefit assessment indicates that administration of levofloxacin to pediatric patients is appropriate. The safety of levofloxacin in pediatric patients treated for more than 14 days has not been studied [see Indications and Usage (1.7), Dosage and Administration (2.2) and Clinical Studies (14.9)].

#### <u>Plague</u>

Levofloxacin is indicated in pediatric patients, 6 months of age and older, for treatment of plague, including pneumonic and septicemic plague due to Yersinia pestis (Y. pestis) and prophylaxis for plague. Efficacy studies of levofloxacin could not be conducted in humans with pneumonic plague for ethical and feasibility reasons. Therefore, approval of this indication was based on an efficacy study conducted in animals. The risk-benefit assessment indicates that administration of levofloxacin to pediatric patients is appropriate [see Indications and Usage (1.8), Dosage and Administration (2.2) and *Clinical Studies* (14.10)].

Safety and effectiveness in pediatric patients below the age of six months have not been established.

#### Adverse Events

In clinical trials, 1534 children (6 months to 16 years of age) were treated with oral and intravenous levofloxacin. Children 6 months to 5 years of age received levofloxacin 10 mg/kg twice a day and children greater than 5 years of age received 10 mg/kg once a day (maximum 500 mg per day) for approximately 10 days.

A subset of children in the clinical trials (1340 levofloxacin-treated and 893 nonfluoroquinolone-treated) enrolled in a prospective, long-term surveillance study to assess the incidence of protocol-defined musculoskeletal disorders (arthralgia, arthritis, tendinopathy, gait abnormality) during 60 days and 1 year following the first dose of the study drug. Children treated with levofloxacin had a significantly higher incidence of musculoskeletal disorders when compared to the non-fluoroquinolone-treated children as illustrated in Table 7.

#### Table 7: Incidence of Musculoskeletal Disorders in Pediatric Clinical Trial

Follow-up Period	Levofloxacin N = 1340	Non- Fluoroquinolone* N = 893	p-value <sup>†</sup>		
60 days	28 (2.1%)	8 (0.9%)	p = 0.038		
<b>1 year</b> <sup>‡</sup> 46 (3.4%) 16 (1.8%)		p = 0.025			
* Non-Fluoroquinolone: ceftriaxone, amoxicillin/clavulanate,					

clarithromycin

<sup>†</sup>2-sided Fisher's Exact Test

<sup>‡</sup> There were 1199 levofloxacin-treated and 804 non-

fluoroquinolone-treated children who had a one-year evaluation visit. However, the incidence of musculoskeletal disorders was calculated using all reported events during the specified period for all children enrolled regardless of whether they completed the 1-year evaluation visit.

Arthralgia was the most frequently occurring musculoskeletal disorder in both treatment groups. Most of the musculoskeletal disorders in both groups involved multiple weightbearing joints. Disorders were moderate in 8/46 (17%) children and mild in 35/46 (76%) levofloxacin-treated children and most were treated with analgesics. The median time to resolution was 7 days for levofloxacin-treated children and 9 for non-fluoroquinolonetreated children (approximately 80% resolved within 2 months in both groups). No child had a severe or serious disorder and all musculoskeletal disorders resolved without sequelae.

Vomiting and diarrhea were the most frequently reported adverse events, occurring in similar frequency in the levofloxacin-treated and non-fluoroquinolone-treated children.

In addition to the events reported in pediatric patients in clinical trials, events reported in adults during clinical trials or post-marketing experience [see Adverse Reactions (6)] may also be expected to occur in pediatric patients.

#### 8.5 Geriatric Use

Geriatric patients are at increased risk for developing severe tendon disorders including tendon rupture when being treated with a fluoroquinolone such as levofloxacin. This risk is further increased in patients receiving concomitant corticosteroid therapy. Tendinitis or tendon rupture can involve the Achilles, hand, shoulder, or other tendon sites and can occur during or after completion of therapy; cases occurring up to several months after fluoroquinolone treatment have been reported. Caution should be used when prescribing levofloxacin to elderly patients especially those on corticosteroids. Patients should be informed of this potential side effect and advised to discontinue levofloxacin and contact their healthcare provider if any symptoms of tendinitis or tendon rupture occur [see Boxed Warning; Warnings and Precautions (5.2); and Adverse Reactions (6.3)].

In Phase 3 clinical trials, 1,945 levofloxacin-treated patients (26%) were  $\geq$  65 years of age. Of these, 1,081 patients (14%) were between the ages of 65 and 74 and 864 patients (12%) were 75 years or older. No overall differences in safety or effectiveness were observed between these subjects and younger subjects, but greater sensitivity of some older individuals cannot be ruled out.

Severe, and sometimes fatal, cases of hepatotoxicity have been reported postmarketing in association with levofloxacin. The majority of fatal hepatotoxicity reports occurred in patients 65 years of age or older and most were not associated with hypersensitivity. Levofloxacin should be discontinued immediately if the patient develops signs and symptoms of hepatitis [see Warnings and Precautions (5.8)].

Epidemiologic studies report an increased rate of aortic aneurysm and dissection within two months following use of fluoroquinolones, particularly in elderly patients [see Warnings and Precautions (5.9)].

Elderly patients may be more susceptible to drug-associated effects on the QT interval. Therefore, precaution should be taken when using levofloxacin with concomitant drugs that can result in prolongation of the QT interval (e.g., Class IA or Class III antiarrhythmics) or in patients with risk factors for torsade de pointes (e.g., known QT prolongation, uncorrected hypokalemia) [see Warnings and Precautions (5.11)].

The pharmacokinetic properties of levofloxacin in younger adults and elderly adults do not differ significantly when creatinine clearance is taken into consideration. However, since the drug is known to be substantially excreted by the kidney, the risk of toxic reactions to this drug may be greater in patients with impaired renal function. Because elderly patients are more likely to have decreased renal function, care should be taken in dose selection, and it may be useful to monitor renal function [see Clinical Pharmacology (12.3)].

#### 8.6 Renal Impairment

Clearance of levofloxacin is substantially reduced and plasma elimination half-life is substantially prolonged in patients with impaired renal function (creatinine clearance < 50 mL/min), requiring dosage adjustment in such patients to avoid accumulation. Neither hemodialysis nor continuous ambulatory peritoneal dialysis (CAPD) is effective in removal of levofloxacin from the body, indicating that supplemental doses of levofloxacin are not required following hemodialysis or CAPD [see Dosage and Administration (2.3)].

#### 8.7 Hepatic Impairment

Pharmacokinetic studies in hepatically impaired patients have not been conducted. Due to the limited extent of levofloxacin metabolism, the pharmacokinetics of levofloxacin are not expected to be affected by hepatic impairment.

#### **10 OVERDOSAGE**

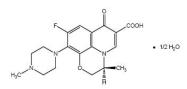
In the event of an acute overdosage, the stomach should be emptied. The patient should be observed and appropriate hydration maintained. Levofloxacin is not efficiently removed by hemodialysis or peritoneal dialysis.

Levofloxacin exhibits a low potential for acute toxicity. Mice, rats, dogs and monkeys exhibited the following clinical signs after receiving a single high dose of levofloxacin: ataxia, ptosis, decreased locomotor activity, dyspnea, prostration, tremors, and convulsions. Doses in excess of 1500 mg/kg orally and 250 mg/kg IV produced significant mortality in rodents.

#### **11 DESCRIPTION**

Levofloxacin is a synthetic broad-spectrum antibacterial agent for intravenous administration. Chemically, levofloxacin, a chiral fluorinated carboxyquinolone, is the pure (-)-(S)-enantiomer of the racemic drug substance ofloxacin. The chemical name is (-)-(S)-9-fluoro-2,3-dihydro-3-methyl-10-(4-methyl-1-piperazinyl)-7-oxo-7H-pyrido[1,2,3de]-1,4-benzoxazine-6-carboxylic acid hemihydrate.

#### Figure 1: The Chemical Structure of Levofloxacin



The molecular formula is  $C_{18}H_{20}FN_3O_4$  •  $\frac{1}{2}$  H\_2O and the molecular weight is 370.38. Levofloxacin USP is a pale or bright yellow, crystalline powder. The molecule exists as a zwitterion at the pH conditions in the small intestine.

The data demonstrate that from pH 0.6 to 5.8, the solubility of levofloxacin is essentially constant (approximately 100 mg/mL). Levofloxacin is considered *soluble to freely soluble* in this pH range, as defined by USP nomenclature. Above pH 5.8, the solubility increases rapidly to its maximum at pH 6.7 (272 mg/mL) and is considered *freely soluble* in this range. Above pH 6.7, the solubility decreases and reaches a minimum value (about 50 mg/mL) at a pH of approximately 6.9.

Levofloxacin has the potential to form stable coordination compounds with many metal

ions. This in vitro chelation potential has the following formation order:  $AI^{+3}>Cu^{+2}>Zn^{+2}>Mg^{+2}>Ca^{+2}$ .

#### **Excipients and Description of Dosage Forms**

The appearance of levofloxacin injection may range from a clear yellow to a clear greenish-yellow solution. This does not adversely affect product potency.

Levofloxacin Injection Premix in Single-Use Flexible Containers is a sterile, preservative-free aqueous solution of levofloxacin with pH ranging from 3.8 to 5.8. This is a dilute, non-pyrogenic, nearly isotonic premixed solution that contains levofloxacin in 5% Dextrose ( $D_5W$ ). Solutions of hydrochloric acid and sodium hydroxide may have been added to adjust the pH.

The flexible container is fabricated from a specially formulated non-plasticized film containing polypropylene, thermoplastic and thermoplastic elastomers. The amount of water that can permeate from the container into the overwrap is insufficient to affect the solution significantly. Solutions in contact with the flexible container can leach out certain of the container's chemical components in very small amounts within the expiration period. The suitability of the container material has been confirmed by tests in animals according to USP biological tests for plastic containers.

#### **12 CLINICAL PHARMACOLOGY**

#### 12.1 Mechanism of Action

Levofloxacin is a member of the fluoroquinolone class of antibacterial agents [see Microbiology (12.4)].

#### 12.3 Pharmacokinetics

The mean  $\pm$  SD pharmacokinetic parameters of levofloxacin determined under single and steady-state conditions following oral tablet, oral solution, or intravenous (IV) doses of levofloxacin are summarized in Table 8.

Table 8: Mean ± SD L	Levofloxacin F	PK Parameters
----------------------	----------------	---------------

	CL <sub>R</sub> (mL/min) 142 ± 21 103 ± 30 ND 112 ± 25 ND ND
	142 ± 21 103 ± 30 ND 112 ± 25 ND
$ \begin{array}{c c c c c c c c c c c c c c c c c c c $	103 ± 30 ND 112 ± 25 ND
$ \begin{array}{ c c c c c c c c c c c c c c c c c c c$	ND 112 ± 25 ND
	112 ± 25 ND
750 mg oral tablet <sup>5*</sup> 9.3 $\pm$ 1.6 1.6 $\pm$ 0.8 101 $\pm$ 20 129 $\pm$ 24 83 $\pm$ 17 7.5 $\pm$ 0.9	ND
	ND
$750 \text{ mg IV}^5$ $11.5 \pm 4.0^4$ ND $110 \pm 40$ $126 \pm 39$ $75 \pm 1.3$ $7.5 \pm 1.6$	ND
Multiple dose	
	$116 \pm 31$
500 mg every 24 h $IV^3$ 6.4 ± 0.8 ND 54.6 ± 11.1 158 ± 29 91 ± 12 7.0 ± 0.8	99 ± 28
500 mg or 250 mg every 24 h $8.7 \pm 4.0^7$ ND $72.5 \pm 51.2^7$ $154 \pm 72$ $111 \pm 58$ ND	ND
IV, patients with bacterial	
infection <sup>6</sup>	
	$116 \pm 28$
750 mg every 24 h $IV^5$ 12.1 ± 4.1 <sup>4</sup> ND         108 ± 34         126 ± 37         80 ± 27         7.9 ± 1.9	ND
500 mg oral tablet single dose, effects of	
gender and age:	
	$126 \pm 38$
	$106 \pm 40$
	$140 \pm 33$
	91 ± 29
500 mg oral single dose tablet, patients with	
renal insufficiency:	
CLCR 50 to 80 mL/min         7.5 ± 1.8         1.5 ± 0.5         95.6 ± 11.8         88 ± 10         ND         9.1 ± 0.9	57 ± 8
	$26 \pm 13$
CLCR <20 mL/min         8.2 ± 2.6         1.1 ± 1.0         263.5 ± 72.5         33 ± 8         ND         35 ± 5	13 ± 3
Hemodialysis         5.7 ± 1.0         2.8 ± 2.2         ND         ND         ND         76 ± 42	ND
CAPD $6.9 \pm 2.3$ $1.4 \pm 1.1$ ND         ND $51 \pm 24$	ND

<sup>1</sup> clearance/bioavailability

<sup>2</sup> volume of distribution/bioavailability

<sup>3</sup> healthy males 18 to 53 years of age

<sup>4</sup> 60 min infusion for 250 mg and 500 mg doses, 90 min infusion for 750 mg dose

<sup>5</sup> healthy male and female subjects 18 to 54 years of age

<sup>6</sup> 500 mg every 48 h for patients with moderate renal impairment (CLCR 20 to 50 mL/min) and infections of the

respiratory tract or skin

<sup>7</sup> dose-normalized values (to 500 mg dose), estimated by population pharmacokinetic modeling

<sup>8</sup> healthy males 22 to 75 years of age

<sup>9</sup> healthy females 18 to 80 years of age

<sup>10</sup> young healthy male and female subjects 18 to 36 years of age

<sup>11</sup> healthy elderly male and female subjects 66 to 80 years of age

<sup>12</sup> healthy males and females 19 to 55 years of age.

 $^*$  Absolute bioavailability; F=0.99  $\pm$  0.08 from a 500 mg tablet and F=0.99  $\pm$  0.06 from a 750 mg tablet; ND=not determined.

#### Absorption

Levofloxacin is rapidly and essentially completely absorbed after oral administration. Peak plasma concentrations are usually attained one to two hours after oral dosing. The absolute bioavailability of levofloxacin from a 500 mg tablet and a 750 mg tablet of levofloxacin are both approximately 99%, demonstrating complete oral absorption of levofloxacin. Following a single intravenous dose of levofloxacin to healthy volunteers, the mean  $\pm$  SD peak plasma concentration attained was 6.2  $\pm$  1.0 mcg/mL after a 500 mg dose infused over 60 minutes and 11.5  $\pm$  4.0 mcg/mL after a 750 mg dose infused over 90 minutes. Levofloxacin oral solution and tablet formulations are bioequivalent.

Levofloxacin pharmacokinetics are linear and predictable after single and multiple oral or IV dosing regimens. Steady-state conditions are reached within 48 hours following a 500 mg or 750 mg once-daily dosage regimen. The mean  $\pm$  SD peak and trough plasma concentrations attained following multiple once-daily oral dosage regimens were approximately 5.7  $\pm$  1.4 and 0.5  $\pm$  0.2 mcg/mL after the 500 mg doses, and 8.6  $\pm$  1.9 and 1.1  $\pm$  0.4 mcg/mL after the 750 mg doses, respectively. The mean  $\pm$  SD peak and trough plasma concentrations attained following multiple once-daily IV regimens were approximately 6.4  $\pm$  0.8 and 0.6  $\pm$  0.2 mcg/mL after the 500 mg doses, and 1.1  $\pm$  4.1 and 1.3  $\pm$  0.71 mcg/mL after the 750 mg doses, respectively. Oral administration of a 500 mg dose of levofloxacin with food prolongs the time to peak concentration by approximately 1 hour and decreases the peak concentration by approximately 14% following tablet and approximately 25% following oral solution administration. Therefore, levofloxacin oral solution be taken 1 hour before or 2 hours after eating.

The plasma concentration profile of levofloxacin after IV administration is similar and comparable in extent of exposure (AUC) to that observed for levofloxacin tablets when equal doses (mg/mg) are administered. Therefore, the oral and IV routes of administration can be considered interchangeable (see Figure 2 and Figure 3).

Figure 2: Mean Levofloxacin Plasma Concentration vs. Time Profile: 750 mg

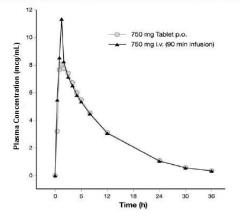
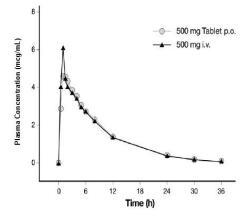


Figure 3: Mean Levofloxacin Plasma Concentration vs. Time Profile: 500 mg



#### Distribution

The mean volume of distribution of levofloxacin generally ranges from 74 to 112 L after single and multiple 500 mg or 750 mg doses, indicating widespread distribution into body tissues. Levofloxacin reaches its peak levels in skin tissues and in blister fluid of healthy subjects at approximately 3 hours after dosing. The skin tissue biopsy to plasma AUC ratio is approximately 2 and the blister fluid to plasma AUC ratio is approximately 2 and the blister fluid to plasma AUC ratio is approximately ratio and the blister fluid to plasma 500 mg doses of levofloxacin, respectively, to healthy subjects. Levofloxacin also penetrates well into lung tissues. Lung tissue concentrations were generally 2- to 5-fold higher than plasma concentrations and ranged from approximately 2.4 to 11.3 mcg/g over a 24-hour period after a single 500 mg oral dose.

*In vitro*, over a clinically relevant range (1 to 10 mcg/mL) of serum/plasma levofloxacin concentrations, levofloxacin is approximately 24 to 38% bound to serum proteins across all species studied, as determined by the equilibrium dialysis method. Levofloxacin is mainly bound to serum albumin in humans. Levofloxacin binding to serum proteins is independent of the drug concentration.

#### Metabolism

Levofloxacin is stereochemically stable in plasma and urine and does not invert metabolically to its enantiomer, D-ofloxacin. Levofloxacin undergoes limited metabolism in humans and is primarily excreted as unchanged drug in the urine. Following oral administration, approximately 87% of an administered dose was recovered as unchanged drug in urine within 48 hours, whereas less than 4% of the dose was recovered in faces in 72 hours. Less than 5% of an administered dose was recovered in the urine as the desmethyl and N-oxide metabolites, the only metabolites identified in humans. These metabolites have little relevant pharmacological activity.

#### Excretion

Levofloxacin is excreted largely as unchanged drug in the urine. The mean terminal plasma elimination half-life of levofloxacin ranges from approximately 6 to 8 hours following single or multiple doses of levofloxacin given orally or intravenously. The mean apparent total body clearance and renal clearance range from approximately 144 to 226 mL/min and 96 to 142 mL/min, respectively. Renal clearance in excess of the glomerular filtration rate suggests that tubular secretion of levofloxacin occurs in addition to its glomerular filtration. Concomitant administration of either cimetidine or probenecid results in approximately 24% and 35% reduction in the levofloxacin renal clearance, respectively, indicating that secretion of levofloxacin occurs in the renal proximal tubule. No levofloxacin crystals were found in any of the urine samples freshly collected from subjects receiving levofloxacin.

#### Geriatric

There are no significant differences in levofloxacin pharmacokinetics between young and elderly subjects when the subjects' differences in creatinine clearance are taken into consideration. Following a 500 mg oral dose of levofloxacin to healthy elderly subjects (66 to 80 years of age), the mean terminal plasma elimination half-life of levofloxacin was about 7.6 hours, as compared to approximately 6 hours in younger adults. The difference was attributable to the variation in renal function status of the subjects and was not believed to be clinically significant. Drug absorption appears to be unaffected by age. Levofloxacin dose adjustment based on age alone is not necessary [see Use in Specific Populations (8.5)].

#### Pediatrics

The pharmacokinetics of levofloxacin following a single 7 mg/kg intravenous dose were investigated in pediatric patients ranging in age from 6 months to 16 years. Pediatric patients cleared levofloxacin faster than adult patients, resulting in lower plasma exposures than adults for a given mg/kg dose. Subsequent pharmacokinetic analyses predicted that a dosage regimen of 8 mg/kg every 12 hours (not to exceed 250 mg per dose) for pediatric patients 6 months to 17 years of age would achieve comparable steady state plasma exposures (AUC<sub>0.24</sub> and C<sub>max</sub>) to those observed in adult patients administered 500 mg of levofloxacin once every 24 hours.

#### Gender

There are no significant differences in levofloxacin pharmacokinetics between male and female subjects when subjects' differences in creatinine clearance are taken into consideration. Following a 500 mg oral dose of levofloxacin to healthy male subjects, the mean terminal plasma elimination half-life of levofloxacin was about 7.5 hours, as compared to approximately 6.1 hours in female subjects. This difference was attributable to the variation in renal function status of the male and female subjects and was not believed to be clinically significant. Drug absorption appears to be unaffected by the gender of the subjects. Dose adjustment based on gender alone is not necessary.

#### Race

The effect of race on levofloxacin pharmacokinetics was examined through a covariate analysis performed on data from 72 subjects: 48 white and 24 non-white. The apparent total body clearance and apparent volume of distribution were not affected by the race of the subjects.

#### **Renal Impairment**

Clearance of levofloxacin is substantially reduced and plasma elimination half-life is substantially prolonged in adult patients with impaired renal function (creatinine clearance < 50 mL/min), requiring dosage adjustment in such patients to avoid accumulation. Neither hemodialysis nor continuous ambulatory peritoneal dialysis (CAPD) is effective in removal of levofloxacin from the body, indicating that supplemental doses of levofloxacin are not required following hemodialysis or CAPD [see Dosage and Administration (2.3), Use in Specific Populations (8.6)].

#### Hepatic Impairment

Pharmacokinetic studies in hepatically impaired patients have not been conducted. Due to the limited extent of levofloxacin metabolism, the pharmacokinetics of levofloxacin are not expected to be affected by hepatic impairment [see Use in Specific Populations (8.7)].

#### **Bacterial Infection**

The pharmacokinetics of levofloxacin in patients with serious community-acquired bacterial infections are comparable to those observed in healthy subjects.

#### **Drug-Drug Interactions**

The potential for pharmacokinetic drug interactions between levofloxacin and antacids, warfarin, theophylline, cyclosporine, digoxin, probenecid, and cimetidine has been evaluated [see Drug Interactions (7)].

#### 12.4 Microbiology

#### Mechanism of Action

Levofloxacin is the L-isomer of the racemate, ofloxacin, a quinolone antimicrobial agent.

The antibacterial activity of ofloxacin resides primarily in the L-isomer. The mechanism of action of levofloxacin and other fluoroquinolone antimicrobials involves inhibition of bacterial topoisomerase IV and DNA gyrase (both of which are type II topoisomerases), enzymes required for DNA replication, transcription, repair and recombination.

#### Mechanism of Resistance

Fluoroquinolone resistance can arise through mutations in defined regions of DNA gyrase or topoisomerase IV, termed the Quinolone-Resistance Determining Regions (QRDRs), or through altered efflux.

Fluoroquinolones, including levofloxacin, differ in chemical structure and mode of action from aminoglycosides, macrolides and  $\beta$ -lactam antibiotics, including penicillins. Fluoroquinolones may, therefore, be active against bacteria resistant to these antimicrobials.

Resistance to levofloxacin due to spontaneous mutation *in vitro* is a rare occurrence (range:  $10^{-9}$  to  $10^{-10}$ ). Cross-resistance has been observed between levofloxacin and some other fluoroquinolones, some microorganisms resistant to other fluoroquinolones may be susceptible to levofloxacin.

#### Activity in vitro and in vivo

Levofloxacin has in vitro activity against Gram-negative and Gram-positive bacteria.

Levofloxacin has been shown to be active against most isolates of the following bacteria both *in vitro* and in clinical infections as described in *Indications and Usage (1):* 

#### Gram-Positive Bacteria

Enterococcus faecalis Staphylococcus aureus (methicillin-susceptible isolates) Staphylococcus epidermidis (methicillin-susceptible isolates) Staphylococcus saprophyticus Streptococcus pneumoniae (including multi-drug resistant isolates [MDRSP]<sup>1</sup>) Streptococcus pyogenes

<sup>1</sup>MDRSP (Multi-drug resistant *Streptococcus pneumoniae*) isolates are isolates resistant to two or more of the following antibiotics: penicillin (MIC  $\geq 2 \text{ mcg/mL}$ ), 2<sup>nd</sup> generation cephalosporins, e.g., cefuroxime; macrolides, tetracyclines and trimethoprim/sulfamethoxazole.

#### Gram-Negative Bacteria

Enterobacter cloacae Escherichia coli Haemophilus influenzae Haemophilus parainfluenzae Klebsiella pneumoniae Legionella pneumophila Moraxella catarrhalis Proteus mirabilis Pseudomonas aeruginosa Serratia marcescens

#### Other Bacteria

Chlamydophila pneumoniae Mycoplasma pneumoniae

The following *in vitro* data are available, <u>but their clinical significance is</u> <u>unknown</u>: Levofloxacin exhibits *in vitro* minimum inhibitory concentrations (MIC values) of 2 mcg/mL or less against most ( $\geq$ 90%) isolates of the following microorganisms; however, the safety and effectiveness of levofloxacin in treating clinical infections due to these bacteria have not been established in adequate and well-controlled clinical trials.

#### Gram-Positive Bacteria

Staphylococcus haemolyticus β-hemolytic Streptococcus (Group C/F) β-hemolytic Streptococcus (Group G) Streptococcus agalactiae Streptococcus milleri Viridans group streptococci Bacillus anthracis

#### Gram-Negative Bacteria

Acinetobacter baumannii Acinetobacter woffii Bordetella pertussis Citrobacter koseri Citrobacter koseri Enterobacter sakazakii Klebsiella oxytoca Morganella morganii Pantoea agglomerans Proteus vulgaris Providencia rettgeri Providencia stuartii Pseudomonas fluorescens Yersinia pestis

Anaerobic Gram-Positive Bacteria

#### Susceptibility Testing

For specific information regarding susceptibility test interpretive criteria, and associated test methods and quality control standards recognized by FDA for this drug, please see https://www.fda.gov/STIC.

#### **13 NONCLINICAL TOXICOLOGY**

#### 13.1 Carcinogenesis, Mutagenesis, Impairment of Fertility

In a lifetime bioassay in rats, levofloxacin exhibited no carcinogenic potential following daily dietary administration for 2 years; the highest dose (100 mg/kg/day) was 1.4 times the highest recommended human dose (750 mg) based upon relative body surface area. Levofloxacin did not shorten the time to tumor development of UV-induced skin tumors in hairless albino (Skh-1) mice at any levofloxacin dose level and was therefore not photo-carcinogenic under conditions of this study. Dermal levofloxacin concentrations in the hairless mice ranged from 25 to 42 mcg/g at the highest levofloxacin dose level (300 mg/kg/day) used in the photo-carcinogenicity study. By comparison, dermal levofloxacin concentrations in human subjects receiving 750 mg of levofloxacin averaged approximately 11.8 mcg/g at  $C_{max}$ .

Levofloxacin was not mutagenic in the following assays: Ames bacterial mutation assay (*S. typhimurium* and *E. coli*), CHO/HGPRT forward mutation assay, mouse micronucleus test, mouse dominant lethal test, rat unscheduled DNA synthesis assay, and the mouse sister chromatid exchange assay. It was positive in the *in vitro* chromosomal aberration (CHL cell line) and sister chromatid exchange (CHL/IU cell line) assays.

Levofloxacin caused no impairment of fertility or reproductive performance in rats at oral doses as high as 360 mg/kg/day, corresponding to 4.2 times the highest recommended human dose based upon relative body surface area and intravenous doses as high as 100 mg/kg/day, corresponding to 1.2 times the highest recommended human dose based upon relative body surface area.

#### 13.2 Animal Toxicology and/or Pharmacology

Levofloxacin and other quinolones have been shown to cause arthropathy in immature animals of most species tested [see Warnings and Precautions (5.12)]. In immature dogs (4 to 5 months old), oral doses of 10 mg/kg/day for 7 days and intravenous doses of 4 mg/kg/day for 14 days of levofloxacin resulted in arthropathic lesions. Administration at oral doses of 300 mg/kg/day for 7 days and intravenous doses of 60 mg/kg/day for 4 weeks produced arthropathy in juvenile rats. Three-month old beagle dogs dosed orally with levofloxacin at 40 mg/kg/day exhibited clinically severe arthrotoxicity resulting in the termination of dosing at Day 8 of a 14-day dosing routine. Slight musculoskeletal clinical effects, in the absence of gross pathological or histopathological effects, resulted from the lowest dose level of 2.5 mg/kg/day (approximately 0.2-fold the pediatric dose based upon AUC comparisons). Synovitis and articular cartilage lesions were observed at the 10 and 40 mg/kg dose levels (approximately 0.7-fold and 2.4-fold the pediatric dose, respectively, based on AUC comparisons). Articular cartilage gross pathology and histopathology persisted to the end of the 18-week recovery period for those dogs from the 10 and 40 mg/kg/day dose levels.

When tested in a mouse ear swelling bioassay, levofloxacin exhibited phototoxicity similar in magnitude to ofloxacin, but less phototoxicity than other quinolones.

While crystalluria has been observed in some intravenous rat studies, urinary crystals are not formed in the bladder, being present only after micturition and are not associated with nephrotoxicity.

In mice, the CNS stimulatory effect of quinolones is enhanced by concomitant administration of non-steroidal anti-inflammatory drugs.

In dogs, levofloxacin administered at 6 mg/kg or higher by rapid intravenous injection produced hypotensive effects. These effects were considered to be related to histamine release.

In vitro and in vivo studies in animals indicate that levofloxacin is neither an enzyme inducer nor inhibitor in the human therapeutic plasma concentration range; therefore, no drug metabolizing enzyme-related interactions with other drugs or agents are anticipated.

#### 14 CLINICAL STUDIES

#### 14.1 Nosocomial Pneumonia

Adult patients with clinically and radiologically documented nosocomial pneumonia were enrolled in a multicenter, randomized, open-label study comparing intravenous levofloxacin (750 mg once daily) followed by oral levofloxacin (750 mg once daily) for a total of 7 to 15 days to intravenous imipenem/cilastatin (500 to 1000 mg every 6 to 8 hours daily) followed by oral ciprofloxacin (750 mg every 12 hours daily) for a total of 7 to 15 days. Levofloxacin-treated patients received an average of 7 days of intravenous therapy (range: 1 to 16 days); comparator-treated patients received an average of 8 days of intravenous therapy (range: 1 to 19 days).

Overall, in the clinically and microbiologically evaluable population, adjunctive therapy was empirically initiated at study entry in 56 of 93 (60.2%) patients in the levofloxacin arm and 53 of 94 (56.4%) patients in the comparator arm. The average duration of adjunctive therapy was 7 days in the levofloxacin arm and 7 days in the comparator. In clinically and microbiologically evaluable patients with documented *Pseudomonas aeruginosa* infection, 15 of 17 (88.2%) received ceftazidime (N = 11) or piperacillin/tazobactam (N = 4) in the levofloxacin arm and 16 of 17 (94.1%) received an

aminoglycoside in the comparator arm. Overall, in clinically and microbiologically evaluable patients, vancomycin was added to the treatment regimen of 37 of 93 (39.8%) patients in the levofloxacin arm and 28 of 94 (29.8%) patients in the comparator arm for suspected methicillin-resistant *S. aureus* infection.

Clinical success rates in clinically and microbiologically evaluable patients at the posttherapy visit (primary study endpoint assessed on day 3 to 15 after completing therapy) were 58.1% for levofloxacin and 60.6% for comparator. The 95% Cl for the difference of response rates (levofloxacin minus comparator) was [-17.2, 12.0]. The microbiological eradication rates at the posttherapy visit were 66.7% for levofloxacin and 60.6% for comparator. The 95% Cl for the difference of eradication rates (levofloxacin minus comparator) was [-8.3, 20.3]. Clinical success and microbiological eradication rates the posttherapy visit were 66.7% for levofloxacin minus comparator) was [-8.3, 20.3]. Clinical success and microbiological eradication rates were for the difference of eradication rates (levofloxacin minus comparator) was [-8.3, 20.3]. Clinical success and microbiological eradication rates (levofloxacin minus comparator) was [-8.3, 20.3]. Clinical success and microbiological eradication rates (levofloxacin minus comparator) was [-8.3, 20.3]. Clinical success and microbiological eradication rates (levofloxacin minus comparator) was [-8.3, 20.3]. Clinical success and microbiological eradication rates (levofloxacin minus comparator) was [-8.3, 20.3]. Clinical success and microbiological eradication rates (levofloxacin minus comparator) was [-8.3, 20.3]. Clinical success and microbiological eradication rates (levofloxacin minus comparator) was [-8.3, 20.3]. Clinical success and microbiological eradication rates (levofloxacin minus comparator) was [-8.3, 20.3]. Clinical success and microbiological eradication rates (levofloxacin minus comparator) was [-8.3, 20.3]. Clinical success and microbiological eradication rates (levofloxacin minus comparator) was [-8.3, 20.3]. Clinical success and microbiological eradication rates (levofloxacin minus comparator) was [-8.3, 20.3]. Clinical success and microbiological eradication rates (levofloxacin minus comparator) was [-8.3, 20.3]. Clinical success and microbiological eradication ra

#### Table 9: Clinical Success Rates and Bacteriological Eradication Rates (Nosocomial Pneumonia)

Pathogen	N	Levofloxacin No. (%) of Patients Microbiologic/Clinical Outcomes	N	Imipenem/Cilastatin No. (%) of Patients Microbiologic/Clinical Outcomes
MSSA*	21	14 (66.7)/13 (61.9)	19	13 (68.4)/15 (78.9)
P. aeruginosa <sup>†</sup>	17	10 (58.8)/11 (64.7)	17	5 (29.4)/7 (41.2)
S. marcescens	11	9 (81.8)/7 (63.6)	7	2 (28.6)/3 (42.9)
E. coli	12	10 (83.3)/7 (58.3)	11	7 (63.6)/8 (72.7)
K. pneumoniae‡	11	9 (81.8)/5 (45.5)	7	6 (85.7)/3 (42.9)
H. influenzae	16	13 (81.3)/10 (62.5)	15	14 (93.3)/11 (73.3)
S. pneumoniae	4	3 (75.0)/3 (75.0)	7	5 (71.4)/4 (57.1)

\* Methicillin-susceptible *S. aureus* 

<sup>†</sup> See above text for use of combination therapy

<sup>‡</sup> The observed differences in rates for the clinical and microbiological outcomes may reflect other factors that were not accounted for in the study

#### 14.2 Community-Acquired Pneumonia: 7 to 14 day Treatment Regimen

Adult inpatients and outpatients with a diagnosis of community-acquired bacterial pneumonia were evaluated in 2 pivotal clinical studies. In the first study, 590 patients were enrolled in a prospective, multi-center, unblinded randomized trial comparing levofloxacin 500 mg once daily orally or intravenously for 7 to 14 days to ceftriaxone 1 to 2 grams intravenously once or in equally divided doses twice daily followed by cefuroxime axetil 500 mg orally twice daily for a total of 7 to 14 days. Patients assigned to treatment with the control regimen were allowed to receive erythromycin (or doxycycline if intolerant of erythromycin) if an infection due to atypical pathogens was suspected or proven. Clinical and microbiologic evaluations were performed during treatment, 5 to 7 days posttherapy, and 3 to 4 weeks posttherapy. Clinical success (cure plus improvement) with levofloxacin at 5 to 7 days posttherapy, the primary efficacy variable in this study, was superior (95%) to the control group (83%). The 95% CI for the difference of response rates (levofloxacin minus comparator) was [-6, 19]. In the second study, 264 patients were enrolled in a prospective, multi-center, noncomparative trial of 500 mg levofloxacin administered orally or intravenously once daily for 7 to 14 days. Clinical success for clinically evaluable patients was 93%. For both studies, the clinical success rate in patients with atypical pneumonia due to Chlamydophila pneumoniae, Mycoplasma pneumoniae, and Legionella pneumophila were 96%, 96%, and 70%, respectively. Microbiologic eradication rates across both studies are presented in Table 10.

#### Table 10: Bacteriological Eradication Rates Across 2 Community Acquired Pneumonia Clinical Studies

Pathogen	No. Pathogens	Bacteriological Eradication Rate (%)
H. influenzae	55	98
S. pneumoniae	83	95
S. aureus	17	88
M. catarrhalis	18	94
H. parainfluenzae	19	95
K. pneumoniae	10	100.0

## Community-Acquired Pneumonia Due to Multi-Drug Resistant *Streptococcus* pneumoniae

Levofloxacin was effective for the treatment of community-acquired pneumonia caused by multi-drug resistant *Streptococcus pneumoniae* (MDRSP). MDRSP isolates are isolates resistant to two or more of the following antibacterials: penicillin (MIC  $\geq 2 \text{ mcg/mL}$ ), 2<sup>nd</sup> generation cephalosporins (e.g., cefuroxime, macrolides, tetracyclines and trimethoprim/sulfamethoxazole). Of 40 microbiologically evaluable patients with MDRSP isolates, 38 patients (95.0%) achieved clinical and bacteriologic success at post-therapy. The clinical and bacterial success rates are shown in Table 11.

# Table 11: Clinical and Bacterial Success Rates for Levofloxacin-Treated MDRSP in Community Acquired Pneumonia Patients (Population Valid for Efficacy)

Screening Susceptibility	Clinical S	Clinical Success		Bacteriological Success <sup>*</sup>		
	n/N <sup>†</sup>	%	n/N <sup>‡</sup>	%		
Penicillin-resistant	16/17	94.1	16/17	94.1		
2 <sup>nd</sup> generation Cephalosporin resistant	31/32	96.9	31/32	96.9		
Macrolide-resistant	28/29	96.6	28/29	96.6		
Trimethoprim/Sulfamethoxazole resistant	17/19	89.5	17/19	89.5		
Tetracycline-resistant	12/12	100	12/12	100		

\* One patient had a respiratory isolate that was resistant to tetracycline, cefuroxime, macrolides and TMP/SMX and intermediate to penicillin and a blood isolate that was intermediate to penicillin and cefuroxime and resistant to the other classes. The patient is included in the database based on respiratory isolate.

 $^{\dagger}$  n = the number of microbiologically evaluable patients who were clinical successes; N

 number of microbiologically evaluable patients in the designated resistance group.
 n = the number of MDRSP isolates eradicated or presumed eradicated in microbiologically evaluable patients; N = number of MDRSP isolates in a designated resistance group.

Not all isolates were resistant to all antimicrobial classes tested. Success and eradication rates are summarized in Table 12.

#### Table 12: Clinical Success and Bacteriologic Eradication Rates for Resistant Streptococcus pneumoniae (Community Acquired Pneumonia)

Type of Resistance	Clinical Success	Bacteriologic Eradication
Resistant to 2 antibacterials	17/18 (94.4%)	17/18 (94.4%)
Resistant to 3 antibacterials	14/15 (93.3%)	14/15 (93.3%)
Resistant to 4 antibacterials	7/7 (100%)	7/7 (100%)
Resistant to 5 antibacterials	0	0
Bacteremia with MDRSP	8/9 (89%)	8/9 (89%)

#### 14.3 Community-Acquired Pneumonia: 5-day Treatment Regimen

To evaluate the safety and efficacy of the higher dose and shorter course of levofloxacin, 528 outpatient and hospitalized adults with clinically and radiologically determined mild to severe community-acquired pneumonia were evaluated in a doubleblind, randomized, prospective, multicenter study comparing levofloxacin 750 mg, IV or orally, every day for five days or levofloxacin 500 mg IV or orally, every day for 10 days.

Clinical success rates (cure plus improvement) in the clinically evaluable population were 90.9% in the levofloxacin 750 mg group and 91.1% in the levofloxacin 500 mg group. The 95% Cl for the difference of response rates (levofloxacin 750 minus levofloxacin 500) was [-5.9, 5.4]. In the clinically evaluable population (31 to 38 days after enrollment) pneumonia was observed in 7 out of 151 patients in the levofloxacin 750 mg group and 2 out of 147 patients in the levofloxacin 500 mg group. Given the small numbers observed, the significance of this finding cannot be determined statistically. The microbiological efficacy of the 5-day regimen was documented for infections listed in Table 13.

#### Table 13: Bacteriological Eradication Rates (Community-Acquired Pneumonia)

S. pneumoniae	19/20 (95%)
Haemophilus influenzae	12/12 (100%)
Haemophilus parainfluenzae	10/10 (100%)
Mycoplasma pneumoniae	26/27 (96%)
Chlamydophila pneumoniae	13/15 (87%)

#### 14.4 Acute Bacterial Sinusitis: 5-day and 10 to 14 day Treatment Regimens

Levofloxacin is approved for the treatment of acute bacterial sinusitis (ABS) using either 750 mg by mouth x 5 days or 500 mg by mouth once daily  $\times$  10 to 14 days. To evaluate the safety and efficacy of a high dose short course of levofloxacin, 780 outpatient adults with clinically and radiologically determined acute bacterial sinusitis were evaluated in a double-blind, randomized, prospective, multicenter study comparing levofloxacin 750 mg by mouth once daily for five days to levofloxacin 500 mg by mouth once daily for 10 days.

Clinical success rates (defined as complete or partial resolution of the pre-treatment signs and symptoms of ABS to such an extent that no further antibiotic treatment was deemed necessary) in the microbiologically evaluable population were 91.4% (139/152) in the levofloxacin 750 mg group and 88.6% (132/149) in the levofloxacin 500 mg group at the test-of-cure (TOC) visit (95% CI [-4.2, 10.0] for levofloxacin 750 mg minus levofloxacin 500 mg).

Rates of clinical success by pathogen in the microbiologically evaluable population who had specimens obtained by antral tap at study entry showed comparable results for the five- and ten-day regimens at the test-of-cure visit 22 days post treatment (see Table 14).

#### Table 14: Clinical Success Rate by Pathogen at the TOC in Microbiologically Evaluable Subjects Who Underwent Antral Puncture (Acute Bacterial Sinusitis)

Pathogen	Levofloxacin 750 mg x 5 days	Levofloxacin 500 mg x 10 days				
Streptococcus pneumoniae*	25/27 (92.6%)	26/27 (96.3%)				
Haemophilus influenzae*	19/21 (90.5%)	25/27 (92.6%)				
Moraxella catarrhalis*	10/11 (90.9%)	13/13 (100%)				
* Note: Forty percent of the subjects in this trial had specimens obtained by sinus						

endoscopy. The efficacy data for subjects whose specimen was obtained endoscopically were comparable to those presented in the above table.

#### 14.5 Complicated Skin and Skin Structure Infections

Three hundred ninety-nine patients were enrolled in an open-label, randomized, comparative study for complicated skin and skin structure infections. The patients were randomized to receive either levofloxacin 750 mg once daily (IV followed by oral), or an approved comparator for a median of  $10 \pm 4.7$  days. As is expected in complicated skin and skin structure infections, surgical procedures were performed in the levofloxacin and comparator groups. Surgery (incision and drainage or debridement) was performed on 45% of the levofloxacin-treated patients and 44% of the comparator-treated patients, either shortly before or during antibiotic treatment and formed an integral part of therapy for this indication.

Among those who could be evaluated clinically 2 to 5 days after completion of study drug, overall success rates (improved or cured) were 116/138 (84.1%) for patients treated with levofloxacin and 106/132 (80.3%) for patients treated with the comparator.

Success rates varied with the type of diagnosis ranging from 68% in patients with infected ulcers to 90% in patients with infected wounds and abscesses. These rates were equivalent to those seen with comparator drugs.

#### 14.6 Chronic Bacterial Prostatitis

Adult patients with a clinical diagnosis of prostatitis and microbiological culture results from urine sample collected after prostatic massage (VB<sub>3</sub>) or expressed prostatic secretion (EPS) specimens obtained via the Meares-Stamey procedure were enrolled in a multicenter, randomized, double-blind study comparing oral levofloxacin 500 mg, once daily for a total of 28 days to oral ciprofloxacin 500 mg, twice daily for a total of 28 days. The primary efficacy endpoint was microbiologic efficacy in microbiologically evaluable patients. A total of 136 and 125 microbiologically evaluable patients were enrolled in the levofloxacin and ciprofloxacin groups, respectively. The microbiologic eradication rate by patient infection at 5 to 18 days after completion of therapy was 75.0% in the levofloxacin group and 76.8% in the ciprofloxacin group (95% CI [-12.58, 8.98] for levofloxacin ninus ciprofloxacin). The overall eradication rates for pathogens of interest are presented in Table 15.

#### Table 15: Bacteriological Eradication Rates (Chronic Bacterial Prostatitis)

Pathogen	Levofle	Levofloxacin (N = 136)		Ciprofloxacin (N = 125)		
	N	Eradication	N	Eradication		
E. coli	15	14 (93.3%)	11	9 (81.8%)		
E. faecalis	54	39 (72.2%)	44	33 (75.0%)		
S. epidermidis <sup>*</sup>	11	9 (81.8%)	14	11 (78.6%)		
* Eradication rates shown are for patients who had a sole pathogen only; mixed cultures						

were excluded.

Eradication rates for *S. epidermidis* when found with other co-pathogens are consistent with rates seen in pure isolates.

Clinical success (cure + improvement with no need for further antibiotic therapy) rates in microbiologically evaluable population 5 to 18 days after completion of therapy were 75.0% for levofloxacin-treated patients and 72.8% for ciprofloxacin-treated patients (95% CI [-8.87, 13.27] for levofloxacin minus ciprofloxacin). Clinical long-term success (24 to 45 days after completion of therapy) rates were 66.7% for the levofloxacintreated patients and 76.9% for the ciprofloxacin-treated patients (95% CI [-23.40, 2.89] for levofloxacin minus ciprofloxacin).

#### 14.7 Complicated Urinary Tract Infections and Acute Pyelonephritis: 5-day Treatment Regimen

To evaluate the safety and efficacy of the higher dose and shorter course of levofloxacin, 1109 patients with cUTI and AP were enrolled in a randomized, doubleblind, multicenter clinical trial conducted in the U.S. from November 2004 to April 2006 comparing levofloxacin 750 mg IV or orally once daily for 5 days (546 patients) with ciprofloxacin 400 mg IV or 500 mg orally twice daily for 10 days (563 patients). Patients with AP complicated by underlying renal diseases or conditions such as complete obstruction, surgery, transplantation, concurrent infection or congenital mafformation were excluded. Efficacy was measured by bacteriologic eradication of the baseline. The post-therapy (test-of-cure) visit occurred 10 to 14 days after the last active dose of levofloxacin.

The bacteriologic cure rates overall for levofloxacin and control at the test-of-cure (TOC) visit for the group of all patients with a documented pathogen at baseline (modified intent to treat or mITT) and the group of patients in the mITT population who closely followed the protocol (Microbiologically Evaluable) are summarized in Table 16.

#### Table 16: Bacteriological Eradication at Test-of-Cure

	Levof	loxacin	Cipro	floxacin	Overall Difference		
	750 mg orally or IV		400 mg IV/500 mg orally		[95% CI]		
	once daily	for 5 days	twice dail	y for 10 days			
	n/N	%	n/N	%	Levofloxacin- Ciprofloxacin		
mITT Population*							
Overall (cUTI or AP)	252/333	75.7	239/318	75.2	0.5 (-6.1, 7.1)		
cUTI	168/230	73.0	157/213	73.7			
AP	84/103	81.6	82/105	78.1			
	Microbiologically Evaluable Population <sup>†</sup>						
Overall (cUTI or AP)	228/265	86.0	215/241	89.2	-3.2 [-8.9, 2.5]		
cUTI	154/185	83.2	144/165	87.3			
AP	74/80	92.5	71/76	93.4			

<sup>\*</sup> The mITT population included patients who received study medication and who had a positive (≥10<sup>5</sup> CFU/mL) urine culture with no more than 2 uropathogens at baseline. Patients with missing response were counted as failures in this analysis.

<sup>†</sup> The Microbiologically Evaluable population included patients with a confirmed diagnosis of cUTI or AP, a causative organism(s) at baseline present at  $\geq 10^5$  CFU/mL, a valid test-of-cure urine culture, no pathogen isolated from blood resistant to study drug, no premature discontinuation or loss to follow-up, and compliance with treatment (among other criteria).

Microbiologic eradication rates in the Microbiologically Evaluable population at TOC for individual pathogens recovered from patients randomized to levofloxacin treatment are presented in Table 17.

#### Table 17: Bacteriological Eradication Rates for Individual Pathogens Recovered From Patients Randomized to Levofloxacin 750 mg QD for 5 Days Treatment

Pathogen	Bacteriological Eradication Rate (n/N)	%
Escherichia coli <sup>*</sup>	155/172	90
Klebsiella pneumoniae	20/23	87
Proteus mirabilis	12/12	100

#### 14.8 Complicated Urinary Tract Infections and Acute Pyelonephritis: 10-day Treatment Regimen

To evaluate the safety and efficacy of the 250 mg dose, 10 day regimen of levofloxacin, 567 patients with uncomplicated UTI, mild-to-moderate cUTI, and mild-to-moderate AP were enrolled in a randomized, double-blind, multicenter clinical trial conducted in the U.S. from June 1993 to January 1995 comparing levofloxacin 250 mg orally once daily for 10 days (285 patients) with ciprofloxacin 500 mg orally twice daily for 10 days (282 patients). Patients with a resistant pathogen, recurrent UTI, women over age 55 years, and with an indwelling catheter were initially excluded, prior to protocol amendment which took place after 30% of enrollment. Microbiological efficacy was measured by bacteriologic eradication of the baseline organism(s) at 1 to 12 days post-therapy in patients with a pathogen identified at baseline.

The bacteriologic cure rates overall for levofloxacin and control at the test-of-cure (TOC) visit for the group of all patients with a documented pathogen at baseline (modified intent to treat or mITT) and the group of patients in the mITT population who closely followed the protocol (Microbiologically Evaluable) are summarized in Table 18.

#### Table 18: Bacteriological Eradication Overall (cUTI or AP) at Test-Of-Cure\*

	Levoflox		Ciproflo	
	250 mg once	e daily for	500 mg twice	daily for 10
	10 da	ys	day	S
	n/N	%	n/N	%
mITT Population <sup>†</sup>	174/209	83.3	184/219	84.0
Microbiologically Evaluable Population <sup>‡</sup>	164/177	92.7	159/171	93.0

\* 1 to 9 days posttherapy for 30% of subjects enrolled prior to a protocol amendment; 5 to 12 days posttherapy for 70% of subjects.

<sup>†</sup> The mITT population included patients who had a pathogen isolated at baseline. Patients with missing response were counted as failures in this analysis.

\* The Microbiologically Evaluable population included mITT patients who met protocolspecified evaluability criteria.

#### 14.9 Inhalational Anthrax (Post-Exposure)

The effectiveness of levofloxacin for this indication is based on plasma concentrations achieved in humans, a surrogate endpoint reasonably likely to predict clinical benefit. Levofloxacin has not been tested in humans for the post-exposure prevention of inhalation anthrax. The mean plasma concentrations of levofloxacin associated with a statistically significant improvement in survival over placebo in the rhesus monkey model of inhalational anthrax are reached or exceeded in adult and pediatric patients receiving the recommended oral and intravenous dosage regimens [see Indications and Usage (1.7); Dosage and Administration (2.1, 2.2)].

Levofloxacin pharmacokinetics have been evaluated in adult and pediatric patients. The mean (± SD) steady state peak plasma concentration in human adults receiving 500 mg orally or intravenously once daily is 5.7 ± 1.4 and 6.4 ± 0.8 mcg/mL, respectively; and the corresponding total plasma exposure (AUC<sub>0-24</sub>) is 47.5 ± 6.7 and 54.6 ± 11.1 mcg•h/mL, respectively. The predicted steady-state pharmacokinetic parameters in pediatric patients ranging in age from 6 months to 17 years receiving 8 mg/kg orally every 12 hours (not to exceed 250 mg per dose) were calculated to be comparable to those observed in adults receiving 500 mg orally once daily [see Clinical Pharmacology (12.3)].

In adults, the safety of levofloxacin for treatment durations of up to 28 days is well characterized. However, information pertaining to extended use at 500 mg daily up to 60 days is limited. Prolonged levofloxacin therapy in adults should only be used when the benefit outweighs the risk.

In pediatric patients, the safety of levofloxacin for treatment durations of more than 14 days has not been studied. An increased incidence of musculoskeletal adverse events (arthralgia, arthritis, tendinopathy, gait abnormality) compared to controls has been observed in clinical studies with treatment duration of up to 14 days. Long-term safety data, including effects on cartilage, following the administration of levofloxacin to pediatric patients is limited [see Warnings and Precautions (5.11), Use in Specific Populations (8.4)].

A placebo-controlled animal study in rhesus monkeys exposed to an inhaled mean dose of 49 LD<sub>50</sub> ( $-2.7\times10^6$ ) spores (range 17 to 118 LD<sub>50</sub>) of *B. anthracis* (Ames strain) was conducted. The minimal inhibitory concentration (MIC) of levofloxacin for the anthrax strain used in this study was 0.125 mcg/mL. In the animals studied, mean plasma concentrations of levofloxacin achieved at expected T<sub>max</sub> (1 hour post-dose) following oral dosing to steady state ranged from 2.79 to 4.87 mcg/mL. Steady state trough concentrations at 24 hours post-dose ranged from 0.107 to 0.164 mcg/mL. Mean (SD) steady state AUC<sub>0-24</sub> was 33.4  $\pm$  3.2 mcg+h/mL (range 30.4 to 36.0 mcg+h/mL). Mortality due to anthrax for animals that received a 30 day regimen of oral levofloxacin beginning 24 hrs post exposure was significantly lower (1/10), compared to the placebo group (9/10) [P = 0.0011, 2-sided Fisher's Exact Test]. The one levofloxacin period.

#### 14.10 Plague

Efficacy studies of levofloxacin could not be conducted in humans with pneumonic plague for ethical and feasibility reasons. Therefore, approval of this indication was based on an efficacy study conducted in animals.

The mean plasma concentrations of levofloxacin associated with a statistically significant improvement in survival over placebo in an African green monkey model of pneumonic plague are reached or exceeded in adult and pediatric patients receiving the recommended oral and intravenous dosage regimens [see Indications and Usage (1.8), Dosage and Administration (2.1), (2.2)].

Levofloxacin pharmacokinetics have been evaluated in adult and pediatric patients. The mean ( $\pm$  SD) steady state peak plasma concentration in human adults receiving 500 mg orally or intravenously once daily is 5.7  $\pm$  1.4 and 6.4  $\pm$  0.8 mcg/mL, respectively; and the corresponding total plasma exposure (AUC<sub>0-24</sub>) is 47.5  $\pm$  6.7 and 54.6  $\pm$  11.1 mcg•h/mL, respectively. The predicted steady-state pharmacokinetic parameters in pediatric patients ranging in age from 6 months to 17 years receiving 8 mg/kg orally every 12 hours (not to exceed 250 mg per dose) were calculated to be comparable to those observed in adults receiving 500 mg orally once daily [*see Clinical Pharmacology* (12.3)].

A placebo-controlled animal study in African green monkeys exposed to an inhaled mean dose of 65 LD<sub>50</sub> (range 3 to 145 LD<sub>50</sub>) of *Yersinia pestis* (CO92 strain) was conducted. The minimal inhibitory concentration (MIC) of levofloxacin for the *Y. pestis* strain used in this study was 0.03 mcg/mL. Mean plasma concentrations of levofloxacin achieved at the end of a single 30-min infusion ranged from 2.84 to 3.50 mcg/mL in African green monkeys. Trough concentrations at 24 hours post-dose ranged from <0.03 to 0.06 mcg/mL. Mean plasma concentrationer of i.v. levofloxacin achieved at the end of a Single 30-min infusion ranged from 2.84 to 3.50 mcg/mL in African green monkeys. Trough concentrations at 24 hours post-dose ranged from <0.03 to 0.06 mcg/mL. Mean (SD) AUC<sub>0-24</sub> was 11.9 (3.1) mcg•h/mL (range 9.50 to 16.86 mcg•h/mL). Animals were randomized to receive either a 10-day regimen of i.v. levofloxacin or placebo beginning within 6 hrs of the onset of telemetered fever ( $\geq$  39°C for more than 1 hour). Mortality in the levofloxacin group was significantly lower (1/17) compared to the placebo group (7/7) [p<0.001, Fisher's Exact Test; exact 95% confidence interval (-99.9%, -55.5%) for the difference in mortality]. One levofloxacin-treated animal was euthanized on Day 9 post-exposure to *Y. pestis* due to a gastric complication; it had a blood culture positive for *Y. pestis* on Day 3 and all subsequent daily blood cultures from Day 4 through Day 7 were negative.

#### 16 HOW SUPPLIED/STORAGE AND HANDLING

#### 16.3 Levofloxacin Injection Pre-Mixed Solution, Single-Use in Flexible Container

Levofloxacin in 5% Dextrose Injection is supplied as a single-use, premixed solution in flexible containers. Each bag contains a dilute solution with the equivalent of 250, 500, or 750 mg of levofloxacin, respectively, in 5% Dextrose ( $D_5W$ ).

#### 250 mg/50 mL (5 mg/mL)

50 mL filled in a 100 mL Single-Use flexible container.	
24 bags per carton	NDC 55150-243-46

#### 500 mg/100 mL (5 mg/mL)

 100 mL filled in a 100 mL Single-Use flexible container.

 24 bags per carton

 NDC 55150-244-47

#### 750 mg/150 mL (5 mg/mL)

150 mL filled in a 200 mL Single-Use flexible container.24 bags per cartonNDC 55150-245-52

Levofloxacin Injection Premix in Flexible Containers should be stored at or below 25°C (77°F); however, brief exposure up to 40°C (104°F) does not adversely affect the product. Avoid excessive heat and protect from freezing and light.

#### Keep out of reach of children.

#### **17 PATIENT COUNSELING INFORMATION**

Advise the patient to read the FDA-approved patient labeling (Medication Guide).

#### Serious Adverse Reactions

Advise patients to stop taking levofloxacin if they experience an adverse reaction and to call their healthcare provider for advice on completing the full course of treatment with another antibacterial drug.

Inform patients of the following serious adverse reactions that have been associated with levofloxacin or other fluoroquinolone use:

- Disabling and Potentially Irreversible Serious Adverse Reactions That May
  Occur Together: Inform patients that disabling and potentially irreversible serious
  adverse reactions, including tendinitis and tendon rupture, peripheral neuropathies,
  and central nervous system effects, have been associated with use of levofloxacin
  and may occur together in the same patient. Inform patients to stop taking
  levofloxacin immediately if they experience an adverse reaction and to call their
  healthcare provider.
- Tendinitis and Tendon Rupture: Instruct patients to contact their healthcare
  provider if they experience pain, swelling, or inflammation of a tendon, or weakness
  or inability to use one of their joints; rest and refrain from exercise; and discontinue
  levofloxacin treatment. Symptoms may be irreversible. The risk of severe tendon
  disorder with fluoroquinolones is higher in older patients usually over 60 years of age,
  in patients taking corticosteroid drugs, and in patients with kidney, heart or lung
  transplants.
- Peripheral Neuropathies: Inform patients that peripheral neuropathies have been associated with levofloxacin use, symptoms may occur soon after initiation of therapy and may be irreversible. If symptoms of peripheral neuropathy including pain, burning, tingling, numbness and/or weakness develop, immediately discontinue levofloxacin and tell them to contact their physician.

- Central Nervous System Effects (for example, convulsions, dizziness, lightheadedness, increased intracranial pressure): Inform patients that convulsions have been reported in patients receiving fluoroquinolones, including levofloxacin. Instruct patients to notify their physician before taking this drug if they have a history of convulsions. Inform patients that they should know how they react to levofloxacin before they operate an automobile or machinery or engage in other activities requiring mental alertness and coordination. Instruct patients to notify their physician if persistent headache with or without blurred vision occurs.
- Exacerbation of Myasthenia Gravis: Instruct patients to inform their physician of any history of myasthenia gravis. Instruct patients to notify their physician if they experience any symptoms of muscle weakness, including respiratory difficulties.
- Hypersensitivity Reactions: Inform patients that levofloxacin can cause hypersensitivity reactions, even following a single dose, and to discontinue the drug at the first sign of a skin rash, hives or other skin reactions, a rapid heartbeat, difficulty in swallowing or breathing, any swelling suggesting angioedema (for example, swelling of the lips, tongue, face, tightness of the throat, hoarseness), or other symptoms of an allergic reaction.
- Hepatotoxicity: Inform patients that severe hepatotoxicity (including acute hepatitis and fatal events) has been reported in patients taking levofloxacin. Instruct patients to inform their physician if they experience any signs or symptoms of liver injury including: loss of appetite, nausea, vomiting, fever, weakness, tiredness, right upper quadrant tenderness, itching, yellowing of the skin and eyes, light colored bowel movements or dark colored urine.
- Aortic aneurysm and dissection: Inform patients to seek emergency medical care if they experience sudden chest, stomach, or back pain.
- Diarrhea: Diarrhea is a common problem caused by antibiotics which usually ends when the antibiotic is discontinued. Sometimes after starting treatment with antibiotics, patients can develop watery and bloody stools (with or without stomach cramps and fever) even as late as two or more months after having taken the last dose of the antibiotic. If this occurs, instruct patients to contact their physician as soon as possible.
- Prolongation of the QT Interval: Instruct patients to inform their physician of any
  personal or family history of QT prolongation or proarrhythmic conditions such as
  hypokalemia, bradycardia, or recent myocardial ischemia; if they are taking any Class
  IA (quinidine, procainamide), or Class III (amiodarone, sotalol) antiarrhythmic agents.
  Instruct patients to notify their physician if they have any symptoms of prolongation
  of the QT interval, including prolonged heart palpitations or a loss of consciousness.
- Musculoskeletal Disorders in Pediatric Patients: Instruct parents to inform their child's physician if the child has a history of joint-related problems before taking this drug. Inform parents of pediatric patients to notify their child's physician of any joint-related problems that occur during or following levofloxacin therapy [see Warnings and Precautions (5.12) and Use in Specific Populations (8.4)].
- Photosensitivity/Phototoxicity: Inform patients that
  photosensitivity/phototoxicity has been reported in patients receiving
  fluoroquinolones. Inform patients to minimize or avoid exposure to natural or artificial
  sunlight (tanning beds or UVA/B treatment) while taking fluoroquinolones. If patients
  need to be outdoors while using fluoroquinolones, instruct them to wear loose-fitting
  clothes that protect skin from sun exposure and discuss other sun protection
  measures with their physician. If a sunburn-like reaction or skin eruption occurs,
  instruct patients to contact their physician.

#### Antibacterial Resistance

Antibacterial drugs including levofloxacin should only be used to treat bacterial infections. They do not treat viral infections (e.g., the common cold). When levofloxacin is prescribed to treat a bacterial infection, patients should be told that although it is common to feel better early in the course of therapy, the medication should be taken exactly as directed. Skipping doses or not completing the full course of therapy may (1) decrease the effectiveness of the immediate treatment and (2) increase the likelihood that bacteria will develop resistance and will not be treatable by levofloxacin or other antibacterial drugs in the future.

#### Administration with Food, Fluids, and Concomitant Medications

Patients should drink fluids liberally while taking levofloxacin injection to avoid formation of a highly concentrated urine and crystal formation in the urine.

#### Drug Interactions with Insulin, Oral Hypoglycemic Agents, and Warfarin

Patients should be informed that if they are diabetic and are being treated with insulin or an oral hypoglycemic agent and a hypoglycemic reaction occurs, they should discontinue levofloxacin and consult a physician.

Patients should be informed that concurrent administration of warfarin and levofloxacin has been associated with increases of the International Normalized Ratio (INR) or prothrombin time and clinical episodes of bleeding. Patients should notify their physician if they are taking warfarin, be monitored for evidence of bleeding, and also have their anticoagulation tests closely monitored while taking warfarin concomitantly.

#### Plague and Anthrax Studies

Patients given levofloxacin for these conditions should be informed that efficacy studies could not be conducted in humans for ethical and feasibility reasons. Therefore, approval for these conditions was based on efficacy studies conducted in animals.

Distributed by: **AuroMedics Pharma LLC** 279 Princeton-Hightstown Rd. E. Windsor, NJ 08520

Manufactured by: Aurobindo Pharma Limited Hyderabad – 500038 India

#### MEDICATION GUIDE

#### Levofloxacin (lee voe FLOX a sin) in 5% Dextrose Injection for Intravenous Use

Read this Medication Guide before you start taking levofloxacin and each time you get a refill. There may be new information. This Medication Guide does not take the place of talking to your healthcare provider about your medical condition or your treatment.

#### What is the most important information I should know about levofloxacin?

Levofloxacin, a fluoroquinolone antibiotic, can cause serious side effects. Some of these serious side effects can happen at the same time and could result in death.

If you have any of the following serious side effects while you take levofloxacin, you should stop taking levofloxacin immediately and get medical help right away.

#### 1. Tendon rupture or swelling of the tendon (tendinitis).

 Tendon problems can happen in people of all ages who take levofloxacin. Tendons are tough cords of tissue that connect muscles to bones.

Some tendon problems include pain, swelling, tears, and swelling of tendons including the back of the ankle (Achilles), shoulder, hand, or other tendon sites.

- The risk of getting tendon problems while you take levofloxacin is higher if you:
  - are over 60 years of age
  - are taking steroids (corticosteroids)
- have had a kidney, heart or lung transplant.
   Tendon problems can bappen in people who do not have the above
- Tendon problems can happen in people who do not have the above risk factors when they take levofloxacin.
- Other reasons that can increase your risk of tendon problems can include:
  - physical activity or exercise
  - kidney failure
- tendon problems in the past, such as in people with rheumatoid arthritis (RA)
- Stop taking levofloxacin immediately and get medical help right away at the first sign
  of tendon pain, swelling or inflammation. Avoid exercise and using the affected area.

The most common area of pain and swelling is the Achilles tendon at the back of your ankle. This can also happen with other tendons. You may need a different antibiotic that is not a fluoroquinolone to treat your infection.

- Tendon rupture can happen while you are taking or after you have finished taking levofloxacin. Tendon ruptures can happen within hours or days of taking levofloxacin and have happened up to several months after people have finished taking their fluoroguinolone.
- Stop taking levofloxacin immediately and get medical help right away if you get any of the following signs or symptoms of a tendon rupture:
  - hear or feel a snap or pop in a tendon area
  - · bruising right after an injury in a tendon area
  - · unable to move the affected area or bear weight

2. Changes in sensation and possible nerve damage (Peripheral Neuropathy). Damage to the nerves in arms, hands, legs, or feet can happen in people who take fluoroquinolones, including levofloxacin. Stop taking levofloxacin immediately and talk to your healthcare provider right away if you get any of the following symptoms of peripheral neuropathy in your arms, hands, legs, or feet:

- pain
- burning
- tingling
- numbness
- weakness

The nerve damage may be permanent.

3. Central Nervous System (CNS) effects. Seizures have been reported in people who take fluoroquinolone antibacterial medicines, including levofloxacin. Tell your healthcare provider if you have a history of seizures before you start taking levofloxacin. CNS side effects may happen as soon as after taking the first dose of levofloxacin. Stop taking levofloxacin immediately and talk to your healthcare provider right away if you get any of these side effects, or other changes in mood or behavior:

- seizures
- hear voices, see things, or sense things that are not there (hallucinations)
- feel restless
- tremors
- feel anxious or nervous
- confusion
- depression
- trouble sleeping
- nightmares
- feel lightheaded or dizzy
- feel more suspicious (paranoia)
- suicidal thoughts or acts
- headaches that will not go away, with or without blurred vision.

#### 4. Worsening of myasthenia gravis (a problem that causes muscle

weakness). Fluoroquinolones like levofloxacin may cause worsening of myasthenia gravis symptoms, including muscle weakness and breathing problems. Tell your healthcare provider if you have a history of myasthenia gravis before you start taking levofloxacin. Call your healthcare provider right away if you have any worsening muscle weakness or breathing problems.

#### What is levofloxacin?

Levofloxacin is a fluoroquinolone antibiotic medicine used in adults age 18 years or older to treat certain infections caused by certain germs called bacteria. These bacterial infections include:

- nosocomial pneumonia
- community acquired pneumonia
- acute sinus infection
- acute worsening of chronic bronchitis
- skin infections, complicated and uncomplicated
- chronic prostate infection
- urinary tract infections, complicated and uncomplicated
- acute kidney infection (pyelonephritis)inhalation anthrax
- innaiacio
  plaque

Studies of levofloxacin for use in the treatment of plague and anthrax were done in animals only, because plague and anthrax could not be studied in people.

Levofloxacin should not be used in patients with uncomplicated urinary tract infections, acute bacterial exacerbation of chronic bronchitis, or acute bacterial sinusitis if there are other treatment options available.

Levofloxacin is also used to treat children who are 6 months of age or older and may have breathed in anthrax germs, have plague, or been exposed to plague germs.

It is not known if levofloxacin is safe and effective in children under 6 months of age.

The safety and effectiveness in children treated with levofloxacin for more than 14 days is not known.

#### Who should not take levofloxacin?

**Do not take levofloxacin** if you have ever had a severe allergic reaction to an antibiotic known as a fluoroquinolone, or if you are allergic to levofloxacin or any of the ingredients in levofloxacin in 5% dextrose injection. See the end of this leaflet for a complete list of ingredients in levofloxacin in 5% dextrose injection.

#### What should I tell my healthcare provider before taking levofloxacin?

#### Before you take levofloxacin, tell your healthcare provider if you:

- have tendon problems; levofloxacin should not be used in patients who have a
   history of tendon problems
- have a problem that causes muscle weakness (myasthenia gravis); levofloxacin should not be used in patients who have a known history of myasthenia gravis
- have central nervous system problems such as seizures (epilepsy)
  have nerve problems; levofloxacin should not be used in patients who have a history
- nave nerve problems, levoloxacial should not be used in patients who have a history
  of a nerve problem called peripheral neuropathy
  have a paragraphic according to a program to the patients.
- have or anyone in your family has an irregular heartbeat, especially a condition called "QT prolongation"
- have low blood potassium (hypokalemia)
  have bone problems
- have bone problems
- have joint problems including rheumatoid arthritis (RA)
- have kidney problems. You may need a lower dose of levofloxacin if your kidneys do not work well.
- have liver problems
- have diabetes or problems with low blood sugar (hypoglycemia)
- are pregnant or plan to become pregnant. It is not known if levofloxacin will harm your unborn child.
- are breastfeeding or plan to breastfeed. It is not known if levofloxacin passes into your breast milk. You and your healthcare provider should decide if you will take levofloxacin or breastfeed. You should not do both.

#### Tell your healthcare provider about all the medicines you take, including prescription and non-prescription medicines, vitamins, and herbal supplements.

Levofloxacin and other medicines can affect each other causing side effects.

Especially tell your healthcare provider if you take:

- a steroid medicine.
- an anti-psychotic medicine
- a tricyclic antidepressant
- a water pill (diuretic)
- · a blood thinner (warfarin, Coumadin, Jantoven)
- an oral anti-diabetes medicine or insulin
- an NSAID (Non-Steroidal Anti-Inflammatory Drug). Many common medicines for pain relief are NSAIDs. Taking an NSAID while you take levofloxacin or other fluoroquinolones may increase your risk of central nervous system effects and
- seizures.
  theophylline (Theo-24<sup>®</sup>, Elixophyllin<sup>®</sup>, Theochron<sup>®</sup>, Uniphyl<sup>®</sup>, Theolair<sup>®</sup>)
- a medicine to control your heart rate or rhythm (antiarrhythmics)

Ask your healthcare provider if you are not sure if any of your medicines are listed above.

Know the medicines you take. Keep a list of your medicines and show it to your healthcare provider and pharmacist when you get a new medicine.

#### How should I take levofloxacin?

- Take levofloxacin exactly as your healthcare provider tells you to take it.
- Take levofloxacin at about the same time each day.
- Drink plenty of fluids while you take levofloxacin.
- If you miss a dose of levofloxacin, take it as soon as you remember. Do not take more than 1 dose in 1 day.
- Levofloxacin Injection is given by slow intravenous (I.V.) infusion into your vein over 60 or 90 minutes as prescribed by your healthcare provider.
- Do not skip any doses of levofloxacin or stop taking it, even if you begin to feel better, until you finish your prescribed treatment unless:

- you have tendon problems. See "What is the most important information I should know about levofloxacin?".
- you have a nerve problem. See "What are the possible side effects of levofloxacin?".
- you have a central nervous system problem. See "What are the possible side effects of levofloxacin?".
- you have a serious allergic reaction. See "What are the possible side effects of levofloxacin?".
- your healthcare provider tells you to stop taking levofloxacin.

Taking all of your levofloxacin doses will help make sure that all of the bacteria are killed. Taking all of your levofloxacin doses will help you lower the chance that the bacteria will become resistant to levofloxacin. If your infection does not get better while you take levofloxacin, it may mean that the bacteria causing your infection may be resistant to levofloxacin. If your infection does not get better, call your healthcare provider. If your infection does not get better, levofloxacin and other similar antibiotic medicines may not work for you in the future.

 If you take too much levofloxacin, call your healthcare provider or get medical help right away.

#### What should I avoid while taking levofloxacin?

- Levofloxacin can make you feel dizzy and lightheaded. Do not drive, operate machinery, or do other activities that require mental alertness or coordination until you know how levofloxacin affects you.
- Avoid sunlamps, tanning beds, and try to limit your time in the sun. Levofloxacin can
  make your skin sensitive to the sun (photosensitivity) and the light from sunlamps
  and tanning beds. You could get severe sunburn, blisters or swelling of your skin. If
  you get any of these symptoms while you take levofloxacin, call your healthcare
  provider right away. You should use a sunscreen and wear a hat and clothes that
  cover your skin if you have to be in sunlight.

#### What are the possible side effects of levofloxacin?

Levofloxacin can cause serious side effects, including:

- See "What is the most important information I should know about levofloxacin?"
- Serious allergic reactions.

Allergic reactions can happen in people taking fluoroquinolones, including levofloxacin, even after only 1 dose. Stop taking levofloxacin and get emergency medical help right away if you have any of the following symptoms of a severe allergic reaction:

- hives
- trouble breathing or swallowing
- swelling of the lips, tongue, face
- throat tightness, hoarsenessrapid heartbeat
- rapid nea
  faint
- skin rash

Skin rash may happen in people taking levofloxacin, even after only 1 dose. Stop taking levofloxacin at the first sign of a skin rash and immediately call your healthcare provider. Skin rash may be a sign of a more serious reaction to levofloxacin.

- Liver damage (hepatotoxicity): Hepatotoxicity can happen in people who take levofloxacin. Call your healthcare provider right away if you have unexplained
  - symptoms such as:
  - nausea or vomiting
  - stomach pain
  - fever
  - weaknessabdominal pain or tenderness
  - itching
  - unusual tiredness
  - loss of appetite
  - light colored bowel movements
  - dark colored urine
  - yellowing of your skin or the whites of your eyes

Stop taking levofloxacin and tell your healthcare provider right away if you have yellowing of your skin or white part of your eyes, or if you have dark urine. These can be signs of a serious reaction to levofloxacin (a liver problem).

#### Aortic aneurysm and dissection

Tell your healthcare provider if you have ever been told that you have an aortic aneurysm, a swelling of the large artery that carries blood from the heart to the body. Get emergency medical help right away if you have sudden chest, stomach, or back pain.

#### • Intestine infection (Pseudomembranous colitis)

Pseudomembranous colitis can happen with many antibiotics, including levofloxacin. Call your healthcare provider right away if you get watery diarrhea, diarrhea that does not go away, or bloody stools. You may have stomach cramps and a fever. Pseudomembranous colitis can happen 2 or more months after you have finished your antibiotic.

#### • Serious heart rhythm changes (QT prolongation and torsades de pointes)

Tell your healthcare provider right away if you have a change in your heart beat (a fast or irregular heartbeat), or if you faint. Levofloxacin may cause a rare heart problem known as prolongation of the QT interval. This condition can cause an abnormal heartbeat and can be very dangerous. The chances of this happening are higher in people:

• who are elderly

- with a family history of prolonged QT interval
- with low blood potassium (hypokalemia)
- who take certain medicines to control heart rhythm (antiarrhythmics)

#### • Joint Problems

Increased chance of problems with joints and tissues around joints in children can happen. Tell your child's healthcare provider if your child has any joint problems during or after treatment with levofloxacin.

#### • Changes in blood sugar

People who take levofloxacin and other fluoroquinolone medicines with oral anti-diabetes medicines or with insulin can get low blood sugar (hypoglycemia) and high blood sugar (hyperglycemia). Follow your healthcare provider's instructions for how often to check your blood sugar. If you have diabetes and you get low blood sugar while taking levofloxacin, stop taking levofloxacin and call your healthcare provider right away. Your antibiotic medicine may need to be changed.

#### • Sensitivity to sunlight (photosensitivity)

#### See "What should I avoid while taking levofloxacin?"

The most common side effects of levofloxacin include:

- nausea
- headache
- diarrhea
- insomnia
- constipation
- dizziness

In children 6 months and older who take levofloxacin to treat anthrax disease or plague, vomiting is also common.

Low blood pressure can happen when levofloxacin is given too fast by IV injection. Tell your healthcare provider if you feel dizzy or faint during a treatment with levofloxacin injection.

Levofloxacin may cause false-positive urine screening results for opiates when testing is done with some commercially available kits. A positive result should be confirmed using a more specific test.

These are not all the possible side effects of levofloxacin. Tell your healthcare provider about any side effect that bothers you or that does not go away.

Call your doctor for medical advice about side effects. You may report side effects to FDA at 1-800-FDA-1088.

#### How should I store levofloxacin?

Levofloxacin Injection Premix in Flexible Containers should be stored at or below 25°C (77°F); however, brief exposure up to 40°C (104°F) does not adversely affect the product. Avoid excessive heat and protect from freezing and light.

#### Keep levofloxacin and all medicines out of the reach of children.

#### General information about the safe and effective use of levofloxacin

Medicines are sometimes prescribed for purposes other than those listed in a Medication Guide. Do not use levofloxacin for a condition for which it is not prescribed. Do not give levofloxacin to other people, even if they have the same symptoms that you have. It may harm them.

This Medication Guide summarizes the most important information about levofloxacin. If you would like more information about levofloxacin, talk with your healthcare provider. You can ask your healthcare provider or pharmacist for information about levofloxacin that is written for healthcare professionals.

For more information call 1-866-850-2876.

#### What are the ingredients in levofloxacin in 5% dextrose injection?

Active ingredient: levofloxacin.

Inactive ingredients: Dextrose (D\_5W). Solutions of hydrochloric acid and sodium hydroxide may have been added to adjust the pH.

All brands listed are the trademarks of their respective owners and are not trademarks of Aurobindo Pharma Limited.

This Medication Guide has been approved by the U.S. Food and Drug Administration.

Distributed by: **AuroMedics Pharma LLC** 279 Princeton-Hightstown Rd. E. Windsor, NJ 08520

Manufactured by: Aurobindo Pharma Limited Hyderabad – 500038 India

Revised: March 2019

50 mL	NDC 55150-243-46
Sterile	Rx only
Levofloxacin in 5% Dextrose	e Injection
250 mg Levofloxacin (5 mg ,	/ mL)
n 50 mL of 5% Dextrose	
or Intravenous Infusion	
NFUSE OVER 60 MINUTES	

Attention Pharmacist: Dispense the accompanying Medication Guide to each patient. USE IMMEDIATELY ONCE REMOVED FROM OVERWRAP.

No further dilution is necessary. Each 50 mL contains a dilute solution equivalent of 250 mg of levofloxacin

(5 mg/mL) in 5% dextrose. May contain Hydrochloric Acid, NF and/or Sodium Hydroxide, NF to adjust pH to 3.8 – 5.8. Additives should not be added or infused simultaneously through the same

3.8 - 5.8. Additives should not be added or infused simultaneously through the same intravenous line. **Single-**

use container. Any unused portion should be discarded. Usual Adult Dosage: See prescribing information.

Use only if solution is clear and container is undamaged.

Mfd. in India for: **AuroMedics Pharma LLC,** E. Windsor, NJ 08520 Code: TS/DRUGS/13/2010

P1417043

50 mL Sterile	Levofloxacin in 5% Dextrose In	jection	NDC 551	50-243-46 Rx only
Sterne	250 mg Levofloxacin (5 mg / in 50 mL of 5% Dextrose	mL)		KX OIIIy
3 5 5 1 5 0 2 4 3 4 6 4	For Intravenous Infusion INFUSE OVER 60 MINUTES Attention Pharmacist. Dispense the accompanying Medication USE IMMEDIATELY ONCE REMOVED FROM O No further dilution is necessary. Each 50 mL contains a dilute soluti (5 mg/mL) in 5% dextrose. May contain Hydrochloric Acid, NF and/ 3.8 – 5.8. Additives should not be added or infused simultaneously thr use container. Any unused portion should be discarded. Usual Adult Use only if solution is clear and container is undamaced.	VERWRAP. on equivalent r Sodium Hyc ough the sam	t of 250 mg of I droxide, NF to a ne intravenous li	djust pH to
z	Mfd. in India for: <b>AuroMedics Pharma LLC,</b> E. Windsor, NJ 08520 Code: TS/DRUGS/13/2010	P1417043		63) 20
i				

PACKAGE LABEL-PRINCIPAL DISPLAY PANEL - 250 mg Levofloxacin (5 mg / mL) in 50 mL of 5% Dextrose - Pouch (Overwrap) Label
50 mL NDC 55150-243-46

Rx only

50 mL Sterile TO OPEN - TEAR AT NOTCH Levofloxacin in 5% Dextrose Injection 250 mg Levofloxacin (5 mg / mL) in 50 mL of 5% Dextrose For Intravenous Infusion INFUSE OVER 60 MINUTES LEAVE BAG IN OVERWRAP UNTIL USE

## Attention Pharmacist: Dispense the accompanying Medication Guide to each patient.

Each 50 mL contains a dilute solution equivalent of 250 mg of levofloxacin (5 mg/mL) in 5% dextrose. May contain Hydrochloric Acid, NF and/or Sodium Hydroxide, NF for pH adjustment. pH range 3.8 - 5.8.

Usual Adult Dosage: See prescribing information.

Recommended storage: At or below 25°C (77°F); however, brief exposure up to 40°C (104°F) does not adversely affect the product. Protect from light. Avoid excessive heat and protect from freezing.

Single-use container. Any unused portion should be discarded. Additives should not be added or infused

through the same intravenous line. The overwrap is a moisture barrier. Do not remove unit from overwrap until ready to use. Use unit promptly when pouch is open. After removing the overwrap,

check for minute leaks by squeezing container firmly. If leaks are found, discard unit as sterility may be impaired. Use only if

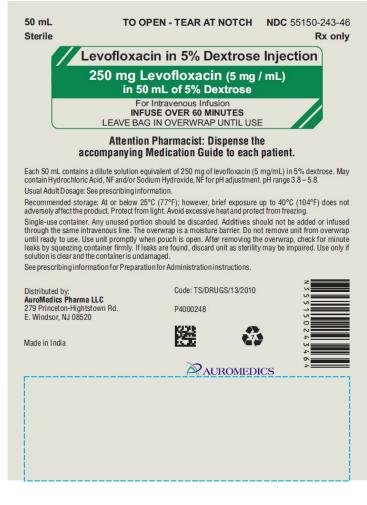
solution is clear and the container is undamaged.

See prescribing information for Preparation for Administration instructions.

Distributed by: AuroMedics Pharma LLC 279 Princeton-Hightstown Rd. E.Windsor, NJ 08520 Made in India

Code: TS/DRUGS/13/2010 P4000248

#### AUROMEDICS



## PACKAGE LABEL-PRINCIPAL DISPLAY PANEL - 250 mg Levofloxacin (5 mg / mL) in 50 mL of 5% Dextrose - Carton Label

24 x 50 mL Single-Use Containers Sterile Levofloxacin in 5% Dextrose Injection 250 mg Levofloxacin (5 mg / mL) in 50 mL of 5% Dextrose For Intravenous Infusion INFUSE OVER 60 MINUTES LEAVE BAG IN OVERWRAP UNTIL USE NDC 55150-243-46 Rx only

Rx only

#### Attention Pharmacist: Dispense the accompanying Medication Guide to each patient.

Each 50 mL contains a dilute solution equivalent of 250 mg of levofloxacin (5 mg/mL) in 5% dextrose. May contain Hydrochloric Acid, NF and/or Sodium Hydroxide, NF for pH adjustment. pH range 3.8 – 5.8.

Usual Adult Dosage: See prescribing information.

Recommended storage: At or below 25°C (77°F); however, brief exposure up to 40°C (104°F) does not adversely affect the product. Protect from light. Avoid excessive heat and protect from freezing.

Any unused portion should be discarded. Additives should not be added or infused through the same intravenous line. The overwrap is a moisture barrier. Do not remove unit from overwrap until ready to use. Use unit promptly when pouch is open. After removing the overwrap, check for minute leaks by squeezing container firmly. If leaks are found, discard unit as sterility may be impaired. Use only if solution is clear and the container is undamaged.

See prescribing information for Preparation for Administration instructions.

Distributed by: AuroMedics Pharma LLC	Made in India
279 Princeton-Hightstown Rd.	
E. Windsor, NJ 08520	Code:
TS/DRUGS/13/2010	
AUROMEDICS	

P1417050

24 x 50 mL Single-Use Containers	,	IDC 551	150-243-46
Sterile Leve	ofloxacin in 5% Dextrose Injection		Rx only
25	50 mg Levofloxacin (5 mg / mL) in 50 mL of 5% Dextrose		
	For Intravenous Infusion INFUSE OVER 60 MINUTES LEAVE BAG IN OVERWRAP UNTIL USE		
	Attention Pharmacist: Dispense the accompanying Medication Guide to each patient.		
Hydroxide, NF for pH adjustment. pH range 3.8-5.8.	f 250 mg of levofloxacin (5 mg/mL) in 5% dextrose. May contain Hydrochloric Acid, NF and/or Sodium		
Usual Adult Dosage: See prescribing information. Recommended storage: At or below 25°C (77°F); ho excessive heat and protect from freezing.	wever, brief exposure up to 40°C (104°F) does not adversely affect the product. Protect from light. Avoid	4	N 3 5 5 1
remove unit from overwrap until ready to use. Use uni	hould not be added or infused through the same intravenous line. The overwrap is a moisture barrier. Do not t promptly when pouch is open. After removing the overwrap, check for minute leaks by squeezing container e impaired. Use only if solution is clear and the container is undamaged. histration instructions.		5024346
Distributed by: AuroMedics Pharma LLC 279 Princeton-Hightstown Rd.	Made in India		P
E. Windsor, NJ 08520	Code: TS/DRUGS/13/2010		
	AUROMEDICS		P1417050

#### PACKAGE LABEL-PRINCIPAL DISPLAY PANEL - 500 mg Levofloxacin (5 mg / mL) in 100 mL of 5% Dextrose - Infusion Bag Label

NDC 55150-244-47

Rx only

P1417044

100 mL Sterile Levofloxacin in 5% Dextrose Injection 500 mg Levofloxacin (5 mg / mL) in 100 mL of 5% Dextrose For Intravenous Infusion **INFUSE OVER 60 MINUTES** 

Attention Pharmacist: Dispense the accompanying Medication Guide to each patient. USE IMMEDIATELY ONCE REMOVED FROM OVERWRAP.

No further dilution is necessary. Each 100 mL contains a dilute solution equivalent of 500 mg of levofloxacin

(5 mg/mL) in 5% dextrose. May contain Hydrochloric Acid, NF and/or Sodium Hydroxide, NF to adjust pH to

3.8 - 5.8. Additives should not be added or infused simultaneously through the same intravenous line. Single-

use container. Any unused portion should be discarded. Usual Adult Dosage: See prescribing information. Use only if solution is clear and container is undamaged.

Mfd. in India for: AuroMedics Pharma LLC, E. Windsor, NJ 08520 Code: TS/DRUGS/01/2013/LVP

100 mL Sterile NDC 55150-244-47 Rx only Levofloxacin in 5% Dextrose Injection 500 mg Levofloxacin (5 mg / mL) in 100 mL of 5% Dextrose For Intravenous Infusio INFUSE OVER 60 MINUTES Attention Pharmacist: Disp harmacist: Dispense the accompanying Medication Guide to each patient. USE IMMEDIATELY ONCE REMOVED FROM OVERWRAP. No further dilution is necessary. Each 100 mL contains a dilute solution equivalent of 500 mg of levofloxacin (5 mg/mL) in 5% dextrose. May contain Hydrochloric Acid, NF and/or Sodium Hydroxide, NF to adjust pH to 3.8 – 5.8. Additives should not be added or infused simultaneously through the same intravenous line. Single-use container. Any unused portion should be discarded Loual Adult Dosage: See prescribing information. Use only if solution is clear and container is undamaged. Mfd. in India for: AuroMedics Pharma LLC, E. Windsor, NJ 08520 Ň Code: TS/DRUGS/01/2013/LVP P1417044 PACKAGE LABEL-PRINCIPAL DISPLAY PANEL - 500 mg Levofloxacin (5 mg / mL) in 100 mL of 5% Dextrose - Pouch (Overwrap) Label 100 mL NDC 55150-244-47 Sterile Rx only TO OPEN - TEAR AT NOTCH Levofloxacin in 5% Dextrose Injection 500 mg Levofloxacin (5 mg / mL) in 100 mL of 5% Dextrose For Intravenous Infusion

#### **INFUSE OVER 60 MINUTES** LEAVE BAG IN OVERWRAP UNTIL USE

#### Attention Pharmacist: Dispense the accompanying Medication Guide to each patient.

Each 100 mL contains a dilute solution equivalent of 500 mg of levofloxacin (5 mg/mL) in 5% dextrose. May contain Hydrochloric Acid, NF and/or Sodium Hydroxide, NF for pH adjustment. pH range 3.8 - 5.8.

Usual Adult Dosage: See prescribing information.

Recommended storage: At or below 25°C (77°F); however, brief exposure up to 40°C

 $(104\,^{\circ}\text{F})$  does not adversely affect the product. Protect from light. Avoid excessive heat and protect from freezing.

Single-use container. Any unused portion should be discarded. Additives should not be added or infused through the same intravenous line. The overwrap is a moisture barrier. Do not remove

unit from overwrap until ready to use. Use unit promptly when pouch is open. After removing the overwrap, check for minute leaks by squeezing container firmly. If leaks are found, discard unit as sterility may be impaired. Use only if

solution is clear and the container is undamaged.

See prescribing information for Preparation for Administration instructions.

Distributed by: AuroMedics Pharma LLC 279 Princeton-Hightstown Rd. TS/DRUGS/01/2013/LVP E. Windsor, NJ 08520 Made in India AUROMEDICS P4000249



Usual Adult Dosage: See prescribing information.

Recommended storage: At or below 25°C (77°F); however, brief exposure up to 40°C (104°F) does not adversely affect the product. Protect from light. Avoid excessive heat and protect from freezing.

Single-use container. Any unused portion should be discarded. Additives should not be added or infused through the same intravenous line. The overwrap is a moisture barrier. Do not remove unit from overwrap until ready to use. Use unit promptly when pouch is open. After removing the overwrap, check for minute leaks by squeezing container firmly. If leaks are found, discard unit as sterility may be impaired. Use only if solution is clear and the container is undamaged.

See prescribing information for Preparation for Administration instructions.



PACKAGE LABEL-PRINCIPAL DISPLAY PANEL - 500 mg Levofloxacin (5 mg / mL) in 100 mL of 5% Dextrose - Carton Label

24 x 100 mL Single-Use Containers NDC 55150-244-47 Sterile Rx only Levofloxacin in 5% Dextrose Injection 500 mg Levofloxacin (5 mg / mL) in 100 mL of 5% Dextrose For Intravenous Infusion INFUSE OVER 60 MINUTES LEAVE BAG IN OVERWRAP UNTIL USE Attention Pharmacist: Dispense the accompanying Medication Guide to each patient

Each 100 mL contains a dilute solution equivalent of 500 mg of levofloxacin (5 mg/mL) in 5% dextrose. May contain Hydrochloric Acid, NF and/or Sodium Hydroxide, NF for pH adjustment. pH range 3.8 – 5.8.

Usual Adult Dosage: See prescribing information.

Recommended storage: At or below 25°C (77°F); however, brief exposure up to 40°C (104°F) does not adversely affect the product. Protect from light. Avoid

excessive heat and protect from freezing.

Any unused portion should be discarded. Additives should not be added or infused through the same intravenous line. The overwrap is a moisture barrier. Do not remove unit from overwrap until ready to use. Use unit promptly when pouch is open. After removing the overwrap, check for minute leaks by squeezing container firmly. If leaks are found, discard unit as sterility may be impaired. Use only if solution is clear and the container is undamaged.

See prescribing information for Preparation for Administration instructions.

Distributed by: AuroMedics Pharma LLC	Made in India
279 Princeton-Hightstown Rd. E. Windsor, NJ 08520	Code:
TS/DRUGS/01/2013/LVP	coue.
AUROMEDICS	

P1417051



PACKAGE LABEL-PRINCIPAL DISPLAY PANEL - 750 mg Levofloxacin (5 mg / mL) in 150 mL of 5% Dextrose - Infusion Bag Label

Rx only

150 mL NDC 55150-245-52 Sterile Levofloxacin in 5% Dextrose Injection 750 mg Levofloxacin (5 mg / mĹ) in 150 mL of 5% Dextrose For Intravenous Infusion **INFUSE OVER 90 MINUTES** Attention Pharmacist: Dispense the accompanying Medication Guide to each patient. USE IMMEDIATELY ONCE REMOVED FROM OVERWRAP.

No further dilution is necessary. Each 150 mL contains a dilute solution equivalent of

750 mg of levofloxacin (5 mg/mL) in 5% dextrose. May contain Hydrochloric Acid, NF and/or Sodium Hydroxide, NF to adjust pH to 3.8 - 5.8. Additives should not be added or infused simultaneously through the same intravenous line. Single-use container. Any unused portion should be discarded.

#### Usual Adult Dosage: See prescribing information.

Use only if solution is clear and container is undamaged.

Mfd. in India for: AuroMedics Pharma LLC 279 Princeton-Hightstown Rd. E. Windsor, NJ 08520 Code: TS/DRUGS/01/2013/LVP P1417045

5 2 9	INFUSE O Attention Pharmacist:	uide to each patie	companying ent.	RAP.
N 3 5 5 1 5 0 2 4 5	No further dilution is necessary. Each 750 mg of levofloxacin (5 mg/mL) in 5 and/or Sodium Hydroxide, NF to adjus or infused simultaneously through the Any unused portion should be discard Usual Adult Dosage: See prescribing i Use only if solution is clear and contai	% dextrose. May con t pH to 3.8 – 5.8. Add s same intravenous li ad. nformation.	tain Hydrochlo itives should n	ric Acid, NF ot be added
	Mfd. in India for: <b>AuroMedics Pharma</b> 279 Princeton-Hightstown Rd. E. Windsor, NJ 08520	LLC	•	683
	Code: TS/DRUGS/01/2013/LVP	P1417045	7	362

PACKAGE LABEL-PRINCIPAL DISPLAY PANEL - 750 mg Levofloxacin (5 mg / mL) in 150 mL of 5% Dextrose - Pouch (Overwrap) Label

NDC 55150-245-52 Rx only

NDC 55150-245-52

150 mL Sterile TO OPEN - TEAR AT NOTCH Levofloxacin in 5% Dextrose Injection 750 mg Levofloxacin (5 mg / mL) in 150 mL of 5% Dextrose For Intravenous Infusion INFUSE OVER 90 MINUTES LEAVE BAG IN OVERWRAP UNTIL USE

150 mL

## Attention Pharmacist: Dispense the accompanying Medication Guide to each patient.

Each 150 mL contains a dilute solution equivalent of 750 mg of levofloxacin (5 mg/mL) in 5% dextrose. May contain Hydrochloric Acid, NF and/or Sodium Hydroxide, NF for pH adjustment. pH range 3.8 - 5.8.

Usual Adult Dosage: See prescribing information.

Recommended storage: At or below 25°C (77°F); however, brief exposure up to 40°C (104°F) does not adversely affect the product. Protect from light. Avoid excessive heat and protect from freezing.

Single-use container. Any unused portion should be discarded. Additives should not be added

or infused through the same intravenous line. The overwrap is a moisture barrier. Do not

remove unit from overwrap until ready to use. Use unit promptly when pouch is open. After

removing the overwrap, check for minute leaks by squeezing container firmly. If leaks are

found, discard unit as sterility may be impaired. Use only if solution is clear and the container is undamaged.

See prescribing information for Preparation for Administration instructions.

Distributed by:	
AuroMedics Pharma LLC	
279 Princeton-Hightstown Rd.	C
TS/DRUGS/01/2013/LVP	
E. Windsor, NJ 08520	
Made in India	
AUROMEDICS	

Code:

P4000250



accompanying Medication Guide to each patient.

Each 150 mL contains a dilute solution equivalent of 750 mg of levofloxacin (5 mg/mL) in 5% dextrose. May contain Hydrochloric Acid, NF and/or Sodium Hydroxide, NF for pH adjustment. pH range 3.8-5.8.

Usual Adult Dosage: See prescribing information.

Recommended storage: At or below 25°C (77°F); however, brief exposure up to 40°C (104°F) does not adversely affect the product. Protect from light. Avoid excessive heat and protect from freezing.

Single-use container. Any unused portion should be discarded. Additives should not be added or infused through the same intravenous line. The overwrap is a moisture barrier. Do not remove unit from overwrap until ready to use. Use unit promptly when pouch is open. After removing the overwrap, check for minute leaks by squeezing container firmly. If leaks are found, discard unit as sterility may be impaired. Use only if solution is clear and the container is undamaged.

See prescribing information for Preparation for Administration instructions.



PACKAGE LABEL-PRINCIPAL DISPLAY PANEL - 750 mg Levofloxacin (5 mg / mL) in 150 mL of 5% Dextrose - Carton Label

24 x 150 mL Single-Use Containers Sterile Rx only Levofloxacin in 5% Dextrose Injection 750 mg Levofloxacin (5 mg / mL) in 150 mL of 5% Dextrose For Intravenous Infusion INFUSE OVER 90 MINUTES LEAVE BAG IN OVERWRAP UNTIL USE

#### Attention Pharmacist: Dispense the accompanying Medication Guide to each patient.

Each 150 mL contains a dilute solution equivalent of 750 mg of levofloxacin (5 mg/mL) in 5% dextrose. May contain Hydrochloric Acid, NF and/or Sodium Hydroxide, NF for pH adjustment. pH range 3.8 – 5.8.

Usual Adult Dosage: See prescribing information.

Recommended storage: At or below 25°C (77°F); however, brief exposure up to 40°C (104°F) does not adversely affect the product. Protect from light. Avoid excessive heat and protect from freezing.

Any unused portion should be discarded. Additives should not be added or infused through the same intravenous line. The overwrap is a moisture barrier. Do not remove unit from overwrap until ready to use. Use unit promptly when pouch is open. After removing the overwrap, check for minute leaks by squeezing container firmly. If leaks are found, discard unit as sterility may be impaired. Use only if solution is clear and the container is undamaged.

See prescribing information for Preparation for Administration instructions.

Distributed by: AuroMedics Pharma LLC 279 Princeton-Hightstown Rd. E. Windsor, NJ 08520 TS/DRUGS/01/2013/LVP AUROMEDICS P1417052 Made in India Code:

NDC 55150-245-52

		Leve	floxacin in 5% D	extrose Inje	CUON
		750	mg Levofloxaci		
			in 150 mL of 5% De For Intravenous Infus		
			INFUSE OVER 90 MIN		
			Attention Pharmacist: Dispe accompanying Medication Guide to		
ch di	150 mL contains a dilute oxide, NF for pH adjustmen	solution equivalent of t. pH range 3.8 – 5.8.	of 750 mg of levofloxacin (5 mg/mL) in 5% dextrose.		nd/or Sodium
u	Adult Dosage: See prescri	bing information.	wever, brief exposure up to 40°C (104°F) does not ac	dversely affect the product. Protect fro	m light. Avoid
y	ssive heat and protect from unused portion should be d	iscarded. Additives sl	hould not be added or infused through the same intrave	enous line. The overwrap is a moisture	barrier. Do not
n	y. If leaks are found, discard prescribing information for	d unit as sterility may t	t promptly when pouch is open. After removing the ove be impaired. Use only if solution is clear and the containe histration instructions.	r vir a p. check for minute leaks by squee er is undamaged.	2ing container <b>KAT</b> 4
9	ibuted by: AuroMedics Ph Princeton-Hightstown Rd.	arma LLC	Made in India		6
w	indsor, NJ 08520		Code: TS/DRUGS/01/2013/LVP		P141
E	VOFLOXA	CIN			
v	ofloxacin in 5%	6 dextrose i	njection, solution		
,	roduct Infor	mation			
•	oduct Type		HUMAN PRESCRIPTION DRUG	Item Code (Source	) NDC:55150-243
	oute of Admini	stration	INTRAVENOUS		
0	tive Ingredi		e Moiety dient Name	Basis of Str	ength Strength
		-	MF) (LEVOFLOXACIN ANHYDROUS -	LEVOFLOXACIN	250 mg
Γ	II:RIX4E89Y14)			ANHYDROUS	in 50 mL
	active Ingre	diants			
	active nigre	ulents	Ingredient Name		Strength
	XTROSE MONO				
	DROCHLORIC A				
	ATER (UNII: 059Q		4QC321)		
	ackaging				
	ackaging Item Code	Pa	ackage Description	Marketing Start Date	Marketing End Date
•	Item Code NDC:55150-243-	<b>P</b> a 24 in 1 CART			
•	Item Code		ON	Date	
•	Item Code NDC:55150-243-	24 in 1 CART 1 in 1 POUCE	ON	Date	
•	Item Code NDC:55150-243-	24 in 1 CART 1 in 1 POUCH 50 mL in 1 B		Date	
F	Item Code NDC:55150-243- 46	24 in 1 CART 1 in 1 POUCH 50 mL in 1 B Product	ON H AG; Type 0: Not a Combination	Date	
F	Item Code NDC:55150-243- 46 arketing I Marketing	24 in 1 CART 1 in 1 POUCH 50 mL in 1 B Product	ON 4 AG; Type 0: Not a Combination tion ation Number or Monograph	Date 02/10/2016 Marketing Start	Date Date
1	Item Code NDC:55150-243- 46 arketing	24 in 1 CART 1 in 1 POUCH 50 mL in 1 B Product	ON 4 AG; Type 0: Not a Combination tion ation Number or Monograph Citation	Date 02/10/2016	Date
	Item Code NDC:55150-243- 46 arketing Category	24 in 1 CART 1 in 1 POUCH 50 mL in 1 B Product	ON 4 AG; Type 0: Not a Combination tion ation Number or Monograph Citation	Date 02/10/2016 Marketing Start Date	Date Date
	Item Code NDC:55150-243- 46 arketing I Marketing Category DA	24 in 1 CART 1 in 1 POUCE 50 mL in 1 B Product Informat Applica ANDA2069	ON 4 AG; Type 0: Not a Combination tion ation Number or Monograph Citation	Date 02/10/2016 Marketing Start Date	Date Date
	Item Code NDC:55150-243- 46 arketing Category DA	24 in 1 CART 1 in 1 POUCE 50 mL in 1 B Product Informa Applica ANDA2069 CIN	ON AG; Type 0: Not a Combination tion ation Number or Monograph Citation	Date 02/10/2016 Marketing Start Date	Date
	Item Code NDC:55150-243- 46 arketing Category DA	24 in 1 CART 1 in 1 POUCE 50 mL in 1 B Product Informa Applica ANDA2069 CIN	ON 4 AG; Type 0: Not a Combination tion ation Number or Monograph Citation	Date 02/10/2016 Marketing Start Date	Date
	Item Code NDC:55150-243- 46 Aarketing Category DA CATEGORY DA CATEGORY DA	24 in 1 CART 1 in 1 POUCH 5 om Lin 1 B Product Applica Applica 6 dextrose i	AG; Type 0: Not a Combination tion ation Number or Monograph Citation 19 njection, solution	Date           02/10/2016           Marketing Start Date           02/10/2016	Date
	Item Code NDC:55150-243- 46 Barketing I Marketing Category DA SVOFLOXA offoxacin in 5% roduct Inform roduct Type	24 in 1 CART 1 in 1 POUCH 50 mL in 1 B Product Applica ANDA2069 CIN 6 dextrose i mation	AG; Type 0: Not a Combination tion ation Number or Monograph Citation 19 njection, solution HUMAN PRESCRIPTION DRUG	Date 02/10/2016 Marketing Start Date	Date
	Item Code NDC:55150-243- 46 Aarketing Category DA CATEGORY DA CATEGORY DA	24 in 1 CART 1 in 1 POUCH 50 mL in 1 B Product Applica ANDA2069 CIN 6 dextrose i mation	AG; Type 0: Not a Combination tion ation Number or Monograph Citation 19 njection, solution	Date           02/10/2016           Marketing Start Date           02/10/2016	Date
	Item Code NDC:55150-243- 46 arketing Category DA CATEGORY DA CATEGORY CATEG	24 in 1 CART 1 in 1 POUCH 50 mL in 1 B Product Informa: Applica ANDA2069 CIN 6 dextrose i mation stration	AG; Type 0: Not a Combination AG; Type 0: Not a Combination tion tion Citation 19 njection, solution HUMAN PRESCRIPTION DRUG INTRAVENOUS	Date           02/10/2016           Marketing Start Date           02/10/2016	Date
	Item Code NDC:55150-243- 46 Barketing I Marketing Category DA SVOFLOXA offoxacin in 5% roduct Inform roduct Type	24 in 1 CART 1 in 1 POUCH 50 mL in 1 B Product Applica ANDA2069 CIN 6 dextrose i mation stration	AG; Type 0: Not a Combination  tion  tion  tion  ation Number or Monograph Citation  19  njection, solution  HUMAN PRESCRIPTION DRUG INTRAVENOUS  Moiety	Date 02/10/2016 Marketing Start Date 02/10/2016 Item Code (Source	Date Marketing Enc Date
	Item Code NDC:55150-243- 46 arketing Category DA CATEGORY DA CATEGORY CATEG	24 in 1 CART 1 in 1 POUCH 50 mL in 1 B Product Applica ANDA2069 CIN 6 dextrose i mation stration ent/Active Ingre	AG; Type 0: Not a Combination AG; Type 0: Not a Combination tion tion Citation 19 njection, solution HUMAN PRESCRIPTION DRUG INTRAVENOUS	Date 02/10/2016 Marketing Start Date 02/10/2016 02/10/2016 Item Code (Source Basis of Stre LEVOFLOXACIN	Date Date Marketing Enc Date
	Item Code NDC:55150-243- 46 Marketing Category DA CVOFLOXA ofloxacin in 5% roduct Informoduct Information Informatio Information Information Information Information Informati	24 in 1 CART 1 in 1 POUCH 50 mL in 1 B Product Applica ANDA2069 CIN 6 dextrose i mation stration ent/Active Ingre	AG; Type 0: Not a Combination AG; Type 0: Not a Combination AG; Type 0: Not a Combination Ation	Date 02/10/2016 Marketing Start Date 02/10/2016 Item Code (Source Basis of Stree	Date Marketing Enc Date ) NDC:55150-244 ength Strength
	Item Code Item Code Item Code Increased Increased Item Code Increased Increased Item Code Item C	24 in 1 CART 1 in 1 POUCH 50 mL in 1 B Product Informar Applica ANDA2069 CIN 6 dextrose in mation stration ent/Active Ingre	AG; Type 0: Not a Combination AG; Type 0: Not a Combination AG; Type 0: Not a Combination Ation	Date 02/10/2016 Marketing Start Date 02/10/2016 02/10/2016 Item Code (Source Basis of Stre LEVOFLOXACIN	Date Date Marketing Enc Date
	Item Code NDC:55150-243- 46 arketing Category DA CATEGORY DA CATEGORY CATEG	24 in 1 CART 1 in 1 POUCH 50 mL in 1 B Product Informar Applica ANDA2069 CIN 6 dextrose in mation stration ent/Active Ingre	AG; Type 0: Not a Combination AG; Type 0: Not a Combination AG; Type 0: Not a Combination Ation	Date 02/10/2016 Marketing Start Date 02/10/2016 02/10/2016 Item Code (Source Basis of Stre LEVOFLOXACIN	Date Date Marketing Enc Date
	Item Code NDC:55150-243- 46 Aarketing Category DA CATEGORY CATEGORY DA CATEGOR	24 in 1 CART 1 in 1 POUCH 50 mL in 1 B Product Applica ANDA2069 CIN 6 dextrose i mation stration ent/Active Ingre Ingre NII: 6 GNT3Y5L dients HYDRATE (UN	AG; Type 0: Not a Combination  AG; Type 0: Not a Combination  tion ation Number or Monograph Citation  njection, solution  HUMAN PRESCRIPTION DRUG INTRAVENOUS  MOiety dient Name MF) (LEVOFLOXACIN ANHYDROUS -  Ingredient Name III: LX22YL083G)	Date 02/10/2016 Marketing Start Date 02/10/2016 02/10/2016 Item Code (Source Basis of Stre LEVOFLOXACIN	Date Date Marketing Enc Date ) NDC:55150-244 Solo mg in 100 mL
	Item Code NDC:55150-243- 46 arketing Category DA CATEGORY DA CATEGORY CATEG	24 in 1 CART 1 in 1 POUCH 50 mL in 1 B Product Informar Applica ANDA2069 CIN is dextrose in mation stration ent/Active Ingre NII: 6GNT3Y5L dients HYDRATE (UNI: QT	AG; Type 0: Not a Combination AG; Type 0: Not a Combination Citation Injection, solution HUMAN PRESCRIPTION DRUG INTRAVENOUS Moiety dient Name INF (LEVOFLOXACIN ANHYDROUS - Ingredient Name INE LX22YL083G) F17582CB)	Date 02/10/2016 Marketing Start Date 02/10/2016 02/10/2016 Item Code (Source Basis of Stre LEVOFLOXACIN	Date Date Marketing Enc Date ) NDC:55150-244 Solo mg in 100 mL
	Item Code NDC:55150-243- 46 Marketing Category DA Collegory DA Collegory DA Collegory Category DA Collegory Category DA Collegory Category DA Collegory Category DA Collegory Category DA Collegory Category DA Collegory Category DA Collegory Category DA Collegory Category DA Collegory Category DA Collegory Category DA Collegory Category DA Collegory Category DA Collegory Category Category DA Collegory Category Category DA Collegory Category Category Category DA Collegory Catego	24 in 1 CART 1 in 1 POUCH 50 mL in 1 B Product Anpolici AndA2069 CIN 6 dextrose in mation stration ent/Active Ingre I	AG; Type 0: Not a Combination AG; Type 0: Not a Combination Citation Injection, solution HUMAN PRESCRIPTION DRUG INTRAVENOUS Moiety dient Name INF (LEVOFLOXACIN ANHYDROUS - Ingredient Name INE LX22YL083G) F17582CB)	Date 02/10/2016 Marketing Start Date 02/10/2016 02/10/2016 Item Code (Source Basis of Stre LEVOFLOXACIN	Date Date Marketing Enc Date ) NDC:55150-244 Solo mg in 100 mL
	Item Code NDC:55150-243- 46 arketing Category DA CATEGORY DA CATEGORY CATEG	24 in 1 CART 1 in 1 POUCH 50 mL in 1 B Product Anpolici AndA2069 CIN 6 dextrose in mation stration ent/Active Ingre I	AG; Type 0: Not a Combination AG; Type 0: Not a Combination Citation Injection, solution HUMAN PRESCRIPTION DRUG INTRAVENOUS Moiety dient Name INF (LEVOFLOXACIN ANHYDROUS - Ingredient Name INE LX22YL083G) F17582CB)	Date 02/10/2016 Marketing Start Date 02/10/2016 02/10/2016 Item Code (Source Basis of Stre LEVOFLOXACIN	Date Date Marketing End Date ) NDC:55150-244 Soo mg in 100 mL
	Item Code NDC:55150-243- 46 arketing Category DA CATEGORY DA CATEGORY CATEG	24 in 1 CART 1 in 1 POUCH 50 mL in 1 B Product Anpolici AndA2069 CIN 6 dextrose in mation stration ent/Active Ingre I	AG; Type 0: Not a Combination AG; Type 0: Not a Combination Citation Injection, solution HUMAN PRESCRIPTION DRUG INTRAVENOUS Moiety dient Name INF (LEVOFLOXACIN ANHYDROUS - Ingredient Name INE LX22YL083G) F17582CB)	Date 02/10/2016 Marketing Start Date 02/10/2016 02/10/2016 Item Code (Source Basis of Stre LEVOFLOXACIN	Date Date Marketing End Date ) NDC:55150-244 Soo mg in 100 mL
	Item Code NDC:55150-243- 46 Marketing Category DA CATEGORY CATEGORY DA CATEGOR	24 in 1 CART 1 in 1 POUCH 50 mL in 1 B Product Applica ANDA2069 CIN 6 dextrose i mation stration ent/Active Ingre NII: 6GNT3Y5L dients HYDRATE (UN	AG; Type 0: Not a Combination AG; Type 0: Not a Combination Citation Injection, solution HUMAN PRESCRIPTION DRUG INTRAVENOUS Moiety dient Name INF (LEVOFLOXACIN ANHYDROUS - Ingredient Name INE LX22YL083G) F17582CB)	Date 02/10/2016 Marketing Start 02/10/2016 Item Code (Source Basis of Stre LEVOFLOXACIN ANHYDROUS Marketing Start	Date Date Date Marketing End S00 mg in 100 mL Marketing End
	Item Code NDC:55150-243- 46 arketing Category DA CATEGORY CATEGORY DA CATEGORY CATEGORY DA	24 in 1 CART 1 in 1 POUCH 50 mL in 1 B Product Anpalici AndA2069 CIN 6 dextrose in mation stration ent/Active Ingre NII: 6GNT3Y5L dients HYDRATE (UM CID (UNII: 57X) FOKOOR) Pa	AG; Type 0: Not a Combination AG; Type 0: Not a Combination tion Citation Ig njection, solution HUMAN PRESCRIPTION DRUG INTRAVENOUS MICOUS MIC	Date 02/10/2016 Marketing Start Date 02/10/2016 Item Code (Source Basis of Stre LEVOFLOXACIN ANHYDROUS Marketing Start Date	Date Date Marketing Enc Date NDC:55150-244 Strength S00 mg in 100 mL Strength Strength
	Item Code NDC:55150-243- 46 Marketing Category DA CATEGORY DA CATEGORY DA CATEGORY DA CATEGORY CATEGOR	24 in 1 CART 1 in 1 POUCH 50 mL in 1 B Product Applica ANDA2069 CIN 6 dextrose i mation stration ent/Active Ingre NII: 6GNT3Y5L dients HYDRATE (UN	AG; Type 0: Not a Combination AG; Type 0: Not a Combination tion Citation Ig njection, solution HUMAN PRESCRIPTION DRUG INTRAVENOUS MICOUS MIC	Date 02/10/2016 Marketing Start 02/10/2016 Item Code (Source Basis of Stre LEVOFLOXACIN ANHYDROUS Marketing Start	Marketing End ) NDC:55150-244  marketing End  S00 mg in 100 mL  Strength Marketing End
	Item Code NDC:55150-243- 46 arketing Category DA CATEGORY CATEGORY DA CATEGORY CATEGORY DA	24 in 1 CART 1 in 1 POUCH 50 mL in 1 B Product Applica Applica ANDA2069 CIN 6 dextrose i mation stration ent/Active Ingre NII: 6GNT3Y5L dients HYDRATE (UN CID (UNII: OTD E (UNII: 55XC FOKOOR) Product 24 in 1 CART 1 in 1 POUCH	AG; Type 0: Not a Combination AG; Type 0: Not a Combination tion Citation Ig njection, solution HUMAN PRESCRIPTION DRUG INTRAVENOUS MICOUS MIC	Date 02/10/2016 Marketing Start Date 02/10/2016 Item Code (Source Basis of Stre LEVOFLOXACIN ANHYDROUS Marketing Start Date	Date Date Date Marketing End S00 mg in 100 mL Marketing End

Marketing Category	Applic	ation Number or Monograph Citation	м	arketing Start Date	Ma	rketing End Date
ANDA ANDA2069		19	02/1	.0/2016		
EVOFLOX						
evofloxacin in	5% dextrose i	njection, solution				
Product Inf	ormation					
Product Type		HUMAN PRESCRIPTION DRUG	Item	Code (Source)	N	DC:55150-245
Route of Adm	inistration	INTRAVENOUS				
	instruction					
Active Ingre	dient/Active	Mojety				
Active migre		dient Name		Basis of Streng	ath	Strength
EVOELOXACIN	-	MF) (LEVOFLOXACIN ANHYDROUS -		LEVOFLOXACIN	gun	750 ma
JNII:RIX4E89Y14)		In / (LEVOI LOXACIN ANTI BROOS -		ANHYDROUS		in 150 mL
nactive Ing	redients					
		Ingredient Name				Strength
DEXTROSE MON						
HYDROCHLORIC						
SODIUM HYDRO WATER (UNII: 05		J4QC32I)				
WATER (UNII: 05	9QF0K00K)					
Packaging						
# Item Code	e Pa	ackage Description	Ма	rketing Start Date	Ма	rketing End Date
NDC:55150-24	5- 24 in 1 CART	ON	02/10/	2016		
1	1 in 1 POUCH	4				
		BAG; Type 0: Not a Combination				
1	Product					
1	Product					
1	Product					
1 Marketing		tion				
Marketing Marketing	g Informa	<b>tion</b> ation Number or Monograph Citation	м	arketing Start Date	Ma	urketing End Date
Marketing	g Informa	ation Number or Monograph Citation			Ma	

Labeler - AuroMedics Pharma LLC (968961354)

#### Establishment

Name	Address	ID/FEI	Business Operations
Eugia Pharma Specialities Limited		650498244	ANALYSIS(55150-243, 55150-244, 55150-245) , MANUFACTURE(55150-243, 55150-244, 55150-245)

Revised: 10/2021 AuroMedics Pharma LLC