#### CALCIUM GLUCONATE- calcium gluconate injection, solution Fresenius Kabi USA, LLC

-----

#### HIGHLIGHTS OF PRESCRIBING INFORMATION These highlights do not include all the information needed to use CALCIUM GLUCONATE IN SODIUM CHLORIDE INJECTION safely and effectively. See full prescribing information for CALCIUM GLUCONATE IN SODIUM CHLORIDE INJECTION.

# CALCIUM GLUCONATE IN SODIUM CHLORIDE INJECTION, for intravenous use Initial U.S. Approval: 1941

----- INDICATIONS AND USAGE

- Calcium Gluconate in Sodium Chloride Injection is a form of calcium indicated for pediatric and adult patients for the treatment of acute symptomatic hypocalcemia. (1)
- Limitations of Use: The safety of Calcium Gluconate Injection for long term use has not been established. (1)
- DOSAGE AND ADMINISTRATION
- Contains 20 mg of calcium gluconate per mL which contains 1.86 mg (0.093 mEq) of elemental calcium (2.1)
- Administer intravenously (bolus or continuous infusion) via a secure intravenous line (2.1)
- See Full Prescribing Information (FPI) for administration rates and appropriate monitoring (2.1)
- Do not dilute Calcium Gluconate in Sodium Chloride Injection prior to use. Any unused portion should be discarded (2.1)
- Individualize the dose within the recommended range in adults and pediatric patients depending on the severity of symptoms of hypocalcemia, the serum calcium level, and the acuity of onset of hypocalcemia. See Table 2 in the FPI for dosing recommendations in mg of calcium gluconate for neonates, pediatric and adult patients. (2.2)
- Measure serum calcium during intermittent infusions every 4 to 6 hours and during continuous infusion every 1 to 4 hours. (2.3)
- Calcium Gluconate Injection is not physically compatible with fluids containing phosphate or bicarbonate. Precipitation may result if mixed. See FPI for all drug incompatibilities. (2.5)

# -----Injection: (3)

#### • Single-dose container: 1,000 mg per 50 mL (20 mg per mL)

• Single-dose container: 2,000 mg per 100 mL (20 mg per mL)

#### ----- CONTRAINDICATIONS

- Hypercalcemia (4)
- Neonates (28 days of age or younger) receiving ceftriaxone (4)

#### ..... WARNINGS AND PRECAUTIONS .....

- Arrhythmias with Concomitant Cardiac Glycoside Use: If concomitant therapy is necessary, Calcium Gluconate in Sodium Chloride Injection should be given slowly in small amounts and close ECG monitoring is recommended (5.1)
- End-Organ Damage due to Intravascular Ceftriaxone-Calcium Precipitates: Concurrent use of intravenous ceftriaxone may cause life-threatening precipitates. Do not administer ceftriaxone simultaneously with Calcium Gluconate in Sodium Chloride via a Y-site in any age group. Cases of fatal outcomes in neonates have occurred. (4, 5.2)
- *Tissue Necrosis and Calcinosis:* Calcinosis cutis can occur with or without extravasation of Calcium Gluconate in Sodium Chloride Injection. Tissue necrosis, ulceration, and secondary infection are the most serious complications. If extravasation occurs or clinical manifestations of calcinosis cutis are noted, immediately discontinue intravenous administration at that site and treat as needed. (5.3)
- Hypotension, Bradycardia, and Cardiac Arrhythmias with Rapid Administration: To avoid adverse reactions that may follow rapid intravenous administration, Calcium Gluconate in Sodium Chloride Injection should be infused slowly, with careful ECG monitoring for cardiac arrhythmias. (5.4)
- Aluminum Toxicity: This product contains aluminum, up to 100 mcg per liter, that may be toxic. (5.5)

ADVERSE REACTIONS The most common adverse events with Calcium Gluconate Injection are local soft tissue inflammation and necrosis, calcinosis cutis and calcification that are related to extravasation. Other adverse events include vasodilation, decreased blood pressure, bradycardia, cardiac arrhythmia, syncope, and cardiac arrest. (6) To report SUSPECTED ADVERSE REACTIONS, contact Fresenius Kabi USA, LLC at 1-800-551-7176 or FDA at 1-800-FDA-1088 or www.fda.gov/medwatch. DRUG INTERACTIONS

- *Cardiac Glycoside*: Synergistic arrhythmias may occur if calcium and cardiac glycosides are administered together. (7.1)
- Calcium Channel Blockers: Administration of calcium may reduce the response. (7.2)
- Drugs that may cause hypercalcemia: Vitamin D, vitamin A, thiazide diuretics, estrogen, calcipotriene and teriparatide administration may cause hypercalcemia. Monitor plasma calcium concentrations in patients taking these drugs concurrently. (7.3)
- ......USE IN SPECIFIC POPULATIONS ......
- *Geriatric use*: Dosing in elderly patients should be cautious, usually starting at the low end of the dosage range. (8.5)
- *Renal impairment:* Initiate with the lower limit of the dosage range and monitor serum calcium levels every 4 hours. (8.6, 2.4)

#### See 17 for PATIENT COUNSELING INFORMATION.

Revised: 3/2023

#### **FULL PRESCRIBING INFORMATION: CONTENTS\***

#### **1 INDICATIONS AND USAGE**

#### **2 DOSAGE AND ADMINISTRATION**

- 2.1 Important Administration Instructions
- 2.2 Recommended Dosage
- 2.3 Serum Calcium Monitoring
- 2.4 Dosage in Renal Impairment
- 2.5 Drug Incompatibilities

#### **3 DOSAGE FORMS AND STRENGTHS**

#### **4 CONTRAINDICATIONS**

#### **5 WARNINGS AND PRECAUTIONS**

- 5.1 Arrhythmias with Concomitant Cardiac Glycoside Use
- 5.2 End-Organ Damage due to Intravascular Ceftriaxone-Calcium Precipitates
- 5.3 Tissue Necrosis and Calcinosis
- 5.4 Hypotension, Bradycardia, and Cardiac Arrhythmias with Rapid Administration
- 5.5 Aluminum Toxicity

#### 6 ADVERSE REACTIONS

#### **7 DRUG INTERACTIONS**

- 7.1 Cardiac Glycosides
- 7.2 Calcium Channel Blockers
- 7.3 Drugs that may cause Hypercalcemia

#### **8 USE IN SPECIFIC POPULATIONS**

- 8.1 Pregnancy
- 8.2 Lactation
- 8.4 Pediatric Use
- 8.5 Geriatric Use
- 8.6 Renal Impairment

#### 8.7 Hepatic Impairment

#### **10 OVERDOSAGE**

#### **11 DESCRIPTION**

#### **12 CLINICAL PHARMACOLOGY**

12.1 Mechanism of Action

12.3 Pharmacokinetics

#### **13 NONCLINICAL TOXICOLOGY**

13.1 Carcinogenesis, Mutagenesis, Impairment of Fertility

#### **16 HOW SUPPLIED/STORAGE AND HANDLING**

#### **17 PATIENT COUNSELING INFORMATION**

\* Sections or subsections omitted from the full prescribing information are not listed.

## FULL PRESCRIBING INFORMATION

## **1 INDICATIONS AND USAGE**

Calcium Gluconate in Sodium Chloride Injection is indicated for pediatric and adult patients for the treatment of acute symptomatic hypocalcemia.

Limitations of Use

The safety of Calcium Gluconate Injection for long term use has not been established.

# **2 DOSAGE AND ADMINISTRATION**

#### 2.1 Important Administration Instructions

• Calcium Gluconate in Sodium Chloride Injection contains 20 mg of calcium gluconate per mL which contains 1.86 mg (i.e. 0.093 mEq) of elemental calcium. See Table 1 for amounts of elemental calcium in Calcium Gluconate in Sodium Chloride Injection.

Total Strength per Total Volume	per mL	Elemental Calcium (mg)	Total Amount of Elemental Calcium (mEq) per Total Volume
1,000 mg per 50			
mL	20 mg/mL	93 mg per 50 mL	4.65 mEq per 50 mL
2,000 mg per 100			
mL	20 mg/mL	186 mg per 100 mL	9.3 mEq per 100 mL

Table 1. Amount of Calcium Gluconate and Elemental Calcium

- Do not dilute Calcium Gluconate in Sodium Chloride Injection prior to use. Any unused portion should be discarded. [see Dosage and Administration (2.5)].
- Inspect Calcium Gluconate in Sodium Chloride Injection visually prior to administration. The solution should appear clear and colorless. Do not administer if there is particulate matter or discoloration.

- Administer Calcium Gluconate in Sodium Chloride Injection intravenously via a secure intravenous line to avoid calcinosis cutis and tissue necrosis [see Warnings and *Precautions (5.3)*].
- Administer Calcium Gluconate in Sodium Chloride Injection by continuous infusion at the rate recommended in Table 2 [see Dosage and Administration (2.2)] and monitor patients, vitals, calcium and ECG during the infusion [see Warnings and Precautions (5.4)].
- Check solution container composition, lot number, and expiry date.
- Do not admix with other drugs.
- Do not use solution containers in series connections.
- The intact port cap provides visual tamper evidence. Do not use if port cap is prematurely removed. Maintain strict aseptic technique during handling.

# INSTRUCTIONS FOR USE:

- 1. Always inspect the solution container before and after removal from the overwrap.
- 2. Place the solution container on a clean, flat surface. Remove the solution container from the overwrap.
- 3. Check the solution container for leaks by squeezing firmly. If leaks are found, discard.
- 4. Do not use if the solution is cloudy or a precipitate is present.

To Prepare for Administration:

- 1. Immediately before inserting the infusion set, break off BLUE Infusion Port Cap with the arrow pointing away from the solution container.
- 2. Use a non-vented infusion set or close the air-inlet on a vented set.
- 3. Close the roller clamp of the infusion set
- 4. Hold the base of the BLUE infusion port, twist and push spike until fully inserted.
- 5. The BLUE infusion port contains a self-sealing septum that helps prevent leakage after removing the spike. The infusion port is not intended to be spiked more than once.
- 6. Suspend solution container from hanger hole.
- 7. For Single Use Only. Discard unused portion.

# 2.2 Recommended Dosage

Individualize the dose of Calcium Gluconate in Sodium Chloride Injection within the recommended range depending on the severity of symptoms of hypocalcemia, the serum calcium level, and the acuity of onset of hypocalcemia.

Table 2 provides dosing recommendations for Calcium Gluconate in Sodium Chloride Injection in mg of calcium gluconate for neonates, pediatric and adult patients.

# Table 2. Dosing Recommendations in mg of Calcium Gluconate for Neonate,Pediatric, and Adult Patients

Patient	Subsequent Doses (if ne		(if needed)
Population		Bolus	Continuous
	Initial Dose		Infusion
Neonate	100 – 200 mg/kg	100 - 200 mg/kg	Initiate at
$(\leq 1 \text{ month})$		every 6 hours	17-33 mg/kg/hour

Pediatric (> 1 month to < 17 years)	29 - 60 mg/kg	29 - 60 mg/kg every 6 hours	Initiate at 8-13 mg/kg/hour
Adult	1000 - 2000 mg	1000 - 2000 mg every 6 hours	Initiate at 5.4 - 21.5 mg/kg/hour
For bolus admin	istration, DO NOT ex	ceed an infusion rate of:	

- 200 mg/minute in adult patients
- 100 mg/minute in pediatric patients

For continuous infusions, adjust rate as needed based on serum calcium levels

# 2.3 Serum Calcium Monitoring

Measure serum calcium every 4 to 6 hours during intermittent infusions with Calcium Gluconate in Sodium Chloride Injection and measure serum calcium every 1 to 4 hours during continuous infusion.

# 2.4 Dosage in Renal Impairment

For patients with renal impairment, initiate Calcium Gluconate in Sodium Chloride Injection at the lowest dose of the recommended dose ranges for all age groups and monitor serum calcium levels every 4 hours.

#### 2.5 Drug Incompatibilities

- Do not mix Calcium Gluconate in Sodium Chloride Injection with ceftriaxone. Concurrent use of intravenous ceftriaxone and Calcium Gluconate in Sodium Chloride Injection can lead to the formation of ceftriaxone-calcium precipitates. Concomitant use of ceftriaxone and intravenous calcium-containing products is contraindicated in neonates (28 days of age or younger) [see Contraindications (4)]. In patients older than 28 days of age, ceftriaxone and calcium-containing products may be administered sequentially, provided the infusion lines are thoroughly flushed between infusions with a compatible fluid. Ceftriaxone must not be administered simultaneously with intravenous calcium-containing solutions via a Y-site in any age group [see Warnings and Precautions (5.2), Drug Interactions (7.3)].
- Do not mix Calcium Gluconate in Sodium Chloride Injection with fluids containing bicarbonate or phosphate. Calcium Gluconate Injection is not physically compatible with fluids containing phosphate or bicarbonate. Precipitation may result if mixed.
- Do not mix Calcium Gluconate in Sodium Chloride Injection with minocycline injection. Calcium complexes minocycline rendering it inactive.

# **3 DOSAGE FORMS AND STRENGTHS**

Calcium Gluconate in Sodium Chloride Injection is a clear, colorless solution available in the following:

Injection:

- Calcium gluconate 1,000 mg per 50 mL (20 mg per mL) single-dose container.
- Calcium gluconate 2,000 mg per 100 mL (20 mg per mL) single-dose container.

Each mL of Calcium Gluconate in Sodium Chloride Injection contains 20 mg of calcium gluconate which contains 1.86 mg (0.093 mEq) of elemental calcium.

# **4 CONTRAINDICATIONS**

Calcium Gluconate in Sodium Chloride Injection is contraindicated in:

- Hypercalcemia
- Neonates (28 days of age or younger) receiving ceftriaxone [see Warnings and *Precautions* (5.2)]

# **5 WARNINGS AND PRECAUTIONS**

# 5.1 Arrhythmias with Concomitant Cardiac Glycoside Use

Cardiac arrhythmias may occur if calcium and cardiac glycosides are administered together. Hypercalcemia increases the risk of digoxin toxicity. Administration of Calcium Gluconate in Sodium Chloride Injection should be avoided in patients receiving cardiac glycosides. If concomitant therapy is necessary, Calcium Gluconate in Sodium Chloride Injection should be given slowly in small amounts and with close ECG monitoring [see Drug Interactions (7.1)].

# 5.2 End-Organ Damage due to Intravascular Ceftriaxone-Calcium Precipitates

Concomitant use of ceftriaxone and Calcium Gluconate in Sodium Chloride Injection is contraindicated in neonates (28 days of age or younger) due to cases of fatal outcomes in neonates in which a crystalline material was observed in the lungs and kidneys at autopsy after ceftriaxone and calcium were administrated simultaneously through the same intravenous line. Concomitant administration can lead to the formation of ceftriaxone-calcium precipitates that may act as emboli, resulting in vascular spasm or infarction [see Contraindications (4)].

In patients older than 28 days of age, ceftriaxone and Calcium Gluconate in Sodium Chloride Injection may be administered sequentially, provided the infusion lines are thoroughly flushed between infusions with a compatible fluid. Do not administer Ceftriaxone simultaneously with Calcium Gluconate in Sodium Chloride Injection via a Ysite in any age group.

# 5.3 Tissue Necrosis and Calcinosis

Intravenous administration of Calcium Gluconate in Sodium Chloride Injection and local trauma may result in calcinosis cutis due to transient increase in local calcium concentration. Calcinosis cutis can occur with or without extravasation of Calcium Gluconate in Sodium Chloride Injection, is characterized by abnormal dermal deposits of calcium salts, and clinically manifests as papules, plaques, or nodules that may be associated with erythema, swelling, or induration. Tissue necrosis, ulceration, and secondary infection are the most serious complications.

If extravasation occurs or clinical manifestations of calcinosis cutis are noted, immediately discontinue intravenous administration at that site and treat as needed.

# 5.4 Hypotension, Bradycardia, and Cardiac Arrhythmias with Rapid

## Administration

Rapid injection of Calcium Gluconate in Sodium Chloride Injection may cause vasodilation, decreased blood pressure, bradycardia, cardiac arrhythmias, syncope and cardiac arrest. To avoid adverse reactions that may follow rapid intravenous administration, Calcium Gluconate in Sodium Chloride Injection should be infused slowly. If rapid intravenous bolus of Calcium Gluconate Injection is required, the rate of intravenous administration should not exceed 200 mg/minute in adults and 100 mg/minute in pediatric patients and ECG monitoring during administration is recommended [see Dosage and Administration (2.1)].

# 5.5 Aluminum Toxicity

Calcium Gluconate in Sodium Chloride Injection contains aluminum, up to 100 mcg per liter, that may be toxic. Aluminum may reach toxic levels with prolonged parenteral administration if kidney function is impaired. Premature neonates are particularly at risk because their kidneys are immature, and they require large amounts of calcium and phosphate solutions, which contain aluminum. Research indicates that patients with impaired kidney function, including premature neonates, who receive parenteral levels of aluminum at greater than 4 mcg/kg/day to 5 mcg/kg/day accumulate aluminum levels associated with central nervous system and bone toxicity. Tissue loading may occur at even lower rates of administration.

# 6 ADVERSE REACTIONS

The following serious adverse reactions are also described elsewhere in the labeling:

- Arrhythmias with Concomitant Cardiac Glycoside Use [see Warnings and Precautions (5.1)]
- End-Organ Damage due to Intravascular Ceftriaxone-Calcium Precipitates [see Warnings and Precautions (5.2)]
- Tissue Necrosis and Calcinosis [see Warnings and Precautions (5.3)]
- Hypotension, Bradycardia, and Cardiac Arrhythmias [see Warnings and Precautions (5.4)]
- Aluminum toxicity [see Warnings and Precautions (5.5)]

The following adverse reactions associated with the use of calcium gluconate were identified in the literature. Because these reactions are reported voluntarily from a population of uncertain size, it is not always possible to estimate their frequency reliably or to establish a causal relationship to drug exposure.

*Cardiovascular*: Vasodilation, decreased blood pressure, bradycardia, cardiac arrhythmia, syncope, cardiac arrest

**Administration site reactions**: Local soft tissue inflammation, local necrosis, calcinosis cutis and calcification due to extravasation

# 7 DRUG INTERACTIONS

# 7.1 Cardiac Glycosides

Hypercalcemia increases the risk of digoxin toxicity, while digoxin may be therapeutically

ineffective in the presence of hypocalcemia. Synergistic arrhythmias may occur if calcium and cardiac glycosides are administered together. Avoid administration of Calcium Gluconate in Sodium Chloride Injection in patients receiving cardiac glycosides; if considered necessary, administer Calcium Gluconate in Sodium Chloride Injection slowly in small amounts and monitor ECG closely during administration.

## 7.2 Calcium Channel Blockers

Administration of calcium may reduce the response to calcium channel blockers.

#### 7.3 Drugs that may cause Hypercalcemia

Vitamin D, vitamin A, thiazide diuretics, estrogen, calcipotriene and teriparatide administration may cause hypercalcemia. Monitor plasma calcium concentrations in patients taking these drugs concurrently.

# **8 USE IN SPECIFIC POPULATIONS**

## 8.1 Pregnancy

#### **Risk summary**

Limited available data with Calcium Gluconate Injection use in pregnant women are insufficient to inform a drug associated risk of adverse developmental outcomes. There are risks to the mother and the fetus associated with hypocalcemia in pregnancy [see Clinical Considerations].

The estimated background risk of major birth defects and miscarriage for the indicated population is unknown. In the U.S. general population, the estimated background risk of major birth defects and miscarriage in clinically recognized pregnancies is 2-4% and 15-20%, respectively.

#### **<u>Clinical Considerations</u>**

#### Disease-associated maternal risk

Maternal hypocalcemia can result in an increased rate of spontaneous abortion, premature and dysfunctional labor, and possibly preeclampsia.

#### Fetal/Neonatal adverse reactions

Infants born to mothers with hypocalcemia can have associated fetal and neonatal hyperparathyroidism, which in turn can cause fetal and neonatal skeletal demineralization, subperiosteal bone resorption, osteitis fibrosa cystica and neonatal seizures. Infants born to mothers with hypocalcemia should be carefully monitored for signs of hypocalcemia or hypercalcemia, including neuromuscular irritability, apnea, cyanosis and cardiac rhythm disorders.

# 8.2 Lactation

#### **Risk summary**

Calcium is present in human milk as a natural component of human milk. It is not known whether intravenous administration of Calcium Gluconate in Sodium Chloride Injection can alter calcium concentration in human milk. There are no data on the effects of Calcium Gluconate Injection on the breastfed infant, or on milk production. The developmental and health benefits of breastfeeding should be considered along with the mother's clinical need for Calcium Gluconate in Sodium Chloride Injection and any potential adverse effects on the breastfed child from Calcium Gluconate in Sodium Chloride Injection or from the underlying maternal condition.

## 8.4 Pediatric Use

The safety and effectiveness of Calcium Gluconate in Sodium Chloride Injection have been established in pediatric patients for the treatment of acute, symptomatic hypocalcemia.

Pediatric approval for Calcium Gluconate in Sodium Chloride Injection, including doses, is not based on adequate and well-controlled clinical studies. Safety and dosing recommendations in pediatric patients are based on published literature and clinical experience [see Dosage and Administration (2.2)].

Concomitant use of ceftriaxone and Calcium Gluconate in Sodium Chloride Injection is contraindicated in neonates (28 days of age or younger) due to reports of fatal outcomes associated with the presence of lung and kidney ceftriaxone-calcium precipitates. In patients older than 28 days of age, ceftriaxone and Calcium Gluconate Injection may be administered sequentially, provided the infusion lines are thoroughly flushed between infusions with a compatible fluid [*see Contraindications (4) and Warnings and Precautions (5.2)*]. This product contains up to 100 mcg/L aluminum which may be toxic, particularly for premature neonates due to immature renal function. Parenteral administration of aluminum greater than 4 to 5 mcg/kg/day is associated with central nervous system and bone toxicity [*see Warnings and Precautions (5.5)*].

# 8.5 Geriatric Use

In general dose selection for an elderly patient should start at the lowest dose of the recommended dose range, reflecting the greater frequency of decreased hepatic, renal, or cardiac function, and of concomitant disease or other drug therapy.

# 8.6 Renal Impairment

For patients with renal impairment, initiate Calcium Gluconate in Sodium Chloride Injection at the lowest dose of the recommended dose ranges across all age groups. Monitor serum calcium levels every 4 hours [see Dosage and Administration (2.4)].

#### 8.7 Hepatic Impairment

Hepatic function does not impact the availability of ionized calcium after calcium gluconate intravenous administration. Dose adjustment in hepatically impaired patients may not be necessary.

# **10 OVERDOSAGE**

Overdosage of Calcium Gluconate in Sodium Chloride Injection may result in hypercalcemia. Symptoms of hypercalcemia typically develop when the total serum calcium concentration is  $\geq$ 12 mg/dL. Neurologic symptoms include depression, weakness, fatigue, and confusion at lower levels, with patients experiencing

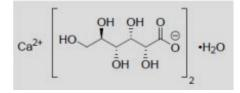
hallucinations, disorientation, hypotonicity, seizures, and coma. Effects on the kidney include diminished ability to concentrate urine and diuresis.

If overdose of Calcium Gluconate in Sodium Chloride Injection occurs immediately discontinue administration and provide supportive treatments to restore intravascular volume as well as promote calcium excretion in the urine if necessary.

# **11 DESCRIPTION**

Calcium Gluconate in Sodium Chloride Injection is a sterile, preservative-free, nonpyrogenic, solution of calcium gluconate, a form of calcium, for intravenous use.

Calcium Gluconate is calcium D-gluconate (1:2) monohydrate. The structural formula is:



Molecular formula: C<sub>12</sub>H<sub>22</sub>CaO<sub>14</sub>• H<sub>2</sub>O

Molecular weight: 448.39

Solubility in water: 3.5 g/100 mL at 25°C

Calcium Gluconate in Sodium Chloride Injection is available as 1,000 mg per 50 mL (18.8 mg per mL) or 2,000 mg per 100 mL (18.8 mg per mL) in single-dose bags.

Each mL of Calcium Gluconate in Sodium Chloride Injection contains 20 mg of calcium gluconate (equivalent to 18.8 mg of calcium gluconate and 0.9 mg of calcium saccharate tetrahydrate), hydrochloric acid and/or sodium hydroxide for pH adjustment (6.0 to 8.2) and sodium chloride 6.75 mg/mL as tonicity adjustor.

Each mL of Calcium Gluconate in Sodium Chloride Injection contains 1.86 mg (0.093 mEq) of elemental calcium.

# **12 CLINICAL PHARMACOLOGY**

# 12.1 Mechanism of Action

Intravenous administration of calcium gluconate increases serum ionized calcium level. Calcium gluconate dissociates into ionized calcium in plasma. Ionized calcium and gluconate are normal constituents of body fluids.

# 12.3 Pharmacokinetics

#### <u>Absorption</u>

Calcium Gluconate Injection is 100% bioavailable following intravenous injection.

#### <u>Metabolism</u>

Calcium itself does not undergo direct metabolism. The release of ionized calcium from intravenous administration of calcium gluconate is direct and does not seem to be affected by the first pass through the liver.

#### **Distribution**

Calcium in the body is distributed mainly in skeleton (99%). Only 1% of the total body calcium is distributed within the extracellular fluids and soft tissues. About 50% of total serum calcium is in the ionized form and represents the biologically active part. 8% to 10% serum calcium is bound to organic and inorganic acid and approximately 40% is protein-bound (primarily to albumin).

#### <u>Elimination</u>

Studies have shown a relationship between urinary calcium excretion and the intravenous administration of calcium gluconate, with a significant increase in urinary calcium excretion observed after the intravenous administration of calcium gluconate.

# **13 NONCLINICAL TOXICOLOGY**

#### 13.1 Carcinogenesis, Mutagenesis, Impairment of Fertility

Long-term studies in animals have not been conducted to evaluate the carcinogenic potential of Calcium Gluconate in Sodium Chloride Injection. Calcium gluconate was not mutagenic with or without metabolic activation in the Ames test with *Salmonella typhimurium* (strains TA-1535, TA-1537, and TA-1538) or *Saccharomyces cerevisiae* (Strain D4). Fertility studies in animals have not been conducted with calcium gluconate administered by the intravenous route.

#### **16 HOW SUPPLIED/STORAGE AND HANDLING**

Calcium Gluconate in Sodium Chloride Injection is a clear, colorless solution supplied as follows:

Product Code	Unit of Sale	Strength	Unit of Use
271621	NDC 65219-162-10 Unit of 24	1,000 mg per 50 mL (20 mg/mL)	50 mL fill volume in a 100 mL <b>free</b> flex®
271645	NDC 65219-164-50 Unit of 24	2,000 mg per 100 mL (20 mg per mL)	bag NDC 65219-164-01 100 mL <b>free</b> flex <sup>®</sup> bag

The container closure is not made with natural rubber latex. Non-PVC, Non-DEHP, Sterile.

Store at 20° to 25°C (68° to 77°F) [see USP Controlled Room Temperature]. Product should be used within 60 days of removal from overwrap.

Preservative Free. Discard any unused portion in the single-dose container immediately.

#### **17 PATIENT COUNSELING INFORMATION**

• Advise the patient of the risks associated with infusion of Calcium Gluconate in

Sodium Chloride Injection including local tissue inflammation, local necrosis and calcinosis. [see Warnings and Precautions (5.3)].

Manufactured for:



Lake Zurich, IL 60047 Made in Norway

www.fresenius-kabi.com/us

451705A

## PACKAGE LABEL - PRINCIPAL DISPLAY - Calcium Gluconate 1 g Bag Label

NDC 65219-**162**-01

CALCIUM GLUCONATE in Sodium Chloride Injection

1 g TOTAL

#### 1,000 mg per 50 mL

(20 mg per mL)

Do Not Dilute

NDC 65219-162-01 **1g CALCIUM GLUCONATE** in Sodium Chloride Injection TOTAL 1,000 mg per 50 mL (20 mg per mL) Do Not Dilute Each mL contains: 20 mg of calcium gluconate (equivalent to 18.8 mg of calcium gluconate and 0.9 mg of calcium saccharate tetrahydrate) and 6.75 mg sodium chloride. Hydrochloric acid and/or sodium hydroxide added for pH adjustment (6.0 to 8.2). Contains 1.86 mg (0.093 mEq) of elemental calcium per mL. Total elemental calcium in bag: 93 mg (4.65 mEg). Do not add supplementary medication. For intravenous use. Rx only Single-dose container. Any unused portion should be discarded. Usual dosage: see package insert. STORE AT: 20° to 25°C (68° to 77°F) [see USP Controlled Room Temperature]. The container closure is not made with natural rubber latex. Non-PVC, Non-DEHP, Sterile.

Manufactured For: **Fresenius Kabi** Lake Zurich, IL 60047 Made in Norway



free flex

LOT 0000000

EXP MM-YYYY

M 0430 01-69-03-001A

#### PACKAGE LABEL - PRINCIPAL DISPLAY - Calcium Gluconate 1 g Overwrap Label

NDC 65219-**162**-01

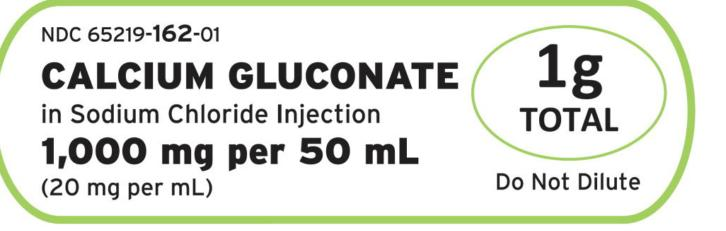
CALCIUM GLUCONATE in Sodium Chloride Injection

1 g TOTAL

1,000 mg per 50 mL

(20 mg per mL)

Do Not Dilute



Each mL contains: 20 mg of calcium gluconate (equivalent to 18.8 mg of calcium gluconate and 0.9 mg of calcium saccharate tetrahydrate) and 6.75 mg sodium chloride. Hydrochloric acid and/or sodium hydroxide added for pH adjustment (6.0 to 8.2).

Contains 1.86 mg (0.093 mEq) of elemental calcium per mL. Total elemental calcium in bag: 93 mg (4.65 mEq).

Do not add supplementary medication.

For intravenous use. Rx only

Single-dose container. Any unused portion should be discarded.

Usual dosage: see package insert.

**STORE AT:** 20° to 25°C (68° to 77°F) [see USP Controlled Room Temperature]. Product should be used within 60 days of removal from overwrap. The container closure is not made with natural rubber latex. Non-PVC, Non-DEHP, Sterile.

Manufactured For:

FRESENIUS KABI Fresenius Kabi Lake Zurich, IL 60047 Made in Norway

www.fresenius-kabi.com/us

free flex<sup>®</sup>



Manufactured for: FRESENIUS

KABI

Made in Norway

Fresenius Kabi USA, LLC

Lake Zurich, IL 60047



#### 0000000 LOT

#### EXP MM - YYYY

# PACKAGE LABEL - PRINCIPAL DISPLAY - Calcium Gluconate 1 g Shipper Label

#### Product No. 271621 50 mL x 24

**CALCIUM GLUCONATE** in Sodium Chloride Injection

1 g TOTAL

#### 1,000 mg per 50 mL

(20 mg per mL)

Do Not Dilute

#### NDC 65219-162-10 Rx only

Product No. 271621

#### CALCIUM GLUCONATE

in Sodium Chloride Injection

#### 1,000 mg per 50 mL

(20 mg per mL)

Do Not Dilute Store at 20° to 25°C (68° to 77°F)

NDC 65219-162-10

[see USP Controlled Room Temperature]. Rx only

1g

TOTAL

EXP: MM-YYYY

LOT: 0000000 QTY: 24

50 mL x 24



# PACKAGE LABEL - PRINCIPAL DISPLAY - Calcium Gluconate 2 g Bag Label

NDC 65219-**164**-01

**CALCIUM GLUCONATE** in Sodium Chloride Injection

# 2 g TOTAL

www.fresenius-kabi.com/us



# 2,000 mg per 100 mL

(20 mg per mL) Do Not Dilute NDC 65219-164-01 CALCIUM GLUCONATE in Sodium Chloride Injection 2,000 mg per 100 mL (20 mg per mL)

**2g** TOTAL

Do Not Dilute

**Each mL contains:** 20 mg of calcium gluconate (equivalent to 18.8 mg of calcium gluconate and 0.9 mg of calcium saccharate tetrahydrate) and 6.75 mg sodium chloride. Hydrochloric acid and/or sodium hydroxide added for pH adjustment (6.0 to 8.2). Contains 1.86 mg (0.093 mEq) of elemental calcium per mL. Total elemental calcium in bag: 186 mg (9.3 mEq).

Do not add supplementary medication.

For intravenous use. Rx only

Single-dose container. Any unused portion should be discarded. Usual dosage: see package insert.

**STORE AT:** 20° to 25°C (68° to 77°F) [see USP Controlled Room Temperature].

The container closure is not made with natural rubber latex. Non-PVC, Non-DEHP, Sterile.

Manufactured For: Fresenius Kabi Lake Zurich, IL 60047 Made in Norway free flex VOO00000 EXP MMI-YYYY VETER

#### PACKAGE LABEL - PRINCIPAL DISPLAY - Calcium Gluconate 2 g Overwrap Label

NDC 65219-**164**-01

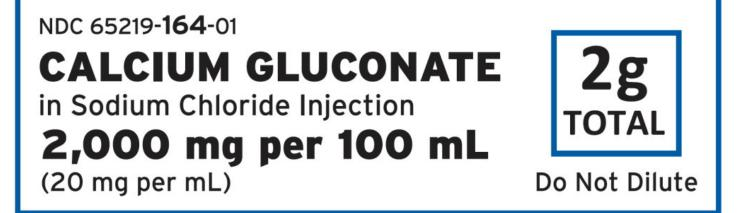
CALCIUM GLUCONATE in Sodium Chloride Injection

2 g TOTAL

2,000 mg per 100 mL

(20 mg per mL)

Do Not Dilute



Each mL contains: 20 mg of calcium gluconate (equivalent to 18.8 mg of calcium gluconate and 0.9 mg of calcium saccharate tetrahydrate) and 6.75 mg sodium chloride. Hydrochloric acid and/or sodium hydroxide added for pH adjustment (6.0 to 8.2). Contains 1.86 mg (0.093 mEq) of elemental calcium per mL. Total elemental calcium in bag: 186 mg (9.3 mEq). Do not add supplementary medication. For intravenous use. Rx only Single-dose container. Any unused portion should be discarded. Usual dosage: see package insert. STORE AT: 20° to 25°C (68° to 77°F) [see USP Controlled Room Temperature]. Product should be used within 60 days of removal from overwrap. The container closure is not made with natural rubber latex.

Non-PVC, Non-DEHP, Sterile.

Manufactured For:

Fresenius Kabi Lake Zurich, IL 60047 Made in Norway www.fresenius-kabi.com/us





#### 47035B FUM 0441 01-79-03-003B



# LOT 000000

# EXP MM-YYYY

#### PACKAGE LABEL - PRINCIPAL DISPLAY - Calcium Gluconate 2 g Shipper Label

#### Product No. 271645 100 mL x 24

CALCIUM GLUCONATE in Sodium Chloride Injection

2 g TOTAL

#### 2,000 mg per 100 mL

(20 mg per mL)

Do Not Dilute

#### NDC 65219-164-50 Rx only

Product No. 271645

#### CALCIUM GLUCONATE

in Sodium Chloride Injection

#### 2,000 mg per 100 mL

(20 mg per mL)

NDC 65219-164-50

Store at 20° to 25°C (68° to 77°F) Rx only [see USP Controlled Room Temperature].

2g

TOTAL

**Do Not Dilute** 

EXP: MM-YYYY

LOT: 0000000

000 QTY: 24

100 mL x 24

Manufactured for:

FRESENIUS KABI Fresenius Kabi USA, LLC Lake Zurich, IL 60047 www.fresenius-kabi.com/us Made in Norway



63830 FUM 0441 01-89-03-002

# CALCIUM GLUCONATE calcium gluconate injection, solution Product Information Product Type HUMAN PRESCRIPTION DRUG Item Code (Source) NDC:65219-162

A	ctive Ingre	edien	t/Active Moiety					
			Ingredient Name	Basis of S	trength	Strength		
CALCIUM GLUCONATE MONOHYDRATE (UNII: CZ N0MI5R31) (CALCIUM CALCIUM GLUCO CATION - UNII:2M83C4R6ZB)						20 mg in 1 mL		
In	nactive Ing	jredi	ents					
			Ingredient Name		Str	ength		
CA	ALCIUM SACC	HARA	<b>FE</b> (UNII: 6AP9J91K4V)					
ΗY	DROCHLORI		(UNII: QTT17582CB)					
SODIUM HYDROXIDE (UNII: 55X04QC32I)								
SODIUM CHLORIDE (UNII: 451W47IQ8X)								
sc								
Pa	odium chloi ackaging		JNII: 451W47IQ8X)	Marketin	a M	arketing		
	DDIUM CHLOI			Marketin Start Dat		arketing nd Date		
Pa #	odium chloi ackaging Item	RIDE (U	JNII: 451W47IQ8X)					
<b>P</b> a #	ackaging Item Code NDC:65219-	<b>RIDE</b> (1 24 in 50 ml	JNII: 451W47IQ8X) Package Description	Start Dat				
<b>P</b> a #	Ackaging Item Code NDC:65219- 162-10 NDC:65219-	<b>RIDE</b> (1 24 in 50 ml	JNII: 451W47IQ8X) Package Description 1 CASE . in 1 BAG; Type 2: Prefilled Drug Delivery	Start Dat				
<b>P</b> a # 1	ackaging Item Code NDC:65219- 162-10 NDC:65219- 162-01	24 in 50 ml Device	JNII: 451W47IQ8X) Package Description 1 CASE . in 1 BAG; Type 2: Prefilled Drug Delivery	Start Dat				
Pa # 1	ackaging Item Code NDC:65219- 162-10 NDC:65219- 162-01	24 in 50 ml Device	UNII: 451W47IQ8X) Package Description 1 CASE in 1 BAG; Type 2: Prefilled Drug Delivery e/System (syringe, patch, etc.) formation	Start Dat	e E Mark			

#### CALCIUM GLUCONATE calcium gluconate injection, solution **Product Information Product Type** HUMAN PRESCRIPTION DRUG Item Code (Source) NDC:65219-164 **Route of Administration INTRAVENOUS Active Ingredient/Active Moiety Ingredient Name Basis of Strength** Strength CALCIUM GLUCONATE MONOHYDRATE (UNII: CZN0MI5R31) (CALCIUM CALCIUM GLUCONATE 20 mg in 1 mL CATION - UNII:2M83C4R6ZB) MONOHYDRATE **Inactive Ingredients**

			Ingredient Name			Strength					
2	ALCIUM SACC	HARA	TE (UNII: 6AP9J91K4V)								
H	YDROCHLORI	C <b>ACII</b>	<b>)</b> (UNII: QTT17582CB)								
S	ODIUM HYDRO	XIDE	(UNII: 55X04QC32I)								
S		RIDE (	JNII: 451W47IQ8X)								
Ρ	ackaging										
#	ltem Code	Item Package Description Marketin				Marketing End Date					
1	NDC:65219- 164-50	24 in	24 in 1 CASE 06/17/2021								
1	NDC:65219- 164-01	100 mL in 1 BAG; Type 2: Prefilled Drug Delivery Device/System (syringe, patch, etc.)									
					Marketing Information						
N	1arketin	g In	formation								
M	<b>Aarketin</b> Marketing Category	g	formation Application Number or Monograph Citation	Mar	keting Start Date	Marketing Enc Date					

# Labeler - Fresenius Kabi USA, LLC (013547657)

Establishment				
Name	Address	ID/FEI	Business Operations	
HP Halden Pharma AS		347747373	MANUFACTURE(65219-162, 65219-164) , ANALYSIS(65219-162, 65219-164) , PACK(65219-162, 65219-164)	

Revised: 5/2024

Fresenius Kabi USA, LLC