NOVOLIN N- human insulin injection, suspension Novo Nordisk

HIGHLIGHTS OF	PRESCRIBING	INFORM	ATION
---------------	-------------	--------	-------

These highlights do not include all the information needed to use NOVOLIN N safely and effectively. See full prescribing information for NOVOLIN N.

NOVOLIN® N (insulin isophane human) injectable suspension, for subcutaneous use

NOVOLIN[®] N (insulin isophane human) injectable suspension, for subcutaneous use Initial U.S. Approval: 1991

----- INDICATIONS AND USAGE

NOVOLIN N is an intermediate-acting human insulin indicated to improve glycemic control in adults and pediatric patients with diabetes mellitus. (1)

------ DOSAGE AND ADMINISTRATION ------

- See Full Prescribing Information for important administration instructions. (2.1)
- Inject subcutaneously in abdominal wall, thigh, upper arm, or buttocks and rotate injection sites to reduce the risk of lipodystrophy and localized cutaneous amyloidosis. (2.1)
- Individualize and adjust dosage based on metabolic needs, blood glucose monitoring results and glycemic control goal. (2.2)
- Administer NOVOLIN N once or twice daily. (2.2)
- In patients with type 1 diabetes, NOVOLIN N should generally be used in regimens that include a short-acting insulin. (2.2)
- NOVOLIN N can be mixed with NOVOLIN R. (2.4)

-----DOSAGE FORMS AND STRENGTHS

Injectable suspension: 100 units/mL (U-100) is available as:

- 10 mL multiple-dose vial (3)
- 3 mL single-patient-use NOVOLIN N FlexPen prefilled pen (3)

------ CONTRAINDICATIONS ------

- During episodes of hypoglycemia (4)
- Hypersensitivity to NOVOLIN N or any of its excipients (4)

-------WARNINGS AND PRECAUTIONS -------

- Never share a NOVOLIN N FlexPen or syringe between patients, even if the needle is changed. (5.1)
- Hyperglycemia or Hypoglycemia with Changes in Insulin Regimen: Make changes to a patient's insulin regimen (e.g., insulin strength, manufacturer, type, injection site or method of administration) under close medical supervision with increased frequency of blood glucose monitoring. (5.2)
- *Hypoglycemia:* May be life-threatening. Increase frequency of blood glucose monitoring with changes to: insulin dosage, co-administered glucose lowering medications, meal pattern, physical activity; in patients with renal or hepatic impairment; and in patients with hypoglycemia unawareness. (5.3)
- Hypoglycemia Due to Medication Errors: Accidental mix-ups between insulin products can occur. Instruct patients to check insulin labels before injection. (5.4)
- Hypersensitivity Reactions: Severe, life-threatening, generalized allergy, including anaphylaxis, can occur. Discontinue NOVOLIN N, monitor, and treat if indicated. (5.5)
- *Hypokalemia:* May be life-threatening. Monitor potassium levels in patients at risk for hypokalemia and treat if indicated. (5.6)
- Fluid Retention and Heart Failure with Concomitant Use of Thiazolidinediones (TZDs): Observe for signs and symptoms of heart failure; consider dosage reduction or discontinuation if heart failure occurs. (5.7)

AD\	/FRSF	RFAC:	TIONS

Adverse reactions observed with NOVOLIN N include hypoglycemia, allergic reactions, injection site reactions, lipodystrophy, weight gain and edema. (6)

To report SUSPECTED ADVERSE REACTIONS, contact Novo Nordisk Inc. at 1-800-727-6500 or FDA at 1-800-FDA-1088 or www.fda.gov/medwatch.

------ DRUG INTERACTIONS ------

- Drugs that Affect Glucose Metabolism: Adjustment of insulin dosage may be needed. (7)
- Antiadrenergic Drugs (e.g., beta-blockers, clonidine, guanethidine, and reserpine): Signs and symptoms of hypoglycemia may be reduced or absent. (5.3, 7)

See 17 for PATIENT COUNSELING INFORMATION and FDA-approved patient labeling.

Revised: 11/2022

FULL PRESCRIBING INFORMATION: CONTENTS*

1 INDICATIONS AND USAGE

2 DOSAGE AND ADMINISTRATION

- 2.1 Important Administration Instructions
- 2.2 Dosage Information
- 2.3 Dosage Adjustment due to Drug Interactions
- 2.4 Instructions for Mixing with Other Insulins

3 DOSAGE FORMS AND STRENGTHS

4 CONTRAINDICATIONS

5 WARNINGS AND PRECAUTIONS

- 5.1 Never Share a NOVOLIN N FlexPen or Syringe between Patients
- 5.2 Hyperglycemia or Hypoglycemia with Changes in Insulin Regimen
- 5.3 Hypoglycemia
- 5.4 Hypoglycemia Due to Medication Errors
- 5.5 Hypersensitivity Reactions
- 5.6 Hypokalemia
- 5.7 Fluid Retention and Heart Failure with Concomitant Use of PPAR-gamma agonists

6 ADVERSE REACTIONS

7 DRUG INTERACTIONS

8 USE IN SPECIFIC POPULATIONS

- 8.1 Pregnancy
- 8.2 Lactation
- 8.4 Pediatric Use
- 8.5 Geriatric Use
- 8.6 Renal Impairment
- 8.7 Hepatic Impairment

10 OVERDOSAGE

11 DESCRIPTION

12 CLINICAL PHARMACOLOGY

- 12.1 Mechanism of Action
- 12.2 Pharmacodynamics
- 12.3 Pharmacokinetics

13 NONCLINICAL TOXICOLOGY

13.1 Carcinogenesis, Mutagenesis, Impairment of Fertility

16 HOW SUPPLIED/STORAGE AND HANDLING

- 16.1 How Supplied
- 16.2 Storage and Handling

17 PATIENT COUNSELING INFORMATION

* Sections or subsections omitted from the full prescribing information are not listed.

FULL PRESCRIBING INFORMATION

1 INDICATIONS AND USAGE

NOVOLIN N is indicated to improve glycemic control in adults and pediatric patients with diabetes mellitus.

2 DOSAGE AND ADMINISTRATION

2.1 Important Administration Instructions

- Always check insulin labels before administration [see Warnings and Precautions (5.4)].
- NOVOLIN N is a suspension that must be resuspended immediately before use. Resuspension is easier when the insulin has reached room temperature.
- To resuspend vial, roll the vial gently in your hands in a horizontal position 10 times until the suspension appears uniformly white and cloudy. Inject immediately.
- To resuspend FlexPen, gently move the pen up and down 20 times so the glass ball moves from one end of the cartridge to the other until the suspension appears uniformly white and cloudy. Inject immediately.
- Inspect NOVOLIN N visually before use. Do not use NOVOLIN N if discoloration or particulate matter is seen.
- Administer NOVOLIN N by subcutaneous injection in the abdominal wall, thigh, upper arm, or buttocks.
- Rotate the injection site within the same region from one injection to the next to reduce the risk of lipodystrophy and localized cutaneous amyloidosis. Do not inject into areas of lipodystrophy or localized cutaneous amyloidosis [see Warnings and Precautions (5.2), Adverse Reactions (6)].
- During changes to a patient's insulin regimen, increase the frequency of blood glucose monitoring [see Warnings and Precautions (5.2)].
- Do not administer NOVOLIN N intravenously and do not use in an insulin infusion pump.

2.2 Dosage Information

- Individualize and adjust the dosage of NOVOLIN N based on the individual's metabolic needs, blood glucose monitoring results and glycemic control goal.
- Administer NOVOLIN N once or twice daily.
- In patients with type 1 diabetes, NOVOLIN N should generally be used in regimens that include a short-acting insulin.
- Dosage adjustments may be needed with changes in physical activity, changes in meal patterns (i.e., macronutrient content or timing of food intake), changes in renal or hepatic function or during acute illness [see Warnings and Precautions (5.2, 5.3) and Use in Specific Populations (8.6, 8.7)].
- Dosage adjustment may be needed when switching from another insulin to NOVOLIN N [see Warnings and Precautions (5.2)].

2.3 Dosage Adjustment due to Drug Interactions

• Dosage adjustment may be needed when NOVOLIN N is co-administered with certain drugs [see Drug Interactions (7)].

2.4 Instructions for Mixing with Other Insulins

- NOVOLIN N can be mixed in the same syringe with NOVOLIN R.
- When mixing, the NOVOLIN R should be drawn into the syringe first, followed by the NOVOLIN N. The mixture should be injected immediately after mixing.

3 DOSAGE FORMS AND STRENGTHS

Injectable suspension: 100 units/mL (U-100) white and cloudy suspension available as:

- 10 mL multiple-dose vial
- 3 mL single-patient-use NOVOLIN N FlexPen prefilled pen

4 CONTRAINDICATIONS

NOVOLIN N is contraindicated:

- During episodes of hypoglycemia [see Warnings and Precautions (5.3)]
- In patients who have hypersensitivity reactions to NOVOLIN N or any of its excipients [see Warnings and Precautions (5.5)]

5 WARNINGS AND PRECAUTIONS

5.1 Never Share a NOVOLIN N FlexPen or Syringe between Patients

NOVOLIN N FlexPen must never be shared between patients, even if the needle is changed. Patients using NOVOLIN N vials must never share needles or syringes with another person. Sharing poses a risk for transmission of blood-borne pathogens.

5.2 Hyperglycemia or Hypoglycemia with Changes in Insulin Regimen

Changes in an insulin regimen (e.g., insulin strength, manufacturer, type, injection site or method of administration) may affect glycemic control and predispose to hypoglycemia [see Warnings and Precautions (5.3)] or hyperglycemia. Repeated insulin injections into areas of lipodystrophy or localized cutaneous amyloidosis have been reported to result in hyperglycemia; and a sudden change in the injection site (to an unaffected area) has been reported to result in hypoglycemia [see Adverse Reactions (6)].

Make any changes to a patient's insulin regimen under close medical supervision with increased frequency of blood glucose monitoring. Advise patients who have repeatedly injected into areas of lipodystrophy or localized cutaneous amyloidosis to change the injection site to unaffected areas and closely monitor for hypoglycemia. For patients with type 2 diabetes, dosage adjustments of concomitant anti-diabetic products may be needed.

5.3 Hypoglycemia

Hypoglycemia is the most common adverse reaction of all insulins, including NOVOLIN N. Severe hypoglycemia can cause seizures, may lead to unconsciousness may be life threatening or cause death. Hypoglycemia can impair concentration ability and reaction time; this may place the patient and others at risk in situations where these abilities are important (e.g., driving or operating other machinery).

Hypoglycemia can happen suddenly and symptoms may differ in each patient and change over time in the same patient. Symptomatic awareness of hypoglycemia may be less pronounced in patients with longstanding diabetes in patients with diabetic neuropathy, in patients using medications that block the sympathetic nervous system (e.g., beta-blockers) [see Drug Interactions (7)], or in patients who experience recurrent hypoglycemia.

Risk Factors for Hypoglycemia

The risk of hypoglycemia after an injection is related to the duration of action of the insulin and, in general, is highest when the glucose lowering effect of the insulin is maximal. As with all insulins, the glucose lowering effect time course of NOVOLIN N may vary in different individuals or at different times in the same individual and depends on many conditions, including the area of injection as well as the injection site blood supply and temperature. Other factors which may increase the risk of hypoglycemia include changes in meal pattern (e.g., macronutrient content or timing of meals), changes in level of physical activity, or changes to concomitant drugs [see Drug Interactions (7)]. Patients with renal or hepatic impairment may be at higher risk of hypoglycemia [see Use in Specific Populations (8.6, 8.7)].

Risk Mitigation Strategies for Hypoglycemia

Patients and caregivers must be educated to recognize and manage hypoglycemia. Self-monitoring of blood glucose plays an essential role in the prevention and management of hypoglycemia. In patients at higher risk for hypoglycemia and patients who have reduced symptomatic awareness of hypoglycemia, increased frequency of blood glucose monitoring is recommended.

5.4 Hypoglycemia Due to Medication Errors

Accidental mix-ups between NOVOLIN N and other insulin products have been reported. To avoid medication errors between NOVOLIN N and other insulins, instruct patients to always check the insulin label before each injection.

5.5 Hypersensitivity Reactions

Severe, life-threatening, generalized allergy, including anaphylaxis, can occur with NOVOLIN N. Generalized allergy to insulin may manifest as a whole body rash (including pruritus), dyspnea, wheezing, hypotension, tachycardia, or diaphoresis. If hypersensitivity reactions occur, discontinue NOVOLIN N, treat per standard of care and monitor until symptoms and signs resolve. NOVOLIN N is contraindicated in patients who have had hypersensitivity reactions to isophane insulin human or its excipients.

5.6 Hypokalemia

All insulins, including NOVOLIN N, cause a shift in potassium from the extracellular to

intracellular space, possibly leading to hypokalemia. Untreated hypokalemia may cause respiratory paralysis, ventricular arrhythmia, and death. Monitor potassium levels in patients at risk for hypokalemia if indicated (e.g., patients using potassium-lowering medications, patients taking medications sensitive to serum potassium concentration).

5.7 Fluid Retention and Heart Failure with Concomitant Use of PPAR-gamma agonists

Thiazolidinediones (TZDs), which are peroxisome proliferator-activated receptor (PPAR)-gamma agonists, can cause dose-related fluid retention when used in combination with insulin. Fluid retention may lead to or exacerbate heart failure. Patients treated with insulin, including NOVOLIN N, and a PPAR-gamma agonist should be observed for signs and symptoms of heart failure. If heart failure develops, it should be managed according to current standards of care, and discontinuation or dose reduction of the PPAR-gamma agonist must be considered.

6 ADVERSE REACTIONS

The following adverse reactions are also discussed elsewhere in the labeling:

- Hypoglycemia [see Warnings and Precautions (5.3)]
- Hypoglycemia Due to Medication Errors [see Warnings and Precautions (5.4)]
- Hypersensitivity Reactions [see Warnings and Precautions (5.5)]
- Hypokalemia [see Warnings and Precautions (5.6)]

Adverse Reactions from Clinical Studies or Postmarketing Reports

The following additional adverse reactions have been identified during clinical studies or from postmarketing reports with use of NOVOLIN N. Because some of these reactions are reported voluntarily from a population of uncertain size, it is not always possible to reliably estimate their frequency or to establish a causal relationship to drug exposure.

Adverse reactions associated with insulin initiation and glucose control intensification Intensification or rapid improvement in glucose control has been associated with a transitory, reversible ophthalmologic refraction disorder, worsening of diabetic retinopathy, and acute painful peripheral neuropathy. Over the long-term, improved glycemic control decreases the risk of diabetic retinopathy and neuropathy.

Hypersensitivity reactions
Severe, life-threatening, generalized allergy, including anaphylaxis.

Hypoglycemia

Hypoglycemia is the most commonly observed adverse reaction in NOVOLIN N. Hypokalemia

NOVOLIN N can cause a shift in potassium from the extracellular to intracellular space, possibly leading to hypokalemia.

Injection site reactions

NOVOLIN N can cause local injection site reactions including redness, swelling, or itching at the site of injection. These reactions usually resolve in a few days to a few weeks, but in some occasions, may require discontinuation. Localized reactions and generalized myalgias have been reported with the use of metacresol, which is an excipient in NOVOLIN N.

Lipodystrophy

Administration of insulin subcutaneously, including NOVOLIN N, has resulted in

lipoatrophy (depression in the skin) or lipohypertrophy (enlargement or thickening of tissue) [see Dosage and Administration (2.1)] in some patients.

Localized Cutaneous Amyloidosis

Localized cutaneous amyloidosis at the injection site has occurred. Hyperglycemia has been reported with repeated insulin injections into areas of localized cutaneous amyloidosis; hypoglycemia has been reported with a sudden change to an unaffected injection site.

Medication Errors

Medication errors in which other insulins have been accidentally substituted for NOVOLIN N have been identified during postapproval use.

Peripheral edema

Insulins, including NOVOLIN N, may cause sodium retention and edema, particularly if previously poor metabolic control is improved by intensified insulin therapy. Weight gain

Weight gain can occur with insulins including NOVOLIN N, and has been attributed to the anabolic effects of insulin and the decrease in glucosuria.

<u>Immunogenicity</u>

As with all therapeutic proteins, insulin administration may cause anti-insulin antibodies to form. The incidence of antibody formation with NOVOLIN N is unknown.

7 DRUG INTERACTIONS

Table 1: Clinically Significant Drug Interactions with NOVOLIN N

Drugs that May	Increase the Risk of Hypoglycemia		
Drugs:	Antidiabetic agents, ACE inhibitors, angiotensin II receptor blocking agents, disopyramide, fibrates, fluoxetine, monoamine oxidase inhibitors, pentoxifylline, pramlintide, salicylates, somatostatin analog (e.g., octreotide), and sulfonamide antibiotics		
Intervention:	Dose adjustment and increased frequency of glucose monitoring may be required when NOVOLIN N is co-administered with these drugs.		
Drugs that May	Decrease the Blood Glucose Lowering Effect of NOVOLIN N		
Drugs:	Atypical antipsychotics (e.g., olanzapine and clozapine), corticosteroids, danazol, diuretics, estrogens, glucagon, isoniazid, niacin, oral contraceptives, phenothiazines, progestogens (e.g., in oral contraceptives), protease inhibitors, somatropin, sympathomimetic agents (e.g., albuterol, epinephrine, terbutaline), and thyroid hormones.		
Intervention:	Dose adjustment and increased frequency of glucose monitoring may be required when NOVOLIN N is co-administered with these drugs.		
Drugs that May NOVOLIN N	Increase or Decrease the Blood Glucose Lowering Effect of		
Drugs:	Alcohol, beta-blockers, clonidine, and lithium salts. Pentamidine may cause hypoglycemia, which may sometimes be followed by hyperglycemia.		

Intervention:	Dose adjustment and increased frequency of glucose monitoring may be required when NOVOLIN N is co-administered with these drugs.
Drugs that May	Blunt Signs and Symptoms of Hypoglycemia
Drugs:	Beta-blockers, clonidine, guanethidine, and reserpine
Intervention:	Increased frequency of glucose monitoring may be required when NOVOLIN N is co-administered with these drugs.

8 USE IN SPECIFIC POPULATIONS

8.1 Pregnancy

Risk Summary

Available data from published studies over decades have not established an association with human insulin use during pregnancy and major birth defects, miscarriage or adverse maternal or fetal outcomes (see Data). There are risks to the mother and fetus associated with poorly controlled diabetes in pregnancy (see Clinical Considerations). Animal reproduction studies were not performed.

The estimated background risk of major birth defects is 6-10% in women with pregestational diabetes with a $HbA_{1c} > 7$ and has been reported to be as high as 20-25% in women with a $HbA_{1c} > 10$. The estimated background risk of miscarriage for the indicated population is unknown. In the U.S. general population, the estimated background risk of major birth defects and miscarriage in clinically recognized pregnancies is 2-4% and 15-20%, respectively.

Clinical Considerations

Disease-associated maternal and/or embryo/fetal risk

Poorly controlled diabetes in pregnancy increases the maternal risk for diabetic ketoacidosis, pre-eclampsia, spontaneous abortions, preterm delivery, and delivery complications. Poorly controlled diabetes increases the fetal risk for major birth defects, stillbirth, and macrosomia-related morbidity.

Data

Human Data

While available studies cannot definitively establish the absence of risk, published data from retrospective studies, open-label, randomized, parallel studies and meta-analyses have not established an association with human insulin use during pregnancy and major birth defects, miscarriage, or adverse maternal or fetal outcomes. All available studies have methodological limitations including lack of blinding, unclear methods of randomization, and small sample size.

8.2 Lactation

Risk Summary

Available data from published literature suggests that exogenous human insulin products, including NOVOLIN N, are transferred into human milk. There are no adverse reactions reported in the breastfed infants in the literature. There are no data on the

effects of exogenous human insulin products, including NOVOLIN N, on milk production. The developmental and health benefits of breastfeeding should be considered along with the mother's clinical need for NOVOLIN N and any potential adverse effects on the breastfed infant from NOVOLIN N or from the underlying maternal condition.

8.4 Pediatric Use

NOVOLIN N is indicated to improve glycemic control in pediatric patients with diabetes mellitus.

The dosage of NOVOLIN N must be individualized in pediatric patients based on metabolic needs and frequent monitoring of blood glucose to reduce the risk of hypoglycemia [see Dosage and Administration (2.2) and Warnings and Precautions (5.2, 5.3)].

8.5 Geriatric Use

The effect of age on the pharmacokinetics and pharmacodynamics of NOVOLIN N has not been studied. Elderly patients using insulin, including NOVOLIN N, may be at increased risk of hypoglycemia due to co-morbid disease [see Warnings and Precautions (5.3)].

8.6 Renal Impairment

The effect of renal impairment on the pharmacokinetics and pharmacodynamics of NOVOLIN N has not been studied. Patients with renal impairment are at increased risk of hypoglycemia and may require more frequent NOVOLIN N dose adjustment and more frequent blood glucose monitoring [see Warnings and Precautions (5.3)].

8.7 Hepatic Impairment

The effect of hepatic impairment on the pharmacokinetics and pharmacodynamics of NOVOLIN N has not been studied. Patients with hepatic impairment are at increased risk of hypoglycemia and may require more frequent NOVOLIN N dose adjustment and more frequent blood glucose monitoring [see Warnings and Precautions (5.3)].

10 OVERDOSAGE

Excess insulin administration may cause hypoglycemia and hypokalemia. Mild episodes of hypoglycemia usually can be treated with oral glucose. Adjustments in drug dosage, meal patterns, or exercise may be needed. More severe episodes with coma, seizure, or neurologic impairment can be treated with intramuscular or subcutaneous glucagon or intravenous glucose. Sustained carbohydrate intake and observation may be necessary because hypoglycemia may recur after apparent clinical recovery. Hypokalemia must be corrected appropriately [see Warnings and Precautions (5.3, 5.6)].

11 DESCRIPTION

Insulin isophane human is produced by recombinant DNA technology, utilizing Saccharomyces cerevisiae (baker's yeast) as the production organism. Insulin isophane human is a suspension of crystals produced from combining human insulin and protamine sulfate under appropriate conditions for crystal formation. The amino acid

sequence of insulin isophane human is identical to human insulin and has the empirical formula $C_{257}H_{383}N_{65}O_{77}S_6$ and a molecular weight of 5808 Da.

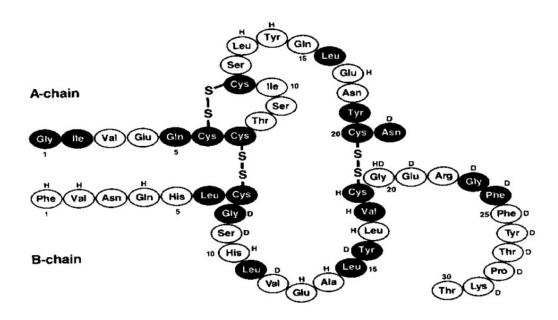


Figure 1: Structural formula of human insulin

NOVOLIN N (insulin isophane human) injectable suspension is an intermediate acting human insulin. It is a sterile, white and cloudy suspension that contains insulin isophane human suspension (NPH) for subcutaneous use. Each milliliter of Novolin N contains 100 units of insulin human, dibasic sodium phosphate (1.9 mg), glycerin (16 mg), metacresol (1.5 mg), phenol (0.65 mg), protamine sulfate (approximately 0.35 mg), zinc (33.5 mcg for the vial or 33.2 mcg for the FlexPen), and Water for Injection. Hydrochloric acid 2N and sodium hydroxide 2N may be added to adjust the pH. The pH is 7.1 to 7.5.

12 CLINICAL PHARMACOLOGY

12.1 Mechanism of Action

The primary activity of insulin, including NOVOLIN N is the regulation of glucose metabolism. Insulins lower blood glucose by stimulating peripheral glucose uptake, especially by skeletal muscle and fat, and by inhibiting hepatic glucose production. Insulin inhibits lipolysis and proteolysis, and enhances protein synthesis.

12.2 Pharmacodynamics

The time course of insulin action (i.e., glucose lowering) may vary considerably in different individuals or within the same individual. NOVOLIN N is an intermediate-acting insulin with a variable and dose dependent duration of action of up to 24 hours. When

injected subcutaneously, the glucose-lowering effect of NOVOLIN N begins approximately 1 to 2 hours post-dose.

12.3 Pharmacokinetics

The pharmacokinetics of NOVOLIN N have been established.

The effects of gender, age, obesity, renal and hepatic impairment on the pharmacokinetics of NOVOLIN N have not been studied.

13 NONCLINICAL TOXICOLOGY

13.1 Carcinogenesis, Mutagenesis, Impairment of Fertility

Carcinogenicity and fertility studies were not performed in animals.

Human insulin is not mutagenic in the following *in vitro* tests: The chromosomal aberration assay in human lymphocytes, the micronucleus assay in mouse polychromatic erythrocytes, and the mutation frequency assay in Chinese hamster cells.

16 HOW SUPPLIED/STORAGE AND HANDLING

16.1 How Supplied

NOVOLIN N (insulin isophane human) injectable suspension, 100 units/mL (U-100), is a white and cloudy suspension available as:

10 mL multiple-dose vial		NDC 0169-1834-11
	ReliOn® brand	NDC 0169-1834-02
3 mL single-patient-use FlexPen prefilled pen		NDC 0169-3004-15
	ReliOn® brand	NDC 0169-3004-25

The NOVOLIN N FlexPen dials in 1-unit increments.

16.2 Storage and Handling

Dispense in the original sealed carton with the enclosed Instructions for Use.

Do not expose NOVOLIN N vials and NOVOLIN N FlexPen to excessive heat or light. Do not freeze. Do not use after the expiration date.

NOVOLIN N FlexPen must never be shared between patients, even if the needle is changed. Always remove and discard the needle after each injection from the NOVOLIN N FlexPen and store without a needle attached.

Patients using NOVOLIN N vials must never share needles or syringes with another person. Always use a new disposable syringe or needle for each injection to prevent contamination.

Table 2: Storage Conditions and Expiration Dates for NOVOLIN N

	Not In-use (Unopened) Refrigerated (36°F - 46°F [2°C - 8°C])	Not In-use (Unopened) Room Temperature (see temperature below)	In-use (Opened) Room Temperature (see temperature below)
10 mL multiple-dose vial	Until expiration date	42 days up to 77°F (25°C)	42 days up to 77°F (25°C) (Do not refrigerate)
3 mL single-patient- use FlexPen	Until expiration date	28 days up to 86°F (30°C)	28 days up to 86°F (30°C) (Do not refrigerate)

17 PATIENT COUNSELING INFORMATION

Advise the patient to read the FDA-approved patient labeling (Patient Information and Instructions for Use).

Never Share a NOVOLIN N FlexPen or Syringe between Patients

Advise patients using NOVOLIN N vials or NOVOLIN N FlexPen not to share needles, syringes, or FlexPen with another person. Sharing poses a risk for transmission of blood-borne pathogens [see Warnings and Precautions (5.1)].

Hyperglycemia or Hypoglycemia

Inform patients that hypoglycemia is the most common adverse reaction with insulin. Instruct patients on self-management procedures including glucose monitoring, proper injection technique, and management of hypoglycemia and hyperglycemia, especially at initiation of NOVOLIN N therapy. Instruct patients on handling of special situations such as intercurrent conditions (illness, stress, or emotional disturbances), an inadequate or skipped insulin dose, inadvertent administration of an increased insulin dose, inadequate food intake, and skipped meals. Instruct patients on the management of hypoglycemia [see Warnings and Precautions (5.3)].

Inform patients that their ability to concentrate and react may be impaired as a result of hypoglycemia. Advise patients who have frequent hypoglycemia or reduced or absent warning signs of hypoglycemia to use caution when driving or operating machinery.

Advise patients that changes in insulin regimen can predispose to hyperglycemia or hypoglycemia and that changes in insulin regimen should be made under close medical supervision [see Warnings and Precautions (5.2)].

Hypoglycemia due to Medication Errors

Instruct patients to always check the insulin label before each injection to avoid mix-ups between insulin products [see Warnings and Precautions (5.4)].

Hypersensitivity Reactions

Advise patients that hypersensitivity reactions have occurred with NOVOLIN N. Inform patients on the symptoms of hypersensitivity reactions and to seek medical attention if they occur [see Warnings and Precautions (5.5)].

Novolin®, FlexPen® and Novo Nordisk® are registered trademarks of Novo Nordisk A/S.

ReliOn[®] is a registered trademark of Walmart Inc. and is used under license by Novo Nordisk Inc.

Patent Information: http://novonordisk-us.com/products/product-patents.html

© 2022 Novo Nordisk

Manufactured by:

Novo Nordisk Inc.

800 Scudders Mill Road

Plainsboro, NJ 08536

1-800-727-6500

U.S. License Number 1261

For information about NOVOLIN N contact:

Novo Nordisk Inc.

800 Scudders Mill Road

Plainsboro, NJ 08536

www.novonordisk-us.com

1-800-727-6500 (Se habla español)

Patient Package Insert

Patient Information

NOVOLIN® N (No-voe-lin)

(insulin isophane human) injectable suspension, for subcutaneous use

Do not share your Novolin N FlexPen or syringes with other people, even if the needle has been changed. You may give other people a serious infection or get a serious infection from them.

What is Novolin N?

Novolin N is a man-made insulin that is used to control high blood sugar in adults and children with diabetes mellitus.

Who should not use Novolin N?

Do not use Novolin N if you:

- are having an episode of low blood sugar (hypoglycemia).
- have an allergy to isophane insulin human or any of the ingredients in Novolin N.
 See the end of this Patient Information leaflet for a complete list of ingredients in Novolin N.

Before using Novolin N, tell your healthcare provider about all of your medical

conditions, including if you:

- have liver or kidney problems.
- take any other medicines, especially ones called TZDs (thiazolidinediones).
- have heart failure or other heart problems. If you have heart failure, it may get worse while you take TZDs with Novolin N.
- are pregnant or plan to become pregnant. Talk with your healthcare provider about the best way to control your blood sugar if you plan to become pregnant or while you are pregnant.
- are breastfeeding or plan to breastfeed. Novolin N may pass into your breast milk. Talk with your healthcare provider about the best way to feed your baby while using Novolin N.

Tell your healthcare provider about all of the medicines you take, including prescription and over-the-counter medicines, vitamins and herbal supplements.

Before you start using Novolin N, talk to your healthcare provider about low blood sugar and how to manage it.

How should I use Novolin N?

- · Read the detailed Instructions for Use that comes with your Novolin N.
- Use Novolin N exactly as your healthcare provider tells you to. Your healthcare provider should tell you how much Novolin N to use and when to use it.
- Know the type, strength, and amount of insulin you use. **Do not** change the type
 or amount of insulin you use unless your healthcare provider tells you to. The
 amount of insulin and the best time for you to take your insulin may need to
 change if you use different types of insulin.
- Check your insulin label each time you give your injection to make sure you are using the correct insulin.
- Inject Novolin N under the skin (subcutaneously) of your stomach area, buttocks, upper legs (thighs), or upper arms. Do not inject Novolin N into your vein (intravenously) or use in an insulin infusion pump.
- o **Do not mix** Novolin N with any other insulin except NOVOLIN R. If Novolin N is mixed with NOVOLIN R, the NOVOLIN R should be drawn into the syringe first. Inject immediately after mixing.
- Change (rotate) your injection site within the area you choose with each dose to reduce your risk of getting lipodystrophy (pits in skin or thickened skin) and localized cutaneous amyloidosis (skin with lumps) at the injection sites.
- o **Do not** use the exact same spot for each injection.
- o **Do not** inject where the skin has pits, is thickened, or has lumps.
- o **Do not** inject where the skin is tender, bruised, scaly or hard, or into scars or damaged skin.
- Check your blood sugar levels. Ask your healthcare provider what your blood sugars should be and when you should check your blood sugar levels.

Keep Novolin N and all medicines out of the reach of children.

Your dose of Novolin N may need to change because of:

• change in level of physical activity or exercise, weight gain or loss, increased stress, illness, change in diet,

or because of other medicines you take.

What should I avoid while using Novolin N?

While using Novolin N do not:

- drive or operate heavy machinery until you know how Novolin N affects you.
- drink alcohol or use prescription or over-the-counter medicines that contain alcohol.

What are the possible side effects of Novolin N?

Novolin N may cause serious side effects that can lead to death, including:

- low blood sugar (hypoglycemia). Signs and symptoms of low blood sugar may include:
 - o dizziness or lightheadedness, sweating, confusion, headache, blurred vision, slurred speech, shakiness, fast heartbeat, anxiety, irritability or mood changes, hunger.
 - o Your healthcare provider may prescribe a glucagon emergency kit so that others can give you an injection if your blood sugar becomes too low (hypoglycemia) and you are unable to take sugar by mouth.
- severe allergic reaction (whole body reaction). Get medical help right away if you have any of these signs or symptoms of a severe allergic reaction:
 - o a rash over your whole body, have trouble breathing, a fast heartbeat, or sweating.
- low potassium in your blood (hypokalemia).
- heart failure. Taking certain diabetes pills called thiazolidinediones or "TZDs" with Novolin N may cause heart failure in some people. This can happen even if you have never had heart failure or heart problems before. If you already have heart failure it may get worse while you take TZDs with Novolin N. Your healthcare provider should monitor you closely while you are taking TZDs with Novolin N. Tell your healthcare provider if you have any new or worse symptoms of heart failure including:
- o shortness of breath, swelling of your ankles or feet, sudden weight gain.

Treatment with TZDs and Novolin N may need to be adjusted or stopped by your healthcare provider if you have new or worse heart failure.

Get emergency medical help if you have:

- severe hypoglycemia needing hospitalization or emergency room care, and be sure to tell the hospital staff the units of Novolin N your healthcare provider has prescribed for you.
- trouble breathing, shortness of breath, fast heartbeat, swelling of your face, tongue, or throat, sweating, extreme drowsiness, dizziness, confusion.

The most common side effects of Novolin N include:

• low blood sugar (hypoglycemia), allergic reactions including reactions at your injection site, skin thickening or pits at the injection site (lipodystrophy), weight gain, and swelling (edema) in hands or feet.

These are not all of the possible side effects of Novolin N. Call your doctor for medical advice about side effects. You may report side effects to FDA at 1-800-FDA-1088.

General information about the safe and effective use of Novolin N

Medicines are sometimes prescribed for purposes other than those listed in a Patient Information leaflet. **Do not** use Novolin N for a condition for which it was not prescribed. **Do not** give Novolin N to other people, even if they have the same symptoms you have. It may harm them.

This Patient Information leaflet summarizes the most important information about Novolin N. If you would like more information, talk with your healthcare provider. You can ask your healthcare provider or pharmacist for information about Novolin N that is written for healthcare providers.

For more information, call 1-800-727-6500 or visit www.novonordisk-us.com.

What are the ingredients in Novolin N?

Active ingredient: insulin isophane human

Inactive ingredients: dibasic sodium phosphate, glycerin, metacresol, phenol, protamine sulfate, zinc, Water for Injection. Hydrochloric acid and sodium hydroxide may be added.

Novolin[®], FlexPen[®] and Novo Nordisk[®] are registered trademarks of Novo Nordisk A/S.

© 2022 Novo Nordisk

Manufactured by:

Novo Nordisk Inc.

800 Scudders Mill Road

Plainsboro, New Jersey 08536

U.S. License Number 1261

For information about Novolin N contact:

Novo Nordisk Inc.

800 Scudders Mill Road

Plainsboro, New Jersey 08536

1-800-727-6500 (Se habla español)

www.novonordisk-us.com

This Patient Information has been approved by the U.S. Food and Drug Administration.

Revised: 11/2022

INSTRUCTIONS FOR USE

Novolin® N

(insulin isophane human)

injectable suspension, for subcutaneous use

10 mL multiple-dose vial (100 units/mL (U-100))

Before starting, gather all of the supplies that you will need to use for preparing and giving your insulin injection.

Never re-use syringes and needles.

How should I use the Novolin N vial?

- 1. Check to make sure that you have the correct type of insulin. This is especially important if you use different types of insulin.
- 2. Look at the vial and the insulin. The insulin should be a cloudy or milky suspension. The tamper-resistant cap should be in place before the first use. If the cap had been removed before your first use of the vial, or if the precipitate (the white deposit at the bottom of the vial) has become lumpy or granular in appearance or has formed a deposit of solid particles on the wall of the vial, do not use it and call Novo Nordisk at 1-800-727-6500.
- 3. Wash your hands with soap and water. If you clean your injection site with an alcohol swab, let the injection site dry before you inject. Talk with your healthcare provider about how to rotate injection sites and how to give an injection.
- 4. If you are using a new vial, pull off the tamper-resistant cap. Wipe the rubber stopper with an alcohol swab.
- 5. Roll the vial gently 10 times in your hands to mix it. This procedure should be carried out with the vial in a horizontal position. The rolling procedure must be repeated until the suspension appears uniformly white and cloudy. Shaking right before the dose is drawn into the syringe may cause bubbles or froth, which could cause you to draw up the wrong dose of insulin.
- 6. Pull back the plunger on the syringe until the black tip reaches the marking for the number of units you will inject.
- 7. Push the needle through the rubber stopper of the vial, and push the plunger all the way in to force air into the vial.
- 8. Turn the vial and syringe upside down and slowly pull the plunger back to a few units beyond the correct dose.
- 9. If there are any air bubbles, tap the syringe gently with your finger to raise the air bubbles to the top. Then slowly push the plunger to the marking for your correct dose. This process should move any air bubbles present in the syringe back into the vial.
- 10. Check to make sure you have the right dose of Novolin N in the syringe.
- 11. Pull the syringe with needle out of the vial's rubber stopper.
- 12.Novolin N can be injected under the skin (subcutaneously) of your stomach area, buttocks, upper legs (thighs), or upper arms. Change (rotate) your injection sites within the area you choose for each dose to reduce your risk of getting lipodystrophy (pits in skin or thickened skin) and localized cutaneous amyloidosis (skin with lumps) at the injection sites. For each injection, change (rotate) your injection site within the area of skin that you use. **Do not** use the same injection site for each injection. **Do not** inject where the skin has pits, is thickened, or has lumps. Do not inject where the skin is tender, bruised, scaly or hard, or into scars or damaged skin. Your doctor should tell you if you need to pinch the skin before inserting the needle. This can vary from patient to patient, so it is important to ask your doctor if you did not receive instructions on pinching the skin. Insert the needle into the skin. Press the plunger of the syringe to inject the insulin. When

you are finished injecting the insulin, pull the needle out of your skin. You may see a drop of Novolin N at the needle tip. This is normal and has no effect on the dose you just received. If you see blood after you take the needle out of your skin, press the injection site lightly with a piece of gauze or an alcohol wipe. **Do not rub the area.**

- 13.After your injection, do not recap the needle. Place used syringes, needles and used insulin vials in a disposable puncture-resistant sharps container, or some type of hard plastic or metal container with a screw on cap such as a detergent bottle or coffee can.
- 14.Ask your healthcare provider about the right way to throw away used syringes and needles. There may be state or local laws about the right way to throw away used syringes and needles. Do not throw away used needles and syringes in household trash or recycle.

How should I mix Novolin N with Novolin R?

Different insulins should be mixed only under instruction from a healthcare provider. **Do not mix Novolin N with any other type of insulin besides Novolin R.** Novolin N should be mixed only when injections with syringes are used. Insulin syringes may vary in the amount of space between the bottom line and the needle ("dead space"), so if you are mixing two types of insulin be sure to discuss any change in the model and brand of syringe you are using with your healthcare provider. Novolin N can be mixed with Novolin R right before use. When you are mixing Novolin N insulin with Novolin R, always draw the Novolin R (clear) into the syringe first.

- Add together the doses (total number of units) of Novolin R and Novolin N that you need to inject. The total dose will determine the final amount (volume) in the syringe after drawing up both insulins into the syringe. For example, if you need 5 units of Novolin N and 2 units of Novolin R, the total dose of insulin in the syringe would be 7 units.
- 2. Roll the Novolin N vial between your hands until the liquid is equally cloudy throughout.
- 3. Draw into the syringe the same amount of air as the Novolin N dose. Inject this air into the Novolin N vial and then remove the needle from the vial but do not withdraw any of the Novolin N insulin. (Transferring Novolin N to the Novolin R vial will contaminate the Novolin R vial and may change how quickly it works.)
- 4. Draw into the syringe the same amount of air as the Novolin R dose. Inject this air into the Novolin R vial. With the needle in place, turn the vial upside down and withdraw the correct dose of Novolin R. The tip of the needle must be in the Novolin R to get the full dose and not an air dose.
- 5. After withdrawing the needle from the Novolin R vial, insert the needle into the Novolin N vial. Turn the Novolin N vial upside down with the syringe and needle still in it. Withdraw the correct dose of Novolin N.
- 6. Inject right away to avoid changes in how quickly the insulin works.

How should I store Novolin® N?

- **Do not** freeze Novolin N. **Do not** use Novolin N if it has been frozen.
- Keep Novolin N away from heat or light.
- All unopened vials:

- o Store unopened Novolin N vials in the refrigerator at 36°F to 46°F (2°C to 8°C).
- o Unopened vials may be used until the expiration date printed on the label, if they have been stored in the refrigerator.
- o Unopened vials should be thrown away after 42 days, if they are stored at room temperature up to 77°F (25°C).

After vials have been opened:

- o Opened Novolin N vials can be stored at room temperature up to 77°F (25°C). Do not refrigerate.
- o Throw away all opened Novolin N vials after 42 days, even if they still have insulin left in them.

This Patient Instructions for Use has been approved by the Food and Drug Administration.

Manufactured by:

Novo Nordisk Inc.

800 Scudders Mill Road

Plainsboro, NJ 08536

1-800-727-6500

U.S. License Number 1261

Revised: 11/2022

INSTRUCTIONS FOR USE

Novolin® N FlexPen®

(insulin isophane human)

injectable suspension, for subcutaneous use

Introduction

Please read the following instructions carefully before using your Novolin N FlexPen.

Do not share your Novolin N FlexPen with other people, even if the needle has been changed. You may give other people a serious infection, or get a serious infection from them.

Novolin N FlexPen is a disposable, single-patient-use, dial-a-dose insulin pen. You can select doses from 1 to 60 units in increments of 1 unit. Novolin N FlexPen is designed to be used with NovoFine, NovoFine Plus or NovoTwist needles.

▲People who are blind or have vision problems should not use Novolin N FlexPen without help from a person trained to use Novolin N FlexPen.

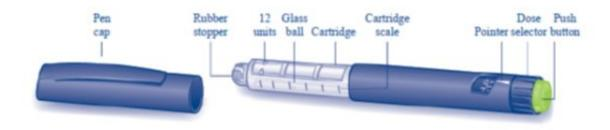
Getting ready


Make sure you have the following items:

- Novolin N FlexPen
- New NovoFine, NovoFine Plus or NovoTwist needle
- Alcohol swab

Gauze pad

Novolin N FlexPen

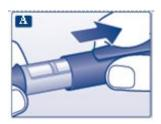




Preparing your Novolin N FlexPen

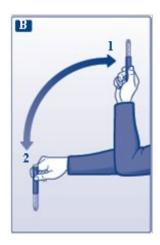
Wash your hands with soap and water. Before you start to prepare your injection, check the label to make sure that you are taking the right type of insulin. This is especially important if you take more than 1 type of insulin. Novolin N should look white and cloudy after mixing.

A. Let the insulin reach room temperature before you use it. This makes it easier to mix. Pull off the pen cap (see diagram A).



B. Gently move the pen up and down twenty times between position **1** and **2** as shown, so the glass ball moves from one end of the cartridge to the other (see diagram B).

Repeat moving the pen until the liquid appears white and cloudy. **Do not** use the pen if the liquid appears discolored or contains particles.



For every following injection move the pen up and down between positions **1** and **2** at least ten times until the liquid appears white and cloudy.

After mixing, complete all the following steps of the injection right away. If there is a delay, the insulin will need to be mixed again.

Before you inject, there must be at least 12 units of insulin left in the cartridge to make sure the remaining insulin is

evenly mixed. If there are less than 12 units left in your Novolin N FlexPen, use a new pen.

Wipe the rubber stopper with an alcohol swab.

Attaching the needle

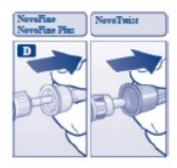
C. Remove the protective tab from a disposable needle.

Screw the needle tightly onto your Novolin N FlexPen. It is important that the needle is put on straight (see diagram C).

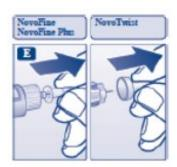
Never place a disposable needle on your Novolin N FlexPen until you are ready to take your injection.



D. Pull off the big outer needle cap (see diagram D).



E. Pull off the inner needle cap and dispose of it (see diagram E).



 igspace Always use a new needle for each injection to help ensure sterility and prevent blocked needles. Do not reuse or share

your needles with other people. You may give other people a serious infection, or get a serious infection from them.

Be careful not to bend or damage the needle before use.

To reduce the risk of unexpected needle sticks, never put the inner needle cap back on the needle.

Giving the airshot before each injection

Before each injection small amounts of air may collect in the cartridge during normal

use. To avoid injecting air and to make sure you take the right dose of insulin:

F. Turn the dose selector to select 2 units (see diagram F).



G. Hold your Novolin N FlexPen with the needle pointing up. Tap the cartridge gently with your finger a few times to make any air bubbles collect at the top of the cartridge (see diagram G).



H. Keep the needle pointing upwards, press the push-button all the way in (see diagram H). The dose selector returns to 0.

A drop of insulin should appear at the needle tip. If not, change the needle and repeat the procedure no more than 6 times.

If you do not see a drop of insulin after 6 times, do not use the Novolin N FlexPen and contact Novo Nordisk at 1-800-727-6500.

A small air bubble may remain at the needle tip, but it will not be injected.



Check and make sure that the dose selector is set at 0.

I. Turn the dose selector to the number of units you need to inject. The pointer should line up with your dose.

The dose can be corrected either up or down by turning the dose selector in either direction until the correct dose lines up with the pointer (see diagram I). When turning the dose selector, be careful not to press the push-button as insulin will come out.

You cannot select a dose larger than the number of units left in the cartridge.

You will hear a click for every single unit dialed. Do not set the dose by counting the number of clicks you hear.

Do not use the cartridge scale printed on the cartridge to measure your dose of insulin.



Giving the injection

Give the injection exactly as shown to you by your healthcare provider. Your healthcare provider should tell you if you need to pinch the skin before injecting. Wipe the skin with an alcohol swab and let the area dry.

Novolin N can be injected under the skin (subcutaneously) of your stomach area, buttocks, upper legs (thighs), or upper arms.

Change (rotate) your injection sites within the area you choose for each dose to reduce your risk of getting lipodystrophy (pits in skin or thickened skin) and localized cutaneous amyloidosis (skin with lumps) at the injection sites. **Do not** use the same injection site for each injection. **Do not** inject where the skin has pits, is thickened, or has lumps. Do not inject where the skin is tender, bruised, scaly or hard, or into scars or damaged skin.

J. Insert the needle into your skin.

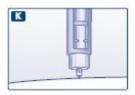
Inject the dose by pressing the push-button all the way in until the 0 lines up with the pointer (see diagram J). Be careful only to push the button when injecting.

Turning the dose selector will not inject insulin.



K. Keep the needle in the skin for at least 6 seconds, and keep the push-button pressed all the way in until the needle has been pulled out from the skin (see diagram K). This will make sure that the full dose has been given.

You may see a drop of insulin at the needle tip. This is normal and has no effect on the dose you just received. If blood appears after you take the needle out of your skin, press the injection site lightly with a gauze pad or an alcohol swab. **Do not rub the area.**



After the injection

Do not recap the needle. Recapping can lead to a needle stick injury. Remove the needle from the Novolin N FlexPen after each injection and dispose of it. This helps to prevent infection, leakage of insulin, and will help to make sure you inject the right dose of insulin.

If you do not have a sharps container, carefully slip the needle into the outer needle cap. Safely remove the needle and throw it away as soon as you can.

- The used Novolin N FlexPen may be thrown away in your household trash after you have removed the needle.
- Put your used needles in a FDA-cleared sharps disposal container right away after use. Do not throw away (dispose of) loose needles in your household trash.
- If you do not have a FDA-cleared sharps disposal container, you may use a household container that is:
- o made of a heavy-duty plastic
- o can be closed with a tight-fitting, puncture-resistant lid, without sharps being able to come out
- o upright and stable during use
- o leak-resistant
- o properly labeled to warn of hazardous waste inside the container
- When your sharps disposal container is almost full, you will need to follow your community guidelines for the right way to dispose of your sharps disposal container. There may be state or local laws about how you should throw away used needles and syringes. For more information about safe sharps disposal, and for

specific information about sharps disposal in the state that you live in, go to the FDA's website at: http://www.fda.gov/safesharpsdisposal.

Do not dispose of your used sharps disposal container in your household trash unless your community guidelines permit this. Do not recycle your used sharps disposal container.

- When there is not enough medicine left in your Novolin N FlexPen for your prescribed dose, the Novolin N FlexPen may be thrown away in your household trash after you have removed the needle. The Novolin N FlexPen prevents the cartridge from being completely emptied. It is designed to deliver 300 units.
- **L.** Put the pen cap on the Novolin N FlexPen and store the Novolin N FlexPen without the needle attached (see diagram L). Storing without the needle attached helps prevent leaking, blocking of the needle, and air from entering the Pen.



How should I store Novolin N FlexPen?

- **Do not** freeze Novolin N. **Do not** use Novolin N if it has been frozen.
- Keep Novolin N away from heat and light.

Until first use:

- o Store unused Novolin N FlexPen in the refrigerator at 36°F to 46°F (2°C to 8°C).
- o Unused Novolin N FlexPen may be used until the expiration date printed on the label, if kept in the refrigerator at 36°F to 46°F (2°C to 8°C).
- Unused Novolin N FlexPen stored at room temperature should be thrown away after 28 days.

In-use:

- o Store the Novolin N FlexPen you are currently using out of the refrigerator at room temperature up to 86°F (30°C) for up to 28 days.
- o The Novolin N FlexPen you are using should be thrown away after 28 days, even if it still has insulin left in it.
- o Store the Novolin N FlexPen without the needle attached.

Maintenance

For the safe and proper use of your Novolin N FlexPen be sure to handle it with care. Avoid dropping your Novolin N FlexPen as it may damage it. If you are concerned that your Novolin N FlexPen is damaged, use a new one. You can clean the outside of your Novolin N FlexPen by wiping it with a damp cloth. Do not soak or wash your Novolin N FlexPen as it may damage it. Do not refill your Novolin N FlexPen.

Remove the needle from Novolin N FlexPen after each injection. This helps to ensure sterility, prevent leakage of

insulin, and will help to make sure you inject the right dose of insulin for future injections.

Be careful when handling used needles to avoid needle sticks and transfer of infectious diseases.



Keep your Novolin N FlexPen and needles out of the reach of children.



Use Novolin N FlexPen as directed to treat your diabetes.

Do not share your Novolin N FlexPen or needles with other people. You may give other people a serious infection,

or get a serious infection from them.



Always use a new needle for each injection.

Novo Nordisk is not responsible for harm due to using this insulin pen with products not recommended by Novo

Nordisk.

As a precautionary measure, always carry a spare insulin delivery device in case your Novolin N FlexPen is lost or damaged.

Remember to keep the disposable Novolin N FlexPen with you. Do not leave it in a car or other location where it can

get too hot or too cold.

This Instructions for Use has been approved by the U.S. Food and Drug Administration.

Manufactured by:

Novo Nordisk Inc.

800 Scudders Mill Road

Plainsboro, NJ 08536

1-800-727-6500

U.S. License Number 1261

Revised: 11/2022

PRINCIPAL DISPLAY PANEL - 10 mL vial

NDC **0169-1834-11**

Novolin[®] N

NPH (insulin isophane

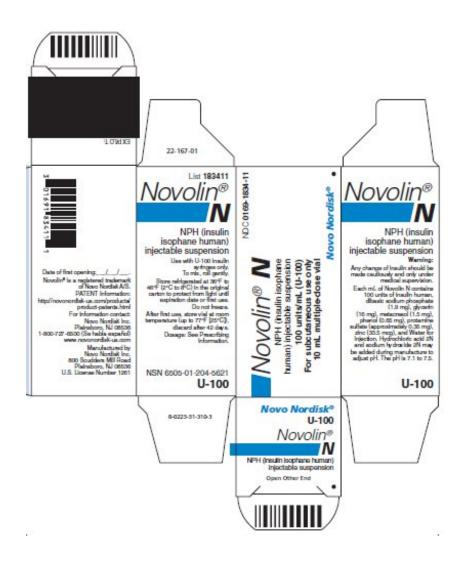
human) injectable suspension

100 units/mL (U-100)

For subcutaneous use only

10 mL multiple-dose vial

Novo Nordisk®

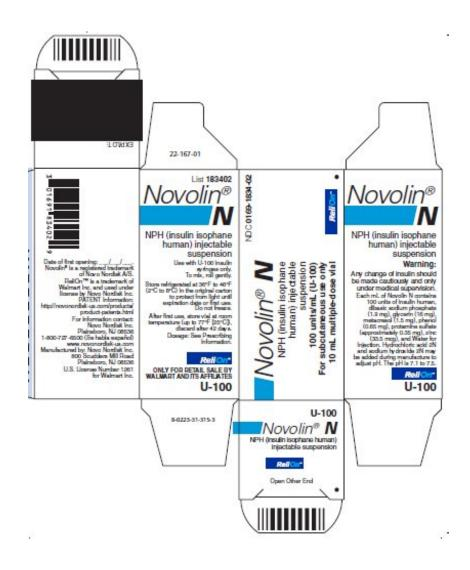


PRINCIPAL DISPLAY PANEL - 10 mL vial ReliOn NDC 0169-1834-02

Novolin® N

NPH (insulin isophane human) injectable suspension

100 units/mL (U-100)
For subcutaneous use only
10 mL multiple-dose vial
ReliOn®



PRINCIPAL DISPLAY PANEL - 3 mL FlexPen

NDC 0169-3004-15

List 300415

Novolin® N

FlexPen®

NPH

(insulin isophane human) injectable

Suspension

For Single Patient Use Only

100 units/mL (U-100)

5×3 mL Prefilled Pens

For subcutaneous use only

Recommended for use with NovoFine®,

NovoFine $^{\circledR}$ Plus or NovoTwist $^{\circledR}$ disposable needles.

Store unopened pens refrigerated at 36°F to 46°F

(2°C to 8°C) in the original carton to protect from light until expiration date or first use. Do not freeze. After first use, store at room temperature (up to 86°F (30°C) and discard after 28 days. Dispense in this sealed carton. Shake carefully before using.

See enclosed insert for proper technique.

Ν

novo nordisk®



PRINCIPAL DISPLAY PANEL - 3 mL FlexPen ReliOn

NDC 0169-3004-25

List 300425

Novolin[®] N

FlexPen®

NPH

(insulin isophane human) injectable suspension

For Single Patient Use Only

100 units/mL (U-100)

5×3 mL Prefilled Pens

For subcutaneous use only

Recommended for use with NovoFine®,

NovoFine® Plus or NovoTwist® disposable needles.

Store unopened pens refrigerated at 36°F to 46°F

(2°C to 8°C) in the original carton to protect from

light until expiration date or first use. Do not freeze.

After first use, store at room temperature

(up to 86°F (30°C) and discard after 28 days.

Dispense in this sealed carton.

Shake carefully before using.

See enclosed insert for proper technique.

Ν

ReliOn®



NOVOLIN N

human insulin injection, suspension

Product Information				
Product Type	HUMAN OTC DRUG	Item Code (Source)	NDC:0169-1834	
Route of Administration	SUBCUTANEOUS			

Active Ingredient/Active Moiety		
Ingredient Name	Basis of Strength	Strength
INSULIN HUMAN (UNII: 1Y17CTI5SR) (INSULIN HUMAN - UNII:1Y17CTI5SR)	INSULIN HUMAN	100 [iU] in 1 mL

Inactive Ingredients			
Ingredient Name	Strength		
SODIUM PHOSPHATE, DIBASIC, UNSPECIFIED FORM (UNII: GR686LBA74)			
GLYCERIN (UNII: PDC6A3C0OX)			
METACRESOL (UNII: GGO4Y809LO)			
PHENOL (UNII: 339NCG44TV)			
PROTAMINE SULFATE (UNII: 0DE9724IHC)			
ZINC (UNII: J41CSQ7QDS)			
WATER (UNII: 059QF0KO0R)			
HYDROCHLORIC ACID (UNII: QTT17582CB)			
SODIUM HYDROXIDE (UNII: 55X04QC32I)			

P	Packaging				
#	Item Code	Package Description	Marketing Start Date	Marketing End Date	
1	NDC:0169-1834- 11	1 in 1 CARTON	07/01/1991		
1		10 mL in 1 VIAL; Type 0: Not a Combination Product			
2	NDC:0169-1834- 02	1 in 1 CARTON	07/01/1991		
2		10 mL in 1 VIAL; Type 0: Not a Combination Product			

Marketing Information				
MarketingApplication Number or MonographMarketing StartMarketing EndCategoryCitationDateDate				
BLA	BLA019959	07/01/1991		

NOVOLIN N

human insulin injection, suspension

Product Information				
Product Type	HUMAN OTC DRUG	Item Code (Source)	NDC:0169-3004	
Route of Administration	SUBCUTANEOUS			

Active Ingredient/Active Moiety				
Ingredient Name	Basis of Strength	Strength		
INSULIN HUMAN (UNII: 1Y17CTI5SR) (INSULIN HUMAN - UNII:1Y17CTI5SR)	INSULIN HUMAN	100 [iU] in 1 mL		

Inactive Ingredients			
Ingredient Name	Strength		
SODIUM PHOSPHATE, DIBASIC, UNSPECIFIED FORM (UNII: GR686LBA74)			

GLYCERIN (UNII: PDC6A3C0OX)	
METACRESOL (UNII: GGO4Y809LO)	
PHENOL (UNII: 339NCG44TV)	
PROTAMINE SULFATE (UNII: 0DE9724IHC)	
ZINC (UNII: J41CSQ7QDS)	
WATER (UNII: 059QF0KO0R)	
HYDROCHLORIC ACID (UNII: QTT17582CB)	
SODIUM HYDROXIDE (UNII: 55X04QC32I)	

Packaging					
#	Item Code	Package Description	Marketing Start Date	Marketing End Date	
1	NDC:0169- 3004-15	5 in 1 CARTON	09/06/2019		
1	NDC:0169- 3004-01	3 mL in 1 SYRINGE, PLASTIC; Type 2: Prefilled Drug Delivery Device/System (syringe, patch, etc.)			
2	NDC:0169- 3004-25	5 in 1 CARTON	09/06/2019		
2	NDC:0169- 3004-12	3 mL in 1 SYRINGE, PLASTIC; Type 2: Prefilled Drug Delivery Device/System (syringe, patch, etc.)			

Marketing Information					
Marketing Category	Application Number or Monograph Citation	Marketing Start Date	Marketing End Date		
BLA	BLA019959	09/06/2019			

Labeler - Novo Nordisk (622920320)

Revised: 11/2022 Novo Nordisk