#### ANAGRELIDE- anagrelide capsule Torrent Pharmaceuticals Limited

-----

#### HIGHLIGHTS OF PRESCRIBING INFORMATION These highlights do not include all the information needed to use ANAGRELIDE CAPSULES safely and effectively. See full prescribing information for ANAGRELIDE CAPSULES

#### ANAGRELIDE capsules, for oral use

#### Initial U.S. Approval:1997

INDICATIONS AND USAGE
Anagrelide is a platelet reducing agent indicated for the treatment of thrombocythemia, secondary to
myeloproliferative neoplasms, to reduce the elevated platelet count and the risk of thrombosis and to
ameliorate associated symptoms including thrombo-hemorrhagic events. (1)
DOSAGE AND ADMINISTRATION
• The starting dose for adults is 0.5 mg four times a day or 1 mg twice a day. (2.1)
• The starting dose for pediatric patients is 0.5 mg per day. (2.1)
• Maintain the starting dose for at least one week and then titrate to maintain target platelet counts.
(2.2)
• Do not exceed a dose increment of 0.5 mg/day in any one week. Do not exceed 10 mg/day or 2.5 mg
in a single dose. (2.2)
<ul> <li>Moderate hepatic impairment: Start with 0.5 mg per day. (2.3)</li> </ul>
DOSAGE FORMS AND STRENGTHS
Capsules: 0.5 mg, 1 mg (3)
None (4)
Cardiovascular Toxicity: QT prolongation and ventricular tachycardia have been reported with
anagrelide. Obtain a pre-treatment cardiovascular examination including an ECG in all patients. Monitor
patients for cardiovascular effects. (5.1)
• Pulmonary Hypertension: Assess underlying cardiopulmonary disease prior to initiating therapy. (5.2)
<ul> <li>Bleeding Risk: Monitor patients for bleeding, including those receiving concomitant therapy with other</li> </ul>
drugs known to cause bleeding. (5.3)
ADVERSE REACTIONS
The most common adverse reactions (incidence $\geq$ 5%) are headache, palpitations, diarrhea, asthenia,
edema, nausea, abdominal pain, dizziness, pain, dyspnea, cough, flatulence, vomiting, fever, peripheral
edema, rash, chest pain, anorexia, tachycardia, malaise, paresthesia, back pain, pruritus, dyspepsia. (6.1)
To report SUSPECTED ADVERSE REACTIONS, contact Torrent Pharma Inc. at 1-800-912-9561
or FDA at 1-800-FDA-1088 or www.fda.gov/medwatch.
DRUG INTERACTIONS
Other PDE 3 inhibitors: Exacerbation of inotropic effects (7.2)
• Aspirin and Drugs that Increase Bleeding Risk: Increased risk of bleeding with concomitant use. (7.3)
Lactation: Advise not to breastfeed. (8.2).
See 17 for PATIENT COUNSELING INFORMATION.
Revised: 10/2022

#### FULL PRESCRIBING INFORMATION: CONTENTS\* 1 INDICATIONS AND USAGE

#### **2 DOSAGE AND ADMINISTRATION**

- 2.1 Recommended Starting Dosage
- 2.2 Dose Titration Based Upon Platelet Response
- 2.3 Dose Modifications for Hepatic Impairment
- 2.4 Clinical Monitoring

#### **3 DOSAGE FORMS AND STRENGTHS**

**4 CONTRAINDICATIONS** 

#### **5 WARNINGS AND PRECAUTIONS**

- 5.1 Cardiovascular Toxicity
- 5.2 Pulmonary Hypertension
- 5.3 Bleeding Risk
- 5.4 Pulmonary Toxicity

## **6 ADVERSE REACTIONS**

- 6.1 Clinical Trials Experience
- 6.2 Postmarketing Experience

## **7 DRUG INTERACTIONS**

- 7.1 Drugs that Prolong QT
- 7.2 PDE3 Inhibitors
- 7.3 Aspirin and Drugs that Increase Bleeding Risk
- 7.4 CYP450 Interactions

## **8 USE IN SPECIFIC POPULATIONS**

- 8.1 Pregnancy
- 8.2 Lactation
- 8.3 Females and Males of Reproductive Potential
- 8.4 Pediatric Use
- 8.5 Geriatric Use
- 8.6 Hepatic Impairment
- **10 OVERDOSAGE**

## **11 DESCRIPTION**

## **12 CLINICAL PHARMACOLOGY**

- 12.1 Mechanism of Action
- 12.2 Pharmacodynamics
- 12.3 Pharmacokinetics

## **13 NONCLINICAL TOXICOLOGY**

- 13.1 Carcinogenesis, Mutagenesis, Impairment of Fertility
- 13.2 Animal Toxicology and/or Pharmacology

#### 14 CLINICAL STUDIES

## **16 HOW SUPPLIED/STORAGE AND HANDLING**

#### **17 PATIENT COUNSELING INFORMATION**

\* Sections or subsections omitted from the full prescribing information are not listed.

## FULL PRESCRIBING INFORMATION

## **1 INDICATIONS AND USAGE**

Anagrelide capsules are indicated for the treatment of patients with thrombocythemia, secondary to myeloproliferative neoplasms, to reduce the elevated platelet count and the risk of thrombosis and to ameliorate associated symptoms including thrombohemorrhagic events .

## **2 DOSAGE AND ADMINISTRATION**

## 2.1 Recommended Starting Dosage

Adults: The recommended starting dosage of anagrelide capsules is 0.5 mg four times daily or 1 mg twice daily.

Pediatric Patients: The recommended starting dosage of anagrelide capsules is 0.5 mg daily.

## 2.2 Dose Titration Based Upon Platelet Response

Continue the starting dose for at least one week and then titrate to reduce and maintain the platelet count below  $600,000/\mu$ L, and ideally between  $150,000/\mu$ L and  $400,000/\mu$ L.

The dose increment should not exceed 0.5 mg/day in any one week. Dosage should not exceed 10 mg/day or 2.5 mg in a single dose. Most patients will experience an adequate response at a dose of 1.5 to 3.0 mg/day. Monitor platelet counts weekly during titration then monthly or as necessary.

#### 2.3 Dose Modifications for Hepatic Impairment

In patients with moderate hepatic impairment (Child Pugh score 7 to 9) start anagrelide capsules therapy at a dose of 0.5 mg/day and monitor frequently for cardiovascular events [see Warnings and Precautions (5.1), Use in Specific Populations (8.6) and Clinical Pharmacology (12.3)]. Patients with moderate hepatic impairment who have tolerated anagrelide capsules therapy for one week may have their dose increased. The dose increase increment should not exceed 0.5 mg/day in any one week. Avoid use of anagrelide capsules in patients with severe hepatic impairment.

## 2.4 Clinical Monitoring

Anagrelide capsules therapy requires clinical monitoring, including complete blood counts, assessment of hepatic and renal function, and electrolytes.

To prevent the occurrence of thrombocytopenia, monitor platelet counts every two days during the first week of treatment and at least weekly thereafter until the maintenance dosage is reached. Typically, platelet counts begin to respond within 7 to 14 days at the proper dosage. In the clinical trials, the time to complete response, defined as platelet count  $\leq 600,000/\mu$ L, ranged from 4 to 12 weeks. In the event of dosage interruption or treatment withdrawal, the rebound in platelet count is variable, but platelet counts typically will start to rise within 4 days and return to baseline levels in one to two weeks, possibly rebounding above baseline values. Monitor platelet counts frequently.

## **3 DOSAGE FORMS AND STRENGTHS**

Anagrelide capsules, USP 0.5 mg are Size '4', hard gelatin capsule having grey opaque cap and white opaque body, imprinted '1453' on cap and '0.5 mg' on body with black ink containing white to off-white powder.

Anagrelide capsules, USP 1 mg are Size '3', hard gelatin capsule having white opaque cap and white opaque body, imprinted '1462' on cap and '1 mg' on body with black ink containing white to off-white powder.

## 4 CONTRAINDICATIONS

None.

## **5 WARNINGS AND PRECAUTIONS**

## 5.1 Cardiovascular Toxicity

Torsades de pointes and ventricular tachycardia have been reported with anagrelide. Obtain a pre-treatment cardiovascular examination including an ECG in all patients. During treatment with anagrelide monitor patients for cardiovascular effects and evaluate as necessary.

Anagrelide increases the QTc interval of the electrocardiogram and increases the heart rate in healthy volunteers [ *see Clinical Pharmacology (12.2)*].

Do not use anagrelide in patients with known risk factors for QT interval prolongation, such as congenital long QT syndrome, a known history of acquired QTc prolongation, medicinal products that can prolong QTc interval and hypokalemia [see Drug Interactions (7.1)].

Hepatic impairment increases anagrelide exposure and could increase the risk of QTc prolongation. Monitor patients with hepatic impairment for QTc prolongation and other

cardiovascular adverse reactions. The potential risks and benefits of anagrelide therapy in a patient with mild and moderate hepatic impairment should be assessed before treatment is commenced. Reduce anagrelide dose in patients with moderate hepatic impairment. Avoid use of anagrelide in patients with severe hepatic impairment.

In patients with heart failure, bradyarrhythmias, or electrolyte abnormalities, consider periodic monitoring with electrocardiograms [see Clinical Pharmacology (12.2)].

Anagrelide is a phosphodiesterase 3 (PDE3) inhibitor and may cause vasodilation, tachycardia, palpitations, and congestive heart failure. Other drugs that inhibit PDE3 have caused decreased survival when compared with placebo in patients with Class III-IV congestive heart failure [see Drug Interactions (7.2)].

In patients with cardiac disease, use anagrelide only when the benefits outweigh the risks.

#### 5.2 Pulmonary Hypertension

Cases of pulmonary hypertension have been reported in patients treated with anagrelide. Evaluate patients for signs and symptoms of underlying cardiopulmonary disease prior to initiating and during anagrelide therapy [see Adverse Reactions (6.1)].

## 5.3 Bleeding Risk

Use of concomitant anagrelide and aspirin increased major hemorrhagic events in a postmarketing study. Assess the potential risks and benefits for concomitant use of anagrelide with aspirin, since bleeding risks may be increased. Monitor patients for bleeding, including those receiving concomitant therapy with other drugs known to cause bleeding (e.g., anticoagulants, PDE3 inhibitors, NSAIDs, antiplatelet agents, selective serotonin reuptake inhibitors) [see Drug Interactions (7.3), Clinical Pharmacology (12.3)].

## 5.4 Pulmonary Toxicity

Interstitial lung diseases (including allergic alveolitis, eosinophilic pneumonia and interstitial pneumonitis) have been reported to be associated with the use of anagrelide in post-marketing reports. Most cases presented with progressive dyspnea with lung infiltrations. The time of onset ranged from 1 week to several years after initiating anagrelide. If suspected, discontinue anagrelide and evaluate. Symptoms may improve after discontinuation [see Adverse Reactions ( 6)].

## **6 ADVERSE REACTIONS**

The following clinically significant adverse reactions are discussed in greater detail in other sections of the labeling:

- Cardiovascular Toxicity [ see Warnings and Precautions (5.1) ]
- Pulmonary Hypertension [see Warnings and Precautions (5.2)]
- Bleeding Risk [see Warnings and Precautions (5.3)]
- Pulmonary Toxicity [see Warnings and Precautions (5.4)]

## 6.1 Clinical Trials Experience

Because clinical trials are conducted under widely varying conditions, adverse reaction rates observed in the clinical trials of a drug cannot be directly compared to rates in the clinical trials of another drug and may not reflect the rates observed in practice.

#### Clinical Studies in Adult Patients

In three single-arm clinical studies, 942 patients *[see Clinical Trials (14)]* diagnosed with myeloproliferative neoplasms of varying etiology (ET: 551; PV: 117; OMPN: 274) were exposed to anagrelide with a mean duration of approximately 65 weeks. Serious adverse reactions reported in these patients included the following: congestive heart failure, myocardial infarction, cardiomyopathy, cardiomegaly, complete heart block, atrial

fibrillation, cerebrovascular accident, pericardial effusion [see Warnings and Precautions (5.1)], pleural effusion, pulmonary infiltrates, pulmonary fibrosis, pulmonary hypertension, and pancreatitis. Of the 942 patients treated with anagrelide, 161 (17%) were discontinued from the study because of adverse reactions or abnormal laboratory test results. The most common adverse reactions resulting in treatment discontinuation were headache, diarrhea, edema, palpitations, and abdominal pain.

The most frequently reported adverse reactions to anagrelide (in 5% or greater of 942 patients with myeloproliferative neoplasms) in clinical trials were listed in Table 1.

#### Adverse Reactions Anagrelide (N=942) (%) Cardiac disorders 26% Palpitations Tachycardia 8% 8% Chest pain General disorders and administration site conditions Asthenia 23% Edema 21% 15% Pain Fever 9% 9% Peripheral edema Malaise 6% Gastrointestinal disorders Diarrhea 26% Nausea 17% 16% Abdominal pain 10% Vomitina 10% Flatulence 8% Anorexia Dyspepsia 5% Respiratory, thoracic and mediastinal disorders 12% Dyspnea Cough 6% Skin and subcutaneous tissue disorders 8% Rash Pruritus 6% Musculoskeletal and connective tissue disorders Back pain 6% Nervous system disorders Headache 44% Dizziness 15% Paresthesia 6%

#### Table1: Adverse Reactions Reported in Clinical Studies in at least 5% of Patients

#### Adverse Reactions (frequency 1% to <5%) included:

General disorders and administration site conditions: Flu symptoms, chills.

<u>Cardiac disorders:</u> Arrhythmia, angina pectoris, heart failure, syncope.

<u>Vascular disorders</u>: Hemorrhage, hypertension, postural hypotension, vasodilatation.

<u>Gastrointestinal disorders</u>: Constipation, gastrointestinal hemorrhage, gastritis.

Blood and lymphatic system disorders: Anemia, thrombocytopenia, ecchymosis.

Hepatobiliary disorders: Elevated liver enzymes.

<u>Musculoskeletal and connective tissue disorders:</u> Arthralgia, myalgia.

<u>Psychiatric disorders:</u> Depression, confusion, nervousness.

<u>Nervous system disorders:</u> Somnolence, insomnia, amnesia, migraine headache.

Respiratory, thoracic and mediastinal disorders: Epistaxis, pneumonia.

Skin and subcutaneous tissue disorders: Alopecia.

Eye disorders: Abnormal vision, diplopia.

Ear and labyrinth disorders: Tinnitus.

<u>Renal and urinary disorders:</u> Hematuria, renal failure.

## Other less frequent adverse reactions (<1%) were:

<u>Cardiac disorders</u>: Ventricular tachycardia, supraventricular tachycardia.

Nervous system disorders: Hypoesthesia.

Clinical Study in Pediatric Patients

The frequency of adverse reactions observed in pediatric patients was similar to adult patients. The most common adverse reactions observed in pediatric patients were fever, epistaxis, headache, and fatigue during the 3-month anagrelide treatment in the study. Episodes of increased pulse and decreased systolic or diastolic blood pressure beyond the normal ranges in the absence of clinical symptoms were observed. Other adverse reactions reported in these pediatric patients receiving anagrelide treatment were; palpitations, headache, nausea, vomiting, abdominal pain, back pain, anorexia, fatigue, and muscle cramps.

# 6.2 Postmarketing Experience

The following adverse reactions have been identified during post-marketing use of anagrelide. Because these reactions are reported voluntarily from a population of uncertain size, it is not always possible to reliably estimate their frequency or establish a causal relationship to drug exposure.

Cardiac disorders: Prinzmetal angina, Torsades de pointes.

<u>Respiratory, thoracic and mediastinal disorders:</u> Interstitial lung diseases (including allergic alveolitis, eosinophilic pneumonia, and interstitial pneumonitis) [see Warnings and Precautions (5.4)].

Renal and urinary disorders: Tubulointerstitial nephritis.

<u>Hepatobiliary disorders</u>: Clinically significant hepatotoxicity (including symptomatic ALT and AST elevations and elevations greater than three times the ULN).

Nervous system disorders: Cerebral infarction

Other adverse reactions in pediatric patients reported in spontaneous reports and literature reviews include:

Blood and lymphatic system disorders: Anemia.

Skin and subcutaneous tissue disorders: Cutaneous photosensitivity.

Investigations: Elevated leukocyte count.

# 7 DRUG INTERACTIONS

# 7.1 Drugs that Prolong QT

Avoid use of anagrelide in patients taking medications that may prolong QT interval (including, but not limited to, chloroquine, clarithromycin, haloperidol, methadone,

moxifloxacin, amiodarone, disopyramide, procainamide, and pimozide) [see Warnings and Precautions (5.1) and Clinical Pharmacology (12.2)].

#### 7.2 PDE3 Inhibitors

Anagrelide is a phosphodiesterase 3 (PDE3) inhibitor. Avoid use of drug products with similar properties such as inotropes and other PDE3 inhibitors (e.g., cilostazol, milrinone) [see Warnings and Precautions (5.1) and Clinical Pharmacology (12.2)].

#### 7.3 Aspirin and Drugs that Increase Bleeding Risk

Co-administration of single-dose or repeat-dose anagrelide and aspirin showed greater ex vivo anti-platelet aggregation effects than administration of aspirin alone [see Clinical Pharmacology (12.3)]. Results from an observational study in patients with essential thrombocythemia suggest the rate of major hemorrhagic events (MHEs) in patients treated with anagrelide is higher than in those subjects treated with another cytoreductive treatment. The majority of the major hemorrhagic events occurred in patients who were also receiving concomitant anti-aggregatory treatment (primarily, aspirin). Therefore, the potential risks of the concomitant use of anagrelide with aspirin should be assessed, particularly in patients with a high-risk profile for hemorrhage, before treatment is initiated [see Warnings and Precautions (5.3)].

Monitor patients for bleeding, particularly those receiving concomitant therapy with other drugs known to cause bleeding (e.g., anticoagulants, PDE3 inhibitors, NSAIDs, antiplatelet agents, selective serotonin reuptake inhibitors).

## 7.4 CYP450 Interactions

CYP1A2 inhibitors: Anagrelide and its active metabolite are primarily metabolized by CYP1A2. Drugs that inhibit CYP1A2 (e.g., fluvoxamine, ciprofloxacin) could increase the exposure of anagrelide. Monitor patients for cardiovascular events and titrate doses accordingly when CYP1A2 inhibitors are co-administered.

*CYP1A2 inducers:* CYP1A2 inducers could decrease the exposure of anagrelide. Patients taking concomitant CYP1A2 inducers (e.g., omeprazole) may need to have their dose titrated to compensate for the decrease in anagrelide exposure.

*CYP1A2 substrates:* Anagrelide demonstrates limited inhibitory activity towards CYP1A2 *in vitro* and may alter the exposure of concomitant CYP1A2 substrates (e.g., theophylline, fluvoxamine, ondansetron).

## **8 USE IN SPECIFIC POPULATIONS**

## 8.1 Pregnancy

#### <u>Risk Summary</u>

Available data from case reports with anagrelide use in pregnant women have not identified a drug-associated risk of major birth defects, miscarriage, or adverse maternal or fetal outcomes. In animal embryo-fetal studies, delayed fetal development (delayed skeletal ossification and reduced body weight) was observed in rats administered anagrelide hydrochloride during organogenesis at doses approximately 97 times the maximum clinical dose (10 mg/day) based on body surface area (*see Data*). There are adverse effects on maternal and fetal outcomes associated with thrombocythemia in pregnancy (*see Clinical Considerations*).

The estimated background risk of major birth defects and miscarriage for the indicated population is unknown. All pregnancies have a background risk of birth defect, loss, or other adverse outcomes. In the U.S. general population, the estimated background risk of major birth defect and miscarriage in clinically recognized pregnancies is 2% to 4% and 15% to 20%, respectively.

#### Clinical Considerations

#### Disease-associated maternal and/or embryo/fetal risk

Thrombotic events, such as stroke, deep vein thrombosis, or myocardial infarction, can be complications of thrombocythemia. Thrombocythemia in pregnancy is associated with an increased risk for miscarriage, stillbirth, and other maternal outcomes, such as preeclampsia.

#### <u>Data</u>

#### Animal Data

Anagrelide hydrochloride was administered orally to pregnant rats and rabbits during the period of organogenesis at doses up to 900 mg/kg/day in rats and up to 20 mg/kg/day in rabbits (875 and 39 times, respectively, the maximum clinical dose of 10 mg/day based on body surface area). In rats, developmental delays were observed including reductions in fetal weight at 300 and 900 mg/kg/day and delays in skeletal ossification at doses of 100 mg/kg/day and higher. The dose of 100 mg/kg/day (600 mg/m<sup>2</sup>/day) in rats is approximately 97 times the maximum clinical dose based on body surface area. No adverse embryo-fetal effects were detected in rabbits at the highest dose of 20 mg/kg/day (39 times the maximal clinical dose based on body surface area).

In a pre- and post-natal study conducted in female rats, anagrelide hydrochloride administered at oral doses of 60 mg/kg/day (58 times the maximum clinical dose based on body surface area) or higher during organogenesis through lactation produced delay or blockage of parturition, deaths of non-delivering pregnant dams and their fully developed fetuses, and increased mortality in the pups born.

In a placental transfer study, a single oral dose of [<sup>14</sup>C]-anagrelide hydrochloride (3 mg/kg) was administered to pregnant rats on gestation Day 17. Drug-related radioactivity was detected in maternal and fetal tissue.

#### 8.2 Lactation

#### <u>Risk Summary</u>

There is no information regarding the presence of anagrelide in human milk, the effect on the breastfed child, or the effects on milk production. Anagrelide or its metabolites have been detected in the milk of lactating rats (*see Data*). Because of the potential for serious adverse reactions, including thrombocytopenia, in breastfed child, advise patients that breastfeeding is not recommended during treatment with anagrelide, and for one week following the last dose.

#### <u>Data</u>

In a rat milk secretion study, a single oral dose of [<sup>14</sup>C]-anagrelide hydrochloride (3 mg/kg) was administered to lactating female rats on postnatal Day 10. Drug-related radioactivity was detected in the maternal milk and blood.

#### 8.3 Females and Males of Reproductive Potential

#### **Infertility**

#### <u>Females</u>

Based on findings from animal studies, anagrelide may impair female fertility [ *see Nonclinical Toxicology (* 13.1) ].

#### 8.4 Pediatric Use

The safety and effectiveness of anagrelide have been established in pediatric patients 7 years of age and older. There are no data for pediatric patients less than 7 years of age. Use of anagrelide in these pediatric patients is supported by evidence from adequate and well controlled studies of anagrelide in adults with additional pharmacokinetic, pharmacodynamic, and safety data in 18 pediatric patients aged 7 through 16 years with thrombocythemia secondary to ET [see Dosage and Adminstration ( 2.1), Clinical Pharmacology (12.3), Clinical Studies ( 14)].

There were no apparent trends or differences in the types of adverse events observed between the pediatric patients compared with those of the adult patients [see Adverse Reactions ( 6.1)].

#### 8.5 Geriatric Use

Of the 942 subjects in clinical studies of anagrelide, 42.1% were 65 years and over, while 14.9% were 75 years and over. No overall differences in safety or effectiveness were observed between these subjects and younger subjects, and other reported clinical experience has not identified differences in response between the elderly and younger patients, but greater sensitivity of some older individuals cannot be ruled out.

#### 8.6 Hepatic Impairment

Hepatic metabolism is the major route of anagrelide clearance. Exposure to anagrelide is increased 8- fold in patients with moderate hepatic impairment [see Clinical Pharmacology (12.3)] and dose reduction is required [see Dosage and Administration (2.3)]. Use of anagrelide in patients with severe hepatic impairment has not been studied. Avoid use of anagrelide in patients with severe hepatic impairment. The potential risks and benefits of anagrelide therapy in a patient with mild and moderate hepatic impairment should be assessed before treatment is commenced. Assess hepatic function before and during anagrelide treatment [see Warnings and Precautions (5.1)].

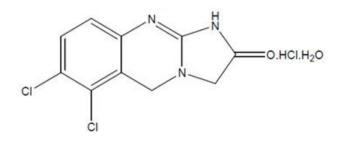
## **10 OVERDOSAGE**

At higher than recommended doses, anagredlide has been shown to cause hypotension. There have been postmarketing case reports of intentional overdose with anagrelide. Reported symptoms include sinus tachycardia and vomiting. Symptoms resolved with supportive management. Platelet reduction from anagrelide therapy is dose-related; therefore, thrombocytopenia, which can potentially cause bleeding, is expected from overdosage.

In case of overdosage, stop anagrelide dosing and monitor platelet counts for thrombocytopenia and observe for possible complications such as bleeding. Consider resumption of anagrelide dosing once the platelet count returns to the normal range.

## **11 DESCRIPTION**

Anagrelide hydrochloride, USP is a platelet-reducing agent. Its chemical name is 6,7dichloro-1,5 dihydroimidazo[2,1-b] quinazolin-2(3H)-one monohydrochloride monohydrate and it has the following structural formula:



C 10H 7Cl 2N 3O·HCl·H 2O M.W. 310.56

Anagrelide hydrochloride, USP is a white to off white powder that is practically insoluble in water and slightly soluble in dimethyl sulfoxide and very slightly soluble in dimethylformamide.

Each Anagrelide Capsule USP, for oral administration, contains either 0.5 mg or 1 mg of anagrelide as anagrelide hydrochloride, USP and has the following inactive ingredients: black iron oxide, gelatin, croscarmellose sodium, lactose monohydrate, magnesium stearate, microcrystalline cellulose, hydroxypropyl cellulose, propylene glycol, shellac and

# **12 CLINICAL PHARMACOLOGY**

## 12.1 Mechanism of Action

The precise mechanism by which anagrelide reduces blood platelet count is unknown. In cell culture studies, anagrelide suppressed expression of transcription factors including GATA-1 and FOG-1 required for megakaryocytopoiesis, ultimately leading to reduced platelet production.

## 12.2 Pharmacodynamics

In blood withdrawn from normal volunteers treated with anagrelide, a disruption was found in the postmitotic phase of megakaryocyte development and a reduction in megakaryocyte size and ploidy. At therapeutic doses, anagrelide does not produce significant changes in white cell counts or coagulation parameters, and may have a small, but clinically insignificant effect on red cell parameters. The active metabolite, 3-hydroxy anagrelide, has similar potency and efficacy to that of anagrelide in the platelet lowering effect; however, exposure (measured by plasma AUC) to 3-hydroxy anagrelide is approximately 2-fold higher compared to anagrelide. Anagrelide and 3-hydroxy anagrelide is approximately forty times more potent than anagrelide (IC  $_{50S} = 0.9$  and 36 nM, respectively). PDE3 inhibition does not alter platelet production. PDE3 inhibitors, as a class can inhibit platelet aggregation. However, significant inhibition of platelet aggregation is observed only at doses of anagrelide higher than those typically required to reduce platelet count. PDE3 inhibitors have cardiovascular (CV) effects including vasodilation, positive inotropy and chronotropy.

## Cardiac Electrophysiology

The effect of anagrelide dose (0.5 mg and 2.5 mg single doses) on the heart rate and QTc interval prolongation potential was evaluated in a double-blind, randomized, placeboand active-controlled, cross-over study in 60 healthy adult men and women.

A dose-related increase in heart rate was observed, with the maximum increase occurring around the time of maximal drug concentration (0.5 to 4 hours). The maximum change in mean heart rate occurred at 2 hours after administration and was +7.8 beats per minute (bpm) for 0.5 mg and +29.1 bpm for 2.5 mg.

Dose-related increase in mean QTc was observed. The maximum mean (95% upper confidence bound) change in QTcI (individual subject correction) from placebo after baseline-correction was 7.0 (9.8) ms and 13.0 (15.7) ms following anagrelide doses of 0.5 mg and 2.5 mg, respectively.

## 12.3 Pharmacokinetics

Dose proportionality has been found in the dose range 0.5 mg to 2.5 mg.

## <u>Absorption</u>

Following oral administration of anagrelide, at least 70% is absorbed from the gastrointestinal tract. In fasted subjects, anagrelide peak plasma concentrations occur within about 1 hour after administration.

Pharmacokinetic data obtained from healthy volunteers comparing the pharmacokinetics of anagrelide in the fed and fasted states showed that administration of a 1 mg dose of anagrelide with food decreased the Cmax by 14%, but increased the AUC by 20%. Food decreased the Cmax of the active metabolite 3- hydroxy anagrelide by 29%, although it had no effect on the AUC.

## **Elimination**

Anagrelide and 3-hydroxy anagrelide are eliminated with plasma half-lives of

approximately 1.5 and 2.5 hours, respectively. Anagrelide and 3-hydroxy anagrelide do not accumulate in plasma when the clinical dose regimens are administered.

*Metabolism*: Anagrelide is primarily metabolized by CYP1A2 to the active metabolite, 3hydroxy anagrelide, which is subsequently metabolized by CYP1A2 to the inactive metabolite, RL603. Less than 1% of the administered dose is recovered in the urine as anagrelide, and approximately 3% and 16 to 20% of the administered dose is recovered as 3-hydroxy anagrelide and RL603, respectively.

#### Drug Interactions

*Aspirin:* In two pharmacodynamic interaction studies in healthy subjects, coadministration of single-dose anagrelide 1 mg and aspirin 900 mg or repeat-dose anagrelide 1 mg once daily and aspirin 75 mg once daily showed greater *ex vivo* antiplatelet aggregation effects than administration of aspirin alone. Co-administered anagrelide 1 mg and aspirin 900 mg single-doses had no effect on bleeding time, prothrombin time (PT) or activated partial thromboplastin time (aPTT).

*Digoxin or warfarin: In vivo* interaction studies in humans have demonstrated that anagrelide does not affect the pharmacokinetic properties of digoxin or warfarin, nor does digoxin or warfarin affect the pharmacokinetic properties of anagrelide.

#### Specific Populations

*Pediatric:* Dose-normalized C  $_{max}$  and AUC of anagrelide were higher in children and adolescents (age range 7 through 16 years) with essential thrombocythemia, by 17% and 56%, respectively, than in adult patients (19 through 57 years).

*Geriatric*: C <sub>max</sub> and AUC of anagrelide were 36% and 61% higher, respectively, in elderly patients (age range 65 through 75 years), than in younger adults (age range 22 through 50 years), but C <sub>max</sub> and AUC of the active metabolite, 3-hydroxy anagrelide, were 42% and 37% lower, respectively, in the elderly patients.

*Renal Impairment:* Pharmacokinetic study at a single dose of 1 mg anagrelide in subjects with severe renal impairment (creatinine clearance <30 mL/min) showed no significant effects on the pharmacokinetics of anagrelide.

*Hepatic Impairment:* A pharmacokinetic study at a single dose of 1 mg anagrelide in subjects with moderate hepatic impairment (Child-Pugh score 7 to 9 showed a 2-fold increase in mean anagrelide C <sub>max</sub> and an 8-fold increase in total exposure (AUC) to anagrelide compared with healthy subjects. Additionally, subjects with moderate hepatic impairment showed 24% lower mean 3-hydroxy anagrelide C <sub>max</sub> and 77% higher mean 3-hydroxy anagrelide AUC compared to healthy subjects.

## **13 NONCLINICAL TOXICOLOGY**

#### 13.1 Carcinogenesis, Mutagenesis, Impairment of Fertility

In a two year rat carcinogenicity study a higher incidence of uterine adenocarcinoma, relative to controls, was observed in females receiving 30 mg/kg/day (at least 174 times human AUC exposure after a 1 mg twice daily dose). Adrenal pheochromocytomas were increased relative to controls in males receiving 3 mg/kg/day and above, and in females receiving 10 mg/kg/day and above (at least 10 and 18 times respectively human AUC exposure after a 1 mg twice daily dose).

Anagrelide hydrochloride was not mutagenic in the bacterial mutagenesis (Ames) assay or the mouse lymphoma cell (L5178Y, TK+/-) forward mutation assay, and was not clastogenic in the *in vitro* chromosome aberration assay using human lymphocytes or the *in vivo* mouse micronucleus test.

Anagrelide hydrochloride at oral doses up to 240 mg/kg/day (233 times the recommended human dose of 10 mg/day based on body surface area) had no effect on fertility and reproductive function of male rats. However, in fertility studies in female rats, oral doses of 30 mg/kg/day (29 times the recommended maximum human dose

based on body surface area) or higher resulted in increased pre- and post-implantation loss and a decrease in the number of live embryos.

#### 13.2 Animal Toxicology and/or Pharmacology

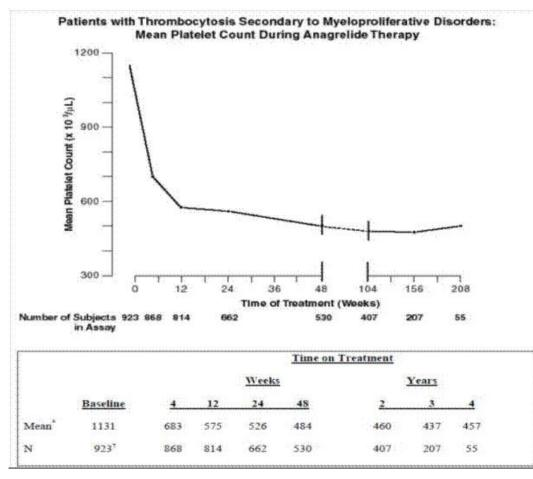
In the 2-year rat study, a significant increase in non-neoplastic lesions was observed in anagrelide treated males and females in the adrenal (medullary hyperplasia), heart (myocardial hypertrophy and chamber distension), kidney (hydronephrosis, tubular dilation and urothelial hyperplasia), and bone (femur enostosis). Vascular effects were observed in tissues of the pancreas (arteritis/periarteritis, intimal proliferation, and medial hypertrophy), kidney (arteritis/periarteritis, intimal proliferation, and medial hypertrophy), sciatic nerve (vascular mineralization), and testes (tubular atrophy and vascular infarct) in anagrelide-treated males.

#### **14 CLINICAL STUDIES**

Clinical Studies in Adult Patients:

A total of 942 patients with myeloproliferative neoplasms including 551 patients with Essential Thrombocythemia (ET), 117 patients with Polycythemia Vera (PV), 178 patients with Chronic Myelogenous Leukemia (CML), and 96 patients with other myeloproliferative neoplasms (OMPN), were treated with anagrelide in three clinical trials. Patients with OMPN included 87 patients who had Myeloid Metaplasia with Myelofibrosis (MMM), and 9 patients who had unclassified myeloproliferative neoplasms.

Patients were enrolled in clinical trials if their platelet count was  $\geq$ 900,000/µL on two occasions or  $\geq$ 650,000/µL on two occasions with documentation of symptoms associated with thrombocythemia. The mean duration of anagrelide therapy for ET, PV, CML, and OMPN patients was 65, 67, 40, and 44 weeks, respectively; 23% of patients received treatment for 2 years. Patients were treated with anagrelide starting at doses of 0.5 to 2.0 mg every 6 hours. The dose was increased if the platelet count was still high, but to no more than 12 mg each day. Efficacy was defined as reduction of platelet count to or near physiologic levels (150,000 to 400,000/µL). The criteria for defining subjects as "responders" were reduction in platelets for at least 4 weeks to  $\leq$ 600,000/µL, or by at least 50% from baseline value. Subjects treated for less than 4 weeks were not considered evaluable. The results are depicted graphically below:



#### \*x 10 <sup>3</sup>/μL

†Nine hundred and forty-two subjects with myeloproliferative neoplasms were enrolled in three research studies. Of these, 923 had platelet counts measured over the duration of the studies.

Anagrelide was effective in phlebotomized patients as well as in patients treated with other concomitant therapies including hydroxyurea, aspirin, interferon, radioactive phosphorus, and alkylating agents.

#### Clinical Study in Pediatric Patients:

An open label safety and PK/PD study was conducted in 18 pediatric patients 7 through 16 years of age (8 children 7 through 11 years of age and 10 adolscents 12 through 16 years of age, mean age of 12 years; 8 males and 10 females) with thrombocythemia secondary to ET as compared to 17 adult patients (mean age of 66 years, 9 males and 8 females). Prior to entry on to the study, 17 of 18 pediatric patients and 12 of 17 adult patients had received anagrelide treatment for an average of 2 years. The median starting total daily dose, determined by retrospective chart review, for pediatric and adult patients with ET who had received anagrelide prior to study entry was 1 mg for each of the three age groups (7 through 11 and 12 through 16 years of age and adults). The starting dose for 6 anagrelide-naive patients at study entry was 0.5 mg once daily. At study completion, the median total daily maintenance doses were similar across age groups, median of 1.75 mg for children of 7 through 11 years of age, 2.25 mg in adolescents 12 through 16 years of age, and 1.5 mg for adults.

#### **16 HOW SUPPLIED/STORAGE AND HANDLING**

Anagrelide capsules, USP 0.5 mg are Size '4', hard gelatin capsule having grey opaque cap and white opaque body, imprinted '1453' on cap and '0.5 mg' on body with black ink containing white to off-white powder.

Anagrelide capsules, USP 1 mg are Size '3', hard gelatin capsule having White opaque cap and White opaque body, imprinted '1462' on cap and '1 mg' on body with black ink containing white to off-white powder.

Bottles of 30	NDC 13668-462-30
Bottles of 100	NDC 13668-462-01

Store at 20 ° to 25 °C (68 ° to 77 °F); excursions permitted between 15 °C and 30 °C (59 °F and 86 °F) [see USP Controlled Room Temperature].

Dispense in a tight, light-resistant container with a child-resistant closure.

#### KEEP THIS AND ALL MEDICATIONS OUT OF THE REACH OF CHILDREN.

#### **17 PATIENT COUNSELING INFORMATION**

- **Dose:** Tell the patient that their dose will be adjusted on a weekly basis until they are on a dose that lowers their platelets to an appropriate level. This will also help the patient to adjust to common side effects. Tell the patient to contact their doctor if they experience tolerability issues, so the dose or dosing frequency can be adjusted [see Dosage and Administration (2)].
- **Cardiovascular effects:** Tell the patient to contact a doctor immediately if they experience chest pain, palpitations, or feel their heartbeat is irregular [see Warnings and Precautions (5.1)].
- **Risk of Pulmonary Hypertension:** Tell the patient to contact a doctor immediately if they experience shortness of breath, swelling in legs or ankles, or lips and skin turn a bluish color [see Warnings and Precautions (5.2)].
- **Risk of bleeding:** Warn the patient that concomitant aspirin (or other medicines that affect blood clotting) may increase the risk of bleeding. Tell the patient to contact a doctor immediately if they experience signs or symptoms of bleeding (e.g., vomit blood, pass bloody or black stools) or experience unexplained bruising/bruise more easily than usual [see Warnings and Precautions (5.3), Drug Interactions (7.1)].
- **Lactation:** Advise patients not to breastfeed during treatment with anagrelide, and for one week following the last dose [see Use in Specific Populations (8.2)].
- Infertility: Advise females of reproductive potential treatment with anagrelide may impair fertility [see Use in Specific Populations (8.3), Nonclinical Toxicology (13.1)].



Manufactured by: TORRENT PHARMACEUTICALS LTD., INDIA. Manufactured for:

TORRENT PHARMA INC., Basking Ridge, NJ 07920.

8089594 October 2022

#### PACKAGE LABEL.PRINCIPAL DISPLAY PANEL

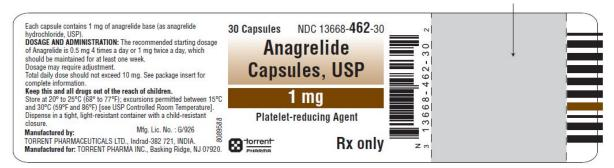
#### Anagrelide Capsules, USP 0.5 mg



## Anagrelide Capsules, USP 0.5 mg (Dahej)



## Anagrelide capsules, USP 1 mg



## Anagrelide Capsules, USP 1 mg (Dahej)



ANAGRELIDE			
anagrelide capsule			
Product Information			
Product Type	HUMAN PRESCRIPTION DRUG	Item Code (Source)	NDC:13668-453
Route of Administration	ORAL		

Active Ingr	edie	ent/Active	Moiety					
Ingredient Name Basis of Strengt							Strength	
			NHYDROUS (UNII: VNS4435G39)	(ANAGRELIDE -	ANAGRE	LIDE	0.5 mg	
UNII:K9X45X0051) 0.5 mg								
Inactive Ing	gree	dients						
Ingredient Name Strength							trength	
CELLULOSE, MICROCRYSTALLINE (UNII: OP1R32D61U)								
CROSCARMELLOSE SODIUM (UNII: M280L1HH48)								
FERROSOFERRIC OXIDE (UNII: XM0M87F357)								
GELATIN (UNII: 2G86QN327L) HYDROXYPROPYL CELLULOSE, UNSPECIFIED (UNII: 9XZ 8H6N6OH)								
LACTOSE MON		-		1)				
MAGNESIUM S								
POTASSIUM H								
PROPYLENE GI	LYCC	DL (UNII: 6DC90	Q167V3)					
SHELLAC (UNII:	46N	107B71O)						
TITANIUM DIO	XIDE	(UNII: 15FIX9V	2JP)					
Product Ch	ara	cteristics						
Color			cap and white opaque body)	S	core		no score	
Shape	CAP	SULE		S	ize		4mm	
Flavor				I:	mprint Co	de	1453;05	
Contains								
<b>D</b>								
Packaging								
# Item Cod			kage Description	Marketing Date			ting End ate	
<b>1</b> 30		Product	E; Type 0: Not a Combination	06/30/2017				
<b>2</b> NDC:13668-4	53-	100 in 1 BOTT Product	LE; Type 0: Not a Combination	06/30/2017				
Marketin	a I	nformat	ion					
Marketing         Application Number or Monograph         Marketing Start         Marketing End							tina End	
Category	-	, pp	Citation	Date			Date	
ANDA		ANDA209153	L	06/30/2017				
ANAGREL	ID	E						
anagrelide ca	psul	е						
Product In	forr	nation						
Product Type	<b>_</b>		HUMAN PRESCRIPTION DRUG	ltem Code	(Source)	NDC:1	3668-462	
		tustion		item couc	(500100)		0000 102	
Route of Adr	mnis		ORAL					
Activo Ingr	odia	ont/Active	Moiety					
Active Ingr	eule	ant/Active	molety		De	olo of		
		Ing	redient Name			sis of ength	Strength	
ANAGRELIDE H	YDR	OCHLORIDE A	NHYDROUS (UNII: VNS4435G39)	(ANAGRELIDE -		-	1 ma	
			,		ANAGRE	LIDE	1 mg	
UNII:K9X45X005	1)							

	igre	dients					
Ingredient Name							Strength
CELLULOSE, MICROCRYSTALLINE (UNII: OP1R32D61U)							
-		SODIUM (UNII: M28OL1HH48)					
FERROSOFE	RIC C	DXIDE (UNII: XM0M87F357)					
GELATIN (UNI	l: 2G8	6QN327L)					
HYDROXYPRO	PYL	CELLULOSE, UNSPECIFIED (UNII: 9XZ8	BH6N6OH)	)			
LACTOSE MO	NOH	<b>/DRATE</b> (UNII: EWQ57Q8I5X)					
MAGNESIUM	STEA	RATE (UNII: 70097M6I30)					
POTASSIUM	HYDR	DXIDE (UNII: WZH3C48M4T)					
PROPYLENE	GLYC	<b>DL</b> (UNII: 6DC9Q167V3)					
SHELLAC (UN	II: 46N	107B710)					
		(UNII: 15FIX9V2JP)					
Product C	hara	cteristics					
Color	whi	e (White opaque cap and White opaque t	ody)		Score		no score
Shape		SULE	•		Size		3mm
Flavor							
							1462:1
Contains					Imprint C	ode	1462;1
					Imprint C	ode	1462;1
					Imprint C	ode	1462;1
Contains					Imprint C	ode	1462;1
Contains Packaging				Marketin			
		Package Description		Marketin Dat	g Start	Marke	1462;1 ting End
Contains Packaging # Item Co	de	Package Description 30 in 1 BOTTLE; Type 0: Not a Combina Product	tion		g Start	Marke	ting End
Contains Packaging # Item Co 1 NDC:13668 30	<b>de</b> -462-	30 in 1 BOTTLE; Type 0: Not a Combina	ation	Dat	g Start	Marke	ting End
Contains Packaging # Item Co 1 NDC:13668 30 2 NDC:13668	<b>de</b> -462-	30 in 1 BOTTLE; Type 0: Not a Combina Product 100 in 1 BOTTLE; Type 0: Not a Combin	ation	<b>Dat</b> 06/30/2017	g Start	Marke	ting End
Contains Packaging # Item Co 1 NDC:13668 30 2 NDC:13668	<b>de</b> -462-	30 in 1 BOTTLE; Type 0: Not a Combina Product 100 in 1 BOTTLE; Type 0: Not a Combin	ation	<b>Dat</b> 06/30/2017	g Start	Marke	ting Enc
Contains Packaging # Item Cc 1 NDC:13668 01	-462- -462-	30 in 1 BOTTLE; Type 0: Not a Combina Product 100 in 1 BOTTLE; Type 0: Not a Combin Product	ation	<b>Dat</b> 06/30/2017	g Start	Marke	ting End
Contains Packaging # Item Co 1 NDC:13668 2 NDC:13668 01 Marketi	de -462- -462-	30 in 1 BOTTLE; Type 0: Not a Combina Product 100 in 1 BOTTLE; Type 0: Not a Combin Product <b>nformation</b>	ation	Dat 06/30/2017 06/30/2017	g Start e	Marke D	ting End
Contains Packaging # Item Cc 1 NDC:13668 01	ng	30 in 1 BOTTLE; Type 0: Not a Combina Product 100 in 1 BOTTLE; Type 0: Not a Combin Product	ation	Dat 06/30/2017 06/30/2017 Marketi	g Start	Marke D Marke	ting End

Labeler - Torrent Pharmaceuticals Limited (916488547)

Registrant - Torrent Pharma, Inc. (790033935)

Establishment							
Name	Address	ID/FEI	Business Operations				
Torrent Pharmaceuticals Limited			analysis(13668-453, 13668-462) , pack(13668-453, 13668-462) , manufacture(13668-453, 13668-462) , api manufacture(13668-453, 13668- 462)				

# Establishment

Name	Address	ID/FEI	Business Operations
Torrent Pharmaceuticals Limited		864147745	manufacture(13668-453, 13668-462) , analysis(13668-453, 13668-462) , pack(13668-453, 13668-462)

Revised: 6/2024