AMPICILLIN - ampicillin sodium injection, powder, for solution Fresenius Kabi USA, LLC

Ampicillin for Injection, USP

Rx only

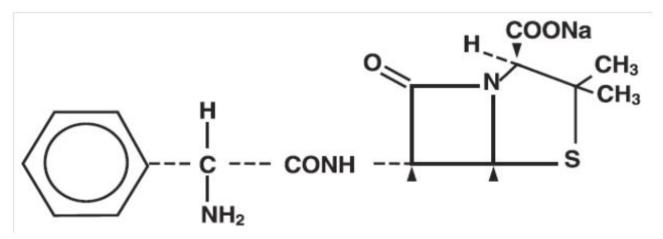
To reduce the development of drug-resistant bacteria and maintain the effectiveness of ampicillin and other antibacterial drugs, ampicillin should be used only to treat or prevent infections that are proven or strongly suspected to be caused by bacteria.

DESCRIPTION

Ampicillin for Injection, USP the monosodium salt of $[2S-[2\alpha,5\alpha,6\beta(S^*)]]$ -6-[(aminophenylacetyl) amino]-3,3-dimethyl-7-oxo-4-thia-1-azabicyclo[3.2.0]heptane-2carboxylic acid, is a synthetic penicillin. It is an antibacterial agent with a broad spectrum of bactericidal activity against both penicillin-susceptible Gram-positive organisms and many common Gram-negative pathogens. Ampicillin for Injection, USP is a dry, white to off-white powder. The reconstituted solution is clear, colorless and free from visible particulates.

Each vial of Ampicillin for Injection, USP contains ampicillin sodium equivalent to 250 mg, 500 mg, 1 gram or 2 grams ampicillin. Ampicillin for Injection, USP contains 65.8 mg [2.9 mEq] sodium per gram ampicillin.

It has the following molecular structure:



The molecular formula is C $_{16}$ H $_{18}$ N $_3$ NaO $_4$ S, and the molecular weight is 371.39. The pH range of the reconstituted solution is 8 to 10.

CLINICAL PHARMACOLOGY:

Ampicillin for Injection, USP diffuses readily into most body tissues and fluids. However, penetration into the cerebrospinal fluid and brain occurs only when the meninges are inflamed. Ampicillin is excreted largely unchanged in the urine and its excretion can be delayed by concurrent administration of probenecid. Due to maturational changes in renal function, ampicillin half-life decreases as postmenstrual age (a sum of gestational age and postnatal age) increases for infants with postnatal age of less than 28 days. The

active form appears in the bile in higher concentrations than those found in serum. Ampicillin is the least serum-bound of all the penicillins, averaging about 20% compared to approximately 60 to 90% for other penicillins. Ampicillin for Injection, USP is well tolerated by most patients and has been given in doses of 2 grams daily for many weeks without adverse reactions.

Microbiology

While in vitro studies have demonstrated the susceptibility of most strains of the following organisms, clinical efficacy for infections other than those included in the **INDICATIONS AND USAGE** section has not been demonstrated.

Antibacterial Activity

The following bacteria have been shown in *in vitro* studies to be susceptible to Ampicillin for Injection, USP:

Gram-positive Bacteria

Hemolytic and nonhemolytic streptococci

Streptococcus pneumoniae

Nonpenicillinase-producing staphylococci

Clostridium spp.

B. anthracis

Listeria monocytogenes

Most strains of enterococci.

Gram-negative Bacteria

H. influenzae

N. gonorrhoeae

N. meningitidis

Proteus mirabilis

Many strains of Salmonella, Shigella, and E. coli.

AMPICILLIN does not resist destruction by penicillinase.

Susceptibility Testing

For specific information regarding susceptibility test interpretive criteria and associated test methods and quality control standards recognized by FDA for this drug, please see: https://www.fds.gov/STIC.

INDICATIONS AND USAGE:

Ampicillin for Injection, USP is indicated in the treatment of infections caused by susceptible strains of the designated organisms in the following conditions:

Respiratory Tract Infections caused by *S. pneumoniae*, *Staphylococcus aureus* (penicillinase and nonpenicillinase-producing), *H. influenzae*, and Group A beta-hemolytic streptococci.

Bacterial Meningitis caused by *E. coli*, Group B streptococci, and other Gram-negative bacteria (*Listeria monocytogenes*, *N. meningitidis*). The addition of an aminoglycoside with ampicillin may increase its effectiveness against Gram-negative bacteria.

Septicemia and Endocarditis caused by susceptible Gram-positive organisms including *Streptococcus* spp., penicillin G-susceptible staphylococci, and enterococci. Gram-negative sepsis caused by *E. coli*, *Proteus mirabilis* and *Salmonella* spp. responds to ampicillin. Endocarditis due to enterococcal strains usually respond to intravenous therapy. The addition of an aminoglycoside may enhance the effectiveness of ampicillin when treating streptococcal endocarditis.

Urinary Tract Infections caused by sensitive strains of *E. coli* and *Proteus mirabilis*.

Gastrointestinal Infections caused by *Salmonella typhi* (typhoid fever), other *Salmonella* spp., and *Shigella* spp. (dysentery) usually respond to oral or intravenous therapy.

Bacteriology studies to determine the causative organisms and their susceptibility to ampicillin should be performed. Therapy may be instituted prior to obtaining results of susceptibility testing. It is advisable to reserve the parenteral form of this drug for moderately severe and severe infections and for patients who are unable to take the oral forms. A change to oral ampicillin may be made as soon as appropriate.

To reduce the development of drug-resistant bacteria and maintain the effectiveness of Ampicillin for Injection, USP and other antibacterial drugs, Ampicillin for Injection, USP should be used only to treat or prevent infections that are proven or strongly suspected

to be caused by susceptible bacteria. When culture and susceptibility information are available, they should be considered in selecting or modifying antibacterial therapy. In the absence of such data, local epidemiology and susceptibility patterns may contribute to the empiric selection of therapy.

Indicated surgical procedures should be performed.

CONTRAINDICATIONS:

A history of a previous hypersensitivity reaction to any of the penicillins is a contraindication.

WARNINGS:

Serious and occasionally fatal hypersensitivity (anaphylactoid) reactions have been reported in patients on penicillin therapy. Although anaphylaxis is more frequent following parenteral therapy, it has occurred in patients on oral penicillins. These reactions are more apt to occur in individuals with a history of penicillin hypersensitivity and/or a history of sensitivity to multiple allergens.

There have been well-documented reports of individuals with a history of penicillin hypersensitivity reactions who have experienced severe hypersensitivity reactions when treated with a cephalosporin. Before initiating therapy with a penicillin, careful inquiry should be made concerning previous hypersensitivity reactions to penicillins, cephalosporins, and other allergens. If an allergic reaction occurs, the drug should be discontinued and appropriate therapy instituted.

SERIOUS ANAPHYLACTOID REACTIONS REQUIRE IMMEDIATE EMERGENCY TREATMENT WITH EPINEPHRINE, OXYGEN, INTRAVENOUS STEROIDS, AND AIRWAY MANAGEMENT, INCLUDING INTUBATION, SHOULD ALSO BE ADMINISTERED AS INDICATED.

Clostridium difficile associated diarrhea (CDAD) has been reported with use of nearly all antibacterial agents, including Ampicillin for Injection, and may range in severity from mild diarrhea to fatal colitis. Treatment with antibacterial agents alters the normal flora of the colon leading to overgrowth of *C. difficile*.

C. difficile produces toxins A and B which contribute to the development of CDAD. Hypertoxin producing strains of *C. difficile* cause increased morbidity and mortality, as these infections can be refractory to antimicrobial therapy and may require colectomy. CDAD must be considered in all patients who present with diarrhea following antibiotic use. Careful medical history is necessary since CDAD has been reported to occur over two months after the administration of antibacterial agents.

If CDAD is suspected or confirmed, ongoing antibiotic use not directed against *C. difficile* may need to be discontinued. Appropriate fluid and electrolyte management, protein supplementation, antibiotic treatment of *C. difficile*, and surgical evaluation should be instituted as clinically indicated.

PRECAUTIONS:

General

The possibility of superinfections with mycotic organisms or bacterial pathogens should be kept in mind during therapy. In such cases, discontinue the drug and substitute appropriate treatment.

A high percentage (43 to 100 percent) of patients with infectious mononucleosis who receive ampicillin develop a skin rash. Typically, the rash appears 7 to 10 days after the start of oral ampicillin therapy and remains for a few days to a week after the drug is discontinued. In most cases, the rash is maculopapular, pruritic, and generalized. Therefore, the administration of ampicillin is not recommended in patients with mononucleosis. It is not known whether these patients are truly allergic to ampicillin.

Prescribing ampicillin for injection in the absence of a proven or strongly suspected bacterial infection or a prophylactic indication is unlikely to provide benefit to the patient and increases the risk of the development of drug-resistant bacteria.

Information for Patients

Patients should be counseled that antibacterial drugs including ampicillin should only be used to treat bacterial infections. They do not treat viral infections (e.g., the common cold). When ampicillin is prescribed to treat a bacterial infection, patients should be told that although it is common to feel better early in the course of therapy, the medication should be taken exactly as directed. Skipping doses or not completing the full course of therapy may: (1) decrease the effectiveness of the immediate treatment, and (2) increase the likelihood that bacteria will develop resistance and will not be treatable by ampicillin or other antibacterial drugs in the future.

Diarrhea is a common problem caused by antibiotics which usually ends when the antibiotic is discontinued. Sometimes after starting treatment with antibiotics, patients can develop watery and bloody stools (with or without stomach cramps and fever) even as late as two or more months after having taken the last dose of the antibiotic. If this occurs, patients should contact their physician as soon as possible.

Laboratory Tests

As with any potent drug, periodic assessment of organ system function, including renal, hepatic, and hematopoietic, should be made during prolonged therapy.

Transient elevation of serum transaminase has been observed following administration of ampicillin. The significance of this finding is not known.

Drug Interactions

The concurrent administration of allopurinol and ampicillin increases substantially the incidence of skin rashes in patients receiving both drugs as compared to patients receiving ampicillin alone. It is not known whether this potentiation of ampicillin rashes is due to allopurinol or the hyperuricemia present in these patients.

Drug/Laboratory Test Interactions

With high urine concentrations of ampicillin, false-positive glucose reactions may occur if Clinitest, Benedict's Solution, or Fehling's Solution are used. Therefore, it is recommended that glucose tests based on enzymatic glucose oxidase reactions (such as Clinistix or Tes-Tape) be used.

Carcinogenesis, Mutagenesis, and Impairment of Fertility

No long-term animal studies have been conducted with this drug.

Pregnancy Category B

Reproduction studies have been performed in laboratory animals at doses several times the human dose and have revealed no evidence of adverse effects due to ampicillin. There are, however, no adequate and well-controlled studies in pregnant women. Because animal reproduction studies are not always predictive of human response, this drug should be used during pregnancy only if clearly needed.

Labor and Delivery

Oral ampicillin-class antibiotics are poorly absorbed during labor. Studies in guinea pigs showed that intravenous administration of ampicillin slightly decreased the uterine tone and frequency of contractions, but moderately increased the height and duration of contractions. However, it is not known whether use of these drugs in humans during labor or delivery has immediate or delayed adverse effects on the fetus, prolongs the duration of labor, or increases the likelihood that forceps delivery or other obstetrical intervention or resuscitation of the newborn will be necessary.

Nursing Mothers

Ampicillin is excreted in trace amounts in human milk. Therefore, caution should be exercised when ampicillin-class antibiotics are administered to a nursing woman.

Pediatric Use

Guidelines for the administration of these drugs to children, including neonates are presented in **DOSAGE AND ADMINISTRATION** section.

ADVERSE REACTIONS:

As with other penicillins, it may be expected that untoward reactions will be essentially limited to sensitivity phenomena. They are more likely to occur in individuals who have previously demonstrated hypersensitivity to penicillins and in those with a history of allergy, asthma, hay fever, or urticaria.

The following adverse reactions have been reported as associated with the use of ampicillin.

Gastrointestinal

Glossitis, stomatitis, black "hairy" tongue, nausea, vomiting, enterocolitis, pseudomembranous colitis, and diarrhea. (These reactions are usually associated with oral dosage forms.)

Hypersensitivity Reactions

Skin rashes and urticaria have been reported frequently. A few cases of exfoliative dermatitis and erythema multiforme have been reported. Anaphylaxis is the most serious reaction experienced and has usually been associated with the parenteral

dosage form. **Note:** Urticaria, other skin rashes, and serum sickness-like reactions may be controlled with antihistamines and, if necessary, systemic corticosteroids. Whenever such reactions occur, ampicillin should be discontinued, unless, in the opinion of the physician, the condition being treated is life-threatening and amenable only to ampicillin therapy. Serious anaphylactic reactions require the immediate use of epinephrine, oxygen, and intravenous steroids.

Liver

A moderate rise in serum glutamic oxaloacetic transaminase (SGOT) has been noted, particularly in infants, but the significance of this finding is unknown. Mild transitory SGOT elevations have been observed in individuals receiving larger (two to four times) than usual and oft-repeated intramuscular injections. Evidence indicates that glutamic oxaloacetic transaminase (GOT) is released at the site of intramuscular injection of ampicillin and that the presence of increased amounts of this enzyme in the blood does not necessarily indicate liver involvement.

Hemic and Lymphatic Systems

Anemia, thrombocytopenia, thrombocytopenic purpura, eosinophilia, leukopenia, and agranulocytosis have been reported during therapy with the penicillins. These reactions are usually reversible on discontinuation of therapy and are believed to be hypersensitivity phenomena.

Central Nervous System

Seizures

OVERDOSAGE:

In cases of overdose, discontinue medication, treat symptomatically and institute supportive measures as required. In patients with renal function impairment, ampicillinclass antibiotics can be removed by hemodialysis but not peritoneal dialysis.

DOSAGE AND ADMINISTRATION:

Infections of the respiratory tract and soft tissues.

Patients weighing 40 kg (88 lbs) or more: 250 to 500 mg every 6 hours.

Patients weighing less than 40 kg (88 lbs): 25 to 50 mg/kg/day in equally divided doses at 6 to 8 hour intervals.

Infections of the gastrointestinal and genitourinary tracts (including those caused by Neisseria gonorrhoeae in females).

Patients weighing 40 kg (88 lbs) or more: 500 mg every 6 hours.

Patients weighing less than 40 kg (88 lbs): 50 mg/kg/day in equally divided doses at 6 to 8 hour intervals.

In the treatment of chronic urinary tract and intestinal infections, frequent bacteriological and clinical appraisal is necessary. Smaller doses than those

recommended above should not be used. Higher doses should be used for stubborn or severe infections. In stubborn infections, therapy may be required for several weeks. It may be necessary to continue clinical and/or bacteriological follow-up for several months after cessation of therapy.

Urethritis in males due to N. gonorrhoeae.

Adults: Two doses of 500 mg each at an interval of 8 to 12 hours. Treatment may be repeated if necessary or extended if required.

In the treatment of complications of gonorrheal urethritis, such as prostatitis and epididymitis, prolonged and intensive therapy is recommended. Cases of gonorrhea with a suspected primary lesion of syphilis should have darkfield examinations before receiving treatment. In all other cases where concomitant syphilis is suspected, monthly serological tests should be made for a minimum of four months.

The doses for the preceding infections may be given by either the intramuscular or intravenous route. A change to oral ampicillin may be made when appropriate.

Bacterial Meningitis

Adults and children: 150 to 200 mg/kg/day in equally divided doses every 3 to 4 hours. (Treatment may be initiated with intravenous infusion therapy and continued with intramuscular injections.) The doses for other infections may be given by either the intravenous or intramuscular route.

Neonates (less than or equal to 28 days of postnatal age) -Dosage should be based on Gestational age and Postnatal age according to Table 3.

TABLE 3: Dosage in Neonates (less than or equal to 28 days of postnatal age) for Bacterial Meningitis and Septicemia:

Gestational age (weeks)	Postnatal age (days)	Dosage
less than or equal to 34	less than or equal to 7	100 mg/kg/day in equally divided doses every 12 hours
less than or equal to 34	greater than or equal to 8 and less than 28	150 mg/kg/day in equally divided doses every 12 hours
greater than 34	less than or equal to 28	150 mg/kg/day inequally divided doses every 8 hours

Septicemia

Adults and children: 150 to 200 mg/kg/day. Start with intravenous administration for at least three days and continue with the intramuscular route every 3 to 4 hours.

Neonates (less than or equal to 28 days of postnatal age) - Dosage should be based on Gestational age and Postnatal age according to Table 3 (above).

Treatment of all infections should be continued for a minimum of 48 to 72 hours beyond

the time that the patient becomes asymptomatic or evidence of bacterial eradication has been obtained. A minimum of 10-days treatment is recommended for any infection caused by Group A beta-hemolytic streptococci to help prevent the occurrence of acute rheumatic fever or acute glomerulonephritis.

DIRECTIONS FOR USE

Use only freshly prepared solutions. Intramuscular and intravenous injections should be administered within one hour after preparation since the potency may decrease significantly after this period.

Parenteral drug products should be inspected visually for particulate matter and discoloration prior to administration, whenever solution and container permit.

For Intramuscular Use – Dissolve contents of a vial with the amount of Sterile Water for Injection, USP, or Bacteriostatic Water for Injection, USP, listed in the table below:

		Recommended		
02713		Amount of Diluent	Volume	(in mg/mL)
	250 mg	1 mL	1 mL	250 mg
016-	-	1.8 mL	2 mL	250 mg
018- 10	1 gram	3.5 mL	4 mL	250 mg
020- 23	2 grams		8 mL	250 mg

While Ampicillin for Injection, USP, 1 g and 2 g, are primarily for intravenous use, they may be administered intramuscularly when the 250 mg or 500 mg vials are unavailable. In such instances, dissolve in 3.5 or 6.8 mL Sterile Water for Injection, USP, or Bacteriostatic Water for Injection, USP, respectively. The resulting solution will provide a concentration of 250 mg per mL.

For Direct Intravenous Use – Add 5 mL Sterile Water for Injection, USP, or Bacteriostatic Water for Injection, USP to the 250 mg and 500 mg vials and administer slowly over a 3- to 5- minute period. Ampicillin for Injection, USP, 1 g or 2 g may also be given by direct intravenous administration. Dissolve in 7.4 or 14.8 mL Sterile Water for Injection, USP, or Bacteriostatic Water for Injection, USP, respectively, and administer slowly over at least 10 to 15 minutes. CAUTION: More rapid administration may result in convulsive seizures.

For Administration by Intravenous Drip – Reconstitute as directed above (**For Direct Intravenous Use**) prior to diluting with Intravenous Solution. Stability studies on ampicillin sodium at several concentrations in various intravenous solutions indicate the drug will lose less than 10% activity at the temperatures noted for the time periods

Room Temperature (25°C)					
Diluent	Concentrations	Stability Periods			
Sterile Water for Injection	up to 30 mg/mL	8 hours			
0.9% Sodium Chloride Injection, USP	up to 30 mg/mL	8 hours			
5% Dextrose Injection, USP	10 to 20 mg/mL	1 hour			
5% Dextrose Injection, USP	up to 2 mg/mL	2 hours			
5% Dextrose and 0.45% Sodium Chloride Injection, USP	up to 2 mg/mL	2 hours			
Lactated Ringer's Injection, USP	up to 30 mg/mL	8 hours			
Refrigerated (4°	C)				
Diluent	Concentrations	Stability Periods			
Sterile Water for Injection	30 mg/mL	48 hours			
Sterile Water for Injection					

	up to 20 mg/mL	72 hours
0.9% Sodium Chloride Injection, USP	30 mg/mL	24 hours
0.9% Sodium Chloride Injection, USP	up to 20 mg/mL	48 hours
Lactated Ringer's Injection, USP	up to 30 mg/mL	24 hours
5% Dextrose Injection, USP	up to 20 mg/mL	1 hour
5% Dextrose and 0.45% Sodium Chloride Injection, USP	up to 10 mg/mL	1 hour

Only those solutions listed above should be used for the intravenous infusion of Ampicillin for Injection, USP. The concentrations should fall within the range specified. The drug concentration and the rate and volume of the infusion should be adjusted so that the total dose of ampicillin is administered before the drug loses its stability in the solution in use.

HOW SUPPLIED

Ampicillin for Injection, USP for Intramuscular or Intravenous Injection. Ampicillin sodium equivalent to 250 mg, 500 mg, 1 gram or 2 grams ampicillin per vial.

Product Code	Unit of Sale	Strength	Each
149250	NDC 65219-014-10	250 mg per vial	NDC 65219-014-01
149230	unit of 10	230 mg per viai	10 mL glass vial
149500	NDC 65219-016-10	500 mg per vial	NDC 65219-016-01
149500	Unit of 10	Southy per viai	10 mL glass vial
149001	NDC 65219-018-10	1 a por vial	NDC 65219-018-01
149001	Unit of 10		10 mL glass vial
149002	NDC 65219-020-23	2 a por vial	NDC 65219-020-03
149002	Unit of 10	2 g per vial	23 mL glass vial

Store at 20° to 25°C (68° to 77°F) [see USP Controlled Room Temperature]. Protect the constituted solution from freezing.

The container closure is not made with natural rubber latex.

Clinitest is a registered trademark of Miles, Inc.

Clinistix is a registered trademark of Bayer Corporation.

Tes-Tape is a registered trademark of Eli Lilly Company.

Manufactured for:



Lake Zurich, IL 60047

www.fresenius-kabi.com/us

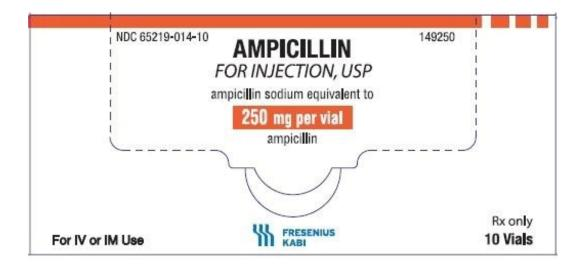
Mfd. by Istituto Biochimico Italiano

45931H Revised: April 2019

Made in Italy

805103/06

PRINCIPAL DISPLAY PANEL - 250 mg per Vial



NDC 65219-014-10

149250

AMPICILLIN FOR INJECTION, USP

ampicillin sodium equivalent to **250 mg per vial** ampicillin

For IV or IM Use

Rx only

10 Vials

PRINCIPAL DISPLAY PANEL - 500 mg per Vial

NDC 65219-010	FOR INJECTION, USP	149500
	ampicillin sodium equivalent to 500 mg per vial	E E E
(ampicillin	
For IV or IM Use		Rx only 10 Vials

NDC 65219-016-10

149500

AMPICILLIN FOR INJECTION, USP ampicillin sodium equivalent to **500 mg per vial** ampicillin

For IV or IM Use

Rx only

10 Vials

PRINCIPAL DISPLAY PANEL - 1 g per Vial

NDC 65219-018	8-10 FOR INJECTION, USP ampicilin sodium equivalent to	149001
	1 g per vial ampicillin	
For IV or IM Use		Rx only 10 Vials

NDC 65219-018-10

149001

AMPICILLIN FOR INJECTION, USP

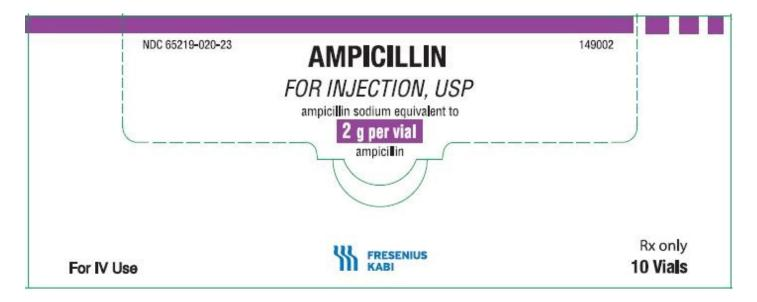
ampicillin sodium equivalent to **1 g per vial** ampicillin

For IV or IM Use

Rx only

10 Vials

PRINCIPAL DISPLAY PANEL - 2 g per Vial



NDC 65219-020-23

149002

AMPICILLIN FOR INJECTION, USP

ampicillin sodium equivalent to **2 g per vial** ampicillin

For IV Use

Rx only

10 Vials

AMPICILLIN ampicillin sodium injection, p	owder, for solution				
Product Information					
Product Type	HUMAN PRESCRIPTION DRUG	ltem	Code (Sourc	e) NDC	:65219-014
Route of Administration	INTRAMUSCULAR, INTRAVENOUS				
Active Ingredient/Active	Moiety				
Ingr	edient Name		Basis of S	trength	Strength
AMPICILLIN SODIUM (UNII: JFN36	L5S8K) (AMPICILLIN - UNII:7C78296	57RD)	AMPICILLIN		250 mg
Packaging					
	ckage Description		ng Start ate		ting End ate
NDC-65210-014					

	NDC:05219-014- 10		ON	10/3	0/2019		
	NDC:65219-014- 01	1 in 1 VIAL; T Product	ype 0: Not a Combination				
M	arketing I	nformat	ion				
	Marketing Category	Applica	tion Number or Monogra Citation	ph	Marketing Start Date		eting End Date
		ANDA06271	9		10/30/2019		
	MPICILLIN						
		injection, po	wder, for solution				
Pr	roduct Inform	mation					
Pr	oduct Type		HUMAN PRESCRIPTION DRUG		Item Code (Sour	ce) NDC	:65219-018
Ro	oute of Adminis	stration	INTRAMUSCULAR, INTRAVENOUS				
	tive Ingredie	ont/Active	Mojety				
	tive mgreak		dient Name		Basis of S	Strenath	Strengt
						Juliangun	
٩M	PICILLIN SODIU	M (UNII: JFN36I	.558K) (AMPICILLIN - UNII:7C78	2967R	D) AMPICILLIN		1 g
AM	PICILLIN SODIU	M (UNII: JFN36I	.558K) (Ampicillin - Unii:7C78	2967R	D) AMPICILLIN		1 g
	IPICILLIN SODIU	M (UNII: JFN361	.558K) (AMPICILLIN - UNII:7C78	2967R	D) AMPICILLIN		1 g
Pa			.558K) (AMPICILLIN - UNII:7C78 kage Description		D) AMPICILLIN larketing Start Date		1g ting End ate
Pa #	ackaging		kage Description	M	larketing Start		ting End
Pa #	item Code	Pac 10 in 1 CARTO	kage Description	M	larketing Start Date		ting End
Pa #	Item Code NDC:65219-018- 10 NDC:65219-018-	Pac 10 in 1 CART(1 in 1 VIAL; T	kage Description	M	larketing Start Date		ting End
Pa #	Item Code NDC:65219-018- 10 NDC:65219-018-	Pac 10 in 1 CARTO 1 in 1 VIAL; T Product	kage Description DN ype 0: Not a Combination	M	larketing Start Date		ting End
Pa #	Ackaging Item Code NDC:65219-018- 10 NDC:65219-018- 01	Pac 10 in 1 CARTO 1 in 1 VIAL; T Product nformat	kage Description DN ype 0: Not a Combination	01/1	larketing Start Date	D Mark	ting End

AMPICILLIN

ampicillin sodium injection, powder, for solution

Product Information					
Product Type	HUMAN PRESCRIPTION DRUG	Item Code (Source)	NDC:65219-020		
Route of Administration	INTRAMUSCULAR, INTRAVENOUS				

Ac								
	tive Ingredie		•					
۸M		•	e dient Name .5S8K) (AMPICILLIN - UNII:7C782	06700)	Basis of S	Strength	Strength 2 g
AM	PICILLIN SODIO		SSON) (AMPICILLIN - UNII. /C/02	.907 KD)	AMPICILLIN		2 Y
Pa	ckaging							
#	ltem Code	Code Package Description			arketir Da	ng Start		ting End ate
	NDC:65219-020-	10 in 1 CARTO	DN	10/31		Le		ate
	23 NDC:65219-020-	1 in 1 VIAL; T	ype 0: Not a Combination					
*	03	Product						
М	arketing I	nformat	ion					
	Marketing		tion Number or Monogra	bh	Mark	eting Start	Mark	eting End
ANI	Category	ANDA06279	Citation	1	0/21/20	Date	l	Date
AN	DA	ANDAU6279	1	1	.0/31/20	119		
				:65219-016				
Ro Ac	tive Ingredie	ent/Active Ingre	Moiety dient Name)		Strength	Strength 500 mg
Ro Ac	tive Ingredie	ent/Active Ingre	Moiety dient Name)		Strength	_
Ro Ac AM	tive Ingredie	ent/Active Ingre M (UNII: JFN36L	Moiety edient Name .558K) (AMPICILLIN - UNII:7C782	967RD		AMPICILLIN		500 mg
Ro Ac AM Pa	tive Ingredie PICILLIN SODIU Ackaging Item Code	ent/Active Ingre M (UNII: JFN36L	Moiety dient Name	967RD		AMPICILLIN ng Start	Marke	_
Ro Ac AM Pa #	tive Ingredie	ent/Active Ingre M (UNII: JFN36L	Moiety edient Name .558K) (AMPICILLIN - UNII:7C782 kage Description	967RD	arketir Da	AMPICILLIN ng Start	Marke	500 mg ting End
Ro Ac AM Pa # 1	tive Ingredie PICILLIN SODIUI Ackaging Item Code NDC:65219-016-	ent/Active Ingre M (UNII: JFN36L M (UNII: JFN36L	Moiety edient Name .558K) (AMPICILLIN - UNII:7C782 kage Description	967RD Ma	arketir Da	AMPICILLIN ng Start	Marke	500 mg ting End
Ro Ac AM Pa # 1	tive Ingredie	ent/Active Ingre M (UNII: JFN36L Pac 10 in 1 CART(1 in 1 VIAL; T	Moiety edient Name .558K) (AMPICILLIN - UNII:7C782 kage Description	967RD Ma	arketir Da	AMPICILLIN ng Start	Marke	500 mg ting End
Ro Ac Am Pa # 1	tive Ingredie	ent/Active Ingre M (UNII: JFN36L M (UNII: JFN36L Pac 10 in 1 CART(1 in 1 VIAL; Ty Product	Moiety edient Name .558K) (AMPICILLIN - UNII:7C782 kage Description DN ype 0: Not a Combination	967RD Ma	arketir Da	AMPICILLIN ng Start	Marke	500 mg ting End
Ro Ac Am Pa # 1	tive Ingredies	ent/Active Ingre M (UNII: JFN36L M (UNII: JFN36L Pac 10 in 1 CARTO 1 in 1 VIAL; Ty Product	Moiety edient Name .558K) (AMPICILLIN - UNII:7C782 kage Description DN ype 0: Not a Combination	967RD Ma 08/03,	arketir Da 1/2020	AMPICILLIN ng Start	Marke	ting End

Labeler - Fresenius Kabi USA, LLC (013547657)

Registrant - Istituto Biochimico Italiano Giovanni Lorenzini (432432581)

Establishment				
Name	Address	ID/FEI	Business Operations	
Istituto Biochimico Italiano Giovanni Lorenzini		432432581	ANALYSIS(65219-014, 65219-016), LABEL(65219-014, 65219-016), MANUFACTURE(65219-014, 65219-016, 65219-018, 65219-020), PACK(65219-014, 65219-016)	

Revised: 10/2022

Fresenius Kabi USA, LLC