# BLEOMYCIN- bleomycin injection, powder, lyophilized, for solution Hospira, Inc.

-----

#### **Bleomycin**

for Injection, USP



only

Rx

#### WARNING

It is recommended that Bleomycin for Injection be administered under the supervision of a qualified physician experienced in the use of cancer chemotherapeutic agents. Appropriate management of therapy and complications is possible only when adequate diagnostic and treatment facilities are readily available.

Pulmonary fibrosis is the most severe toxicity associated with Bleomycin for Injection.

The most frequent presentation is pneumonitis occasionally progressing to pulmonary fibrosis. Its occurrence is higher in elderly patients and in those receiving greater than 400 units total dose, but pulmonary toxicity has been observed in young patients and those treated with low doses.

A severe idiosyncratic reaction consisting of hypotension, mental confusion, fever, chills, and wheezing has been reported in approximately 1% of lymphoma patients treated with Bleomycin for Injection.

#### **DESCRIPTION**

Bleomycin for Injection, USP is a mixture of cytotoxic glycopeptide antibiotics isolated from a strain of *Streptomyces verticillus*. It is freely soluble in water.

It is available as a lyophilized powder for intramuscular, intravenous or subcutaneous injection. Each vial contains sterile bleomycin sulphate equivalent to 15 units or 30 units of bleomycin.

Sulfuric acid or Sodium hydroxide used, if necessary to adjust the pH.

Bleomycins are a group of related basic glycopeptides which differ in the terminal amine substituent of the common structural unit, bleomycin acid. The main components of Bleomycin for Injection are bleomycins  $A_2$  and  $B_2$ . Chemically, bleomycin  $A_2$  is  $N_1$ -[3-(dimethylsulfonio)propyl]-bleomycinamide and bleomycin  $B_2$  is  $N_1$ -[4-(aminoiminomethyl)amino]butyl]-bleomycinamide.

The molecular formula of bleomycin  $A_2$  is  $C_{55}H_{84}N_{17}O_{21}S_3$  and a calculated molecular weight of 1414. The molecular formula of bleomycin  $B_2$  is  $C_{55}H_{84}N_{20}O_{21}S_2$  and a calculated molecular weight of 1425. The structural formula of bleomycins  $A_2$  and  $B_2$  are shown below.

**Note:** A unit of bleomycin is equal to the formerly used milligram activity. The term milligram activity is a misnomer and was changed to units to be more precise.

#### **CLINICAL PHARMACOLOGY**

#### **Mechanism of Action**

Although the exact mechanism of action of bleomycin is unknown, available evidence indicates that the main mode of action is the inhibition of DNA synthesis with some evidence of lesser inhibition of RNA and protein synthesis. Bleomycin is known to cause single, and to a lesser extent, double-stranded breaks in DNA. In *in vitro* and *in vivo* experiments, bleomycin has been shown to cause cell cycle arrest in G2 and in mitosis.

When administered into the pleural cavity in the treatment of malignant pleural effusion, Bleomycin acts as a sclerosing agent.

#### **Pharmacokinetics**

#### **Absorption**

Bleomycin is rapidly absorbed following either intramuscular, subcutaneous, intraperitoneal, or intrapleural administration reaching peak plasma concentrations in 30 to 60 minutes. Systemic bioavailability of bleomycin is 100% and 70% following intramuscular and subcutaneous administrations, respectively, and 45% following both intraperitoneal and intrapleural administrations, compared to intravenous and bolus administration.

Following intramuscular doses of 1 to 10 units/ $m^2$ , both peak plasma concentration and AUC increased in proportion with the increase of dose.

Following intravenous bolus administration of 30 units of bleomycin to one patient with a primary germ cell tumor of the brain, a peak CSF level was 40% of the simultaneously-obtained plasma level and was attained in two hours after drug administration. The area under the bleomycin CSF concentration x time curve was 25% of the area of the bleomycin plasma concentration x time curve.

#### Distribution

Bleomycin is widely distributed throughout the body with a mean volume of distribution of  $17.5 \text{ L/m}^2$  in patients following a  $15 \text{ units/m}^2$  intravenous bolus dose. Protein binding of bleomycin has not been studied.

#### Metabolism

Bleomycin is inactivated by a cytosolic cysteine proteinase enzyme, bleomycin hydrolase. The enzyme is widely distributed in normal tissues with the exception of the skin and lungs, both targets of bleomycin toxicity. Systemic elimination of the drug by enzymatic degradation is probably only important in patients with severely compromised renal

function.

#### **Excretion**

The primary route of elimination is via the kidneys. About 65% of the administered intravenous dose is excreted in urine within 24 hours. In patients with normal renal function, plasma concentrations of bleomycin decline biexponentially with a mean terminal half-life of 2 hours following intravenous bolus administration. Total body clearance and renal clearance averaged 51 mL/min/m<sup>2</sup> and 23 mL/min/m<sup>2</sup>, respectively.

Following intrapleural administration to patients with normal renal function, a lower percentage of drug (40%) is recovered in the urine, as compared to that found in the urine after intravenous administration.

# **Special Populations**

# Age, Gender, and Race

The effects of age, gender, and race on the pharmacokinetics of bleomycin have not been evaluated.

## **Pediatric**

Children of less than 3 years of age have higher total body clearance than in adults, 71  $mL/min/m^2$  versus 51  $mL/min/m^2$ , respectively, following intravenous bolus administration. Children of more than 8 years of age have comparable clearance as in adults.

In children with normal renal function, plasma concentrations of bleomycin decline biexponentially as in adults. The volume of distribution and terminal half-life of bleomycin in children appears comparable to that in adults.

# **Renal Insufficiency**

Renal insufficiency markedly alters bleomycin elimination. The terminal elimination half-life increases exponentially as the creatinine clearance decreases. Dosing reductions were proposed for patients with creatinine clearance values of <50 mL/min (see **PRECAUTIONS** and **DOSAGE AND ADMINISTRATION**).

#### **Hepatic Insufficiency**

The effect of hepatic insufficiency on the pharmacokinetics of bleomycin has not been evaluated.

# **Drug Interactions**

# **Drugs that Can Affect Renal Clearance**

Because bleomycin is eliminated predominantly through renal excretion, the administration of nephrotoxic drugs with bleomycin may affect its renal clearance. Specifically, in one report of 2 children receiving concomitant cisplatin with bleomycin, total body clearance of bleomycin decreased from 39 to 18 mL/min/m² as the cumulative dose of cisplatin exceeded 300 mg/m². Terminal half-life of bleomycin also increased from 4.4 to 6.0 hours. Fatal bleomycin pulmonary toxicity has been reported in a patient with unrecognized cisplatin-induced oliguric renal failure.

#### **Clinical Studies**

# **Malignant Pleural Effusion**

The safety and efficacy of bleomycin 60 units and tetracycline (1 g) as treatment for malignant pleural effusion were evaluated in a multicenter, randomized trial. Patients were required to have cytologically positive pleural effusion, good performance status (0,1,2), lung re-expansion following tube thoracostomy with drainage rates of 100 mL/24 hours or less, no prior intrapleural therapy, no prior systemic bleomycin therapy, no chest irradiation, and no recent change in systemic therapy. Overall survival did not differ between the bleomycin (n=44) and tetracycline treatment (n=41) groups. Of patients evaluated within 30 days of instillation, the recurrence rate was 36% (10/28) with bleomycin and 67% (18/27) with tetracycline (p=0.023). Toxicity was similar between groups.

#### INDICATIONS AND USAGE

Bleomycin for Injection should be considered a palliative treatment. It has been shown to be useful in the management of the following neoplasms either as a single agent or in proven combinations with other approved chemotherapeutic agents:

#### **Squamous Cell Carcinoma**

Head and neck (including mouth, tongue, tonsil, nasopharynx, oropharynx, sinus, palate, lip, buccal mucosa, gingivae, epiglottis, skin, larynx), penis, cervix, and vulva. The response to bleomycin is poorer in patients with previously irradiated head and neck cancer.

#### Lymphomas

Hodgkin's disease, non-Hodgkin's lymphoma.

#### **Testicular Carcinoma**

Embryonal cell, choriocarcinoma, and teratocarcinoma.

Bleomycin has also been shown to be useful in the management of:

#### **Malignant Pleural Effusion**

Bleomycin is effective as a sclerosing agent for the treatment of malignant pleural effusion and prevention of recurrent pleural effusions.

#### **CONTRAINDICATIONS**

Bleomycin for Injection is contraindicated in patients who have demonstrated a hypersensitive or an idiosyncratic reaction to it.

#### **WARNINGS**

Patients receiving bleomycin must be observed carefully and frequently during and after therapy. It should be used with extreme caution in patients with significant impairment of renal function or compromised pulmonary function.

Pulmonary toxicities occur in 10% of treated patients. In approximately 1%, the nonspecific pneumonitis induced by bleomycin progresses to pulmonary fibrosis and death. Although this is age and dose related, the toxicity is unpredictable. Frequent roentgenograms are recommended (see **ADVERSE REACTIONS: Pulmonary**).

A severe idiosyncratic reaction (similar to anaphylaxis) consisting of hypotension, mental confusion, fever, chills, and wheezing has been reported in approximately 1% of lymphoma patients treated with bleomycin. Since these reactions usually occur after the first or second dose, careful monitoring is essential after these doses (see **ADVERSE REACTIONS: Idiosyncratic Reactions**).

Renal or hepatic toxicity, beginning as a deterioration in renal or liver function tests, have been reported. These toxicities may occur at any time after initiation of therapy.

#### Usage in Pregnancy

Bleomycin can cause fetal harm when administered to a pregnant woman. It has been shown to be teratogenic in rats. Administration of intraperitoneal doses of 1.5 mg/kg/day to rats (about 1.6 times the recommended human dose on a unit/ $m^2$  basis) on days 6 to 15 of gestation caused skeletal malformations, shortened innominate artery and hydroureter. Bleomycin is abortifacient but not teratogenic in rabbits at intravenous doses of 1.2 mg/kg/day (about 2.4 times the recommended human dose on a unit/ $m^2$  basis) given on gestation days 6 to 18.

There have been no studies in pregnant women. If Bleomycin for Injection is used during pregnancy, or if the patient becomes pregnant while receiving this drug, the patient should be apprised of the potential hazard to the fetus. Women of childbearing potential should be advised to avoid becoming pregnant during therapy with Bleomycin for Injection.

#### **PRECAUTIONS**

#### General

Patients with creatinine clearance values of less than 50 mL/min should be treated with caution and their renal function should be carefully monitored during the administration of bleomycin. Lower doses of bleomycin may be required in these patients than those with normal renal function (see **CLINICAL PHARMACOLOGY** and **DOSAGE AND ADMINISTRATION**).

# Carcinogenesis, Mutagenesis, Impairment of Fertility

The carcinogenic potential of bleomycin in humans is unknown. A study in F344-type male rats demonstrated an increased incidence of nodular hyperplasia after induced lung carcinogenesis by nitrosamines, followed by treatment with bleomycin. In another study where the drug was administered to rats by subcutaneous injection at 0.35 mg/kg weekly (3.82 units/m² weekly or about 30% at the recommended human dose), necropsy findings included dose-related injection site fibrosarcomas as well as various renal tumors. Bleomycin has been shown to be mutagenic both *in vitro* and *in vivo*. The effects of bleomycin on fertility have not been studied.

#### **Pregnancy**

#### See WARNINGS.

# **Nursing Mothers**

It is not known whether the drug is excreted in human milk. Because many drugs are excreted in human milk and because of the potential for serious adverse reactions in nursing infants, it is recommended that nursing be discontinued by women receiving bleomycin therapy.

#### **Pediatric Use**

Safety and effectiveness of Bleomycin for Injection in pediatric patients have not been established.

#### **Geriatric Use**

In clinical trials, pulmonary toxicity was more common in patients older than 70 years than in younger patients (see **BOXED WARNING**, **WARNINGS**, and **ADVERSE REACTIONS: Pulmonary**). Other reported clinical experience has not identified other differences in responses between elderly and younger patients, but greater sensitivity of some older individuals cannot be ruled out.

Bleomycin is known to be substantially excreted by the kidney, and the risk of toxic reactions to this drug may be greater in patients with impaired renal function. Because elderly patients are more likely to have decreased renal function, care should be taken in dose selection, and it may be useful to monitor renal function.

# **ADVERSE REACTIONS**

# **Pulmonary**

The most serious side effects are pulmonary adverse reactions, occurring in approximately 10% of treated patients. The most frequent presentation is pneumonitis occasionally progressing to pulmonary fibrosis. Approximately 1% of patients treated have died of pulmonary fibrosis. Pulmonary toxicity is both dose and age related, being more common in patients over 70 years of age and in those receiving over 400 units total dose. This toxicity, however, is unpredictable and has been seen in young patients receiving low doses. Some published reports have suggested that the risk of pulmonary toxicity may be increased when bleomycin is used in combination with G-CSF (filgrastim) or other cytokines. However, randomized clinical studies completed to date have not demonstrated an increased risk of pulmonary complications in patients treated with bleomycin and G-CSF.

Because of lack of specificity of the clinical syndrome, the identification of patients with pulmonary toxicity due to bleomycin sulfate has been extremely difficult. The earliest

symptom associated with bleomycin sulfate pulmonary toxicity is dyspnea. The earliest sign is fine rales.

Radiographically, bleomycin-induced pneumonitis produces nonspecific patchy opacities, usually of the lower lung fields. The most common changes in pulmonary function tests are a decrease in total lung volume and a decrease in vital capacity. However, these changes are not predictive of the development of pulmonary fibrosis.

The microscopic tissue changes due to bleomycin toxicity include bronchiolar squamous metaplasia, reactive macrophages, atypical alveolar epithelial cells, fibrinous edema, and interstitial fibrosis. The acute stage may involve capillary changes and subsequent fibrinous exudation into alveoli producing a change similar to hyaline membrane formation and progressing to a diffuse interstitial fibrosis resembling the Hamman-Rich syndrome. These microscopic findings are nonspecific; eg similar changes are seen in radiation pneumonitis and pneumocystic pneumonitis.

To monitor the onset of pulmonary toxicity, roentgenograms of the chest should be taken every 1 to 2 weeks (see **WARNINGS**). If pulmonary changes are noted, treatment should be discontinued until it can be determined if they are drug related. Recent studies have suggested that sequential measurement of the pulmonary diffusion capacity for carbon monoxide (DL $_{\rm CO}$ ) during treatment with Bleomycin for Injection, USP may be an indicator of subclinical pulmonary toxicity. It is recommended that the DL $_{\rm CO}$  be monitored monthly if it is to be employed to detect pulmonary toxicities, and thus the drug should be discontinued when the DL $_{\rm CO}$  falls below 30% to 35% of the pretreatment value.

Because of bleomycin's sensitization of lung tissue, patients who have received bleomycin are at greater risk of developing pulmonary toxicity when oxygen is administered in surgery. While long exposure to very high oxygen concentrations is a known cause of lung damage, after bleomycin administration, lung damage can occur at lower concentrations that are usually considered safe. Suggested preventive measures are:

- Maintain FIO<sub>2</sub> at concentrations approximating that of room air (25%) during surgery and the postoperative period.
- Monitor carefully fluid replacement, focusing more on colloid administration rather than crystalloid.

Sudden onset of an acute chest pain syndrome suggestive of pleuropericarditis has been reported during Bleomycin for Injection infusions. Although each patient must be individually evaluated, further courses of Bleomycin for Injection do not appear to be contraindicated.

Pulmonary adverse events which may be related to the intrapleural administration of Bleomycin have been reported.

# **Idiosyncratic Reactions**

In approximately 1% of the lymphoma patients treated with Bleomycin for Injection, an idiosyncratic reaction, similar to anaphylaxis clinically, has been reported. The reaction may be immediate or delayed for several hours, and usually occurs after the first or second dose (see **WARNINGS**). It consists of hypotension, mental confusion, fever, chills, and wheezing. Treatment is symptomatic including volume expansion, pressor agents, antihistamines, and corticosteroids.

#### **Integument and Mucous Membranes**

These adverse reactions have been reported in approximately 50% of treated patients. They consist of erythema, rash, striae, vesiculation, hyperpigmentation, and tenderness of the skin. Hyperkeratosis, nail changes, alopecia, pruritus, and stomatitis have also been reported. It was necessary to discontinue bleomycin therapy in 2% of treated patients because of these toxicities.

Scleroderma-like skin changes have been reported.

Skin toxicity is a relatively late manifestation usually developing in the second and third week of treatment after 150 to 200 units of bleomycin have been administered and appears to be related to the cumulative dose.

Intrapleural administration of Bleomycin has been associated with local pain. Hypotension possibly requiring symptomatic treatment has been reported. Death has been reported in association with Bleomycin pleurodesis in seriously ill patients.

#### Other

Vascular toxicities coincident with the use of bleomycin in combination with other antineoplastic agents have been reported. The events are clinically heterogeneous and may include myocardial infarction, cerebrovascular accident, thrombotic microangiopathy (HUS), or cerebral arteritis. Various mechanisms have been proposed for these vascular complications. There are also reports of Raynaud's phenomenon occurring in patients treated with bleomycin in combination with vinblastine with or without cisplatin or, in a few cases, with bleomycin as a single agent. It is currently unknown if the cause of Raynaud's phenomenon in these cases is the disease, underlying vascular compromise, bleomycin, vinblastine, hypomagnesemia, or a combination of any of these factors.

Fever, chills, and vomiting have been reported. Anorexia and weight loss have been reported and may persist long after termination of this medication. Pain at tumor site, phlebitis, and other local reactions have been reported.

Malaise has been reported.

#### **DOSAGE AND ADMINISTRATION**

Because of the possibility of an anaphylactoid reaction, lymphoma patients should be treated with 2 units or less for the first 2 doses. If no acute reaction occurs, then the regular dosage schedule may be followed.

The following dose schedule is recommended:

**Squamous cell carcinoma, non-Hodgkin's lymphoma, testicular carcinoma -** 0.25 to 0.50 units/kg (10 to 20 units/m<sup>2</sup>) given intravenously, intramuscularly, or subcutaneously weekly or twice weekly.

**Hodgkin's Disease** - 0.25 to 0.50 units/kg (10 to 20 units/m<sup>2</sup>) given intravenously, intramuscularly, or subcutaneously weekly or twice weekly. After a 50% response, a maintenance dose of 1 unit daily or 5 units weekly intravenously or intramuscularly should be given.

Pulmonary toxicity of bleomycin appears to be dose-related with a striking increase when the total dose is over 400 units. Total doses over 400 units should be given with great caution.

Note: When Bleomycin for Injection is used in combination with other antineoplastic agents, pulmonary toxicities may occur at lower doses.

Improvement of Hodgkin's disease and testicular tumors is prompt and noted within 2 weeks. If no improvement is seen by this time, improvement is unlikely. Squamous cell cancers respond more slowly, sometimes requiring as long as 3 weeks before any improvement is noted.

**Malignant Pleural Effusion**—60 units administered as a single-dose bolus intrapleural injection (see **Administration: Intrapleural**).

# Use in Patients with Renal Insufficiency

The following dosing reductions are proposed for patients with creatinine clearance (CrCL) values of less than 50 mL/min:

| Patient CrCL | Bleomycin for Injection, USP |  |
|--------------|------------------------------|--|
| (mL/min)     | Dose (%)                     |  |
| 50 and above | 100                          |  |
| 40 to 50     | 70                           |  |
| 30 to 40     | 60                           |  |
| 20 to 30     | 55                           |  |
| 10 to 20     | 45                           |  |

5 to 10 40

CrCL can be estimated from the individual patient's measured serum creatinine (Scr) values using the Cockcroft and Gault formula:

Males  $CrCL = [weight x (140 - Age)]/(72 \times Scr)$ 

Females CrCL =  $0.85 \times [weight \times (140 - Age)]/(72 \times Scr)$ 

Where CrCL in mL/min/1.73m<sup>2</sup>, weight in kg, age in years, and Scr in mg/dL.

#### Administration

Bleomycin for Injection may be given by the intramuscular, intravenous, subcutaneous or intrapleural routes.

# **Administration Precautions**

Caution should be exercised when handling Bleomycin for injection. Procedures for proper handling and disposal of anticancer drugs should be utilized. Several guidelines on this subject have been published. To minimize the risk of dermal exposure, always wear impervious gloves when handling vials containing Bleomycin for injection. If Bleomycin for injection contacts the skin, immediately wash the skin thoroughly with soap and water. If contact with mucous membranes occurs, the membranes should be flushed immediately and thoroughly with water. More information is available in the references listed below.

#### Intramuscular or Subcutaneous

The Bleomycin for Injection, USP 15 units vial should be reconstituted with 1 to 5 mL of Sterile Water for Injection, USP, Sodium Chloride for Injection, 0.9%, USP, or Sterile Bacteriostatic Water for Injection, USP. The Bleomycin for Injection, USP 30 units vial should be reconstituted with 2 to 10 mL of the above diluents.

#### **Intravenous**

The contents of the 15 units or 30 units vial should be dissolved in 5 mL or 10 mL, respectively of Sodium Chloride for Injection, 0.9%, USP, and administered slowly over a period of 10 minutes.

# **Intrapleural**

Sixty units of Bleomycin are dissolved in 50 to 100 mL Sodium Chloride for Injection, 0.9%, USP, and administered through a thoracostomy tube following drainage of excess pleural fluid and confirmation of complete lung expansion. The literature suggests that successful pleurodesis is, in part, dependent upon complete drainage of the pleural fluid and reestablishment of negative intrapleural pressure prior to instillation of a sclerosing agent. Therefore, the amount of drainage from the chest tube should be as minimal as possible prior to instillation of Bleomycin. Although there is no conclusive evidence to support this contention, it is generally accepted that chest tube drainage should be less than 100 mL in a 24-hour period prior to sclerosis. However, Bleomycin instillation may be appropriate when drainage is between 100 to 300 mL under clinical conditions that necessitate sclerosis therapy. The thoracostomy tube is clamped after Bleomcyin instillation. The patient is moved from the supine to the left and right lateral positions several times during the next four hours. The clamp is then removed and suction reestablished. The amount of time the chest tube remains in place following sclerosis is dictated by the clinical situation.

The intrapleural injection of topical anesthetics or systemic narcotic analgesia is generally not required.

Parenteral drug products should be inspected visually for particulate matter and discoloration prior to administration, whenever solution and container permit.

#### **HOW SUPPLIED**

Bleomycin for Injection, USP contains sterile bleomycin sulfate equivalent to 15 units or 30 units of bleomycin.

| Unit of Sale | Concentration |
|--------------|---------------|

| NDC 61703-332-18                     | 15 units per vial |
|--------------------------------------|-------------------|
| Carton containing 1 single-dose vial |                   |
| NDC 61703-323-22                     | 30 units per vial |
| Carton containing 1 single-dose vial |                   |

# Stability

The sterile powder is stable under refrigeration 2°C to 8°C (36°F to 46°F) and should not be used after the expiration date is reached.

Bleomycin for Injection should not be reconstituted or diluted with 5% Dextrose Injection or other dextrose containing diluents. When reconstituted in 5% Dextrose Injection and analyzed by HPLC, Bleomycin for Injection demonstrates a loss of  $A_2$  and  $B_2$  potency that does not occur when Bleomycin for Injection is reconstituted in Sodium Chloride for Injection, 0.9%, USP.

Bleomycin for Injection, USP is stable for 24 hours at room temperature in Sodium Chloride.

#### **REFERENCES**

- NIOSH Alert: Preventing occupational exposures to antineoplastic and other hazardous drugs in healthcare settings. 2004. U.S. Department of Health and Human Services, Public Health Service, Centers for Disease Control and Prevention, National Institute for Occupational Safety and Health, DHHS (NIOSH) Publication No. 2004 165.
- OSHA Technical Manual, TED 1-0.15A, Section VI: Chapter 2. Controlling occupational exposure to hazardous drugs. OSHA, 1999. http://www.osha.gov/dts/osta/otm/otm vi/otm vi 2.html
- American Society of Health-System Pharmacists. ASHP guidelines on handling hazardous drugs. Am J Health-Syst Pharm. 2006; 63:1172-1193.
- Polovich M, White JM, Kelleher LO, eds. 2005. Chemotherapy and biotherapy guidelines and recommendations for practice. 2nd ed. Pittsburgh, PA: Oncology Nursing Society.

Distributed by Hospira Inc., Lake Forest, IL 60045, USA



LAB-1317-2.0

Revision: 04/2021

## PRINCIPAL DISPLAY PANEL - 30 Unit Vial Label

1 single-dose vial NDC 61703-323-22


Sterile Rx only

Bleomycin for Injection, USP 30 units per vial

For Intravenous, Intramuscular, Subcutaneous and Intrapleural Use

Caution: Cytotoxic -

Special Handling Procedures



# PRINCIPAL DISPLAY PANEL - 30 Unit Vial Carton

VIAL

Hospira

1 single-dose vial NDC 61703-323-22

Sterile

Bleomycin for Injection, USP

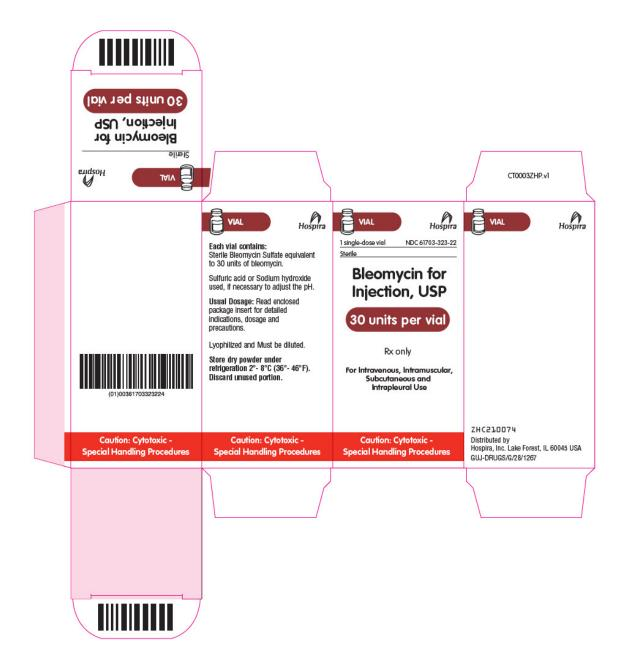
30 units per vial

Rx only

For Intravenous, Intramuscular, Subcutaneous and Intrapleural Use

Caution: Cytotoxic -

**Special Handling Procedures** 



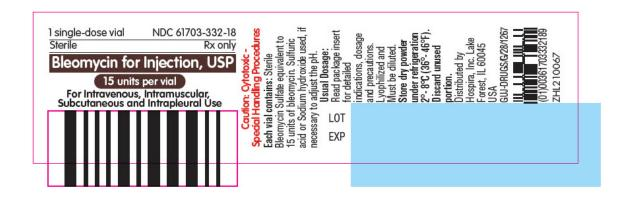
# PRINCIPAL DISPLAY PANEL - 15 Unit Vial Label

1 single-dose vial NDC 61703-332-18

Sterile Rx only

Bleomycin for Injection, USP 15 units per vial

For Intravenous, Intramuscular, Subcutaneous and Intrapleural Use



# PRINCIPAL DISPLAY PANEL - 15 Unit Vial Carton

VIAL

Hospira

1 single-dose vial NDC 61703-332-18

Sterile

Bleomycin for Injection, USP

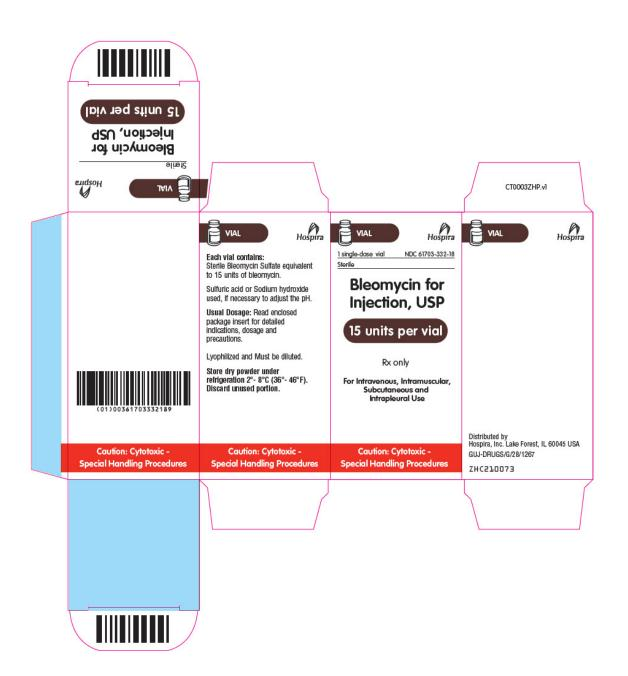
15 units per vial

Rx only

For Intravenous, Intramuscular, Subcutaneous and Intrapleural Use

Caution: Cytotoxic -

Special Handling Procedures



# **BLEOMYCIN**

bleomycin injection, powder, lyophilized, for solution

| Prod | luct | Information |
|------|------|-------------|
|      |      |             |

Product Type HUMAN PRESCRIPTION DRUG | Item Code (Source) | NDC:61703-323

**Route of Administration** INTRAMUSCULAR, INTRAVENOUS, SUBCUTANEOUS, INTRAPLEURAL

#### **Active Ingredient/Active Moiety**

Ingredient NameBasis of StrengthStrengthBLEOMYCIN SULFATE (UNII: 7DP3NTV15T) (BLEOMYCIN - UNII:40S1VHN69B)BLEOMYCIN30 [USP'U]

| <b>Inactive</b> | <b>Ingredients</b> |
|-----------------|--------------------|
|                 |                    |

| Ingredient Name                     | Strength |
|-------------------------------------|----------|
| SULFURIC ACID (UNII: O40UQP6WCF)    |          |
| SODIUM HYDROXIDE (UNII: 55X04QC32I) |          |

| Packaging |                      |   |                         |                       |
|-----------|----------------------|---|-------------------------|-----------------------|
| #         | Item Code            | Package Description   | Marketing Start<br>Date | Marketing End<br>Date |
| 1         | NDC:61703-<br>323-22 | 1 in 1 CARTON   | 04/10/2000              |                       |
| 1         |                      | 1 in 1 VIAL, SINGLE-DOSE; Type 0: Not a Combination Product |                         |                       |

| Marketing Information   |            |            |  |
|---|------------|------------|--|
| Marketing Application Number or Monograph Marketing Start Marketing End Category Citation Date Date |            |            |  |
| ANDA  | ANDA065031 | 04/10/2000 |  |
|   |            |            |  |

# **BLEOMYCIN**

bleomycin injection, powder, lyophilized, for solution

| Product Information     |  |                       |                   |
|-------------------------|--|-----------------------|-------------------|
| Product Type            | HUMAN PRESCRIPTION DRUG                                | Item Code<br>(Source) | NDC:61703-<br>332 |
| Route of Administration | INTRAMUSCULAR, INTRAVENOUS, SUBCUTANEOUS, INTRAPLEURAL |                       |                   |

# Active Ingredient/Active Moiety Ingredient Name BLEOMYCIN SULFATE (UNII: 7DP3NTV15T) (BLEOMYCIN - UNII:40S1VHN69B) BLEOMYCIN SULFATE (UNII: 7DP3NTV15T) (BLEOMYCIN - UNII:40S1VHN69B) BLEOMYCIN SULFATE (UNII: 7DP3NTV15T) (BLEOMYCIN - UNII:40S1VHN69B) BLEOMYCIN SULFATE (UNII: 7DP3NTV15T) (BLEOMYCIN - UNII:40S1VHN69B)

| Inactive Ingredients                |          |  |  |
|-------------------------------------|----------|--|--|
| Ingredient Name                     | Strength |  |  |
| SULFURIC ACID (UNII: O40UQP6WCF)    |          |  |  |
| SODIUM HYDROXIDE (UNII: 55X04QC32I) |          |  |  |

| P | Packaging            |   |                         |                       |
|---|----------------------|---|-------------------------|-----------------------|
| # | Item Code            | Package Description   | Marketing Start<br>Date | Marketing End<br>Date |
| 1 | NDC:61703-<br>332-18 | 1 in 1 CARTON   | 04/11/2000              |                       |
| 1 |                      | 1 in 1 VIAL, SINGLE-DOSE; Type 0: Not a Combination Product |                         |                       |

| Marketing Information   |            |            |  |
|---|------------|------------|--|
| Marketing Application Number or Monograph Marketing Start Marketing End Category Citation Date Date |            |            |  |
| ANDA  | ANDA065031 | 04/11/2000 |  |
|   |            |            |  |

# **Labeler -** Hospira, Inc. (141588017)

| Establishment                                |         |           |  |
|--|---------|-----------|--|
| Name   | Address | ID/FEI    | Business Operations  |
| Zydus Hospira<br>Oncology Private<br>Limited |         | 676190889 | ANALYSIS(61703-323, 61703-332), MANUFACTURE(61703-323, 61703-332), PACK(61703-323, 61703-332), LABEL(61703-323, 61703-332) |

Revised: 8/2022 Hospira, Inc.