JUBLIA- efinaconazole solution Bausch Health US LLC

HIGHLIGHTS OF PRESCRIBING INFORMATION

These highlights do not include all the information needed to use JUBLIA safely and effectively. See full prescribing information for JUBLIA.

JUBLIA® (efinaconazole) topical solution Initial U.S. Approval: 2014

----- INDICATIONS AND USAGE

JUBLIA is an azole antifungal indicated for the topical treatment of onychomycosis of the toenail(s) due to *Trichophyton rubrum* and *Trichophyton mentagrophytes*. (1)

------ DOSAGE AND ADMINISTRATION ------

- Apply JUBLIA to affected toenails once daily for 48 weeks using the integrated flow-through brush applicator. (2)
- When applying JUBLIA, ensure the toenail, the toenail folds, toenail bed, hyponychium, and the
 undersurface of the toenail plate, are completely covered. (2)
- For topical use only. Not for oral, ophthalmic, or intravaginal use. (2)

	DOSAGE FORMS AND STRENGTHS	
Solution: 10%. (3)		
	CONTRAINDICATIONS	
None. (4)	CONTINUISION	
	ADVERSE REACTIONS	

The most common adverse reactions (incidence >1%) were ingrown toenails, application site dermatitis, application site vesicles, and application site pain. (6.1)

To report SUSPECTED ADVERSE REACTIONS, contact Bausch Health US, LLC at 1-800-321-4576 or FDA at 1-800-FDA-1088 or www.fda.gov/medwatch.

See 17 for PATIENT COUNSELING INFORMATION and FDA-approved patient labeling.

Revised: 3/2022

FULL PRESCRIBING INFORMATION: CONTENTS*

- 1 INDICATIONS AND USAGE
- 2 DOSAGE AND ADMINISTRATION
- 3 DOSAGE FORMS AND STRENGTHS
- 4 CONTRAINDICATIONS
- 6 ADVERSE REACTIONS
 - 6.1 Clinical Trials Experience
 - 6.2 Postmarketing Experience

7 DRUG INTERACTIONS

8 USE IN SPECIFIC POPULATIONS

- 8.1 Pregnancy
- 8.2 Lactation
- 8.4 Pediatric Use
- 8.5 Geriatric Use

11 DESCRIPTION

12 CLINICAL PHARMACOLOGY

12.1 Mechanism of Action

- 12.2 Pharmacodynamics
- 12.3 Pharmacokinetics
- 12.4 Microbiology

13 NONCLINICAL TOXICOLOGY

13.1 Carcinogenesis, Mutagenesis, Impairment of Fertility

14 CLINICAL STUDIES

16 HOW SUPPLIED/STORAGE AND HANDLING

17 PATIENT COUNSELING INFORMATION

* Sections or subsections omitted from the full prescribing information are not listed.

FULL PRESCRIBING INFORMATION

1 INDICATIONS AND USAGE

JUBLIA (efinaconazole) topical solution, 10% is an azole antifungal indicated for the topical treatment of onychomycosis of the toenail(s) due to *Trichophyton rubrum* and *Trichophyton mentagrophytes*.

2 DOSAGE AND ADMINISTRATION

Apply JUBLIA to affected toenails once daily for 48 weeks, using the integrated flow-through brush applicator. When applying JUBLIA, ensure the toenail, the toenail folds, toenail bed, hyponychium, and the undersurface of the toenail plate, are completely covered.

JUBLIA is for topical use only and not for oral, ophthalmic, or intravaginal use.

3 DOSAGE FORMS AND STRENGTHS

JUBLIA (efinaconazole) topical solution, 10% contains 100 mg of efinaconazole in each gram of clear, colorless to pale yellow solution.

4 CONTRAINDICATIONS

None.

6 ADVERSE REACTIONS

6.1 Clinical Trials Experience

Because clinical trials are conducted under widely varying conditions, adverse reaction rates observed in the clinical trials of a drug cannot be directly compared to rates in the clinical trials of another drug and may not reflect the rates observed in practice.

In two clinical trials, 1227 subjects were treated with JUBLIA, 1161 for at least 24 weeks

and 780 for 48 weeks. Adverse reactions reported within 48 weeks of treatment and in at least 1% of subjects treated with JUBLIA and those reported in subjects treated with the vehicle are presented in **Table 1**.

Table 1: Adverse Reactions Reported by at Least 1% of Subjects Treated for up to 48 Weeks

Adverse	JUBLIA	Vehicle
Event, n (%)	N = 1227	N = 413
Ingrown toenail	28 (2.3%)	3 (0.7%)
Application site dermatitis	27 (2.2%)	1 (0.2%)
Application site vesicles	20 (1.6%)	0 (0.0%)
Application site pain	13 (1.1%)	1 (0.2%)

6.2 Postmarketing Experience

The following adverse reactions have been identified during post-approval use of JUBLIA. Because these reactions are reported voluntarily from a population of uncertain size, it is not always possible to estimate their frequency or establish a causal relationship to drug exposure.

General Disorders and Administration Site Conditions: Application site erythema and exfoliation

Skin and Subcutaneous Tissue Disorders: Onychomadesis, Nail discoloration

7 DRUG INTERACTIONS

In vitro studies have shown that JUBLIA, at therapeutic concentrations, neither inhibits nor induces cytochrome P450 (CYP450) enzymes.

8 USE IN SPECIFIC POPULATIONS

8.1 Pregnancy

Risk Summary

There are no available human data for the use of JUBLIA during pregnancy to inform any drug associated risks of major birth defects, miscarriage, or adverse maternal or fetal outcomes.

In animal reproduction studies, efinaconazole did not cause malformations or any harm to the fetus when administered to pregnant rabbits and rats during the period of organogenesis at subcutaneous doses up to 112 and 154 times, respectively, the Maximum Recommended Human Dose (MRHD) based on Area Under the Curve (AUC) comparisons. Embryolethality was observed only in rats in the presence of maternal toxicity at systemic exposures 559 times the MRHD based on AUC comparisons.

Subcutaneous efinaconazole administration to pregnant rats from the beginning of organogenesis through the end of lactation did not cause embryofetal toxicity or developmental effects at systemic exposures 17 times the MRHD based on AUC comparisons (see Data).

The background risk of major birth defects and miscarriage for the indicated population is unknown. However, the background risk in the U.S. general population of major birth defects is 2 to 4%, and of miscarriage is 15 to 20%, of clinically recognized pregnancies.

Data

Animal Data

Systemic embryofetal development studies were conducted in rats and rabbits. Subcutaneous doses of 2, 10 and 50 mg/kg/day efinaconazole were administered during the period of organogenesis (gestational days 6-16) to pregnant female rats. In the presence of maternal toxicity, embryofetal toxicity (increased embryofetal deaths, decreased number of live fetuses, and placental effects) was noted at 50 mg/kg/day (559 times the MRHD based on AUC comparisons). No embryofetal toxicity was noted at 10 mg/kg/day (112 times the MRHD based on AUC comparisons). No malformations were observed at 50 mg/kg/day (559 times the MRHD based on AUC comparisons).

Subcutaneous doses of 1, 5, and 10 mg/kg/day efinaconazole were administered during the period of organogenesis (gestational days 6-19) to pregnant female rabbits. In the presence of maternal toxicity, there was no embryofetal toxicity or malformations at 10 mg/kg/day (154 times the MRHD based on AUC comparisons).

In a pre- and postnatal development study in rats, subcutaneous doses of 1, 5 and 25 mg/kg/day efinaconazole were administered from the beginning of organogenesis (gestation day 6) through the end of lactation (lactation day 20). In the presence of maternal toxicity, embryofetal toxicity (increased prenatal pup mortality, reduced live litter sizes and increased postnatal pup mortality) was noted at 25 mg/kg/day. No embryofetal toxicity was noted at 5 mg/kg/day (17 times the MRHD based on AUC comparisons). No effects on postnatal development were noted at 25 mg/kg/day (89 times the MRHD based on AUC comparisons).

8.2 Lactation

Risk Summary

It is not known whether efinaconazole is excreted in human milk. After repeated subcutaneous administration, efinaconazole was detected in milk of nursing rats. Because many drugs are excreted in human milk, caution should be exercised when JUBLIA is administered to nursing women.

The developmental and health benefits of breastfeeding should be considered, along with the mother's clinical need for JUBLIA, and any potential adverse effects on the breastfed infant from JUBLIA.

8.4 Pediatric Use

The safety and effectiveness of JUBLIA were established in patients 6 years and older. Use of JUBLIA in these age groups is supported by evidence from well-controlled trials in adults with additional data from an open-label safety study in 60 pediatric subjects ages 6 to 17 (including a pharmacokinetic study in 17 subjects 12 years to less than 17 years

old) [see Clinical Pharmacology (12.3)]. Safety and effectiveness of JUBLIA in pediatric subjects under 6 years of age have not been established.

8.5 Geriatric Use

Of the total number of subjects in clinical trials of JUBLIA, 11.3% were 65 and over, while none were 75 and over. No overall differences in safety and effectiveness were observed between these subjects and younger subjects, and other reported clinical experience has not identified differences in responses between the elderly and the younger subjects, but greater sensitivity of some older individuals cannot be ruled out.

11 DESCRIPTION

JUBLIA (efinaconazole) topical solution, 10% is a clear, colorless to pale yellow solution for topical use. Each gram of JUBLIA contains 100 mg of efinaconazole. Efinaconazole is an azole antifungal with a chemical name of ((2R,3R)-2-(2,4-difluorophenyl)-3-(4-methylenepiperidin-1-yl)-1-(1H-1,2,4-triazol-1-yl) butan-2-ol). The structural formula for efinaconazole is represented below:

Molecular Formula: C₁₈H₂₂F₂N₄O Molecular Weight: 348.39

JUBLIA contains the following inactive ingredients: alcohol, anhydrous citric acid, butylated hydroxytoluene, C12-15 alkyl lactate, cyclomethicone, diisopropyl adipate, disodium edetate, and purified water.

12 CLINICAL PHARMACOLOGY

12.1 Mechanism of Action

JUBLIA topical solution is an azole antifungal [see Clinical Pharmacology (12.4)].

12.2 Pharmacodynamics

The pharmacodynamics of JUBLIA is unknown.

12.3 Pharmacokinetics

Systemic absorption of efinaconazole in 18 adult subjects with severe onychomycosis was determined after application of JUBLIA once daily for 28 days to patients' 10 toenails and 0.5 cm adjacent skin. The concentration of efinaconazole in plasma was determined at multiple time points over the course of 24-hour periods on days 1, 14, and 28. Efinaconazole mean \pm SD plasma C_{max} on Day 28 was 0.67 \pm 0.37 ng/mL and the mean \pm SD AUC was 12.15 \pm 6.91 ng*h/mL. The plasma concentration versus time profile at steady state was generally flat over a 24-hour dosing interval. In a separate study of healthy volunteers, the plasma half-life of efinaconazole following daily applications when applied to all 10 toenails for 7 days was 29.9 hours.

Specific Populations

Pediatric patients

PK of efinaconazole was assessed in 17 pediatric subjects 12 to <17 years of age with moderate to severe onychomycosis following application of JUBLIA once daily to all 10 toenails for 28 days.

The plasma concentrations of efinaconazole in pediatric subjects were relatively flat over a 24-hour dosing interval. The mean \pm SD plasma C_{max} and AUC_{0-24} for efinaconazole on Day 28 were 0.55 \pm 0.38 ng/mL and 11.4 \pm 7.68 h•ng/mL, respectively.

Drug Interactions

JUBLIA is considered a non-inhibitor of the CYP450 enzyme family. In in vitro studies using human liver microsomes, efinaconazole did not inhibit CYP1A2, CYP2A6, CYP2C8, CYP2C9, CYP2C19, CYP2D6, CYP2PE1 and CYP3A4 enzyme activities at expected clinical systemic concentrations. In vitro studies in human primary hepatocytes showed that efinaconazole did not induce CYP1A2 or CYP3A4 activities.

12.4 Microbiology

Mechanism of Action

Efinaconazole is an azole antifungal. Efinaconazole inhibits fungal lanosterol 14α -demethylase involved in the biosynthesis of ergosterol, a constituent of fungal cell membranes.

Activity In Vitro and In Vivo

Efinaconazole has been shown to be active against isolates of the following microorganisms, both in vitro and in clinical infections. Efinaconazole exhibits in vitro minimum inhibitory concentrations (MICs) of 0.06 mcg/mL or less against most (≥90%) isolates of the following microorganisms:

Trichophyton rubrum

Trichophyton mentagrophytes

Mechanism of Resistance

Efinaconazole drug resistance development was studied in vitro against T.

mentagrophytes, T. rubrum and C. albicans. Serial passage of fungal cultures in the presence of sub-growth inhibitory concentrations of efinaconazole increased the MIC by up to 4-fold. The clinical significance of these *in vitro* results is unknown.

13 NONCLINICAL TOXICOLOGY

13.1 Carcinogenesis, Mutagenesis, Impairment of Fertility

A 2-year dermal carcinogenicity study in mice was conducted with daily topical administration of 3%, 10% and 30% efinaconazole solution. Severe irritation was noted at the treatment site in all dose groups, which was attributed to the vehicle and confounded the interpretation of skin effects by efinaconazole. The high dose group was terminated at week 34 due to severe skin reactions. No drug-related neoplasms were noted at doses up to 10% efinaconazole solution (248 times the MRHD based on AUC comparisons).

Efinaconazole revealed no evidence of mutagenic or clastogenic potential based on the results of two in vitro genotoxicity tests (Ames assay and Chinese hamster lung cell chromosome aberration assay) and one in vivo genotoxicity test (mouse peripheral reticulocyte micronucleus assay).

No effects on fertility were observed in male and female rats that were administered subcutaneous doses up to 25 mg/kg/day efinaconazole (279 times the MRHD based on AUC comparisons) prior to and during early pregnancy. Efinaconazole delayed the estrous cycle in females at 25 mg/kg/day but not at 5 mg/kg/day (56 times MRHD based on AUC comparisons).

14 CLINICAL STUDIES

The safety and efficacy of once daily use of JUBLIA for the treatment of onychomycosis of the toenail were assessed in two 52-week prospective, multicenter, randomized, double-blind clinical trials in subjects 18 years and older (18 to 70 years of age) with 20% to 50% clinical involvement of the target toenail, without dermatophytomas or lunula (matrix) involvement. The trials compared 48 weeks of treatment with JUBLIA to the vehicle solution. The Complete Cure rate was assessed at Week 52 (4 weeks after completion of therapy). Complete cure was defined as 0% involvement of the target toenail (no clinical evidence of onychomycosis of the target toenail) in addition to Mycologic Cure, defined as both negative fungal culture and negative KOH. **Table 2** lists the efficacy results for trials 1 and 2.

Table 2: Efficacy Endpoints

	Trial 1		Trial 2	
	JUBLIA	JUBLIA Vehicle		Vehicle
	N = 656	N = 214	N = 580	N = 201
Complete	117	7	88	11
Cure ^a	17.8%	3.3%	15.2%	5.5%
Complete or	173	15	136	15
Almost	26.4%	7.0%	23.4%	7.5%
Complete				

Cure ^b				
Mycologic	362	36	310	34
Cure ^c	55.2%	16.8%	53.4%	16.9%

^a Complete cure defined as 0% clinical involvement of the target toenail plus negative KOH and negative culture.

16 HOW SUPPLIED/STORAGE AND HANDLING

JUBLIA (efinaconazole) topical solution, 10% is a clear, colorless to pale yellow solution supplied in a white plastic bottle with an integrated flow-through brush applicator as follows:

- 4 mL (NDC 0187-5400-04)
- 8 mL (NDC 0187-5400-08)

Storage and Handling Conditions:

Store at 20°C to 25°C (68°F to 77°F); excursions permitted to 15°C to 30°C (59°F to 86°F) [see USP Controlled Room Temperature].

- Solution is flammable; keep away from heat or flame.
- Protect from freezing.
- Keep out of reach of children.
- Keep bottle tightly closed.
- Store in upright position.

17 PATIENT COUNSELING INFORMATION

Advise the patient to read the FDA-approved patient labeling (Patient Information and Instructions for Use).

- JUBLIA is for external use only and is not for oral, ophthalmic, or intravaginal use. It is for use on toenails and immediately adjacent skin only.
- Apply JUBLIA once daily to clean dry toenails. Wait for at least 10 minutes after showering, bathing, or washing before applying.
- Use JUBLIA only on the affected toenails, as directed by your healthcare provider.
- Inform a healthcare professional if the area of application shows signs of persistent irritation (for example, redness, itching, swelling).
- The impact of nail polish or other cosmetic nail products on the efficacy of JUBLIA has not been evaluated.
- Flammable, avoid use near heat or open flame.

Distributed by:

Bausch Health US, LLC Bridgewater, NJ 08807 USA

Manufactured by:

Bausch Health Companies Inc.

b Complete or almost complete cure defined as ≤5% affected target toenail area involved and negative KOH and culture.

^c Mycologic cure defined as negative KOH and negative culture.

Laval, Quebec H7L 4A8, Canada

U.S. Patent Numbers: 7,214,506; 8,039,494; 8,486,978; 9,302,009; 9,566,272; 9,662,394; 9,861,698; 9,877,955; 10,105,444; 10,342,875; 10,478,601; 10,512,640; 10,828,293; 10,828,369; 10,864,274; and 11,213,519 JUBLIA is a trademark of Bausch Health Companies Inc. or its affiliates. © 2022 Bausch Health Companies Inc. or its affiliates

9462905

PATIENT INFORMATION

JUBLIA[®] (joo-blee-uh) (efinaconazole) topical solution, 10%

Important information: JUBLIA is for use on toenails and surrounding skin only. Do not use JUBLIA in your mouth, eyes, or vagina.

What is JUBLIA?

JUBLIA is a prescription medicine used to treat fungal infections of the toenails.

It is not known if JUBLIA is safe and effective for use in children under 6 years of age.

What should I tell my healthcare provider before using JUBLIA?

Before you use JUBLIA, tell your healthcare provider about all your medical conditions, including if you:

- are pregnant or plan to become pregnant. It is not known if JUBLIA can harm your unborn baby.
- are breastfeeding or plan to breastfeed. It is not known if JUBLIA passes into your breast milk.

Tell your healthcare provider about all the medicines you take, including prescription and over-the-counter medicines, vitamins, and herbal supplements.

How should I use JUBLIA?

See the "Instructions for Use" for detailed information about the right way to use JUBLIA.

- Use JUBLIA exactly as your healthcare provider tells you to use it.
- Apply JUBLIA to your affected toenails 1 time each day. Wait for at least 10 minutes after showering, bathing, or washing before applying JUBLIA.
- JUBLIA is used for 48 weeks.
- It is not known if the use of nail polish or other cosmetic nail products (such as gel nails or acrylic nails) will affect how JUBLIA works.

What should I avoid while using JUBLIA?

• JUBLIA is flammable. Avoid heat and flame while applying JUBLIA to your toenail.

What are the possible side effects of JUBLIA?

JUBLIA may cause irritation at the treated site. The most common side effects include: ingrown toenail, redness, itching, swelling, burning or stinging, blisters, and pain. Tell

your healthcare provider if you have any side effects that bother you or that do not go away.

These are not all the possible side effects of JUBLIA.

Call your doctor for medical advice about side effects. You may report side effects to the FDA at 1-800-FDA-1088.

How should I store JUBLIA?

- Store JUBLIA at room temperature, between 68°F to 77°F (20°C to 25°C). Do not freeze JUBLIA.
- Keep the bottle tightly closed and store in an upright position.
- JUBLIA is flammable. Keep away from heat and flame.

Keep JUBLIA and all medicines out of reach of children.

General information about the safe and effective use of JUBLIA

Medicines are sometimes prescribed for purposes other than those listed in a Patient Information leaflet. You can ask your pharmacist or healthcare provider for information about JUBLIA that is written for healthcare professionals. Do not use JUBLIA for a condition for which it was not prescribed. Do not give JUBLIA to other people, even if they have the same condition you have. It may harm them.

What are the ingredients in JUBLIA?

Active ingredients: efinaconazole

Inactive ingredients: alcohol, anhydrous citric acid, butylated hydroxytoluene, C12-15 alkyl lactate, cyclomethicone, diisopropyl adipate, disodium edetate, and purified water.

Distributed by: Bausch Health US, LLC, Bridgewater, NJ 08807 USA

Manufactured by: Bausch Health Companies Inc., Laval, Quebec H7L 4A8, Canada

U.S. Patent Numbers: 7,214,506; 8,039,494; 8,486,978; 9,302,009; 9,566,272; 9,662,394; 9,861,698; 9,877,955; 10,105,444; 10,342,875; 10,478,601; 10,512,640; 10,828,293; 10,828,369; 10,864,274; and 11,213,519 JUBLIA is a trademark of Bausch Health Companies Inc. or its affiliates.

© 2022 Bausch Health Companies Inc. or its affiliates

For more information, call 1-800-321-4576.

This Patient Information has been approved by the U.S. Food and Drug Administration.

Revised: 03/2022

9462905

INSTRUCTIONS FOR USE JUBLIA® (joo-blee-uh) (efinaconazole) topical solution, 10%

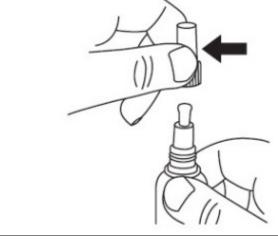
Important information: JUBLIA is for use on toenails and surrounding skin only. Do not use JUBLIA in your mouth, eyes or vagina.

Read this Instructions for Use that comes with JUBLIA before you start using it. Talk to your healthcare provider if you have any questions.

How to apply JUBLIA:

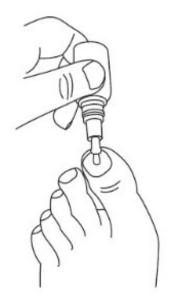
Your toenails should be clean and dry before you apply JUBLIA. Wait at least 10 minutes after showering, bathing, or washing before applying JUBLIA.

Step 1: Remove the cap from the IUBLIA bottle.



Step 2.Prepare JUBLIA for application.

 Hold the JUBLIA bottle upside down directly over the affected toenail and gently squeeze the bottle to moisten the entire brush with the solution.



Step 3. Apply JUBLIA

- 1. While holding the bottle upside down, use the moistened brush to apply JUBLIA by brushing it gently onto the affected toenail(s). **Gently** squeeze the JUBLIA bottle to moisten the brush if needed.
- 2. **Gently** spread JUBLIA over the entire toenail around the cuticle, folds of the skin next to the sides of the toenail, and underneath the end



of the toenail.

3. **Do not squeeze** bottle while spreading JUBLIA.

Do not press or rub the brush firmly against the toenail.

Step 4: For the big toenail, repeat Step 3 to apply JUBLIA a second time.



Step 5: After applying JUBLIA, the entire toenail and surrounding skin should be covered with the solution. Let the treated area dry completely before covering it with bedding, socks, or other clothing.

Step 6: Replace the cap tightly on the bottle.

Step 7: Wash your hands with soap and water after applying JUBLIA.

How should I store JUBLIA?

- Store JUBLIA at room temperature, between 68°F to 77°F (20°C to 25°C). Do not freeze JUBLIA.
- Keep the bottle tightly closed and store in an upright position.
- JUBLIA is flammable. Keep away from heat and flame.

Keep JUBLIA and all medicines out of the reach of children.

Distributed by: Bausch Health US, LLC, Bridgewater, NJ 08807 USA **Manufactured by:** Bausch Health Companies Inc., Laval, Quebec H7L 4A8, Canada U.S. Patent Numbers: 7,214,506; 8,039,494; 8,486,978; 9,302,009; 9,566,272; 9,662,394; 9,861,698; 9,877,955; 10,105,444; 10,342,875; 10,478,601; 10,512,640;

10,828,293; 10,828,369; 10,864,274; and 11,213,519 JUBLIA is a trademark of Bausch Health Companies Inc. or its affiliates. © 2022 Bausch Health Companies Inc. or its affiliates

This Instructions for Use has been approved by the Food and Drug Administration.

Revised 03/2022

9462905

REPRESENTATIVE PACKAGING

NDC 0187-5400-04

Rx only

JUBLIA®

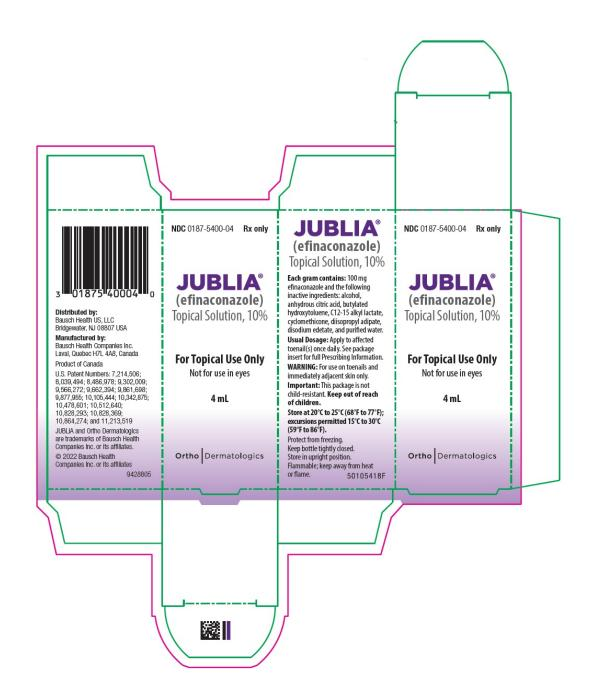
(efinaconazole) Topical Solution, 10%

For Topical Use Only

Not for use in eyes

4 mL

Ortho Dermatologics



JUBLIA

efinaconazole solution

Product Type	HUMAN PRESCRIPTION DRUG	Item Code (Source)	NDC:0187-5400
Route of Administration	TOPICAL		

Active Ingredient/Active Moiety

ingredient Name	basis of Strength	Strength
EFINACONAZOLE (UNII: J82SB7FXWB) (EFINACONAZOLE - UNII: J82SB7FXWB)	EFINACONAZ OLE	100 mg in 1 mL

Inactive Ingredients

Ingredient Name	Strength
ALCOHOL (UNII: 3K9958V90M)	
ANHYDROUS CITRIC ACID (UNII: XF417D3PSL)	
BUTYLATED HYDROXYTOLUENE (UNII: 1P9D0Z171K)	
C12-15 ALKYL LACTATE (UNII: GC844VRD7E)	
CYCLOMETHICONE (UNII: NMQ347994Z)	
DIISOPROPYL ADIPATE (UNII: P7E6YFV72X)	
EDETATE DISODIUM (UNII: 7FLD91C86K)	
WATER (UNII: 059QF0KO0R)	

P	Packaging			
#	Item Code	Package Description	Marketing Start Date	Marketing End Date
1	NDC:0187- 5400-04	1 in 1 CARTON	06/06/2014	
1		4 mL in 1 BOTTLE, WTH APPLICATOR; Type 0: Not a Combination Product		
2	NDC:0187- 5400-10	1 in 1 CARTON	06/06/2014	07/24/2019
2		4 mL in 1 BOTTLE, WTH APPLICATOR; Type 0: Not a Combination Product		
3	NDC:0187- 5400-08	1 in 1 CARTON	06/06/2014	
3		8 mL in 1 BOTTLE, WTH APPLICATOR; Type 0: Not a Combination Product		
4	NDC:0187- 5400-02	1 in 1 CARTON	12/17/2015	
4		2 mL in 1 BOTTLE, WTH APPLICATOR; Type 0: Not a Combination Product		

Marketing Information				
Marketing Category	Application Number or Monograph Citation	Marketing Start Date	Marketing End Date	
NDA	NDA203567	06/06/2014		

Labeler - Bausch Health US LLC (831922468)

Establishment					
Name	Address	ID/FEI	Business Operations		
Kaken Pharmaceutical Co., Ltd.		706296951	MANUFACTURE(0187-5400)		

Establishment			
Name	Address	ID/FEI	Business Operations
Bausch Health Companies Inc.		245141858	MANUFACTURE(0187-5400)

Revised: 3/2022 Bausch Health US LLC