#### PIOGLITAZONE- pioglitazone tablet NuCare Pharmaceuticals,Inc.

-----

#### **HIGHLIGHTS OF PRESCRIBING INFORMATION**

These highlights do not include all the information needed to use PIOGLITAZONE TABLETS safely and effectively. See full prescribing information for PIOGLITAZONE TABLETS.

#### **PIOGLITAZONE** tablets, for oral use

Initial U.S. Approval: 1999

#### WARNING: CONGESTIVE HEART FAILURE

See full prescribing information for complete boxed warning.

 Thiazolidinediones, including pioglitazone hydrochloride, cause or exacerbate congestive heart failure in some patients. (5.1) • After initiation of pioglitazone hydrochloride, and after dose increases, monitor patients carefully for signs and symptoms of heart failure (e.g., excessive, rapid weight gain, dyspnea, and/or edema). If heart failure develops, it should be managed according to current standards of care and discontinuation or dose reduction of pioglitazone hydrochloride must be considered. (5.1) Pioglitazone hydrochloride is not recommended in patients with symptomatic heart failure. (5.1) Initiation of pioglitazone hydrochloride in patients with established New York Heart Association (NYHA) Class III or IV heart failure is contraindicated. (4, 5.1) ------ INDICATIONS AND USAGE Pioglitazone tablets are a thiazolidinedione and an agonist for peroxisome proliferator-activated receptor (PPAR) gamma indicated as an adjunct to diet and exercise to improve glycemic control in adults with type 2 diabetes mellitus in multiple clinical settings. (1, 14) Important Limitations of Use: • Not for treatment of type 1 diabetes or diabetic ketoacidosis. (1) DOSAGE AND ADMINISTRATION Initiate pioglitazone tablets at 15 mg or 30 mg once daily. Limit initial dose to 15 mg once daily in patients with NYHA Class I or II heart failure. (2.1) • If there is inadequate glycemic control, the dose can be increased in 15 mg increments up to a maximum of 45 mg once daily. (2.1) Obtain liver tests before starting pioglitazone tablets. If abnormal, use caution when treating with pioglitazone tablets, investigate the probable cause, treat (if possible) and follow appropriately. Monitoring liver tests while on pioglitazone tablets is not recommended in patients without liver disease. (5.3) ------ DOSAGE FORMS AND STRENGTHS Tablets: 15 mg, 30 mg, and 45 mg (3) ------ CONTRAINDICATIONS ------Initiation in patients with established New York Heart Association (NYHA) Class III or IV heart failure [ see Boxed Warning]. (4) Use in patients with known hypersensitivity to pioglitazone or any other component of pioglitazone tablets. (4) ------WARNINGS AND PRECAUTIONS ------ Congestive heart failure: Fluid retention may occur and can exacerbate or lead to congestive heart failure. Combination use with insulin and use in congestive heart failure NYHA Class I and II may increase risk. Monitor patients for signs and symptoms. (5.1) Hypoglycemia: When used with insulin or an insulin secretagogue, a lower dose of the insulin or insulin

secretagogue may be needed to reduce the risk of hypoglycemia. (5.2) Hepatic effects: Postmarketing reports of hepatic failure, sometimes fatal. Causality cannot be • excluded. If liver injury is detected, promptly interrupt pioglitazone hydrochloride and assess patient for probable cause, then treat cause if possible, to resolution or stabilization. Do not restart pioglitazone hydrochloride if liver injury is confirmed and no alternate etiology can be found. (5.3) Bladder cancer: May increase the risk of bladder cancer. Do not use in patients with active bladder • cancer. Use caution when using in patients with a prior history of bladder cancer. (5.4) Edema: Dose-related edema may occur. (5.5) • Fractures: Increased incidence in female patients. Apply current standards of care for assessing and maintaining bone health. (5.6) Macular edema: Postmarketing reports. Recommend regular eye exams in all patients with diabetes . according to current standards of care with prompt evaluation for acute visual changes. (5.7) Macrovascular outcomes: There have been no clinical studies establishing conclusive evidence of • macrovascular risk reduction with pioglitazone hydrochloride. (5.8) ------ ADVERSE REACTIONS Most common adverse reactions ( $\geq$  5%) are upper respiratory tract infection, headache, sinusitis, myalgia, and pharyngitis. (6.1) To report SUSPECTED ADVERSE REACTIONS, contact TEVA USA, PHARMACOVIGILANCE at 1-888-838-2872 or FDA at 1-800-FDA-1088 or www.fda.gov/medwatch. ----- DRUG INTERACTIONS ------ Strong CYP2C8 inhibitors (e.g., gemfibrozil) increase pioglitazone concentrations. Limit pioglitazone dose to 15 mg daily. (2.3, 7.1) CYP2C8 inducers (e.g., rifampin) may decrease pioglitazone concentrations. (7.2) • • Topiramate may decrease pioglitazone concentrations. (7.3)

- Generalized and Males of Reproductive Potential: Advise premenopausal females of the potential for an
- unintended pregnancy. (8.3)
- Pediatrics: Not recommended for use in pediatric patients. (8.4)

#### See 17 for PATIENT COUNSELING INFORMATION and Medication Guide.

Revised: 12/2017

#### FULL PRESCRIBING INFORMATION: CONTENTS\* WARNING: CONGESTIVE HEART FAILURE

#### **1 INDICATIONS AND USAGE**

#### **2 DOSAGE AND ADMINISTRATION**

- 2.1 Recommendations for All Patients
- 2.2 Concomitant Use With an Insulin Secretagogue or Insulin
- 2.3 Concomitant Use With Strong CYP2C8 Inhibitors

#### **3 DOSAGE FORMS AND STRENGTHS**

#### **4 CONTRAINDICATIONS**

#### **5 WARNINGS AND PRECAUTIONS**

- 5.1 Congestive Heart Failure
- 5.2 Hypoglycemia
- 5.3 Hepatic Effects
- 5.4 Urinary Bladder Tumors
- 5.5 Edema
- 5.6 Fractures
- 5.7 Macular Edema
- 5.8 Macrovascular Outcomes

#### **6 ADVERSE REACTIONS**

6.1 Clinical Trials Experience

6.2 Postmarketing Experience

#### **7 DRUG INTERACTIONS**

- 7.1 Strong CYP2C8 Inhibitors
- 7.2 CYP2C8 Inducers
- 7.3 Topiramate

# **8 USE IN SPECIFIC POPULATIONS**

- 8.1 Pregnancy
- 8.2 Lactation
- 8.3 Females and Males of Reproductive Potential
- 8.4 Pediatric Use
- 8.5 Geriatric Use

# **10 OVERDOSAGE**

#### **11 DESCRIPTION**

# **12 CLINICAL PHARMACOLOGY**

- 12.1 Mechanism of Action
- 12.2 Pharmacodynamics
- 12.3 Pharmacokinetics

#### **13 NONCLINICAL TOXICOLOGY**

- 13.1 Carcinogenesis, Mutagenesis, Impairment of Fertility
- 13.2 Animal Toxicology and/or Pharmacology

#### **14 CLINICAL STUDIES**

- 14.1 Monotherapy
- 14.2 Combination Therapy

# 16 HOW SUPPLIED/STORAGE AND HANDLING

Storage

#### **17 PATIENT COUNSELING INFORMATION**

\* Sections or subsections omitted from the full prescribing information are not listed.

#### FULL PRESCRIBING INFORMATION

#### WARNING: CONGESTIVE HEART FAILURE

- Thiazolidinediones, including pioglitazone hydrochloride, cause or exacerbate congestive heart failure in some patients [ *see Warnings and Precautions ( 5.1)* ].
- After initiation of pioglitazone hydrochloride, and after dose increases, monitor patients carefully for signs and symptoms of heart failure (e.g., excessive, rapid weight gain, dyspnea, and/or edema). If heart failure develops, it should be managed according to current standards of care and discontinuation or dose reduction of pioglitazone hydrochloride must be considered.
- Pioglitazone hydrochloride is not recommended in patients with symptomatic heart failure.
- Initiation of pioglitazone hydrochloride in patients with established New York Heart Association (NYHA) Class III or IV heart failure is contraindicated [ see Contraindications ( 4) and Warnings and Precautions ( 5.1) ].

### **1 INDICATIONS AND USAGE**

#### Monotherapy and Combination Therapy

Pioglitazone tablets are indicated as an adjunct to diet and exercise to improve glycemic control in adults with type 2 diabetes mellitus in multiple clinical settings [ *see Clinical Studies (14)* ].

#### Important Limitations of Use

Pioglitazone tablets exert their antihyperglycemic effect only in the presence of endogenous insulin. Pioglitazone tablets should not be used to treat type 1 diabetes or diabetic ketoacidosis, as it would not be effective in these settings.

Use caution in patients with liver disease [ see Warnings and Precautions ( 5.3) ].

#### **2 DOSAGE AND ADMINISTRATION**

#### 2.1 Recommendations for All Patients

Pioglitazone tablets should be taken once daily and can be taken without regard to meals.

The recommended starting dose for patients without congestive heart failure is 15 mg or 30 mg once daily.

The recommended starting dose for patients with congestive heart failure (NYHA Class I or II) is 15 mg once daily.

The dose can be titrated in increments of 15 mg up to a maximum of 45 mg once daily based on glycemic response as determined by HbA1c.

After initiation of pioglitazone tablets or with dose increase, monitor patients carefully for adverse reactions related to fluid retention such as weight gain, edema, and signs and

symptoms of congestive heart failure [ *see Boxed Warning and Warnings and Precautions ( 5.5)* ].

Liver tests (serum alanine and aspartate aminotransferases, alkaline phosphatase, and total bilirubin) should be obtained prior to initiating pioglitazone tablets. Routine periodic monitoring of liver tests during treatment with pioglitazone tablets is not recommended in patients without liver disease. Patients who have liver test abnormalities prior to initiation of pioglitazone tablets or who are found to have abnormal liver tests while taking pioglitazone tablets should be managed as described under Warnings and Precautions [ *see Warnings and Precautions ( 5.3) and Clinical Pharmacology ( 12.3)* ].

# 2.2 Concomitant Use With an Insulin Secretagogue or Insulin

If hypoglycemia occurs in a patient coadministered pioglitazone tablets and an insulin secretagogue (e.g., sulfonylurea), the dose of the insulin secretagogue should be reduced.

If hypoglycemia occurs in a patient coadministered pioglitazone tablets and insulin, the dose of insulin should be decreased by 10% to 25%. Further adjustments to the insulin dose should be individualized based on glycemic response.

# 2.3 Concomitant Use With Strong CYP2C8 Inhibitors

Coadministration of pioglitazone tablets and gemfibrozil, a strong CYP2C8 inhibitor, increases pioglitazone exposure approximately 3-fold. Therefore, the maximum recommended dose of pioglitazone tablets is 15 mg daily when used in combination with gemfibrozil or other strong CYP2C8 inhibitors [*see Drug Interactions (7.1) and Clinical Pharmacology (12.3)*].

# **3 DOSAGE FORMS AND STRENGTHS**

Round tablet contains pioglitazone as follows:

- 15 mg: White to off-white, round convex tablets, debossed with "TEVA" on one side of the tablet and "7271" on the other side
- 30 mg: White to off-white, round flat tablets, debossed with "TEVA" on one side of the tablet and "7272" on the other side
- 45 mg: White to off-white, round flat tablets, debossed with "TEVA" on one side of the tablet and "7273" on the other side

# **4 CONTRAINDICATIONS**

- Initiation in patients with established NYHA Class III or IV heart failure [ *see* Boxed Warning].
- Use in patients with known hypersensitivity to pioglitazone or any other component of pioglitazone tablets.

# **5 WARNINGS AND PRECAUTIONS**

# 5.1 Congestive Heart Failure

Pioglitazone hydrochloride, like other thiazolidinediones, can cause dose-related fluid

retention when used alone or in combination with other antidiabetic medications and is most common when pioglitazone hydrochloride is used in combination with insulin. Fluid retention may lead to or exacerbate congestive heart failure. Patients should be observed for signs and symptoms of congestive heart failure. If congestive heart failure develops, it should be managed according to current standards of care and discontinuation or dose reduction of pioglitazone hydrochloride must be considered [ *see Boxed Warning, Contraindications ( 4), and Adverse Reactions ( 6.1)*].

# 5.2 Hypoglycemia

Patients receiving pioglitazone hydrochloride in combination with insulin or other antidiabetic medications (particularly insulin secretagogues such as sulfonylureas) may be at risk for hypoglycemia. A reduction in the dose of the concomitant antidiabetic medication may be necessary to reduce the risk of hypoglycemia [ *see Dosage and Administration ( 2.2)* ].

# 5.3 Hepatic Effects

There have been postmarketing reports of fatal and non-fatal hepatic failure in patients taking pioglitazone hydrochloride, although the reports contain insufficient information necessary to establish the probable cause. There has been no evidence of drug-induced hepatotoxicity in the pioglitazone hydrochloride controlled clinical trial database to date [ see Adverse Reactions (6.1)].

Patients with type 2 diabetes may have fatty liver disease or cardiac disease with episodic congestive heart failure, both of which may cause liver test abnormalities, and they may also have other forms of liver disease, many of which can be treated or managed. Therefore, obtaining a liver test panel (serum alanine aminotransferase [ALT], aspartate aminotransferase [AST], alkaline phosphatase, and total bilirubin) and assessing the patient is recommended before initiating pioglitazone hydrochloride therapy. In patients with abnormal liver tests, pioglitazone hydrochloride should be initiated with caution.

Measure liver tests promptly in patients who report symptoms that may indicate liver injury, including fatigue, anorexia, right upper abdominal discomfort, dark urine or jaundice. In this clinical context, if the patient is found to have abnormal liver tests (ALT greater than 3 times the upper limit of the reference range), pioglitazone hydrochloride treatment should be interrupted and investigation done to establish the probable cause. Pioglitazone hydrochloride should not be restarted in these patients without another explanation for the liver test abnormalities.

Patients who have serum ALT greater than three times the reference range with serum total bilirubin greater than two times the reference range without alternative etiologies are at risk for severe drug-induced liver injury, and should not be restarted on pioglitazone hydrochloride. For patients with lesser elevations of serum ALT or bilirubin and with an alternate probable cause, treatment with pioglitazone hydrochloride can be used with caution.

# 5.4 Urinary Bladder Tumors

Tumors were observed in the urinary bladder of male rats in the two-year carcinogenicity study [ *see Nonclinical Toxicology (13.1)* ]. In addition, during the three year PROactive clinical trial, 14 patients out of 2605 (0.54%) randomized to pioglitazone

hydrochloride and 5 out of 2633 (0.19%) randomized to placebo were diagnosed with bladder cancer. After excluding patients in whom exposure to study drug was less than one year at the time of diagnosis of bladder cancer, there were 6 (0.23%) cases on pioglitazone hydrochloride and two (0.08%) cases on placebo. After completion of the trial, a large subset of patients was observed for up to 10 additional years, with little additional exposure to pioglitazone hydrochloride. During the 13 years of both PROactive and observational follow-up, the occurrence of bladder cancer did not differ between patients randomized to pioglitazone hydrochloride or placebo (HR = 1.00; [95% CI: 0.59 to 1.72]).

Findings regarding the risk of bladder cancer in patients exposed to pioglitazone hydrochloride vary among observational studies; some did not find an increased risk of bladder cancer associated with pioglitazone hydrochloride, while others did.

A large prospective 10-year observational cohort study conducted in the United States found no statistically significant increase in the risk of bladder cancer in diabetic patients ever exposed to pioglitazone hydrochloride, compared to those never exposed to pioglitazone hydrochloride (HR = 1.06 [95% CI 0.89 to 1.26]).

A retrospective cohort study conducted with data from the United Kingdom found a statistically significant association between ever exposure to pioglitazone hydrochloride and bladder cancer (HR: 1.63; [95% CI: 1.22 to 2.19]).

Associations between cumulative dose or cumulative duration of exposure to pioglitazone hydrochloride and bladder cancer were not detected in some studies including the 10-year observational study in the U.S., but were in others. Inconsistent findings and limitations inherent in these and other studies preclude conclusive interpretations of the observational data.

Pioglitazone hydrochloride may be associated with an increase in the risk of urinary bladder tumors. There are insufficient data to determine whether pioglitazone is a tumor promoter for urinary bladder tumors.

Consequently, pioglitazone hydrochloride should not be used in patients with active bladder cancer and the benefits of glycemic control versus unknown risks for cancer recurrence with pioglitazone hydrochloride should be considered in patients with a prior history of bladder cancer.

# 5.5 Edema

In controlled clinical trials, edema was reported more frequently in patients treated with pioglitazone hydrochloride than in placebo-treated patients and is dose-related [ *see Adverse Reactions ( 6.1)* ]. In postmarketing experience, reports of new onset or worsening edema have been received.

Pioglitazone hydrochloride should be used with caution in patients with edema. Because thiazolidinediones, including pioglitazone hydrochloride, can cause fluid retention, which can exacerbate or lead to congestive heart failure, pioglitazone hydrochloride should be used with caution in patients at risk for congestive heart failure. Patients treated with pioglitazone hydrochloride should be monitored for signs and symptoms of congestive heart failure [ *see Boxed Warning, Warnings and Precautions ( 5.1) and Patient Counseling Information ( 17)* ].

# 5.6 Fractures

In PROactive (the Prospective Pioglitazone Clinical Trial in Macrovascular Events), 5238 patients with type 2 diabetes and a history of macrovascular disease were randomized to pioglitazone hydrochloride (N = 2605), force-titrated up to 45 mg daily or placebo (N = 2633) in addition to standard of care. During a mean follow-up of 34.5 months, the incidence of bone fracture in females was 5.1% (44/870) for pioglitazone hydrochloride versus 2.5% (23/905) for placebo. This difference was noted after the first year of treatment and persisted during the course of the study. The majority of fractures observed in female patients were nonvertebral fractures including lower limb and distal upper limb. No increase in the incidence of fracture was observed in men treated with pioglitazone hydrochloride (1.7%) versus placebo (2.1%). The risk of fracture should be considered in the care of patients, especially female patients, treated with pioglitazone hydrochloride to should be given to assessing and maintaining bone health according to current standards of care.

# 5.7 Macular Edema

Macular edema has been reported in postmarketing experience in diabetic patients who were taking pioglitazone hydrochloride or another thiazolidinedione. Some patients presented with blurred vision or decreased visual acuity, but others were diagnosed on routine ophthalmologic examination.

Most patients had peripheral edema at the time macular edema was diagnosed. Some patients had improvement in their macular edema after discontinuation of the thiazolidinedione.

Patients with diabetes should have regular eye exams by an ophthalmologist according to current standards of care. Patients with diabetes who report any visual symptoms should be promptly referred to an ophthalmologist, regardless of the patient's underlying medications or other physical findings [*see Adverse Reactions ( 6.1)*].

# 5.8 Macrovascular Outcomes

There have been no clinical studies establishing conclusive evidence of macrovascular risk reduction with pioglitazone hydrochloride.

# **6 ADVERSE REACTIONS**

The following serious adverse reactions are discussed elsewhere in the labeling:

- Congestive heart failure [ see Boxed Warning and Warnings and Precautions ( 5.1) ]
- Edema [ see Warnings and Precautions ( 5.5) ]
- Fractures [ see Warnings and Precautions ( 5.6) ]

# 6.1 Clinical Trials Experience

Because clinical trials are conducted under widely varying conditions, adverse reaction rates observed in the clinical trials of a drug cannot be directly compared to rates in the clinical trials of another drug and may not reflect the rates observed in practice.

Over 8500 patients with type 2 diabetes have been treated with pioglitazone hydrochloride in randomized, double-blind, controlled clinical trials, including 2605 patients with type 2 diabetes and macrovascular disease treated with pioglitazone hydrochloride in the PROactive clinical trial. In these trials, over 6000 patients have been treated with pioglitazone hydrochloride for six months or longer, over 4500 patients have been treated with pioglitazone hydrochloride for one year or longer, and over 3000 patients have been treated with pioglitazone hydrochloride for at least two years.

In six pooled 16 to 26 week placebo-controlled monotherapy and 16 to 24 week add-on combination therapy trials, the incidence of withdrawals due to adverse events was 4.5% for patients treated with pioglitazone hydrochloride and 5.8% for comparator-treated patients. The most common adverse events leading to withdrawal were related to inadequate glycemic control, although the incidence of these events was lower (1.5%) with pioglitazone hydrochloride than with placebo (3.0%).

In the PROactive trial, the incidence of withdrawals due to adverse events was 9.0% for patients treated with pioglitazone hydrochloride and 7.7% for placebo-treated patients. Congestive heart failure was the most common serious adverse event leading to withdrawal occurring in 1.3% of patients treated with pioglitazone hydrochloride and 0.6% of patients treated with placebo.

#### Common Adverse Events: 16 to 26 Week Monotherapy Trials

A summary of the incidence and type of common adverse events reported in three pooled 16 to 26 week placebo-controlled monotherapy trials of pioglitazone hydrochloride is provided in **Table 1**. Terms that are reported represent those that occurred at an incidence of > 5% and more commonly in patients treated with pioglitazone hydrochloride than in patients who received placebo. None of these adverse events were related to pioglitazone hydrochloride dose.

#### Table 1: Three Pooled 16 to 26 Week Placebo-Controlled Clinical Trials of Pioglitazone Hydrochloride Monotherapy: Adverse Events Reported at an Incidence > 5% and More Commonly in Patients Treated With Pioglitazone Hydrochloride Than in Patients Treated With Placebo

| % of Patients                     |         |                            |
|-----------------------------------|---------|----------------------------|
|                                   | Placebo | Pioglitazone Hydrochloride |
|                                   | N = 259 | N = 606                    |
| Upper Respiratory Tract Infection | 8.5     | 13.2                       |
| Headache                          | 6.9     | 9.1                        |
| Sinusitis                         | 4.6     | 6.3                        |
| Myalgia                           | 2.7     | 5.4                        |
| Pharyngitis                       | 0.8     | 5.1                        |

Common Adverse Events: 16 to 24 Week Add-on Combination Therapy Trials

A summary of the overall incidence and types of common adverse events reported in trials of pioglitazone hydrochloride add-on to sulfonylurea is provided in **Table 2**. Terms that are reported represent those that occurred at an incidence of > 5% and more commonly with the highest tested dose of pioglitazone hydrochloride.

# Table 2: 16 to 24 Week Clinical Trials of Pioglitazone Hydrochloride Add-on toSulfonylurea

|                                                                           | Pioglitazone 30<br>Placebo + Sulf |                                      | Patients Treated with<br>in Patients Treated with      |
|---------------------------------------------------------------------------|-----------------------------------|--------------------------------------|--------------------------------------------------------|
|                                                                           | % of Patients                     |                                      |                                                        |
|                                                                           | Placebo +<br>Sulfonylurea         | Pioglitazone 15 mg +<br>Sulfonylurea | Pioglitazone 30 mg +<br>Sulfonylurea                   |
|                                                                           | N = 187                           | N = 184                              | N = 189                                                |
| Edema                                                                     | 2.1                               | 1.6                                  | 12.7                                                   |
| Headache                                                                  | 3.7                               | 4.3                                  | 5.3                                                    |
| Flatulence                                                                | 0.5                               | 2.7                                  | 6.3                                                    |
| Weight<br>Increased                                                       | 0                                 | 2.7                                  | 5.3                                                    |
|                                                                           | Treated with F<br>% of Patients   | Pioglitazone 30 mg + Sulf            |                                                        |
|                                                                           | <b>Pioglitazone 3</b><br>N = 351  | 0 mg + Sulfonylurea                  | <b>Pioglitazone 45 mg +</b><br>Sulfonylurea<br>N = 351 |
| Hypoglycemi                                                               | a13.4                             |                                      | 15.7                                                   |
| Edema                                                                     | 10.5                              |                                      |                                                        |
| Upper                                                                     | 12.3                              |                                      | 23.1                                                   |
| Respiratory<br>Tract                                                      | 12.3                              |                                      | 23.1<br>14.8                                           |
| Respiratory<br>Tract<br>Infection<br>Weight<br>Increased<br>Urinary Tract | 9.1                               |                                      |                                                        |

Note: The preferred terms of edema peripheral, generalized edema, pitting edema and fluid retention were combined to form the aggregate term of "edema."

A summary of the overall incidence and types of common adverse events reported in trials of pioglitazone hydrochloride add-on to metformin is provided in **Table 3**. Terms that are reported represent those that occurred at an incidence of > 5% and more commonly with the highest tested dose of pioglitazone hydrochloride.

# Table 3: 16 to 24 Week Clinical Trials of Pioglitazone Hydrochloride Add-on toMetformin

| 5% of Patients and More C                          | ed Trial Adverse Events Reported in ><br>ommonly in Patients Treated with<br>+ Metformin than in Patients Treated |  |  |
|----------------------------------------------------|-------------------------------------------------------------------------------------------------------------------|--|--|
| Placebo + Metformin Pioglitazone 30 mg + Metformin |                                                                                                                   |  |  |
| $N = 160 \qquad \qquad N = 168$                    |                                                                                                                   |  |  |

| Edema                                      | 2.5                                                                                                                                                                                                                                   | 6.0                                              |  |  |
|--------------------------------------------|---------------------------------------------------------------------------------------------------------------------------------------------------------------------------------------------------------------------------------------|--------------------------------------------------|--|--|
| Headache                                   | 1.9                                                                                                                                                                                                                                   | 6.0                                              |  |  |
|                                            | 24 Week Non-Controlled Double-Blind Trial Adverse Events<br>Reported in > 5% of Patients and More Commonly in Patients<br>Treated with Pioglitazone 45 mg + Metformin than in Patients<br>Treated with Pioglitazone 30 mg + Metformin |                                                  |  |  |
|                                            | <mark>% of Patients</mark><br><b>Pioglitazone 30 mg + Metformin</b><br>N = 411                                                                                                                                                        | <b>Pioglitazone 45 mg + Metformin</b><br>N = 416 |  |  |
| Upper<br>Respiratory<br>Tract<br>Infection | 12.4                                                                                                                                                                                                                                  | 13.5                                             |  |  |
| Edema                                      | 5.8                                                                                                                                                                                                                                   | 13.9                                             |  |  |
| Headache                                   | 5.4                                                                                                                                                                                                                                   | 5.8                                              |  |  |
| Weight<br>Increased                        | 2.9                                                                                                                                                                                                                                   | 6.7                                              |  |  |

Note: The preferred terms of edema peripheral, generalized edema, pitting edema and fluid retention were combined to form the aggregate term of "edema."

Table 4 summarizes the incidence and types of common adverse events reported in trials of pioglitazone hydrochloride add-on to insulin. Terms that are reported represent those that occurred at an incidence of > 5% and more commonly with the highest tested dose of pioglitazone hydrochloride.

#### Table 4: 16 to 24 Week Clinical Trials of Pioglitazone Hydrochloride Add-on to Insulin

|                                         | 5% of Patients                  | s and More Commonly in<br>0 mg + Insulin than in Pa |                                                   |
|-----------------------------------------|---------------------------------|-----------------------------------------------------|---------------------------------------------------|
|                                         | Placebo +<br>Insulin<br>N = 187 | Pioglitazone 15 mg +<br>Insulin<br>N = 191          | <b>Pioglitazone 30 mg +</b><br>Insulin<br>N = 188 |
| Hypoglycemia                            | 4.8                             | 7.9                                                 | 15.4                                              |
| Edema                                   | 7.0                             | 12.6                                                | 17.6                                              |
| Upper<br>Respiratory<br>Tract Infection | 9.6                             | 8.4                                                 | 14.9                                              |
| Headache                                | 3.2                             | 3.1                                                 | 6.9                                               |
| Weight<br>Increased                     | 0.5                             | 5.2                                                 | 6.4                                               |
| Back Pain                               | 4.3                             | 2.1                                                 | 5.3                                               |
| Dizziness                               | 3.7                             | 2.6                                                 | 5.3                                               |
| Flatulence                              | 1.6                             | 3.7                                                 | 5.3                                               |
|                                         | 24 Week Non-                    | Controlled Double-Blind                             | Trial Adverse Events                              |

|                                              | Reported in > 5% of Patients and More Commonly in Patients<br>Treated with Pioglitazone 45 mg + Insulin than in Patients<br>Treated with Pioglitazone 30 mg + Insulin |                                                   |  |
|----------------------------------------------|-----------------------------------------------------------------------------------------------------------------------------------------------------------------------|---------------------------------------------------|--|
|                                              | % of Patients<br>Pioglitazone 30 mg + Insulin<br>N = 345                                                                                                              | <b>Pioglitazone 45 mg +</b><br>Insulin<br>N = 345 |  |
| Hypoglycemia                                 | 43.5                                                                                                                                                                  | 47.8                                              |  |
| Edema                                        | 22.0                                                                                                                                                                  | 26.1                                              |  |
| Weight<br>Increased                          | 7.2                                                                                                                                                                   | 13.9                                              |  |
| Urinary Tract<br>Infection                   | 4.9                                                                                                                                                                   | 8.7                                               |  |
| Diarrhea                                     | 5.5                                                                                                                                                                   | 5.8                                               |  |
| Back Pain                                    | 3.8                                                                                                                                                                   | 6.4                                               |  |
| Blood Creatine<br>Phosphokinase<br>Increased |                                                                                                                                                                       | 5.5                                               |  |
| Sinusitis                                    | 4.6                                                                                                                                                                   | 5.5                                               |  |
| Hypertension                                 | 4.1                                                                                                                                                                   | 5.5                                               |  |

Note: The preferred terms of edema peripheral, generalized edema, pitting edema and fluid retention were combined to form the aggregate term of "edema."

A summary of the overall incidence and types of common adverse events reported in the PROactive trial is provided in **Table 5**. Terms that are reported represent those that occurred at an incidence of > 5% and more commonly in patients treated with pioglitazone hydrochloride than in patients who received placebo.

#### Table 5: PROactive Trial: Incidence and Types of Adverse Events Reported in > 5% of Patients Treated With Pioglitazone Hydrochloride and More Commonly Than Placebo

|                   | % of Patients |                            |  |  |
|-------------------|---------------|----------------------------|--|--|
|                   | Placebo       | Pioglitazone Hydrochloride |  |  |
|                   | N = 2633      | N = 2605                   |  |  |
| Hypoglycemia      | 18.8          | 27.3                       |  |  |
| Edema             | 15.3          | 26.7                       |  |  |
| Cardiac Failure   | 6.1           | 8.1                        |  |  |
| Pain in Extremity | 5.7           | 6.4                        |  |  |
| Back Pain         | 5.1           | 5.5                        |  |  |
| Chest Pain        | 5.0           | 5.1                        |  |  |

Mean duration of patient follow-up was 34.5 months.

#### **Congestive Heart Failure**

A summary of the incidence of adverse events related to congestive heart failure is provided in **Table 6** for the 16 to 24 week add-on to sulfonylurea trials, for the 16 to 24

week add-on to insulin trials, and for the 16 to 24 week add-on to metformin trials. None of the events were fatal.

# Table 6: Treatment-Emergent Adverse Events of Congestive Heart Failure(CHF)

|                                                      | Number (%)                                   | of Patients                         |                         |                                                  |                                               |
|------------------------------------------------------|----------------------------------------------|-------------------------------------|-------------------------|--------------------------------------------------|-----------------------------------------------|
|                                                      |                                              |                                     |                         | Non-Controlled Double-<br>Blind Trial (24 weeks) |                                               |
|                                                      | <b>Placebo +<br/>Sulfonylurea</b><br>N = 187 | 15 mg +<br>Sulfonylurea             | 30 mg +<br>Sulfonylurea | Sulfonylurea                                     | 45 mg +                                       |
| At least one<br>congestive<br>heart failure<br>event | 2 (1.1%)                                     | 0                                   | 0                       | 1 (0.3%)                                         | 6 (1.7%)                                      |
| Hospitalized                                         | 2 (1.1%)                                     | 0                                   | 0                       | 0                                                | 2 (0.6%)                                      |
| Patients Tre<br>Insulin                              | ated with Piog                               | -                                   | rochloride or           | Placebo Add                                      | ed on to                                      |
|                                                      | Placebo-Cor                                  | Placebo-Controlled Trial (16 weeks) |                         | Non-Controlled Double-<br>Blind Trial (24 weeks) |                                               |
|                                                      | Placebo +<br>Insulin<br>N = 187              | 15 mg +<br>Insulin                  | 30 mg +<br>Insulin      | Insulin                                          | Pioglitazone<br>45 mg +<br>Insulin<br>N = 345 |

|                                                      | Placebo-Co                             | Placebo-Controlled Trial (16 weeks) |                    |          | Blind Trial (24 weeks)                        |  |
|------------------------------------------------------|----------------------------------------|-------------------------------------|--------------------|----------|-----------------------------------------------|--|
|                                                      | <b>Placebo +</b><br>Insulin<br>N = 187 | 15 mg +                             | 30 mg +<br>Insulin | Insulin  | Pioglitazone<br>45 mg +<br>Insulin<br>N = 345 |  |
| At least one<br>congestive<br>heart failure<br>event | 0                                      | 2 (1.0%)                            | 2 (1.1%)           | 3 (0.9%) | 5 (1.4%)                                      |  |
| Hospitalized                                         | 0                                      | 2 (1.0%)                            | 1 (0.5%)           | 1 (0.3%) | 3 (0.9%)                                      |  |

Patients Treated with Pioglitazone Hydrochloride or Placebo Added on to Metformin

|                                                      | Number (%) of Patients                |          |                                                  |                                                 |  |
|------------------------------------------------------|---------------------------------------|----------|--------------------------------------------------|-------------------------------------------------|--|
|                                                      | Placebo-(ontrolled Irial (16 Weeks)   |          | Non-Controlled Double-<br>Blind Trial (24 weeks) |                                                 |  |
|                                                      | <b>Placebo + Metformin</b><br>N = 160 | 30 mg +  | Metformin                                        | Pioglitazone<br>45 mg +<br>Metformin<br>N = 416 |  |
| At least one<br>congestive<br>heart failure<br>event | 0                                     | 1 (0.6%) | 0                                                | 1 (0.2%)                                        |  |
| Hospitalized                                         | 0                                     | 1 (0.6%) | 0                                                | 1 (0.2%)                                        |  |

Patients with type 2 diabetes and NYHA class II or early class III congestive heart failure were randomized to receive 24 weeks of double-blind treatment with either pioglitazone at daily doses of 30 mg to 45 mg (n = 262) or glyburide at daily doses of 10 mg to 15 mg (n = 256). A summary of the incidence of adverse events related to congestive heart failure reported in this study is provided in **Table 7**.

# Table 7: Treatment-Emergent Adverse Events of Congestive Heart Failure(CHF) in Patients With NYHA Class II or III Congestive Heart Failure TreatedWith Pioglitazone Hydrochloride or Glyburide

|                                                              | Number (%) of Subjects                           |                             |
|--------------------------------------------------------------|--------------------------------------------------|-----------------------------|
|                                                              | <b>Pioglitazone<br/>Hydrochloride</b><br>N = 262 | <b>Glyburide</b><br>N = 256 |
| Death due to cardiovascular causes (adjudicated)             | 5 (1.9%)                                         | 6 (2.3%)                    |
| Overnight hospitalization for worsening CHF<br>(adjudicated) | 26 (9.9%)                                        | 12 (4.7%)                   |
| Emergency room visit for CHF (adjudicated)                   | 4 (1.5%)                                         | 3 (1.2%)                    |
| Patients experiencing CHF progression during study           | 35 (13.4%)                                       | 21 (8.2%)                   |

Congestive heart failure events leading to hospitalization that occurred during the PROactive trial are summarized in **Table 8**.

# Table 8: Treatment-Emergent Adverse Events of Congestive Heart Failure(CHF) in PROactive Trial

|                                                             | Number (%) of Patients |                                                   |  |
|-------------------------------------------------------------|------------------------|---------------------------------------------------|--|
|                                                             |                        | <b>Pioglitazone<br/>Hydrochloride</b><br>N = 2605 |  |
| At least one hospitalized congestive heart failure<br>event | 108<br>(4.1%)          | 149 (5.7%)                                        |  |
| Fatal                                                       | 22 (0.8%)              | 25 (1.0%)                                         |  |
| Hospitalized, nonfatal                                      | 86 (3.3%)              | 124 (4.7%)                                        |  |

#### Cardiovascular Safety

In the PROactive trial, 5238 patients with type 2 diabetes and a history of macrovascular disease were randomized to pioglitazone hydrochloride (N = 2605), force-titrated up to 45 mg daily or placebo (N = 2633) in addition to standard of care. Almost all patients (95%) were receiving cardiovascular medications (beta blockers, ACE inhibitors, angiotensin II receptor blockers, calcium channel blockers, nitrates, diuretics, aspirin, statins and fibrates). At baseline, patients had a mean age of 62 years, mean duration of diabetes of 9.5 years, and mean HbA1c of 8.1%. Mean duration of follow-up was 34.5 months.

The primary objective of this trial was to examine the effect of pioglitazone hydrochloride on mortality and macrovascular morbidity in patients with type 2 diabetes mellitus who were at high risk for macrovascular events. The primary efficacy variable was the time to the first occurrence of any event in a cardiovascular composite endpoint that included all-cause mortality, nonfatal myocardial infarction (MI) including silent MI, stroke, acute coronary syndrome, cardiac intervention including coronary artery bypass grafting or percutaneous intervention, major leg amputation above the ankle, and bypass surgery or revascularization in the leg. A total of 514 (19.7%) patients treated with pioglitazone hydrochloride and 572 (21.7%) placebo-treated patients experienced at least one event from the primary composite endpoint (hazard ratio 0.90; 95% Confidence Interval: 0.80, 1.02; p = 0.10).

Although there was no statistically significant difference between pioglitazone hydrochloride and placebo for the three- year incidence of a first event within this composite, there was no increase in mortality or in total macrovascular events with pioglitazone hydrochloride. The number of first occurrences and total individual events contributing to the primary composite endpoint is shown in **Table 9**.

|                                        | <b>Placebo</b><br>N = 2633 |              |            | <b>Pioglitazone Hydrochloride</b><br>N = 2605 |  |  |
|----------------------------------------|----------------------------|--------------|------------|-----------------------------------------------|--|--|
| Cardiovascular Events                  |                            | Total events |            | Total events                                  |  |  |
|                                        | n (%)                      | n            | n (%)      | n                                             |  |  |
| Any event                              | 572 (21.7)                 | 900          | 514 (19.7) | 803                                           |  |  |
| All-cause mortality                    | 122 (4.6)                  | 186          | 110 (4.2)  | 177                                           |  |  |
| Nonfatal myocardial infarction<br>(MI) | 118 (4.5)                  | 157          | 105 (4.0)  | 131                                           |  |  |
| Stroke                                 | 96 (3.6)                   | 119          | 76 (2.9)   | 92                                            |  |  |
| Acute coronary syndrome                | 63 (2.4)                   | 78           | 42 (1.6)   | 65                                            |  |  |
| Cardiac intervention (CABG/PCI)        | 101 (3.8)                  | 240          | 101 (3.9)  | 195                                           |  |  |
| Major leg amputation                   | 15 (0.6)                   | 28           | 9 (0.3)    | 28                                            |  |  |
| Leg revascularization                  | 57 (2.2)                   | 92           | 71 (2.7)   | 115                                           |  |  |

# Table 9: PROactive: Number of First and Total Events for Each ComponentWithin the Cardiovascular Composite Endpoint

CABG = coronary artery bypass grafting; PCI = percutaneous intervention

# Weight Gain

Dose-related weight gain occurs when pioglitazone hydrochloride is used alone or in combination with other antidiabetic medications. The mechanism of weight gain is unclear but probably involves a combination of fluid retention and fat accumulation.

**Tables 10** and **11** summarize the changes in body weight with pioglitazone hydrochloride and placebo in the 16 to 26 week randomized, double-blind monotherapy and 16 to 24 week combination add-on therapy trials and in the PROactive trial.

# Table 10: Weight Changes (kg) From Baseline During Randomized, Double-Blind Clinical Trials

| Groun      |            |            | Pioglitazone<br>45 mg |
|------------|------------|------------|-----------------------|
| Median (25 | Median (25 | Median (25 | Median (25            |

|                                            |              |                                | , | , -                       | <sup>th</sup> /75 <sup>th</sup><br>percentile) |
|--------------------------------------------|--------------|--------------------------------|---|---------------------------|------------------------------------------------|
| Monotherapy (16<br>to 26 weeks)            |              |                                |   | 1.0 (-0.9/3.4)<br>N = 188 | 2.6 (0.2/5.4)<br>N = 79                        |
|                                            | Sulfonylurea |                                |   | 3.1 (1.1/5.4)<br>N = 528  | 4.1 (1.8/7.3)<br>N = 333                       |
| Combination<br>Therapy (16 to 24<br>weeks) |              | -1.4 (-<br>3.2/0.3)<br>N = 160 |   | 0.9 (-1.3/3.2)<br>N = 567 | 1.8 (-0.9/5.0)<br>N = 407                      |
|                                            | Insulin      |                                |   | 3.3 (0.9/6.3)<br>N = 522  | 4.1 (1.4/6.8)<br>N = 338                       |

#### Table 11: Median Change in Body Weight in Patients Treated With Pioglitazone Hydrochloride Versus Patients Treated With Placebo During the Double-Blind Treatment Period in the PROactive Trial

|                                             | Placebo | Pioglitazone<br>Hydrochloride                             |
|---------------------------------------------|---------|-----------------------------------------------------------|
|                                             | -       | Median (25 <sup>th</sup> /75 <sup>th</sup><br>percentile) |
| Change from baseline to final visit<br>(kg) |         | +3.6 (0.0, 7.5)<br>N = 2560                               |

Note: Median exposure for both pioglitazone hydrochloride and Placebo was 2.7 years.

#### Edema

Edema induced from taking pioglitazone hydrochloride is reversible when pioglitazone hydrochloride is discontinued. The edema usually does not require hospitalization unless there is coexisting congestive heart failure. A summary of the frequency and types of edema adverse events occurring in clinical investigations of pioglitazone hydrochloride is provided in **Table 12**.

# Table 12: Adverse Events of Edema in Patients Treated With PioglitazoneHydrochloride

|                                   |              | Number (%) of Patients |                       |                       |                       |  |
|-----------------------------------|--------------|------------------------|-----------------------|-----------------------|-----------------------|--|
|                                   |              | Placebo                | Pioglitazone<br>15 mg | Pioglitazone<br>30 mg | Pioglitazone<br>45 mg |  |
| Monotherapy (16 to 20             |              | 3 (1.2%)<br>N = 259    | · /                   |                       | 11 (6.5%)<br>N = 169  |  |
|                                   | Sulfonylurea | 4 (2.1%)<br>N = 187    | 3 (1.6%)<br>N = 184   | • •                   | 81 (23.1%)<br>N = 351 |  |
| Combined Therapy (16 to 24 weeks) | Metformin    | 4 (2.5%)<br>N = 160    | N/A                   |                       | 58 (13.9%)<br>N = 416 |  |
|                                   | Inculin      | 13<br>(7 00/)          | 24 (12.6%)            | 109 (20.5%)           | 90 (26.1%)            |  |

Note: The preferred terms of edema peripheral, generalized edema, pitting edema and fluid retention were combined to form the aggregate term of "edema."

Note: The preferred terms of edema peripheral, generalized edema, pitting edema and fluid retention were combined to form the aggregate term of "edema."

# Table 13: Adverse Events of Edema in Patients in the PROactive Trial

| Number (%) of Patients |                            |  |  |  |  |  |
|------------------------|----------------------------|--|--|--|--|--|
| Placebo                | Pioglitazone Hydrochloride |  |  |  |  |  |
| N = 2633               | N = 2605                   |  |  |  |  |  |
| 419 (15.9%)            | 712 (27.3%)                |  |  |  |  |  |

# Hepatic Effects

There has been no evidence of induced hepatotoxicity with pioglitazone hydrochloride in the pioglitazone hydrochloride controlled clinical trial database to date. One randomized, double-blind 3 year trial comparing pioglitazone hydrochloride to glyburide as add-on to metformin and insulin therapy was specifically designed to evaluate the incidence of serum ALT elevation to greater than three times the upper limit of the reference range, measured every eight weeks for the first 48 weeks of the trial then every 12 weeks thereafter. A total of 3/1051 (0.3%) patients treated with pioglitazone hydrochloride and 9/1046 (0.9%) patients treated with glyburide developed ALT values greater than three times the upper limit of the reference range. None of the patients treated with pioglitazone hydrochloride in the pioglitazone hydrochloride controlled clinical trial database to date have had a serum ALT greater than three times the upper limit of the reference range and a corresponding total bilirubin greater than two times the upper limit of the reference range, a combination predictive of the potential for severe druginduced liver injury.

# Hypoglycemia

In the pioglitazone hydrochloride clinical trials, adverse events of hypoglycemia were reported based on clinical judgment of the investigators and did not require confirmation with fingerstick glucose testing.

In the 16 week add-on to sulfonylurea trial, the incidence of reported hypoglycemia was 3.7% with pioglitazone 30 mg and 0.5% with placebo. In the 16 week add-on to insulin trial, the incidence of reported hypoglycemia was 7.9% with pioglitazone 15 mg, 15.4% with pioglitazone 30 mg, and 4.8% with placebo.

The incidence of reported hypoglycemia was higher with pioglitazone 45 mg compared to pioglitazone 30 mg in both the 24 week add-on to sulfonylurea trial (15.7% vs. 13.4%) and in the 24 week add-on to insulin trial (47.8% vs. 43.5%).

Three patients in these four trials were hospitalized due to hypoglycemia. All three patients were receiving pioglitazone 30 mg (0.9%) in the 24 week add-on to insulin trial. An additional 14 patients reported severe hypoglycemia (defined as causing considerable interference with patient's usual activities) that did not require hospitalization. These

patients were receiving pioglitazone 45 mg in combination with sulfonylurea (n = 2) or pioglitazone 30 mg or 45 mg in combination with insulin (n = 12).

# Urinary Bladder Tumors

Tumors were observed in the urinary bladder of male rats in the two-year carcinogenicity study [ *see Nonclinical Toxicology ( 13.1)* ]. During the three year PROactive clinical trial, 14 patients out of 2605 (0.54%) randomized to pioglitazone hydrochloride and 5 out of 2633 (0.19%) randomized to placebo were diagnosed with bladder cancer. After excluding patients in whom exposure to study drug was less than one year at the time of diagnosis of bladder cancer, there were 6 (0.23%) cases on pioglitazone hydrochloride and two (0.08%) cases on placebo. After completion of the trial, a large subset of patients was observed for up to 10 additional years, with little additional exposure to pioglitazone hydrochloride. During the 13 years of both PROactive and observational follow-up, the occurrence of bladder cancer did not differ between patients randomized to pioglitazone hydrochloride or placebo (HR = 1.00; 95% CI: 0.59 to 1.72) [ *see Warnings and Precautions ( 5.4)* ].

# Laboratory Abnormalities

# Hematologic Effects

Pioglitazone hydrochloride may cause decreases in hemoglobin and hematocrit. In placebo-controlled monotherapy trials, mean hemoglobin values declined by 2% to 4% in patients treated with pioglitazone hydrochloride compared with a mean change in hemoglobin of -1% to +1% in placebo-treated patients. These changes primarily occurred within the first 4 to 12 weeks of therapy and remained relatively constant thereafter. These changes may be related to increased plasma volume associated with pioglitazone hydrochloride therapy and are not likely to be associated with any clinically significant hematologic effects.

# **Creatine Phosphokinase**

During protocol-specified measurement of serum creatine phosphokinase (CPK) in pioglitazone hydrochloride clinical trials, an isolated elevation in CPK to greater than 10 times the upper limit of the reference range was noted in nine (0.2%) patients treated with pioglitazone hydrochloride (values of 2150 to 11400 IU/L) and in no comparatortreated patients. Six of these nine patients continued to receive pioglitazone hydrochloride, two patients were noted to have the CPK elevation on the last day of dosing and one patient discontinued pioglitazone hydrochloride due to the elevation. These elevations resolved without any apparent clinical sequelae. The relationship of these events to pioglitazone hydrochloride therapy is unknown.

# 6.2 Postmarketing Experience

The following adverse reactions have been identified during post-approval use of pioglitazone hydrochloride. Because these reactions are reported voluntarily from a population of uncertain size, it is generally not possible to reliably estimate their frequency or establish a causal relationship to drug exposure.

- New onset or worsening diabetic macular edema with decreased visual acuity [ see Warnings and Precautions ( 5.7) ].
- Fatal and nonfatal hepatic failure [ see Warnings and Precautions (5.3) ].

Postmarketing reports of congestive heart failure have been reported in patients treated

with pioglitazone hydrochloride, both with and without previously known heart disease and both with and without concomitant insulin administration.

In postmarketing experience, there have been reports of unusually rapid increases in weight and increases in excess of that generally observed in clinical trials. Patients who experience such increases should be assessed for fluid accumulation and volume-related events such as excessive edema and congestive heart failure [ *see Boxed Warning and Warnings and Precautions ( 5.1)* ].

# 7 DRUG INTERACTIONS

# 7.1 Strong CYP2C8 Inhibitors

An inhibitor of CYP2C8 (e.g., gemfibrozil) significantly increases the exposure (area under the serum concentration-time curve or AUC) and half-life (t  $_{1/2}$ ) of pioglitazone. Therefore, the maximum recommended dose of pioglitazone is 15 mg daily if used in combination with gemfibrozil or other strong CYP2C8 inhibitors [*see Dosage and Administration ( 2.3) and Clinical Pharmacology ( 12.3)*].

# 7.2 CYP2C8 Inducers

An inducer of CYP2C8 (e.g., rifampin) may significantly decrease the exposure (AUC) of pioglitazone. Therefore, if an inducer of CYP2C8 is started or stopped during treatment with pioglitazone hydrochloride, changes in diabetes treatment may be needed based on clinical response without exceeding the maximum recommended daily dose of 45 mg for pioglitazone [ *see Clinical Pharmacology (12.3)* ].

#### 7.3 Topiramate

A decrease in the exposure of pioglitazone and its active metabolites were noted with concomitant administration of pioglitazone and topiramate [ *see Clinical Pharmacology* (*12.3)*]. The clinical relevance of this decrease is unknown; however, when pioglitazone and topiramate are used concomitantly, monitor patients for adequate glycemic control.

# **8 USE IN SPECIFIC POPULATIONS**

# 8.1 Pregnancy

# **Risk Summary**

Limited data with pioglitazone in pregnant women are not sufficient to determine a drugassociated risk for major birth defects or miscarriage. There are risks to the mother and fetus associated with poorly controlled diabetes in pregnancy [*see Clinical Considerations*].

In animal reproduction studies, no adverse developmental effects were observed when pioglitazone was administered to pregnant rats and rabbits during organogenesis at exposures up to 5- and 35-times the 45 mg clinical dose, respectively, based on body surface area [*see Data*].

The estimated background risk of major birth defects is 6 to 10% in women with pregestational diabetes with a HbA1c > 7 and has been reported to be as high as 20 to 25% in women with a HbA1c > 10. The estimated background risk of miscarriage for the indicated population is unknown. In the U.S. general population, the estimated background risk of major birth defects and miscarriage in clinically recognized pregnancies is 2 to 4% and 15 to 20%, respectively.

# **Clinical Considerations**

# Disease-associated maternal and/or embryo/fetal risk

Poorly controlled diabetes in pregnancy increases the maternal risk for diabetic ketoacidosis, pre-eclampsia, spontaneous abortions, preterm delivery, still birth and delivery complications. Poorly controlled diabetes increases the fetal risk for major birth defects, still birth, and macrosomia related morbidity.

# Data

# Animal Data

Pioglitazone administered to pregnant rats during organogenesis did not cause adverse developmental effects at a dose of 20 mg/kg (~5-times the 45 mg clinical dose), but delayed parturition and reduced embryofetal viability at 40 and 80 mg/kg, or  $\geq$  9-times the 45 mg clinical dose, by body surface area. In pregnant rabbits administered pioglitazone during organogenesis, no adverse developmental effects were observed at 80 mg/kg (~35-times the 45 mg clinical dose), but reduced embryofetal viability at 160 mg/kg, or ~69-times the 45 mg clinical dose, by body surface area. When pregnant rats received pioglitazone during late gestation and lactation, delayed postnatal development, attributed to decreased body weight, occurred in offspring at maternal doses of 10 mg/kg and above or  $\geq$  2 times the 45 mg clinical dose, by body surface area.

# 8.2 Lactation

# **Risk Summary**

There is no information regarding the presence of pioglitazone in human milk, the effects on the breastfed infant, or the effects on milk production. Pioglitazone is present in rat milk; however due to species-specific differences in lactation physiology, animal data may not reliably predict drug levels in human milk. The developmental and health benefits of breastfeeding should be considered along with the mother's clinical need for pioglitazone hydrochloride and any potential adverse effects on the breastfed infant from pioglitazone hydrochloride or from the underlying maternal condition.

# 8.3 Females and Males of Reproductive Potential

Discuss the potential for unintended pregnancy with premenopausal women as therapy with pioglitazone hydrochloride, like other thiazolidinediones, may result in ovulation in some anovulatory women.

# 8.4 Pediatric Use

Safety and effectiveness of pioglitazone hydrochloride in pediatric patients have not been established.

Pioglitazone hydrochloride is not recommended for use in pediatric patients based on adverse effects observed in adults, including fluid retention and congestive heart failure, fractures, and urinary bladder tumors [ *see Warnings and Precautions ( 5.1, 5.4, 5.5 and* 

5.6)].

### 8.5 Geriatric Use

A total of 92 patients (15.2%) treated with pioglitazone hydrochloride in the three pooled 16 to 26 week double-blind, placebo-controlled, monotherapy trials were  $\geq$  65 years old and two patients (0.3%) were  $\geq$  75 years old. In the two pooled 16 to 24 week add-on to sulfonylurea trials, 201 patients (18.7%) treated with pioglitazone hydrochloride were  $\geq$  65 years old and 19 (1.8%) were  $\geq$  75 years old. In the two pooled 16 to 24 week add-on to metformin trials, 155 patients (15.5%) treated with pioglitazone hydrochloride were  $\geq$  65 years old and 19 (1.9%) were  $\geq$  75 years old. In the two pooled 16 to 24 week add-on to insulin trials, 272 patients (25.4%) treated with pioglitazone hydrochloride were  $\geq$  65 years old and 22 (2.1%) were  $\geq$  75 years old.

In PROactive, 1068 patients (41.0%) treated with pioglitazone hydrochloride were  $\geq$  65 years old and 42 (1.6%) were  $\geq$  75 years old.

In pharmacokinetic studies with pioglitazone, no significant differences were observed in pharmacokinetic parameters between elderly and younger patients [ *see Clinical Pharmacology ( 12.3)* ].

Although clinical experiences have not identified differences in effectiveness and safety between the elderly ( $\geq$  65 years) and younger patients, these conclusions are limited by small sample sizes for patients  $\geq$  75 years old.

# **10 OVERDOSAGE**

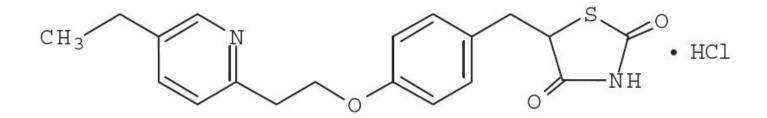
During controlled clinical trials, one case of overdose with pioglitazone hydrochloride was reported. A male patient took 120 mg per day for four days, then 180 mg per day for seven days. The patient denied any clinical symptoms during this period.

In the event of overdosage, appropriate supportive treatment should be initiated according to the patient's clinical signs and symptoms.

# **11 DESCRIPTION**

Pioglitazone hydrochloride tablets USP are a thiazolidinedione and an agonist for peroxisome proliferator-activated receptor (PPAR) gamma that contains an oral antidiabetic medication: pioglitazone.

Pioglitazone [(±)-5-[[4-[2-(5-ethyl-2-pyridinyl)ethoxy]phenyl]methyl]-2,4-] thiazolidinedione monohydrochloride contains one asymmetric carbon, and the compound is synthesized and used as the racemic mixture. The two enantiomers of pioglitazone interconvert *in vivo*. No differences were found in the pharmacologic activity between the two enantiomers. The structural formula is as shown:



#### C 19H 20N 2O 3S•HCI M.W. 392.90

Pioglitazone hydrochloride, USP is an odorless white crystalline powder. It is soluble in *N*, *N*-dimethylformamide, slightly soluble in anhydrous ethanol, very slightly soluble in acetone and acetonitrile, practically insoluble in water, and insoluble in ether.

Pioglitazone tablets USP are available for oral administration containing 15 mg, 30 mg, or 45 mg of pioglitazone (as the base) formulated with the following excipients: carboxymethylcellulose calcium, hydroxypropyl cellulose, magnesium stearate, and mannitol.

# **12 CLINICAL PHARMACOLOGY**

#### 12.1 Mechanism of Action

Pioglitazone hydrochloride is a thiazolidinedione that depends on the presence of insulin for its mechanism of action. Pioglitazone hydrochloride decreases insulin resistance in the periphery and in the liver resulting in increased insulin-dependent glucose disposal and decreased hepatic glucose output. Pioglitazone is not an insulin secretagogue. Pioglitazone is an agonist for peroxisome proliferator-activated receptor-gamma (PPAR $\gamma$ ). PPAR receptors are found in tissues important for insulin action such as adipose tissue, skeletal muscle, and liver. Activation of PPAR $\gamma$  nuclear receptors modulates the transcription of a number of insulin responsive genes involved in the control of glucose and lipid metabolism.

In animal models of diabetes, pioglitazone reduces the hyperglycemia, hyperinsulinemia, and hypertriglyceridemia characteristic of insulin-resistant states such as type 2 diabetes. The metabolic changes produced by pioglitazone result in increased responsiveness of insulin-dependent tissues and are observed in numerous animal models of insulin resistance.

Because pioglitazone enhances the effects of circulating insulin (by decreasing insulin resistance), it does not lower blood glucose in animal models that lack endogenous insulin.

#### **12.2 Pharmacodynamics**

Clinical studies demonstrate that pioglitazone hydrochloride improves insulin sensitivity in insulin-resistant patients. Pioglitazone hydrochloride enhances cellular responsiveness to insulin, increases insulin-dependent glucose disposal and improves hepatic sensitivity to insulin. In patients with type 2 diabetes, the decreased insulin resistance produced by pioglitazone hydrochloride results in lower plasma glucose concentrations, lower plasma insulin concentrations, and lower HbA1c values. In controlled clinical trials, pioglitazone hydrochloride had an additive effect on glycemic control when used in combination with

a sulfonylurea, metformin, or insulin [ see Clinical Studies (14.2) ].

Patients with lipid abnormalities were included in clinical trials with pioglitazone hydrochloride. Overall, patients treated with pioglitazone hydrochloride had mean decreases in serum triglycerides, mean increases in HDL cholesterol, and no consistent mean changes in LDL and total cholesterol. There is no conclusive evidence of macrovascular benefit with pioglitazone hydrochloride [ *see Warnings and Precautions ( 5.8) and Adverse Reactions ( 6.1)* ].

In a 26 week, placebo-controlled, dose-ranging monotherapy study, mean serum triglycerides decreased in the 15 mg, 30 mg, and 45 mg pioglitazone dose groups compared to a mean increase in the placebo group. Mean HDL cholesterol increased to a greater extent in patients treated with pioglitazone hydrochloride than in the placebo-treated patients. There were no consistent differences for LDL and total cholesterol in patients treated with pioglitazone hydrochloride to placebo (*see Table 14*).

Table 14. Lipids in a 26 Week Placebo-Controlled Monotherapy Dose-RangingStudy

|                                                                                      |             | Diaditazona 15      | Diadlitazana 30      | Pioglitazone 45    |
|--------------------------------------------------------------------------------------|-------------|---------------------|----------------------|--------------------|
|                                                                                      |             |                     | mg Once Daily        |                    |
| Triglycerides (mg/dL)                                                                |             |                     | N = 84               | N = 77             |
| Baseline (mean)                                                                      | 263         | 284                 | 261                  | 260                |
| Percent change from<br>baseline (adjusted mean *)                                    | 4.8%        | -9.0% <sup>†</sup>  | -9.6% †              | -9.3% <sup>†</sup> |
| HIJI ( DOIOSTOPO)                                                                    | N = 79      | N = 79              | N = 83               | N = 77             |
| Baseline (mean)                                                                      | 42          | 40                  | 41                   | 41                 |
| Percent change from<br>baseline (adjusted mean *)                                    | 8.1%        | 14.1% <sup>†</sup>  | 12.2%                | 19.1% <sup>†</sup> |
| II I)I ( NOIASTAROI                                                                  | N = 65      | N = 63              | N = 74               | N = 62             |
| Baseline (mean)                                                                      | 139         | 132                 | 136                  | 127                |
| Percent change from<br>baseline (adjusted mean *)                                    | 4.8%        | 7.2%                | 5.2%                 | 6.0%               |
|                                                                                      |             | N = 79              | N = 84               | N = 77             |
| Baseline (mean)                                                                      | 225         | 220                 | 223                  | 214                |
| Percent change from<br>baseline (adjusted mean *)                                    | 4.4%        | 4.6%                | 3.3%                 | 6.4%               |
| <ul> <li>Adjusted for baseline, poole</li> <li>p &lt; 0.05 versus placebo</li> </ul> | d center, a | and pooled center b | y treatment interact | on                 |

In the two other monotherapy studies (16 weeks and 24 weeks) and in combination therapy studies with sulfonylurea (16 weeks and 24 weeks), metformin (16 weeks and 24 weeks) or insulin (16 weeks and 24 weeks), the results were generally consistent with the data above.

# **12.3 Pharmacokinetics**

Following once-daily administration of pioglitazone hydrochloride, steady-state serum

concentrations of both pioglitazone and its major active metabolites, M-III (keto derivative of pioglitazone) and M-IV (hydroxyl derivative of pioglitazone), are achieved within seven days. At steady-state, M-III and M-IV reach serum concentrations equal to or greater than that of pioglitazone. At steady-state, in both healthy volunteers and patients with type 2 diabetes, pioglitazone comprises approximately 30% to 50% of the peak total pioglitazone serum concentrations (pioglitazone plus active metabolites) and 20% to 25% of the total AUC.

C  $_{max}$ , AUC, and trough serum concentrations (C  $_{min}$ ) for pioglitazone and M-III and M-IV, increased proportionally with administered doses of 15 mg and 30 mg per day.

### Absorption

Following oral administration of pioglitazone, T  $_{max}$  of pioglitazone was within two hours. Food delays the T  $_{max}$  to three to four hours but does not alter the extent of absorption (AUC).

# Distribution

The mean apparent volume of distribution (Vd/F) of pioglitazone following single-dose administration is  $0.63 \pm 0.41$  (mean  $\pm$  SD) L/kg of body weight. Pioglitazone is extensively protein bound (> 99%) in human serum, principally to serum albumin. Pioglitazone also binds to other serum proteins, but with lower affinity. M-III and M-IV are also extensively bound (> 98%) to serum albumin.

#### Metabolism

Pioglitazone is extensively metabolized by hydroxylation and oxidation; the metabolites also partly convert to glucuronide or sulfate conjugates. Metabolites M-III and M-IV are the major circulating active metabolites in humans.

*In vitro* data demonstrate that multiple CYP isoforms are involved in the metabolism of pioglitazone, which include CYP2C8 and, to a lesser degree, CYP3A4 with additional contributions from a variety of other isoforms including the mainly extrahepatic CYP1A1. *In vivo* study of pioglitazone in combination with gemfibrozil, a strong CYP2C8 inhibitor, showed that pioglitazone is a CYP2C8 substrate [*see Dosage and Administration ( 2.3) and Drug Interactions ( 7)*]. Urinary 6ß-hydroxycortisol/cortisol ratios measured in patients treated with pioglitazone hydrochloride showed that pioglitazone is not a strong CYP3A4 enzyme inducer.

#### **Excretion and Elimination**

Following oral administration, approximately 15% to 30% of the pioglitazone dose is recovered in the urine. Renal elimination of pioglitazone is negligible, and the drug is excreted primarily as metabolites and their conjugates. It is presumed that most of the oral dose is excreted into the bile either unchanged or as metabolites and eliminated in the feces.

The mean serum half-life (t  $_{1/2}$ ) of pioglitazone and its metabolites (M-III and M-IV) range from three to seven hours and 16 to 24 hours, respectively. Pioglitazone has an apparent clearance, CL/F, calculated to be five to seven L/hr.

#### **Renal Impairment**

The serum elimination half-life of pioglitazone, M-III, and M-IV remains unchanged in patients with moderate (creatinine clearance [CL  $_{CR}$ ] 30 to 50 mL/min) and severe (CL  $_{CR}$ 

< 30 mL/min) renal impairment when compared to subjects with normal renal function. Therefore, no dose adjustment in patients with renal impairment is required.

#### Hepatic Impairment

Compared with healthy controls, subjects with impaired hepatic function (Child-Turcotte-Pugh Grade B/C) have an approximate 45% reduction in pioglitazone and total pioglitazone (pioglitazone, M-III, and M-IV) mean C <sub>max</sub> but no change in the mean AUC values. Therefore, no dose adjustment in patients with hepatic impairment is required.

There are postmarketing reports of liver failure with pioglitazone hydrochloride and clinical trials have generally excluded patients with serum ALT > 2.5 times the upper limit of the reference range. Use caution in patients with liver disease [ *see Warnings and Precautions ( 5.3)* ].

#### **Geriatric Patients**

In healthy elderly subjects, C  $_{max}$  of pioglitazone was not significantly different, but AUC values were approximately 21% higher than those achieved in younger subjects. The mean t  $_{1/2}$  of pioglitazone was also prolonged in elderly subjects (about ten hours) as compared to younger subjects (about seven hours). These changes were not of a magnitude that would be considered clinically relevant.

#### **Pediatric Patients**

Safety and efficacy of pioglitazone in pediatric patients have not been established. Pioglitazone hydrochloride is not recommended for use in pediatric patients [ *see Use in Specific Populations (8.4)*].

#### Gender

The mean C <sub>max</sub> and AUC values of pioglitazone were increased 20% to 60% in women compared to men. In controlled clinical trials, HbA1c decreases from baseline were generally greater for females than for males (average mean difference in HbA1c 0.5%). Because therapy should be individualized for each patient to achieve glycemic control, no dose adjustment is recommended based on gender alone.

#### Ethnicity

Pharmacokinetic data among various ethnic groups are not available.

#### **Drug-Drug Interactions**

# Table 15: Effect of Pioglitazone Coadministration on Systemic Exposure ofOther Drugs

| Coadministered Drug                      |                                                                                                 |                            |    |                              |    |  |
|------------------------------------------|-------------------------------------------------------------------------------------------------|----------------------------|----|------------------------------|----|--|
| Pioglitazone<br>Dosage Regimen<br>(mg) * | Name and Dose Regimens                                                                          | Change<br>AUC <sup>†</sup> | in | Change<br>C <sub>max</sub> † | in |  |
|                                          | Warfarin <sup>‡</sup>                                                                           |                            |    |                              |    |  |
| 15 mg                                    | Daily loading then maintenance decas                                                            | R-                         | ↓  | R-                           | ↓  |  |
| 45 mg<br>(N = 12)                        | Daily loading then maintenance doses<br>based PT and INR values<br>Quick's Value = $35 \pm 5\%$ | Warfarin                   | 3% | Warfarin                     | 2% |  |
|                                          |                                                                                                 | S-                         | ↓  | S-                           | 1  |  |
|                                          |                                                                                                 | Warfarin                   | 1% | Warfarin                     | 1% |  |

|                                        | Digoxin                                                                                                                                                          |            |                     |          |                     |
|----------------------------------------|------------------------------------------------------------------------------------------------------------------------------------------------------------------|------------|---------------------|----------|---------------------|
| 45 mg<br>(N = 12)                      | 0.200 mg twice daily (loading dose) then<br>0.250 mg daily (maintenance dose, 7<br>days)                                                                         | ↑ 15%      |                     | ↑ 17%    |                     |
|                                        | Oral Contraceptive                                                                                                                                               |            |                     |          |                     |
| 45 mg daily for 21<br>days<br>(N = 35) | [Ethinyl Estradiol (EE) 0.035 mg plus<br>Norethindrone (NE) 1 mg] for 21 days                                                                                    | EE<br>NE   | ↓<br>11%<br>↑<br>3% | EE<br>NE | ↓<br>13%<br>↓<br>7% |
| 45 mg                                  | Fexofenadine                                                                                                                                                     |            | 570                 |          | / /0                |
| (N = 23)                               | 60 mg twice daily for 7 days                                                                                                                                     | ↑ 30%      |                     | ↑ 37%    |                     |
| 45 mg                                  | Glipizide                                                                                                                                                        |            |                     |          |                     |
| (N = 14)                               | 5 mg daily for 7 days                                                                                                                                            | ↓ 3%       |                     | ↓ 8%     |                     |
| 45 mg daily for 8                      | Metformin                                                                                                                                                        |            |                     |          |                     |
| days<br>(N = 16)                       | 1000 mg single dose on Day 8                                                                                                                                     | ↓ 3%       |                     | ↓ 5%     |                     |
| 45 mg                                  | Midazolam                                                                                                                                                        |            |                     |          |                     |
| (N = 21)                               | 7.5 mg single dose on Day 15                                                                                                                                     | ↓ 26%      |                     | ↓ 26%    |                     |
| 45 mg                                  | Ranitidine                                                                                                                                                       | -          |                     |          |                     |
| (N = 24)                               | 150 mg twice daily for 7 days                                                                                                                                    | ↑1%        |                     | ↓ 1%     |                     |
| 45 mg daily for 4                      | Nifedipine ER                                                                                                                                                    | •          |                     |          |                     |
| days<br>(N = 24)                       | 30 mg daily for 4 days                                                                                                                                           | ↓ 13%      |                     | ↓ 17%    |                     |
| 45 mg                                  | Atorvastatin Ca                                                                                                                                                  |            |                     |          |                     |
| (N = 25)                               | 80 mg daily for 7 days                                                                                                                                           | ↓ 14%      |                     | ↓ 23%    |                     |
| 45 mg                                  | Theophylline                                                                                                                                                     |            |                     |          |                     |
| (N = 22)                               | 400 mg twice daily for 7 days                                                                                                                                    | ↑ 2%       |                     | ↑ 5%     |                     |
| indicate the exposur                   | ss otherwise noted<br>out coadministered drug and no change = 0%)<br>re increase and decrease, respectively<br>clinically significant effect on prothrombin time | ); symbols | of↑a                | and ↓    |                     |

# Table 16: Effect of Coadministered Drugs on Pioglitazone Systemic Exposure

| Coodministored Drug and                                   | Pioglitazone           |                               |                                |  |  |
|-----------------------------------------------------------|------------------------|-------------------------------|--------------------------------|--|--|
| Coadministered Drug and<br>Dosage Regimen                 | Dose Regimen<br>(mg) * | Change in<br>AUC <sup>†</sup> | Change in<br>Cmax <sup>†</sup> |  |  |
| Gemfibrozil 600 mg twice daily for 2<br>days<br>(N = 12)  | 15 mg single dose      | ↑ 3.2-fold <sup>‡</sup>       | ↑ 6%                           |  |  |
| Ketoconazole 200 mg twice daily for<br>7 days<br>(N = 28) | 45 mg                  | ↑ 34%                         | ↑ 14%                          |  |  |
| Rifampin 600 mg daily for 5 days $(N = 10)$               | 30 mg single dose      | ↓ 54%                         | ↓ 5%                           |  |  |
| Fexofenadine 60 mg twice daily for 7<br>days<br>(N = 23)  | 45 mg                  | ↑1%                           | 0%                             |  |  |
| Ranitidine 150 mg twice daily for 4                       |                        |                               |                                |  |  |

| days<br>(N = 23)                                                                                            | 45 mg              | ↓ 13%   | ↓ 16% |
|-------------------------------------------------------------------------------------------------------------|--------------------|---------|-------|
| Nifodinino EP 30 mg daily for 7 days                                                                        | 45 mg              | ↑ 5%    | ↑ 4%  |
| Atorvastatin Ca 80 mg daily for 7<br>days<br>(N = 24)                                                       | 45 mg              | ↓ 24%   | ↓ 31% |
| Theophylline 400 mg twice daily for 7<br>days<br>(N = 22)                                                   | 45 mg              | ↓ 4%    | ↓ 2%  |
| Topiramate 96 mg twice daily for 7<br>days $^{\$}$<br>(N = 26)<br>* Daily for 7 days unless otherwise noted | 30 mg <sup>§</sup> | ↓ 15% ¶ | 0%    |

† Mean ratio (with/without coadministered drug and no change = 1-fold) % change (with/without coadministered drug and no change = 0%); symbols of ↑ and ↓ indicate the exposure increase and decrease, respectively

The half-life of pioglitazone increased from 8.3 hours to 22.7 hours in the presence of gemfibrozil [ see Dosage and Administration ( 2.3) and Drug Interactions ( 7) ]

§ Indicates duration of concomitant administration with highest twice-daily dose of topiramate from Day 14 onwards over the 22 days of study

Additional decrease in active metabolites; 60% for M-III and 16% for M-IV

# **13 NONCLINICAL TOXICOLOGY**

#### 13.1 Carcinogenesis, Mutagenesis, Impairment of Fertility

A two-year carcinogenicity study was conducted in male and female rats at oral doses up to 63 mg/kg (approximately 14 times the maximum recommended human oral dose of 45 mg based on mg/m<sup>2</sup>). Drug-induced tumors were not observed in any organ except for the urinary bladder of male rats. Benign and/or malignant transitional cell neoplasms were observed in male rats at 4 mg/kg/day and above (approximately equal to the maximum recommended human oral dose based on mg/m<sup>2</sup>). Urinary calculi with subsequent irritation and hyperplasia were postulated as the mechanism for bladder tumors observed in male rats. A two-year mechanistic study in male rats utilizing dietary acidification to reduce calculi formation was completed in 2009. Dietary acidification decreased but did not abolish the hyperplastic changes in the bladder. The presence of calculi exacerbated the hyperplastic response to pioglitazone but was not considered the primary cause of the hyperplastic changes.

The relevance to humans of the bladder findings in the male rat cannot be excluded.

A two-year carcinogenicity study was also conducted in male and female mice at oral doses up to 100 mg/kg/day (approximately 11 times the maximum recommended human oral dose based on mg/m<sup>2</sup>). No drug-induced tumors were observed in any organ.

Pioglitazone hydrochloride was not mutagenic in a battery of genetic toxicology studies, including the Ames bacterial assay, a mammalian cell forward gene mutation assay (CHO/HPRT and AS52/XPRT), an *in vitro* cytogenetics assay using CHL cells, an

unscheduled DNA synthesis assay, and an *in vivo* micronucleus assay.

No adverse effects upon fertility were observed in male and female rats at oral doses up to 40 mg/kg pioglitazone hydrochloride daily prior to and throughout mating and gestation (approximately nine times the maximum recommended human oral dose based on mg/m<sup>2</sup>).

# 13.2 Animal Toxicology and/or Pharmacology

Heart enlargement has been observed in mice (100 mg/kg), rats (4 mg/kg and above) and dogs (3 mg/kg) treated orally with pioglitazone hydrochloride (approximately 11, 1, and 2 times the maximum recommended human oral dose for mice, rats, and dogs, respectively, based on mg/m<sup>2</sup>). In a one-year rat study, drug-related early death due to apparent heart dysfunction occurred at an oral dose of 160 mg/kg/day (approximately 35 times the maximum recommended human oral dose based on mg/m<sup>2</sup>). Heart enlargement was seen in a 13 week study in monkeys at oral doses of 8.9 mg/kg and above (approximately four times the maximum recommended human oral doses up to 32 mg/kg (approximately 13 times the maximum recommended human oral dose based on mg/m<sup>2</sup>).

# **14 CLINICAL STUDIES**

# 14.1 Monotherapy

Three randomized, double-blind, placebo-controlled trials with durations from 16 to 26 weeks were conducted to evaluate the use of pioglitazone hydrochloride as monotherapy in patients with type 2 diabetes. These trials examined pioglitazone at doses up to 45 mg or placebo once daily in a total of 865 patients.

In a 26 week dose-ranging monotherapy trial, 408 patients with type 2 diabetes were randomized to receive 7.5 mg, 15 mg, 30 mg, or 45 mg of pioglitazone, or placebo once daily. Therapy with any previous antidiabetic agent was discontinued eight weeks prior to the double-blind period. Treatment with 15 mg, 30 mg, and 45 mg of pioglitazone produced statistically significant improvements in HbA1c and fasting plasma glucose (FPG) at endpoint compared to placebo (*see Figure 1, Table 17*).

**Figure 1** shows the time course for changes in HbA1c in this 26 week study.

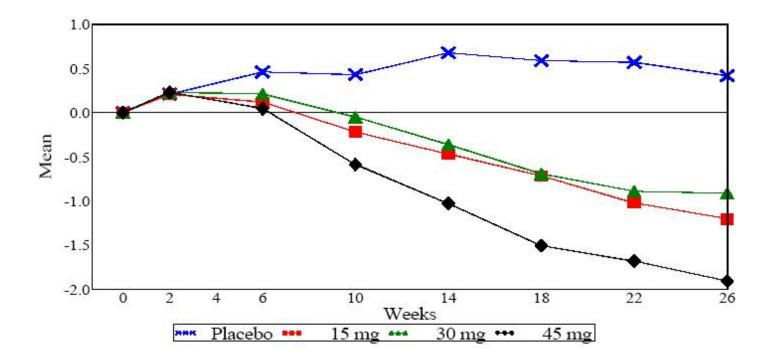


Table 17: Glycemic Parameters in a 26 Week Placebo-Controlled Dose-Ranging Monotherapy Trial

|                                                                                                                |         | Pioglitazone                      | Pioglitazone                      | Pioglitazone                      |
|----------------------------------------------------------------------------------------------------------------|---------|-----------------------------------|-----------------------------------|-----------------------------------|
|                                                                                                                | Placebo | 15 mg Once                        | •                                 | -                                 |
|                                                                                                                |         | Daily                             | Daily                             | Daily                             |
| Total Population                                                                                               |         |                                   |                                   |                                   |
| HbA1c (%)                                                                                                      | N = 79  | N = 79                            | N = 85                            | N = 76                            |
| Baseline (mean)                                                                                                | 10.4    | 10.2                              | 10.2                              | 10.3                              |
| Change from baseline (adjusted mean *)                                                                         | 0.7     | -0.3                              | -0.3                              | -0.9                              |
| Difference from placebo<br>(adjusted mean <sup>*</sup> ) 95%<br>Confidence Interval                            |         | -1.0 <sup>†</sup><br>(-1.6, -0.4) | -1.0 <sup>†</sup><br>(-1.6, -0.4) | -1.6 <sup>†</sup><br>(-2.2, -1.0) |
| Fasting Plasma Glucose<br>(mg/dL)                                                                              | N = 79  | N = 79                            | N = 84                            | N = 77                            |
| Baseline (mean)                                                                                                | 268     | 267                               | 269                               | 276                               |
| Change from baseline (adjusted mean *)                                                                         | 9       | -30                               | -32                               | -56                               |
| Difference from placebo<br>(adjusted mean *) 95%<br>Confidence Interval                                        |         | -39 <sup>†</sup><br>(-63, -16)    | -41 <sup>†</sup><br>(-64, -18)    | -65 <sup>†</sup><br>(-89, -42)    |
| * Adjusted for baseline, pooled center, and pooled center by treatment interaction<br>† $p ≤ 0.05$ vs. placebo |         |                                   |                                   |                                   |

In a 24 week placebo-controlled monotherapy trial, 260 patients with type 2 diabetes were randomized to one of two forced-titration pioglitazone hydrochloride treatment groups or a mock-titration placebo group. Therapy with any previous antidiabetic agent was discontinued six weeks prior to the double-blind period. In one pioglitazone hydrochloride treatment group, patients received an initial dose of 7.5 mg once daily. After four weeks, the dose was increased to 15 mg once daily and after another four weeks, the dose was increased to 30 mg once daily for the remainder of the trial (16 weeks). In the second pioglitazone hydrochloride treatment group, patients received an initial dose of 15 mg once daily and were titrated to 30 mg once daily and 45 mg once daily in a similar manner. Treatment with pioglitazone hydrochloride, as described, produced statistically significant improvements in HbA1c and FPG at endpoint compared to placebo (*see Table 18*).

| Table 18: Glycemic Parameters in a 24 Week Placebo-Controlled Forced- |
|-----------------------------------------------------------------------|
| Titration Monotherapy Trial                                           |

|                                                                                                                                                  | Placebo | Pioglitazone 30<br>mg *Once Daily | Pioglitazone 45<br>mg *Once Daily |
|--------------------------------------------------------------------------------------------------------------------------------------------------|---------|-----------------------------------|-----------------------------------|
| Total Population                                                                                                                                 |         |                                   |                                   |
| HbA1c (%)                                                                                                                                        | N = 83  | N = 85                            | N = 85                            |
| Baseline (mean)                                                                                                                                  | 10.8    | 10.3                              | 10.8                              |
| Change from baseline (adjusted mean <sup>†</sup> )                                                                                               | 0.9     | -0.6                              | -0.6                              |
| Difference from placebo (adjusted mean                                                                                                           |         | -1.5 <sup>‡</sup>                 | -1.5 <sup>‡</sup>                 |
| <sup>†</sup> ) 95% Confidence Interval                                                                                                           |         | (-2.0, -1.0)                      | (-2.0, -1.0)                      |
| Fasting Plasma Glucose (mg/dL)                                                                                                                   | N = 78  | N = 82                            | N = 85                            |
| Baseline (mean)                                                                                                                                  | 279     | 268                               | 281                               |
| Change from baseline (adjusted mean <sup>†</sup> )                                                                                               | 18      | -44                               | -50                               |
| Difference from placebo (adjusted mean                                                                                                           |         | -62 <sup>‡</sup>                  | -68 <sup>‡</sup>                  |
| †) 95% Confidence Interval                                                                                                                       |         | (-82, -0.41)                      | (-88, -0.48)                      |
| * Final dose in forced titration<br>† Adjusted for baseline, pooled center, and pooled center by treatment interaction<br>‡ p ≤ 0.05 vs. placebo |         |                                   |                                   |

In a 16 week monotherapy trial, 197 patients with type 2 diabetes were randomized to treatment with 30 mg of pioglitazone or placebo once daily. Therapy with any previous antidiabetic agent was discontinued six weeks prior to the double-blind period. Treatment with 30 mg of pioglitazone produced statistically significant improvements in HbA1c and FPG at endpoint compared to placebo (*see Table 19*).

# Table 19: Glycemic Parameters in a 16 Week Placebo-ControlledMonotherapy Trial

|                                                   | Placebo | Pioglitazone 30 mg<br>Once Daily |
|---------------------------------------------------|---------|----------------------------------|
| Total Population                                  | -       |                                  |
| HbA1c (%)                                         | N = 93  | N = 100                          |
| Baseline (mean)                                   | 10.3    | 10.5                             |
| Change from baseline (adjusted mean $^{st}$ )     | 0.8     | -0.6                             |
| Difference from placebo (adjusted mean $^*$ ) 95% |         | -1.4 †                           |
| Confidence Interval                               |         | (-1.8, -0.9)                     |
| Fasting Plasma Glucose (mg/dL)                    | N = 91  | N = 99                           |
| Baseline (mean)                                   | 270     | 273                              |
| Change from baseline (adjusted mean $^{st}$ )     | 8       | -50                              |
| Difference from placebo (adjusted mean *) 95%     |         | -58 <sup>†</sup>                 |
| Confidence Interval                               |         | (-77, -38)                       |

# 14.2 Combination Therapy

Three 16 week, randomized, double-blind, placebo-controlled clinical trials were conducted to evaluate the effects of pioglitazone (15 mg and/or 30 mg) on glycemic control in patients with type 2 diabetes who were inadequately controlled (HbA1c  $\geq$  8%) despite current therapy with a sulfonylurea, metformin, or insulin. In addition, three 24 week randomized, double-blind clinical trials were conducted to evaluate the effects of pioglitazone 30 mg vs. pioglitazone 45 mg on glycemic control in patients with type 2 diabetes who were inadequately controlled (HbA1c  $\geq$  8%) despite current therapy with a sulfonylurea, metformin, or insulin. Previous diabetes treatment may have been monotherapy or combination therapy.

### Add-on to Sulfonylurea Trials

Two clinical trials were conducted with pioglitazone hydrochloride in combination with a sulfonylurea. Both studies included patients with type 2 diabetes on any dose of a sulfonylurea, either alone or in combination with another antidiabetic agent. All other antidiabetic agents were withdrawn at least three weeks prior to starting study treatment.

In the first study, 560 patients were randomized to receive 15 mg or 30 mg of pioglitazone or placebo once daily for 16 weeks in addition to their current sulfonylurea regimen. Treatment with pioglitazone hydrochloride as add-on to sulfonylurea produced statistically significant improvements in HbA1c and FPG at endpoint compared to placebo add-on to sulfonylurea (*see Table 20*).

|                                                                                        |         | mg +                              | Pioglitazone 30<br>mg +<br>Sulfonylurea |
|----------------------------------------------------------------------------------------|---------|-----------------------------------|-----------------------------------------|
| Total Population                                                                       |         |                                   |                                         |
| HbA1c (%)                                                                              | N = 181 | N = 176                           | N = 182                                 |
| Baseline (mean)                                                                        | 9.9     | 10.0                              | 9.9                                     |
| Change from baseline (adjusted mean *)                                                 | 0.1     | -0.8                              | -1.2                                    |
| Difference from placebo +<br>sulfonylurea (adjusted mean *) 95%<br>Confidence Interval |         | -0.9 <sup>†</sup><br>(-1.2, -0.6) | -1.3 <sup>†</sup><br>(-1.6, -1.0)       |
| Fasting Plasma Glucose (mg/dL)                                                         | N = 182 | N = 179                           | N = 186                                 |
| Baseline (mean)                                                                        | 236     | 247                               | 239                                     |
| Change from baseline (adjusted mean *)                                                 | 6       | -34                               | -52                                     |
| Difference from placebo +<br>sulfonylurea (adjusted mean *) 95%                        |         | -39 <sup>†</sup><br>(_52 _27)     | -58 <sup>†</sup><br>(-70 -46)           |

# Table 20: Glycemic Parameters in a 16 Week Placebo-Controlled, Add-on toSulfonylurea Trial

| Confidence Interval                                                                | (-J2, -Z) | (-/0, -40) |  |  |
|------------------------------------------------------------------------------------|-----------|------------|--|--|
| * Adjusted for baseline, pooled center, and pooled center by treatment interaction |           |            |  |  |
| $t p \leq 0.05$ vs. placebo + sulfonvlurea                                         |           |            |  |  |

In the second trial, 702 patients were randomized to receive 30 mg or 45 mg of pioglitazone once daily for 24 weeks in addition to their current sulfonylurea regimen. The mean reduction from baseline at Week 24 in HbA1c was 1.6% for the 30 mg dose and 1.7% for the 45 mg dose (*see Table 21*). The mean reduction from baseline at Week 24 in FPG was 52 mg/dL for the 30 mg dose and 56 mg/dL for the 45 mg dose.

The therapeutic effect of pioglitazone hydrochloride in combination with sulfonylurea was observed in patients regardless of the sulfonylurea dose.

Table 21: Glycemic Parameters in a 24 Week Add-on to Sulfonylurea Trial

|                                                    | Pioglitazone 30<br>mg + Sulfonylurea | Pioglitazone 45<br>mg + Sulfonylurea |
|----------------------------------------------------|--------------------------------------|--------------------------------------|
| Total Population                                   |                                      |                                      |
| HbA1c (%)                                          | N = 340                              | N = 332                              |
| Baseline (mean)                                    | 9.8                                  | 9.9                                  |
| Change from baseline (adjusted mean $^*$ )         | -1.6                                 | -1.7                                 |
| Difference from 30 mg daily pioglitazone +         |                                      | -0.1                                 |
| sulfonylurea (adjusted mean *) (95% CI)            |                                      | (-0.4, 0.1)                          |
| Fasting Plasma Glucose (mg/dL)                     | N = 338                              | N = 329                              |
| Baseline (mean)                                    | 214                                  | 217                                  |
| Change from baseline (adjusted mean $^*$ )         | -52                                  | -56                                  |
| Difference from 30 mg daily pioglitazone +         |                                      | -5                                   |
| sulfonylurea (adjusted mean *) (95% CI)            |                                      | (-12, 3)                             |
| * Adjusted for baseline, pooled center, and pooled | center by treatment inte             | eraction                             |

95% CI = 95% confidence interval

#### Add-on to Metformin Trials

Two clinical trials were conducted with pioglitazone hydrochloride in combination with metformin. Both trials included patients with type 2 diabetes on any dose of metformin, either alone or in combination with another antidiabetic agent. All other antidiabetic agents were withdrawn at least three weeks prior to starting study treatment.

In the first trial, 328 patients were randomized to receive either 30 mg of pioglitazone or placebo once daily for 16 weeks in addition to their current metformin regimen. Treatment with pioglitazone hydrochloride as add-on to metformin produced statistically significant improvements in HbA1c and FPG at endpoint compared to placebo add-on to metformin (*see Table 22*).

# Table 22: Glycemic Parameters in a 16 Week Placebo-Controlled, Add-on toMetformin Trial

|                  | Placebo +<br>Metformin | Pioglitazone 30 mg<br>+ Metformin |
|------------------|------------------------|-----------------------------------|
| Total Population |                        |                                   |

| HbA1c (%)                                                                                       | N = 153            | N = 161      |
|-------------------------------------------------------------------------------------------------|--------------------|--------------|
| Baseline (mean)                                                                                 | 9.8                | 9.9          |
| Change from baseline (adjusted mean $^{*}$ )                                                    | 0.2                | -0.6         |
| Difference from placebo + metformin (adjusted                                                   |                    | -0.8 †       |
| mean *) 95% Confidence Interval                                                                 |                    | (-1.2, -0.5) |
| Fasting Plasma Glucose (mg/dL)                                                                  | N = 157            | N = 165      |
| Baseline (mean)                                                                                 | 260                | 254          |
| Change from baseline (adjusted mean *)                                                          | -5                 | -43          |
| Difference from placebo + metformin (adjusted                                                   |                    | -38 †        |
| mean <sup>*</sup> ) 95% Confidence Interval                                                     |                    | (-49, -26)   |
| * Adjusted for baseline, pooled center, and pooled center<br>† p ≤ 0.05 vs. placebo + metformin | er by treatment in | teraction    |

In the second trial, 827 patients were randomized to receive either 30 mg or 45 mg of pioglitazone once daily for 24 weeks in addition to their current metformin regimen. The mean reduction from baseline at Week 24 in HbA1c was 0.8% for the 30 mg dose and 1.0% for the 45 mg dose (*see Table 23*). The mean reduction from baseline at Week 24 in FPG was 38 mg/dL for the 30 mg dose and 51 mg/dL for the 45 mg dose.

#### Table 23: Glycemic Parameters in a 24 Week Add-on to Metformin Study

|                                                                                                                                             | Pioglitazone 30<br>mg + Metformin | Pioglitazone 45<br>mg + Metformin |  |
|---------------------------------------------------------------------------------------------------------------------------------------------|-----------------------------------|-----------------------------------|--|
| Total Population                                                                                                                            |                                   |                                   |  |
| HbA1c (%)                                                                                                                                   | N = 400                           | N = 398                           |  |
| Baseline (mean)                                                                                                                             | 9.9                               | 9.8                               |  |
| Change from baseline (adjusted mean *)                                                                                                      | -0.8                              | -1.0                              |  |
| Difference from 30 mg daily Pioglitazone +                                                                                                  |                                   | -0.2                              |  |
| Metformin (adjusted mean *) (95% CI)                                                                                                        |                                   | (-0.5, 0.1)                       |  |
| Fasting Plasma Glucose (mg/dL)                                                                                                              | N = 398                           | N = 399                           |  |
| Baseline (mean)                                                                                                                             | 233                               | 232                               |  |
| Change from baseline (adjusted mean *)                                                                                                      | -38                               | -51                               |  |
| Difference from 30 mg daily Pioglitazone +                                                                                                  |                                   | -12 <sup>†</sup>                  |  |
| Metformin (adjusted mean *) (95% CI)                                                                                                        |                                   | (-21, -4)                         |  |
| * Adjusted for baseline, pooled center, and pooled center by treatment interaction<br>† $p ≤ 0.05$ vs. 30 mg daily pioglitazone + metformin |                                   |                                   |  |

95% CI = 95% confidence interval

The therapeutic effect of pioglitazone hydrochloride in combination with metformin was observed in patients regardless of the metformin dose.

#### Add-on to Insulin Trials

Two clinical trials were conducted with pioglitazone hydrochloride in combination with insulin. Both trials included patients with type 2 diabetes on insulin, either alone or in combination with another antidiabetic agent. All other antidiabetic agents were withdrawn prior to starting study treatment. In the first trial, 566 patients were randomized to receive either 15 mg or 30 mg of pioglitazone or placebo once daily for 16 weeks in addition to their insulin regimen. Treatment with pioglitazone hydrochloride as add-on to insulin produced statistically significant improvements in HbA1c and FPG at endpoint compared to placebo add-on to insulin (*see Table 24*). The mean daily insulin dose at baseline in each treatment group was approximately 70 units. The majority of patients (75% overall, 86% treated with placebo, 77% treated with pioglitazone 15 mg, and 61% treated with pioglitazone 30 mg) had no change in their daily insulin dose from baseline to the final study visit. The mean change from baseline in daily dose of insulin (including patients with no insulin dose modifications) was -3 units in the patients treated with pioglitazone 15 mg, -8 units in the patients treated with pioglitazone 30 mg, and -1 unit in patients treated with placebo.

| Table 24: Glycemic Parameters in a 16 Week Placebo-Controlled, Add-on to |
|--------------------------------------------------------------------------|
| Insulin Trial                                                            |

|                                                                                                                        |         |                                   | Pioglitazone 30<br>mg + Insulin   |
|------------------------------------------------------------------------------------------------------------------------|---------|-----------------------------------|-----------------------------------|
| Total Population                                                                                                       |         | <b>yy</b>                         |                                   |
| HbA1c (%)                                                                                                              | N = 177 | N = 177                           | N = 185                           |
| Baseline (mean)                                                                                                        | 9.8     | 9.8                               | 9.8                               |
| Change from baseline (adjusted mean $^{*}$ )                                                                           | -0.3    | -1.0                              | -1.3                              |
| Difference from placebo + Insulin<br>(adjusted mean *) 95% Confidence<br>Interval                                      |         | -0.7 <sup>†</sup><br>(-1.0, -0.5) | -1.0 <sup>†</sup><br>(-1.3, -0.7) |
| Fasting Plasma Glucose (mg/dL)                                                                                         | N = 179 | N = 183                           | N = 184                           |
| Baseline (mean)                                                                                                        | 221     | 222                               | 229                               |
| Change from baseline (adjusted mean $^{*}$ )                                                                           | 1       | -35                               | -48                               |
| Difference from placebo + Insulin<br>(adjusted mean <sup>*</sup> ) 95% Confidence<br>Interval                          |         | -35 <sup>†</sup><br>(-51, -19)    | -49 <sup>†</sup><br>(-65, -33)    |
| * Adjusted for baseline, pooled center, and pooled center by treatment interaction $p \leq 0.05$ vs. placebo + insulin |         |                                   |                                   |

In the second trial, 690 patients receiving a median of 60 units per day of insulin were randomized to receive either 30 mg or 45 mg of pioglitazone once daily for 24 weeks in addition to their current insulin regimen. The mean reduction from baseline at Week 24 in HbA1c was 1.2% for the 30 mg dose and 1.5% for the 45 mg dose. The mean reduction from baseline at Week 24 in FPG was 32 mg/dL for the 30 mg dose and 46 mg/dL for the 45 mg dose ( *see Table 25*). The mean daily insulin dose at baseline in both treatment groups was approximately 70 units. The majority of patients (55% overall, 58% treated with pioglitazone 30 mg, and 52% treated with pioglitazone 45 mg) had no change in their daily insulin dose from baseline to the final study visit. The mean change from baseline in daily dose of insulin (including patients with no insulin dose modifications) was -5 units in the patients treated with pioglitazone 30 mg and -8 units in the patients treated with pioglitazone 30 mg.

The therapeutic effect of pioglitazone hydrochloride in combination with insulin was observed in patients regardless of the insulin dose.

# Table 25: Glycemic Parameters in a 24 Week Add-on to Insulin Trial

|                                                                                                                                         | mg + Insulin           | mg + Insulin |
|-----------------------------------------------------------------------------------------------------------------------------------------|------------------------|--------------|
| Total Population                                                                                                                        | • -                    |              |
| HbA1c (%)                                                                                                                               | N = 328                | N = 328      |
| Baseline (mean)                                                                                                                         | 9.9                    | 9.7          |
| Change from baseline (adjusted mean *)                                                                                                  | -1.2                   | -1.5         |
| Difference from 30 mg daily Pioglitazone +                                                                                              |                        | -0.3 †       |
| Insulin (adjusted mean <sup>*</sup> ) (95% CI)                                                                                          |                        | (-0.5, -0.1) |
| Fasting Plasma Glucose (mg/dL)                                                                                                          | N = 325                | N = 327      |
| Baseline (mean)                                                                                                                         | 202                    | 199          |
| Change from baseline (adjusted mean $^*$ )                                                                                              | -32                    | -46          |
| Difference from 30 mg daily Pioglitazone +                                                                                              |                        | -14 †        |
| Insulin (adjusted mean *) (95% CI)                                                                                                      |                        | (-25, -3)    |
| * Adjusted for baseline, pooled center, and pooled $q \neq p \leq 0.05 \text{ vs.} 30 \text{ mg daily pioglitazone } + \text{ insulin}$ | center by treatment in | teraction    |

95% CI = 95% confidence interval

# **16 HOW SUPPLIED/STORAGE AND HANDLING**

30 mg: white to off-white, round flat tablets, debossed with TEVA on one side of the tablet and 7272 on the other side.

NDC 68071-5080-3 BOTTLES OF 30

### Storage

Store at 20° to 25°C (68° to 77°F) [See USP Controlled Room Temperature]. Keep container tightly closed, and protect from light, moisture and humidity.

Dispense in a tight, light-resistant container as defined in the USP, with a child-resistant closure (as required).

# **17 PATIENT COUNSELING INFORMATION**

See FDA-Approved Patient Labeling (Medication Guide).

- It is important to instruct patients to adhere to dietary instructions and to have blood glucose and glycosylated hemoglobin tested regularly. During periods of stress such as fever, trauma, infection, or surgery, medication requirements may change and patients should be reminded to seek medical advice promptly.
- Patients who experience an unusually rapid increase in weight or edema or who develop shortness of breath or other symptoms of heart failure while on pioglitazone tablets should immediately report these symptoms to a physician.
- Tell patients to promptly stop taking pioglitazone tablets and seek immediate medical advice if there is unexplained nausea, vomiting, abdominal pain, fatigue, anorexia, or dark urine as these symptoms may be due to hepatotoxicity.
- Tell patients to promptly report any sign of macroscopic hematuria or other symptoms such as dysuria or urinary urgency that develop or increase during treatment as these may be due to bladder cancer.
- Tell patients to take pioglitazone tablets once daily. Pioglitazone tablets can be taken with or without meals. If a dose is missed on one day, the dose should not be

doubled the following day.

- When using combination therapy with insulin or other antidiabetic medications, the risks of hypoglycemia, its symptoms and treatment, and conditions that predispose to its development should be explained to patients and their family members.
- Inform female patients that treatment with pioglitazone tablets, like other thiazolidinediones, may result in an unintended pregnancy in some premenopausal anovulatory females due to its effect on ovulation [ *see Use in Specific Populations ( 8.3)* ].

Manufactured In Israel By:

### Teva Pharmaceutical Ind. Ltd.

Jerusalem, 9777402, Israel

Manufactured For:

#### Teva Pharmaceuticals USA, Inc.

North Wales, PA 19454

Rev. G 12/2017

### **MEDICATION GUIDE**

#### Pioglitazone (pye oh glí ta zone) Tablets USP

Read this Medication Guide carefully before you start taking pioglitazone tablets and each time you get a refill. There may be new information. This information does not take the place of talking with your doctor about your medical condition or your treatment. If you have any questions about pioglitazone tablets, ask your doctor or pharmacist.

# What is the most important information I should know about pioglitazone tablets?

# Pioglitazone tablets can cause serious side effects, including new or worse heart failure.

- Pioglitazone tablets can cause your body to keep extra fluid (fluid retention), which leads to swelling (edema) and weight gain. Extra body fluid can make some heart problems worse or lead to heart failure. Heart failure means your heart does not pump blood well enough
- Do not take pioglitazone tablets if you have severe heart failure
- If you have heart failure with symptoms (such as shortness of breath or swelling), even if these symptoms are not severe, pioglitazone tablets may not be right for you

# Call your doctor right away if you have any of the following:

- swelling or fluid retention, especially in the ankles or legs
- shortness of breath or trouble breathing, especially when you lie down
- an unusually fast increase in weight
- unusual tiredness

Pioglitazone tablets can have other serious side effects. See " What are the possible side effects of pioglitazone tablets?"

#### What are pioglitazone tablets?

Pioglitazone tablets are a prescription medicine used with diet and exercise to improve blood sugar (glucose) control in adults with type 2 diabetes. Pioglitazone tablets are a diabetes medicine called pioglitazone that may be taken alone or with other diabetes medicines.

It is not known if pioglitazone tablets are safe and effective in children under the age of 18. Pioglitazone tablets are not recommended for use in children.

Pioglitazone tablets are not for people with type 1 diabetes.

Pioglitazone tablets are not for people with diabetic ketoacidosis (increased ketones in your blood or urine).

#### Who should not take pioglitazone tablets?

# See "What is the most important information I should know about pioglitazone tablets?"

#### Do not take pioglitazone tablets if you:

- have severe heart failure
- are allergic to any of the ingredients in pioglitazone tablets. See the end of this Medication Guide for a complete list of ingredients in pioglitazone tablets

Talk to your doctor before taking pioglitazone tablets if you have either of these conditions.

### What should I tell my doctor before taking pioglitazone tablets?

Before you take pioglitazone tablets, tell your doctor if you:

- have heart failure
- have type 1 ("juvenile") diabetes or had diabetic ketoacidosis
- have a type of diabetic eye disease that causes swelling in the back of the eye (macular edema)
- have liver problems
- have or have had cancer of the bladder
- **are pregnant or plan to become pregnant.** It is not known if pioglitazone tablets can harm your unborn baby. Talk to your doctor if you are pregnant or plan to become pregnant about the best way to control your blood glucose levels while pregnant
- are a premenopausal woman (before the "change of life") who does not have periods regularly or at all. Pioglitazone tablets may increase your chance of becoming pregnant. Talk to your doctor about birth control choices while taking pioglitazone tablets. Tell your doctor right away if you become pregnant while taking pioglitazone tablets
- are breastfeeding or plan to breastfeed. It is not known if pioglitazone hydrochloride passes into your milk and if it can harm your baby. Talk to your doctor about the best way to control your blood glucose levels while breastfeeding

**Tell your doctor about all the medicines you take** including prescription and over the counter medicines, vitamins, and herbal supplements.

Pioglitazone tablets and some of your other medicines can affect each other. You may need to have your dose of pioglitazone tablets or certain other medicines changed. Know the medicines you take. Keep a list of your medicines and show it to your doctor and pharmacist before you start a new medicine. They will tell you if it is okay to take pioglitazone tablets with other medicines.

# How should I take pioglitazone tablets?

- Take pioglitazone tablets exactly as your doctor tells you to take them
- Your doctor may change your dose of pioglitazone tablets. Do not change your pioglitazone tablet dose unless your doctor tells you to
- Pioglitazone tablets may be prescribed alone or with other diabetes medicines. This will depend on how well your blood sugar is controlled
- Take pioglitazone tablets one time each day, with or without food
- If you miss a dose of pioglitazone tablets, take your next dose as prescribed unless your doctor tells you differently. Do not take two doses at one time the next day
- If you take too many pioglitazone tablets, call your doctor or go to the nearest hospital emergency room right away
- If your body is under stress such as from a fever, infection, accident, or surgery the dose of your diabetes medicines may need to be changed. Call your doctor right away
- Stay on your diet and exercise programs and test your blood sugar regularly while taking pioglitazone tablets
- Your doctor should do certain blood tests before you start and while you take pioglitazone tablets
- Your doctor should also do hemoglobin A1C testing to check how well your blood sugar is controlled with pioglitazone tablets
- Your doctor should check your eyes regularly while you take pioglitazone tablets

# What are the possible side effects of pioglitazone tablets?

#### Pioglitazone tablets may cause serious side effects including:

- See "What is the most important information I should know about pioglitazone tablets?"
- **low blood sugar (hypoglycemia).** This can happen if you skip meals, if you also use another medicine that lowers blood sugar, or if you have certain medical problems. Lightheadedness, dizziness, shakiness, or hunger may happen if your blood sugar is too low. Call your doctor if low blood sugar levels are a problem for you
- liver problems. Call your doctor right away if you have:
  - nausea or vomiting
  - stomach pain
  - unusual or unexplained tiredness
  - loss of appetite
  - dark urine
  - yellowing of your skin or the whites of your eyes
- **bladder cancer.** There may be an increased chance of having bladder cancer when you take pioglitazone tablets. You should not take pioglitazone tablets if you are receiving treatment for bladder cancer. Tell your doctor right away if you have any of the following symptoms of bladder cancer:
  - $\circ~$  blood or a red color in your urine
  - an increased need to urinate
  - pain while you urinate

- **broken bones (fractures).** Usually in the hand, upper arm, or foot in women. Talk to your doctor for advice on how to keep your bones healthy.
- diabetic eye disease with swelling in the back of the eye (macular edema). Tell your doctor right away if you have any changes in your vision. Your doctor should check your eyes regularly
- release of an egg from an ovary in a woman (ovulation) leading to pregnancy. Ovulation may happen when premenopausal women who do not have regular monthly periods take pioglitazone tablets. This can increase your chance of getting pregnant

The most common side effects of pioglitazone tablets include:

- • cold-like symptoms (upper respiratory tract infection)
  - headache
  - sinus infection
  - muscle pain
  - sore throat

Tell your doctor if you have any side effect that bothers you or that does not go away. These are not all the side effects of pioglitazone tablets. For more information, ask your doctor or pharmacist.

Call your doctor for medical advice about side effects. You may report side effects to FDA at 1-800-FDA-1088.

#### How should I store pioglitazone tablets?

- Store pioglitazone tablets at 20° to 25°C (68° to 77°F). Keep pioglitazone tablets in the original container and protect from light
- Keep the pioglitazone tablet bottle tightly closed and keep tablets dry
- Keep pioglitazone tablets and all medicines out of the reach of children

# General information about the safe and effective use of pioglitazone tablets

Medicines are sometimes prescribed for purposes other than those listed in a Medication Guide. Do not use pioglitazone tablets for a condition for which they were not prescribed. Do not give pioglitazone tablets to other people, even if they have the same symptoms you have. They may harm them.

This Medication Guide summarizes the most important information about pioglitazone tablets. If you would like more information, talk with your doctor. You can ask your doctor or pharmacist for information about pioglitazone tablets that is written for healthcare professionals. For more information, call 1-888-838-2872.

#### What are the ingredients in pioglitazone tablets USP?

Active Ingredient: pioglitazone hydrochloride, USP

Inactive Ingredients: carboxymethylcellulose calcium, hydroxypropyl cellulose, magnesium stearate, and mannitol.

This Medication Guide has been approved by the U.S. Food and Drug Administration.

Manufactured In Israel By:

#### Teva Pharmaceutical Ind. Ltd.

Jerusalem, 9777402, Israel

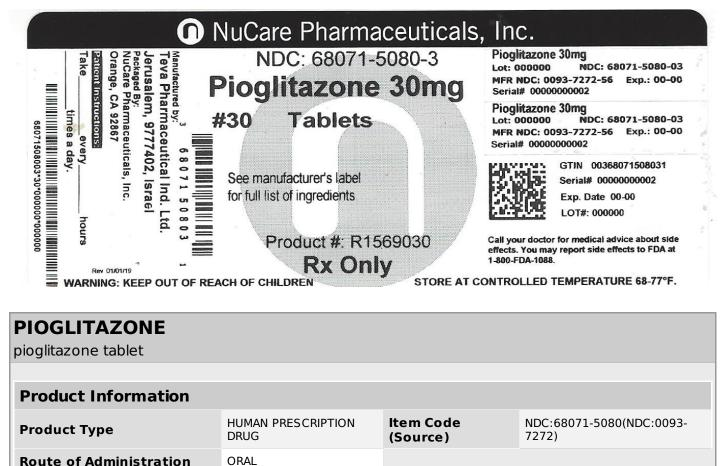
Manufactured For:

#### Teva Pharmaceuticals USA, Inc.

North Wales, PA 19454

Rev. B 12/2016

### Package/Label Display Panel



| Active Ingredient/Active Moiety                                                                                                                           |                      |          |  |  |  |  |  |
|-----------------------------------------------------------------------------------------------------------------------------------------------------------|----------------------|----------|--|--|--|--|--|
| Ingredient Name                                                                                                                                           | Basis of<br>Strength | Strengt  |  |  |  |  |  |
| PIOGLITAZONE HYDROCHLORIDE (UNII: JQT35NPK6C) (PIOGLITAZONE - UNII:X40V71U42S)                                                                            | PIOGLITAZ ONE        | 30 mg    |  |  |  |  |  |
|                                                                                                                                                           |                      |          |  |  |  |  |  |
|                                                                                                                                                           |                      |          |  |  |  |  |  |
| Inactive Ingredients                                                                                                                                      |                      |          |  |  |  |  |  |
| Inactive Ingredients<br>Ingredient Name                                                                                                                   |                      | Strength |  |  |  |  |  |
| Ingredient Name                                                                                                                                           |                      | Strength |  |  |  |  |  |
| Inactive Ingredients<br>Ingredient Name<br>CARBOXYMETHYLCELLULOSE CALCIUM (UNII: UTY7PDF93L)<br>HYDROXYPROPYL CELLULOSE (1600000 WAMW) (UNII: RFW2ET671P) |                      | Strength |  |  |  |  |  |
| Ingredient Name<br>CARBOXYMETHYLCELLULOSE CALCIUM (UNII: UTY7PDF93L)                                                                                      |                      | Strength |  |  |  |  |  |

| <b>Product Chara</b>          | acteristics                                       |                         |                       |
|-------------------------------|---------------------------------------------------|-------------------------|-----------------------|
| Color                         | white (white to off-white)                        | Score no score          |                       |
| Shape                         | ROUND                                             | Size                    | 7mm                   |
| Flavor                        |                                                   | Imprint Code            | TEVA;7272             |
| Contains                      |                                                   |                         |                       |
|                               |                                                   |                         |                       |
| Packaging                     |                                                   |                         |                       |
| # Item Code                   | Package Description                               | Marketing Start<br>Date | Marketing End<br>Date |
| <b>1</b> NDC:68071-<br>5080-3 | 30 in 1 BOTTLE; Type 0: Not a Combination Product | 10/03/2019              |                       |
|                               |                                                   |                         |                       |
|                               |                                                   |                         |                       |
| Marketing                     | Information                                       |                         |                       |
| Marketing                     | Application Number or Monograph<br>Citation       | Marketing Start<br>Date | Marketing End<br>Date |
| Category                      | Citation                                          |                         |                       |

Labeler - NuCare Pharmaceuticals, Inc. (010632300)

# Establishment

| Name                         | Address | ID/FEI    | <b>Business Operations</b> |
|------------------------------|---------|-----------|----------------------------|
| NuCare Pharmaceuticals, Inc. |         | 010632300 | relabel(68071-5080)        |

Revised: 2/2021

NuCare Pharmaceuticals, Inc.