# THYROID- thyroid tablet ANI Pharmaceuticals, Inc.

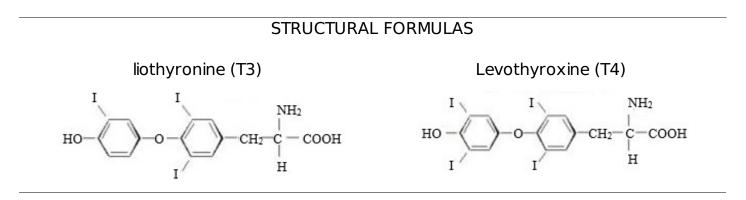
Disclaimer: This drug has not been found by FDA to be safe and effective, and this labeling has not been approved by FDA. For further information about unapproved drugs, click here.

-----

#### Thyroid Tablets USP Rx only

#### DESCRIPTION

Thyroid Tablets USP for oral use are a natural preparation derived from porcine thyroid glands. (T3 liothyronine is approximately four times as potent as T4 levothyroxine on a microgram for microgram basis.) They provide 38 mcg levothyroxine (T4) and 9 mcg liothyronine (T3) per grain of thyroid. The inactive ingredients are calcium stearate, colloidal silicon dioxide, dextrose, microcrystalline cellulose, and sodium starch glycolate.



## **CLINICAL PHARMACOLOGY**

The steps in the synthesis of the thyroid hormones are controlled by thyrotropin (Thyroid Stimulating Hormone, TSH) secreted by the anterior pituitary. This hormone's secretion is in turn controlled by a feedback mechanism effected by the thyroid hormones themselves and by thyrotropin releasing hormone (TRH), a tripeptide of hypothalamic origin. Endogenous thyroid hormone secretion is suppressed when exogenous thyroid hormones are administered to euthyroid individuals in excess of the normal gland's secretion.

The mechanisms by which thyroid hormones exert their physiologic action are not well understood. These hormones enhance oxygen consumption by most tissues of the body, increase the basal metabolic rate, and the metabolism of carbohydrates, lipids, and proteins. Thus, they exert a profound influence on every organ system in the body and are of particular importance in the development of the central nervous system.

The normal thyroid gland contains approximately 200 mcg of levothyroxine (T4) per gram of gland, and 15 mcg of liothyronine (T3) per gram. The ratio of these two hormones in the circulation does not represent the ratio in the thyroid gland, since about 80% of peripheral liothyronine (T3) comes from monodeiodination of levothyroxine (T4). Peripheral monodeiodination of levothyroxine (T4) at the 5 position (inner ring) also results in the formation of reverse liothyronine (T3), which is calorigenically inactive.

Liothyronine (T3) levels are low in the fetus and newborn, in old age, in chronic caloric deprivation, hepatic cirrhosis, renal failure, surgical stress, and chronic illnesses representing what has been called the "T3 thyronine syndrome."

## Pharmacokinetics

Animal studies have shown that levothyroxine (T4) is only partially absorbed from the gastrointestinal tract. The degree of absorption is dependent on the vehicle used for its administration and by the character of the intestinal contents, the intestinal flora, including plasma protein, and soluble dietary factors, all of which bind thyroid and thereby make it unavailable for diffusion. Only 41% is absorbed when given in a gelatin capsule as opposed to a 74% absorption when given with an albumin carrier.

Depending on other factors, absorption has varied from 48 to 79% of the administered dose. Fasting increases absorption. Malabsorption syndromes, as well as dietary factors, (children's soybean formula, concomitant use of anionic exchange resins such as cholestyramine) cause excessive fecal loss. Liothyronine (T3) is almost totally absorbed, 95 % in 4 hours. The hormones contained in the natural preparations are absorbed in a manner similar to the synthetic hormones.

More than 99% of circulating hormones are bound to serum proteins, including thyroidbinding globulin (TBg), thyroid-binding prealbumin (TBPA), and albumin (TBa), whose capacities and affinities vary for the hormones. The higher affinity of levothyroxine (T4) for both TBg and TBPA as compared to liothyronine (T3) partially explains the higher serum levels and longer half-life of the former hormone. Both protein-bound hormones exist in reverse equilibrium with minute amounts of free hormone, the latter accounting for the metabolic activity.

Deiodination of levothyroxine (T4) occurs at a number of sites, including liver, kidney, and other tissues. The conjugated hormone, in the form of glucuronide or sulfate, is found in the bile and gut where it may complete an enterohepatic circulation. 85% of levothyroxine (T4) metabolized daily is deiodinated.

# INDICATIONS AND USAGE

Thyroid Tablets are indicated:

- 1. As replacement or supplemental therapy in patients with hypothyroidism of any etiology, except transient hypothyroidism during the recovery phase of subacute thyroiditis. This category includes cretinism, myxedema, and ordinary hypothyroidism in patients of any age (children, adults, the elderly), or state (including pregnancy); primary hypothyroidism resulting from functional deficiency, primary atrophy, partial or total absence of thyroid gland, or the effects of surgery, radiation, or drugs, with or without the presence of goiter; and secondary (pituitary), or tertiary (hypothalamic) hypothyroidism (see **WARNINGS**).
- 2. As pituitary TSH suppressants, in the treatment or prevention of various types of euthyroid goiters, including thyroid nodules, subacute or chronic lymphocytic thyroiditis (Hashimoto's), multinodular goiter, and in the management of thyroid cancer.

## CONTRAINDICATIONS

Thyroid hormone preparations are generally contraindicated in patients with diagnosed but as yet uncorrected adrenal cortical insufficiency, untreated thyrotoxicosis, and apparent hypersensitivity to any of their active or extraneous constituents. There is no well-documented evidence from the literature, however, of true allergic or idiosyncratic reactions to thyroid hormone.

#### WARNINGS

Drugs with thyroid hormone activity, alone or together with other therapeutic agents, have been used for the treatment of obesity. In euthyroid patients, doses within the range of daily hormonal requirements are ineffective for weight reduction. Larger doses may produce serious or even life-threatening manifestations of toxicity, particularly when given in association with sympathomimetic amines such as those used for their anorectic effects.

The use of thyroid hormones in the therapy of obesity, alone or combined with other drugs, is unjustified and has been shown to be ineffective. Neither is their use justified for the treatment of male or female infertility unless this condition is accompanied by hypothyroidism.

# PRECAUTIONS

#### General

Thyroid hormones should be used with great caution in a number of circumstances where the integrity of the cardiovascular system, particularly the coronary arteries, is suspected. These include patients with angina pectoris or the elderly, in whom there is a greater likelihood of occult cardiac disease. In these patients therapy should be initiated with low doses, i.e., 15 to30 mg Thyroid Tablets. When, in such patients, a euthyroid state can only be reached at the expense of an aggravation of the cardiovascular disease, thyroid hormone dosage should be reduced.

Thyroid hormone therapy in patients with concomitant diabetes mellitus or diabetes insipidus or adrenal cortical insufficiency aggravates the intensity of their symptoms. Appropriate adjustments of the various therapeutic measures directed at these concomitant endocrine diseases are required. The therapy of myxedema coma requires simultaneous administration of glucocorticoids (see **DOSAGE AND ADMINISTRATION**).

Hypothyroidism decreases and hyperthyroidism increases the sensitivity to oral anticoagulants. Prothrombin time should be closely monitored in thyroid-treated patients on oral anticoagulants and dosage of the latter agents adjusted on the basis of frequent prothrombin time determinations. In infants, excessive doses of thyroid hormone preparations may produce craniosynostosis.

## Information for the Patient

Patients on thyroid hormone preparations and parents of children on thyroid therapy should be informed that:

- 1. Replacement therapy is to be taken essentially for life, with the exception of cases of transient hypothyroidism, usually associated with thyroiditis, and in those patients receiving a therapeutic trial of the drug.
- 2. They should immediately report during the course of therapy any signs or symptoms of thyroid hormone toxicity, e.g., chest pain, increased pulse rate, palpitations, excessive sweating, heat intolerance, nervousness, or any other unusual event.
- 3. In case of concomitant diabetes mellitus, the daily dosage of antidiabetic medication may need readjustment as thyroid hormone replacement is achieved. If thyroid medication is stopped, a downward readjustment of the dosage of insulin or oral hypoglycemic agent may be necessary to avoid hypoglycemia. At all times, close monitoring of urinary glucose levels is mandatory in such patients.
- 4. In case of concomitant oral anticoagulant therapy, the prothrombin time should be measured frequently to determine if the dosage of oral anticoagulants is to be readjusted.
- 5. Partial loss of hair may be experienced by children in the first few months of thyroid therapy, but this is usually a transient phenomenon and later recovery is usually the rule.

# Laboratory Tests

Treatment of patients with thyroid hormones requires the periodic assessment of thyroid status by means of appropriate laboratory tests besides the full clinical evaluation. The TSH suppression test can be used to test the effectiveness of any thyroid preparation bearing in mind the relative insensitivity of the infant pituitary to the negative feedback effect of thyroid hormones. Serum T4 levels can be used to test the effectiveness of all thyroid medications except T3. When the total serum T4 is low but TSH is normal, a test specific to assess unbound (free) T4 levels is warranted. Specific measurements of T4 and T3 by competitive protein binding or radioimmunoassay are not influenced by blood levels of organic or inorganic iodine.

# **Drug Interactions**

Oral Anticoagulants – Thyroid hormones appear to increase catabolism of vitamin Kdependent clotting factors. If oral anticoagulants are also being given, compensatory increases in clotting factor synthesis are impaired. Patients stabilized on oral anticoagulants who are found to require thyroid replacement therapy should be watched very closely when thyroid is started. If a patient is truly hypothyroid, it is likely that a reduction in anticoagulant dosage will be required. No special precautions appear to be necessary when oral anticoagulant therapy is begun in a patient already stabilized on maintenance thyroid replacement therapy.

Insulin or Oral Hypoglycemics – Initiating thyroid replacement therapy may cause increases in insulin or oral hypoglycemic requirements. The effects seen are poorly understood and depend upon a variety of factors such as dose and type of thyroid preparations and endocrine status of the patient. Patients receiving insulin or oral hypoglycemics should be closely watched during initiation of thyroid replacement therapy.

Cholestyramine or Colestipol – Cholestyramine or colestipol binds both levothyroxine (T4) and liothyronine (T3) in the intestine, thus impairing absorption of these thyroid hormones. In vitro studies indicate that the binding is not easily removed. Therefore, four to five hours should elapse between administration of cholestyramine or colestipol and thyroid hormones.

Estrogen, Oral Contraceptives – Estrogens tend to increase serum thyroxine-binding globulin (TBg). In a patient with a nonfunctioning thyroid gland who is receiving thyroid replacement therapy, free levothyroxine (T4) may be decreased when estrogens are started thus increasing thyroid requirements. However, if the patient's thyroid gland has sufficient function, the decreased free levothyroxine (T4) will result in a compensatory increase in levothyroxine (T4) output by the thyroid. Therefore, patients without a functioning thyroid gland who are on thyroid replacement therapy may need to increase their thyroid dose if estrogens or estrogen-containing oral contraceptives are given.

# **Drug/Laboratory Test Interactions**

The following drugs or moieties are known to interfere with laboratory tests performed in patients on thyroid hormone therapy: androgens, corticosteroids, estrogens, oral contraceptives containing estrogens, iodine-containing preparations, and the numerous preparations containing salicylates.

- Changes in TBg concentration should be taken into consideration in the interpretation of levothyroxine (T4) and liothyronine (T3) values. In such cases, the unbound (free) hormone should be measured. Pregnancy, estrogens, and estrogen-containing oral contraceptives increase TBg concentrations. TBg may also be increased during infectious hepatitis. Decreases in TBg concentrations are observed in nephrosis, acromegaly, and after androgen or corticosteroid therapy. Familial hyper- or hypothyroxine-binding-globulinemias have been described. The incidence of TBg deficiency approximates 1 in 9000. The binding of levothyroxine by TBPA is inhibited by salicylates.
- 2. Medicinal or dietary iodine interferes with all in vivo tests of radio-iodine uptake, producing low uptakes which may not be relative of a true decrease in hormone synthesis.
- 3. The persistence of clinical and laboratory evidence of hypothyroidism in spite of adequate dosage replacement indicates either poor patient compliance, poor absorption, excessive fecal loss, or inactivity of the preparation. Intracellular resistance to thyroid hormone is quite rare.

# Carcinogenesis, Mutagenesis, and Impairment of Fertility

A reportedly apparent association between prolonged thyroid therapy and breast cancer has not been confirmed and patients on thyroid for established indications should not discontinue therapy. No confirmatory long-term studies in animals have been performed to evaluate carcinogenic potential, mutagenicity, or impairment of fertility in either males or females.

Thyroid hormones do not readily cross the placental barrier. The clinical experience to date does not indicate any adverse effect on fetuses when thyroid hormones are administered to pregnant women. On the basis of current knowledge, thyroid replacement therapy to hypothyroid women should not be discontinued during

pregnancy.

#### **Nursing Mothers**

Minimal amounts of thyroid hormones are excreted in human milk. Thyroid is not associated with serious adverse reactions and does not have a known tumorigenic potential. However, caution should be exercised when thyroid is administered to a nursing woman.

#### Pediatric Use

Pregnant mothers provide little or no thyroid hormone to the fetus. The incidence of congenital hypothyroidism is relatively high (1:4,000) and the hypothyroid fetus would not derive any benefit from the small amounts of hormone crossing the placental barrier. Routine determinations of serum T4 and/or TSH is strongly advised in neonates in view of the deleterious effects of thyroid deficiency on growth and development.

Treatment should be initiated immediately upon diagnosis, and maintained for life, unless transient hypothyroidism is suspected; in which case, therapy may be interrupted for 2 to 8 weeks after the age of 3 years to reassess the condition. Cessation of therapy is justified in patients who have maintained a normal TSH during those 2 to 8 weeks.

## ADVERSE REACTIONS

Adverse reactions other than those indicative of hyperthyroidism because of therapeutic overdosage, either initially or during the maintenance period, are rare (see **OVERDOSAGE**).

# OVERDOSAGE

## Signs and Symptoms

Excessive doses of thyroid result in a hypermetabolic state resembling in every respect the condition of endogenous origin. The condition may be self-induced.

## Treatment of Overdosage

Dosage should be reduced or therapy temporarily discontinued if signs and symptoms of overdosage appear.

Treatment may be reinstituted at a lower dosage. In normal individuals, normal hypothalamic-pituitary-thyroid axis function is restored in 6 to 8 weeks after thyroid suppression.

Treatment of acute massive thyroid hormone overdosage is aimed at reducing gastrointestinal absorption of the drugs and counteracting central and peripheral effects, mainly those of increased sympathetic activity. Vomiting may be induced initially if further gastrointestinal absorption can reasonably be prevented and barring contraindications such as coma, convulsions, or loss of the gagging reflex. Treatment is symptomatic and supportive. Oxygen may be administered and ventilation maintained. Cardiac glycosides may be indicated if congestive heart failure develops. Measures to control fever, hypoglycemia, or fluid loss should be instituted if needed. Antiadrenergic agents, particularly propranolol, have been used advantageously in the treatment of increased sympathetic activity. Propranolol may be administered intravenously at a dosage of 1 to 3 mg, over a 10-minute period or orally, 80 to 160 mg/day, initially, especially when no contraindications exist for its use.

Other adjunctive measures may include administration of cholestyramine to interfere with thyroxine absorption, and glucocorticoids to inhibit conversion of T4 to T3.

## DOSAGE AND ADMINISTRATION

The dosage of thyroid hormones is determined by the indication and must in every case be individualized according to patient response and laboratory findings.

Thyroid hormones are given orally. In acute, emergency conditions, injectable levothyroxine sodium (T4) may be given intravenously when oral administration is not feasible or desirable, as in the treatment of myxedema coma, or during total parenteral nutrition. Intramuscular administration is not advisable because of reported poor absorption.

#### Hypothyroidism

Therapy is usually instituted using low doses, with increments which depend on the cardiovascular status of the patient. The usual starting dose is 30 mg of Thyroid Tablets, with increments of 15 mg every 2 to 3 weeks. A lower starting dosage, 15 mg/day, is recommended in patients with long-standing myxedema, particularly if cardiovascular impairment is suspected, in which case extreme caution is recommended. The appearance of angina is an indication for a reduction in dosage. Most patients require 60 to 120 mg/day. Failure to respond to doses of 180 mg suggests lack of compliance or malabsorption. Maintenance dosages 60 to 120 mg/day usually result in normal serum T4 and T3 levels. Adequate therapy usually results in normal TSH and T4 levels after 2 to 3 weeks of therapy.

Readjustment of thyroid hormone dosage should be made within the first four weeks of therapy, after proper clinical and laboratory evaluations, including serum levels of T4, bound and free, and TSH.

Liothyronine (T3) may be used in preference to levothyroxine (T4) during radio-isotope scanning procedures, since induction of hypothyroidism in those cases is more abrupt and can be of shorter duration. It may also be preferred when impairment of peripheral conversion of levothyroxine (T4) and liothyronine (T3) is suspected.

#### Myxedema Coma

Myxedema coma is usually precipitated in the hypothyroid patient of long-standing by intercurrent illness or drugs such as sedatives and anesthetics and should be considered a medical emergency. Therapy should be directed at the correction of electrolyte disturbances and possible infection besides the administration of thyroid hormones. Corticosteroids should be administered routinely. Levothyroxine (T4) and liothyronine (T3) may be administered via a nasogastric tube but the preferred route of administration of both hormones is intravenous. Levothyroxine sodium (T4) is given at a starting dose of 400 mcg (100 mcg/mL) given rapidly, and is usually well tolerated, even in the elderly. This initial dose is followed by daily supplements of 100 to 200 mcg given

IV. Normal T4 levels are achieved in 24 hours followed in 3 days by threefold elevation of T3. Oral therapy with thyroid hormone would be resumed as soon as the clinical situation has been stabilized and the patient is able to take oral medication.

# Thyroid Cancer

Exogenous thyroid hormone may produce regression of metastases from follicular and papillary carcinoma of the thyroid and is used as ancillary therapy of these conditions with radioactive iodine. TSH should be suppressed to low or undetectable levels. Therefore, larger amounts of thyroid hormone than those used for replacement therapy are required. Medullary carcinoma of the thyroid is usually unresponsive to this therapy.

# **Thyroid Suppression Therapy**

Administration of thyroid hormone in doses higher than those produced physiologically by the gland results in suppression of the production of endogenous hormone. This is the basis for the thyroid suppression test and is used as an aid in the diagnosis of patients with signs of mild hyperthyroidism in whom base line laboratory tests appear normal, or to demonstrate thyroid gland autonomy in patients with Grave's ophthalmopathy. 131I uptake is determined before and after the administration of the exogenous hormone. A 50% or greater suppression of uptake indicates a normal thyroid-pituitary axis and thus rules out thyroid gland autonomy.

For adults, the usual suppressive dose of levothyroxine (T4) is 1.56 mcg/kg of body weight per day given for 7 to 10 days. These doses usually yield normal serum T4 and T3 levels and lack of response to TSH.

Thyroid hormones should be administered cautiously to patients in whom there is strong suspicion of thyroid gland autonomy, in view of the fact that the exogenous hormone effects will be additive to the endogenous source.

# Pediatric Dosage

Pediatric dosage should follow the recommendations summarized in Table 1. In infants with congenital hypothyroidism, therapy with full doses should be instituted as soon as the diagnosis has been made.

# Table 1: Recommended Pediatric Dosage for Congenital Hypothyroidism

		Thyroid Tablets
Age	Dose per day	Daily dose per kg of body weight
0 to 6 months	15 to 30 mg	4.8 to 6 mg
6 to 12 months	30 to 45 mg	3.6 to 4.8 mg
1 to 5 years	45 to 60 mg	3 to 3.6 mg
6 to12 years	60 to 90 mg	2.4 to 3 mg
Over 12 years	Over 90 mg	1.2 to 1.8 mg

# HOW SUPPLIED

Thyroid Tablets USP are supplied as follows:

 $\frac{1}{4}$  grain (15 mg): Light tan, oval, biconvex, uncoated tablets debossed with "N 740" on one side and plain on the other side. They are available in bottles of 100 tablets (NDC 62559-740-01).

<sup>1</sup>/<sub>2</sub> grain (30 mg): Light tan, round, biconvex, uncoated tablets debossed with "N" over "741" on one side and plain on the other side. They are available in bottles of 100 tablets (NDC 62559-741-01).

1 grain (60 mg): Light tan, round, biconvex, uncoated tablets debossed with "N" over "742" on one side and plain on the other side. They are available in bottles of 100 tablets (NDC 62559-742-01).

1  $\frac{1}{2}$  grain (90 mg): Light tan, round, biconvex uncoated tablets debossed with "N" over "743" on one side and plain on the other side. They are available in bottles of 100 tablets (NDC 62559-743-01).

2 grain (120 mg): Light tan, round, biconvex, uncoated tablets debossed with "N" over "744" on one side and plain on the other side. They are available in bottles of 100 tablets (NDC 62559-744-01).

Note: (T3 liothyronine is approximately four times as potent as T4 levothyroxine on a microgram for microgram basis.)

Dispense in a tight, light resistant container as defined in the USP. Protect from moisture.

Store at 20° to 25°C (68° to 77°F); excursions permitted to 15° to 30°C (59° to 86°F) [See USP Controlled Room Temperature].

Thyroid Tablets USP has not been approved by FDA as a new drug.

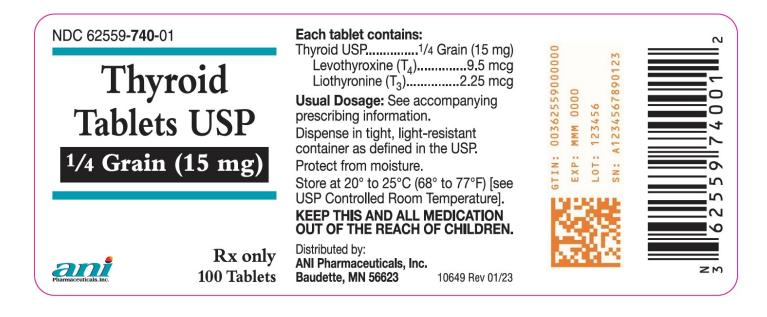
Distributed by: ANI Pharmaceuticals, Inc. Baudette, MN 56623



10654 Rev 01/23

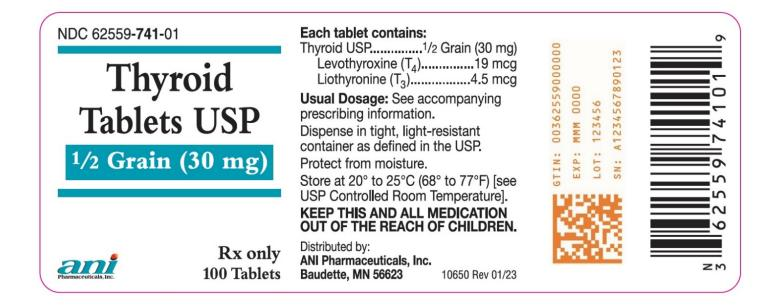
## PACKAGE/LABEL PRINCIPAL DISPLAY PANEL

NDC 62559-740-01 Thyroid Tablets USP ¼ Grain (15 mg) Rx only 100 Tablets



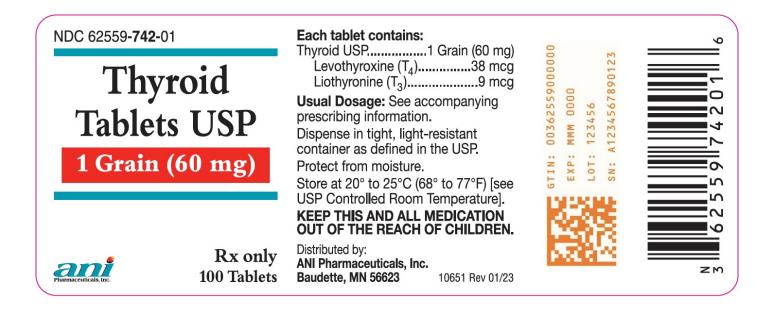
#### PACKAGE/LABEL PRINCIPAL DISPLAY PANEL

NDC 62559-**741**-01 Thyroid Tablets USP ½ Grain (30 mg) Rx only 100 Tablets



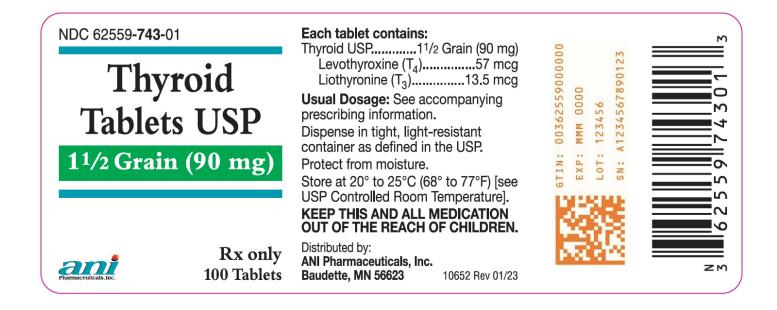
## PACKAGE/LABEL PRINCIPAL DISPLAY PANEL

NDC 62559-**742**-01 Thyroid Tablets USP 1 Grain (60 mg) Rx only 100 Tablets



#### PACKAGE/LABEL PRINCIPAL DISPLAY PANEL

NDC 62559-**743**-01 Thyroid Tablets USP 1½ Grain (90 mg) Rx only 100 Tablets



#### PACKAGE/LABEL PRINCIPAL DISPLAY PANEL

NDC 62559-744-01 Thyroid Tablets USP 2 Grain (120 mg) Rx only 100 Tablets

NDC 62559-744-01 Thyroid Tablets USP	Each tablet contains: Thyroid USP2 Grain (120 mg) Levothyroxine $(T_4)$ 76 mcg Liothyronine $(T_3)$ 18 mcg Usual Dosage: See accompanying prescribing information. Dispense in tight, light-resistant container as defined in the USP.	0036255900000 MMM 0000 123456 1234567890123	7 4 4 0 1
2 Grain (120 mg)	Protect from moisture. Store at 20° to 25°C (68° to 77°F) [see	GTIN: EXP: LOT: SN: A	59
	USP Controlled Room Temperature]. KEEP THIS AND ALL MEDICATION OUT OF THE REACH OF CHILDREN.		6 2 5
Rx only 100 Tablets	Distributed by: ANI Pharmaceuticals, Inc. Baudette, MN 56623 10653 Rev 01/23	27874S	ZM

THYROID							
hyroid tablet							
Product Informat	ion						
Product Type		HUMAN PRESCRIPTION DRU	JG	lten	n Code (Source)	ND	C:62559-740
Route of Administrat	tion	ORAL					
Active Ingredient//	Active	Moiety					
	Ingred	ient Name			Basis of Streng	gth	Strength
THYROID (UNII: 6RV0240	AUQ) (THY	(ROID - UNII:6RV024OAUQ)			THYROID		15 mg
	<b></b>						
Inactive Ingredien	τς						
		Ingredient Name					Strength
SILICON DIOXIDE (UNII:							
MICROCRYSTALLINE CE	LLULOSE	<b>112</b> (UNII: X7XJ6RM9Q2)					
SODIUM STARCH GLYCO	DLATE TY	<b>PE A</b> (UNII: H8AV0SQX4D)					
CALCIUM STEARATE (UN	NII: 776XM	7047L)					
ANHYDROUS DEXTROSE	(UNII: 55	L0G7R0OK)					
<b>Product Character</b>	ristics						
Color	BROWN (li	ght tan)	Score	•		no s	core
Shape	OVAL		Size			8mn	n
Flavor			Impri	nt C	ode	N74	0
Contains							
Packaging							
				B4	ulation Ctout	N4	ation Fod

#	Item Code	Package Description	Marketing Start Date	Marketing End Date
	NDC:62559-740- 01	100 in 1 BOTTLE; Type 0: Not a Combination Product	06/15/2023	
Μ	arketing	Information		
	Marketing Category	Application Number or Monograph Citation	Marketing Start Date	Marketing End Date
Un oth	Category approved drug		-	-
	Category approved drug		Date	-

THYROID thyroid tablet							
Product Informat	ion						
Product Type		HUMAN PRESCRIPTION DRU	G	Item	n Code (Source)	ſ	NDC:62559-741
Route of Administra	tion	ORAL					
Active Ingredient/	Active	Mojety					
Active ingredient,		ent Name			Basis of Stre	nath	Strength
THYROID (UNII: 6RV0240	-				THYROID	ing ci	30 mg
Inactive Ingredier	nts						
		Ingredient Name					Strength
SILICON DIOXIDE (UNII:	•	· ·					
MICROCRYSTALLINE CE		· · · · · · · · · · · · · · · · · · ·					
		<b>PE A</b> (UNII: H8AV0SQX4D)					
CALCIUM STEARATE (UI							
ANHYDROUS DEXTROSI	E (UNII: 55	LUG / RUUK)					
<b>Product Characte</b>	ristics						
Color	BROWN (lig	ght tan)	Scor	e		n	o score
Shape	ROUND		Size			6	mm
Flavor			Impr	rint Co	ode	N	;741
Contains							
Packaging							
# Item Code	Pac	kage Description		Ma	rketing Start Date	Ma	arketing End Date
<b>1</b> NDC:62559-741- 100 Prod		E; Type 0: Not a Combination	on	06/15/	2023		

Marketing In	formation		
Marketing Category	Application Number or Monograph Citation	Marketing Start Date	Marketing End Date
Unapproved drug other		06/15/2023	

-	HYROID yroid tablet							
Ρ	roduct Infor	mation						
P	roduct Type		HUMAN PRESCRIPTION DR	UG	ltem Co	ode (Source)	ND	C:62559-742
	oute of Admini	stration	ORAL					
Δ	ctive Ingredi	ont/Activo	Moiety					
~	cuve mgreur		ient Name			Basis of Stre	nath	Strength
Tŀ	<b>IYROID</b> (UNII: 6RV	-	YROID - UNII:6RV024OAUQ)			ROID	ngtn	60 mg
In	active Ingre	dients						··
_			Ingredient Name					Strength
			U4) E <b>112</b> (UNII: X7XJ6RM9Q2)					
C/	DDIUM STARCH ( ALCIUM STEARAT NHYDROUS DEXT	<b>FE</b> (UNII: 776X№						
P	roduct Chara	acteristics						
	olor	BROWN (I	ght tan)	Scor	e		no s	core
Co	olor nape	BROWN (li ROUND	ght tan)	Scor Size	e		no s 7mn	
Ca Sł	olor nape avor		ght tan)	Size	e int Code			n
Ca Sł Fl	nape		ght tan)	Size			7mn	n
Ca Sł Fl	nape avor		ght tan)	Size			7mn	n
Ca Sł Fl Ca	nape avor ontains	ROUND	ght tan) ckage Description	Size	int Code Marke	ting Start Date	7mn N;74	n
Ca Sł Fl Ca	nape avor ontains ackaging Item Code	ROUND		Size Impr	int Code Marke	ting Start Date	7mn N;74	n 12 <b>ceting End</b>
Ca Sh Fl Ca Pa #	nape avor ontains ackaging Item Code NDC:62559-742-	ROUND Pace 100 in 1 BOTT Product	ckage Description LE; Type 0: Not a Combina	Size Impr	int Code Marke I	ting Start Date	7mn N;74	n 12 <b>ceting End</b>

THYROID

thyroid tablet						
Product Infor	mation					
Product Type	mation	HUMAN PRESCRIPTION DRUG	Ito	m Code (Source)		C:62559-743
Route of Admini	istration	ORAL	ite	in code (Source)		02333-743
Route of Admin	istration	ONAL				
Active Ingred	ient/Active	Moiety				
	Ingred	ient Name		Basis of Stre	ngth	Strength
THYROID (UNII: 6R)	V0240AUQ) (TH	YROID - UNII:6RV024OAUQ)		THYROID		90 mg
Inactive Ingre	dients					
<b>y</b>		Ingredient Name				Strength
SILICON DIOXIDE	(UNII: ETJ7Z6XE					<b>...</b>
		E 112 (UNII: X7XJ6RM9Q2)				
		YPE A (UNII: H8AV0SQX4D)				
SODIUM STARCH	GLYCOLATE T	YPE A (UNII: H8AV0SQX4D)				
SODIUM STARCH	GLYCOLATE T TE (UNII: 776XM	<b>YPE A</b> (UNII: H8AV0SQX4D) 17047L)				
SODIUM STARCH	GLYCOLATE T TE (UNII: 776XM	<b>YPE A</b> (UNII: H8AV0SQX4D) 17047L)				
SODIUM STARCH	GLYCOLATE T TE (UNII: 776XM	<b>YPE A</b> (UNII: H8AV0SQX4D) 17047L)				
SODIUM STARCH CALCIUM STEARA ANHYDROUS DEXT	GLYCOLATE T TE (UNII: 776XM TROSE (UNII: 59	<b>YPE A</b> (UNII: H8AV0SQX4D) 17047L)				
SODIUM STARCH CALCIUM STEARA ANHYDROUS DEXT Product Chara	GLYCOLATE T TE (UNII: 776XM TROSE (UNII: 59	YPE A (UNII: H8AV0SQX4D) 17047L) 5L0G7R0OK)	core		no s	core
SODIUM STARCH CALCIUM STEARA ANHYDROUS DEXT <b>Product Chara</b> Color	GLYCOLATE T TE (UNII: 776XM TROSE (UNII: 59 Acteristics	YPE A (UNII: H8AV0SQX4D) 17047L) SL0G7R0OK) ight tan)	core ize		no s 9mn	
SODIUM STARCH CALCIUM STEARA ANHYDROUS DEXT <b>Product Chara</b> Color Shape	GLYCOLATE TY TE (UNII: 776XM TROSE (UNII: 59 Acteristics BROWN (I	YPE A (UNII: H8AV0SQX4D) 17047L) SL0G7R0OK) ight tan)		Code		n
SODIUM STARCH CALCIUM STEARA ANHYDROUS DEXT <b>Product Chara</b> Color Shape Flavor	GLYCOLATE TY TE (UNII: 776XM TROSE (UNII: 59 Acteristics BROWN (I	YPE A (UNII: H8AV0SQX4D) 17047L) SL0G7R0OK) ight tan)	ize	Code	9mn	n
SODIUM STARCH CALCIUM STEARA ANHYDROUS DEXT <b>Product Chara</b> Color Shape Flavor	GLYCOLATE TY TE (UNII: 776XM TROSE (UNII: 59 Acteristics BROWN (I	YPE A (UNII: H8AV0SQX4D) 17047L) SL0G7R0OK) ight tan)	ize	Code	9mn	n
SODIUM STARCH CALCIUM STEARA ANHYDROUS DEXT <b>Product Chara</b> Color Shape Flavor Contains	GLYCOLATE TY TE (UNII: 776XM TROSE (UNII: 59 Acteristics BROWN (I	YPE A (UNII: H8AV0SQX4D) 17047L) SL0G7R0OK) ight tan)	ize	Code	9mn	n
SODIUM STARCH CALCIUM STEARA ANHYDROUS DEXT Product Chara Color Shape Flavor Contains Packaging	GLYCOLATE TY TE (UNII: 776XM TROSE (UNII: 59 Acteristics BROWN (I ROUND	YPE A (UNII: H8AV0SQX4D) 17047L) SL0G7R0OK) ight tan) S	ize nprint (		9mn N;74	n 13
SODIUM STARCH CALCIUM STEARA ANHYDROUS DEXT Product Chara Color Shape Flavor Contains Packaging	GLYCOLATE TY TE (UNII: 776XM TROSE (UNII: 59 Acteristics BROWN (I ROUND	YPE A (UNII: H8AV0SQX4D) 17047L) SL0G7R0OK) ight tan)	ize nprint (	Code arketing Start Date	9mn N;74	n
SODIUM STARCH CALCIUM STEARA ANHYDROUS DEXT Product Chara Color Shape Flavor Contains Packaging # Item Code	GLYCOLATE TY TE (UNII: 776XM TROSE (UNII: 59 Acteristics BROWN (I ROUND	YPE A (UNII: H8AV0SQX4D) 17047L) SL0G7R0OK) ight tan) S	ize nprint (	arketing Start	9mn N;74	n 13 <b>ceting End</b>
SODIUM STARCH CALCIUM STEARA ANHYDROUS DEXT Product Chara Color Shape Flavor Contains Packaging # Item Code 1 NDC:62559-743-	GLYCOLATE TY TE (UNII: 776XM TROSE (UNII: 59 Acteristics BROWN (I ROUND Pau 100 in 1 BOTT	YPE A (UNII: H8AV0SQX4D) 17047L) SL0G7R0OK) ight tan) State of the second secon	ize nprint (	arketing Start Date	9mn N;74	n 13 <b>ceting End</b>
SODIUM STARCH ( CALCIUM STEARA ANHYDROUS DEXT Product Chara Color Shape Flavor Contains Packaging # Item Code 1 NDC:62559-743- 01	GLYCOLATE TY TE (UNII: 776XM TROSE (UNII: 59 ACTERISTICS BROWN (I ROUND 100 in 1 BOTT Product	YPE A (UNII: H8AV0SQX4D) 17047L) SL0G7R0OK) ight tan) Sckage Description LE; Type 0: Not a Combination	ize nprint (	arketing Start Date	9mn N;74	n 13 <b>ceting End</b>
SODIUM STARCH CALCIUM STEARA ANHYDROUS DEXT Product Chara Color Shape Flavor Contains Packaging # Item Code 1 NDC:62559-743-	GLYCOLATE TY TE (UNII: 776XM TROSE (UNII: 59 Acteristics BROWN (I ROUND 100 in 1 BOTT Product	YPE A (UNII: H8AV0SQX4D) 17047L) SL0G7R0OK) ight tan) Sckage Description LE; Type 0: Not a Combination	ize nprint ( Ma 06/15	arketing Start Date	9mn N;74	n 13 <b>ceting End</b>

Pr							
• •	roduct Infor	mation					
Pr	oduct Type		HUMAN PRESCRIPTION DRUC	6	Item Code (Source)	ND	C:62559-744
	oute of Admini	stration	ORAL				
<b>4c</b>	tive Ingredi	ent/Active	Moiety				
		Ingred	ient Name		Basis of Stre	ength	Strength
ГΗ	YROID (UNII: 6RV	/0240AUQ) (TH	YROID - UNII:6RV024OAUQ)		THYROID		120 mg
n	active Ingre	dients					
			Ingredient Name				Strength
		-					
			E 112 (UNII: X7XJ6RM9Q2)				
			YPE A (UNII: H8AV0SQX4D)				
	LCIUM STEARAT						
0							
<b>P</b> I	oduct Chara	acteristics					
	oduct Chara Ior	acteristics BROWN (II	ight tan)	Score		no s	score
Co	lor	BROWN (II ROUND	-	Score Size		no s 10m	
Co Sh		BROWN (li		Size			ım
Co Sh Fla	lor ape	BROWN (li		Size	nt Code	10m	ım
Co Sh Fla	lor ape ivor	BROWN (li		Size		10m	ım
Co Sh Fla Co	lor ape ivor	BROWN (li		Size		10m	ım
Co Sh Fla Co	lor ape ivor ntains	BROWN (II ROUND		Size		10m N;74	ım
Co 5h Fla Co Pa #	lor ape avor ntains ackaging Item Code	BROWN (II ROUND		Size Imprin	nt Code Marketing Start	10m N;74	hm 44 keting End
Co Sh Fla Co Pa #	lor ape ovor ntains ackaging Item Code NDC:62559-744-	BROWN (II ROUND	ckage Description	Size Imprin	nt Code Marketing Start Date	10m N;74	hm 44 keting End
Co Sh Fla Co Pa #	lor ape ovor ntains ackaging Item Code NDC:62559-744-	BROWN (H ROUND 100 in 1 BOTT Product	ckage Description	Size Imprin	nt Code Marketing Start Date	10m N;74	hm 44 keting End
Co Sh Fla Co Pa #	lor ape nvor ntains ackaging Item Code NDC:62559-744- 01	BROWN (II ROUND Pace 100 in 1 BOTT Product	ckage Description	Size Imprin	nt Code Marketing Start Date	10m N;74	hm 44 keting End

Labeler - ANI Pharmaceuticals, Inc. (145588013)