CAREONE LICE SOLUTION- piperonyl butoxide, pyrethrum extract American Sales Company

Disclaimer: Most OTC drugs are not reviewed and approved by FDA, however they may be marketed if they comply with applicable regulations and policies. FDA has not evaluated whether this product complies.

American Sales Company Lice Solution Drug Facts

Lice Killing Shampoo Active ingredients

Piperonyl butoxide 4% Pyrethrum extract (equivalent to 0.33% pyrethrins)

Purpose

Lice treatment

Uses

treats head, pubic (crab), and body lice

Warnings

For external use only

Do not use

- near eyes
- inside nose, mouth, or vagina
- on lice in eyebrows or eyelashes. See a doctor if lice are present in these areas.

Ask a doctor before use if you are

• allergic to ragweed. May cause breathing difficulty or an asthmatic attack.

When using this product

- keep eyes tightly closed and protect eyes with a washcloth or towel
- if product gets in eyes, flush with water right away
- scalp itching or redness may occur

Stop use and ask a doctor if

- breathing difficulty occurs
- eye irritation occurs
- skin or scalp irritation continues or infection occurs

Keep out of reach of children.

If swallowed, get medical help or contact a Poison Control Center right away (1-800-222-1222).

Directions

• Important: Read warnings before use.

Adults and children 2 years and over:

Inspect

- check each household member with a magnifying glass in bright light for lice/nits (eggs)
- look for tiny nits near scalp, beginning at back of neck and behind ears
- examine small sections of hair at a time
- unlike dandruff which moves when touched, nits stick to the hair
- if either lice or nits are found, treat with this product

Treat

- apply thoroughly to DRY HAIR or other affected area. For head lice, first apply behind ears and to back of neck.
- allow product to remain for 10 minutes, but no longer
- use warm water to form a lather, shampoo, then thoroughly rinse
- for head lice, towel dry hair and comb out tangles

Remove lice and their eggs (nits)

- use a fine-tooth or special lice/nit comb. Remove any remaining nits by hand (using a throw-away glove).
- hair should remain slightly damp while removing nits
- if hair dries during combing, dampen slightly with water
- for head lice, part hair into sections. Do one section at a time starting on top of head. Longer hair may take 1 to 2 hours.
- lift a 1- to 2-inch wide strand of hair. Place comb as close to scalp as possible and comb with a firm, even motion away from scalp.
- pin back each strand of hair after combing
- clean comb often. Wipe nits away with tissue and discard in a plastic bag. Seal bag and discard to prevent lice from coming back.
- after combing, thoroughly recheck for lice/nits. Repeat combing if necessary.
- check daily for any lice/nits that you missed
- a second treatment must be done in 7 to 10 days to kill any newly hatched lice
- if infestation continues, see a doctor for other treatments

Children under 2 years: ask a doctor

Other information

- store at 20-25°C (68-77°F)
- keep carton for important product information

• see package insert for additional information

Inactive ingredients

benzyl alcohol, C13-C14 isoparaffin, fragrance, polyoxyethylene (1,1,3,3-tetramethyl butyl) phenyl ether, purified water, xanthan gum

Questions or comments?

1-800-719-9260

Product Information - Lice & Egg Comb-Out Gel

Use

to make egg and nit removal from the hair faster and easier

Warnings

For external use only. Keep out of reach of children.

Directions for use

- before using, read consumer information insert for complete directions
- use AFTER shampooing with a lice killing shampoo or other similar product to kill lice
- towel dry hair and comb out tangles with regular comb
- apply this product to one section of damp hair at a time
- massage well to ensure that the product covers the entire section
- pay special attention to the areas behind the ears and at the nape of the neck where nits and eggs are more likely to be found
- comb out the dead lice, eggs and nits with the enclosed comb (see insert for additional combing instructions). **This step is very important.**
- if hair dries during combing, dampen slightly with water and re-apply gel as needed
- rinse thoroughly with warm water after you have combed entire head
- disinfect combs with hot water (130°F)

Other information

- it is important to wash in hot water (130°F) all clothing, bedding, towels, and hair products (combs, brushes) used by infested persons
- dry clean non-washable fabrics
- to eliminate infestation of furniture and bedding that cannot be washed or dry cleaned, a multi-use lice spray may be used
- **this product does not kill lice or their eggs.** Use this product only after treating with a lice killing shampoo or other similar product.
- store at 20-25°C (68-77°F)

Ingredients

purified water, glycerin, hydroxyethylcellulose, PG-hydroxyethylcellulose cocodimonium chloride, polysorbate 20, DMDM hydantoin, fragrance, iodopropynyl butylcarbamate

Questions or comments?

1-800-719-9260

Home Lice, Bedbug & Dust Mite Spray

Not for use on humans.

ACTIVE INGREDIENT:

100.00%

†Cis/trans ratio: Max. 55% (+/-) cis and Min. 45% (+/-) trans.

††Contains petroleum distillate

FIRST AID

If on skin or	• Take off contaminated clothing.
clothing:	• Rinse skin immediately with plenty of water for 15-20 minutes.
	• Call a poison control center or doctor for treatment advice.
If in eyes:	• Hold eye open and rinse slowly and gently with water for 15-20 minutes.
	• Remove contact lenses, if present, after the first 5 minutes, then continue
	rinsing eye.
	• Call a poison control center or doctor for treatment advice.
If inhaled:	• Move person to fresh air.
	• If person is not breathing, call 911 or an ambulance, then give artificial respiration,
	preferably by mouth-to-mouth, if possible.

HOT LINE NUMBER

Have the product container or label with you when calling a poison control center or doctor, or going for treatment. For additional information on this product (including health concerns, medical emergencies or pesticide incidents), you may call 1-800-222-1222.

NOTE TO PHYSICIAN

Contains petroleum distillate – vomiting may cause aspiration pneumonia.

PRECAUTIONARY STATEMENTS

Hazards to Humans & Domestic Animals

CAUTION: Harmful if absorbed through skin. Avoid inhalation of spray mist. Causes moderate eye irritation. Avoid contact with skin, eyes or clothing. Wash thoroughly with soap and water after handling and before eating, drinking, chewing gum, or using tobacco or the toilet. Remove and wash contaminated clothing before reuse.

PHYSICAL OR CHEMICAL HAZARDS

Contents under pressure. Do not use or store near heat or open flame. Do not puncture or incinerate container. Exposure to temperatures above 130°F (54°C) may cause bursting.

DIRECTIONS FOR USE

It is a violation of Federal law to use this product in a manner inconsistent with its labeling.

Use Restrictions:

• Do not allow adults, children, or pets to enter until vapors, mists and aerosols have dispersed, and the treated area has been thoroughly ventilated.

- Do not allow adults, children, or pets to enter the treated area until sprays have dried.
- In the home, all food processing surfaces and utensils should be covered during treatment or thoroughly washed before use. Exposed food should be covered or removed.
- Remove pets, birds and cover any water inhabited by fish (such as aquariums and ornamental fish ponds) before application. Turn off aquarium filtering systems before spraying and wait approximately 15 minutes after application before turning the filter back on.
- **This product is not for use on humans.** If lice infestations should occur on humans, use a product labeled for use on humans.
- Application is prohibited directly into sewers or drains, or to any area like a gutter where drainage to sewers, storm drains, water bodies, or aquatic habitat can occur. Do not allow the product to enter any drain during or after application.
- Not for broadcast use on indoor residential surfaces.

SHAKE WELL BEFORE USING

Remove protective cap. Hold container upright with nozzle away from you. Depress valve and spray from a distance of 8-10 inches (12 to 15 inches for baseboards, moldings and floors). Test product on an inconspicuous area before applying to check for possible staining or discoloration. Inspect again after drying. Spray to the point of dampness but not run-off. Over application may cause damage. Will not stain surfaces or fabrics where water alone causes no damage.

This product is Step 3 of a three step lice control system.

Step 1: Kill lice with a lice killing shampoo. Re-apply in 10 days.

Step 2: Comb out eggs & nits with a fine toothed comb or the comb provided.

Step 3: Clean home. Use this product for non-washable items. Washables should be washed in hot water and dried in high heat.

To kill *Lice* and *Louse eggs*: Clean home. Use this product for non-washable items. Washables should be washed in hot water and dried in high heat. Spray in an inconspicuous area to test for possible staining or discoloration. Inspect again after drying, then proceed to spray entire area to be treated. Hold container upright with nozzle away from you. Depress valve and spray from a distance of 8 to 10 inches. Spray each square foot for three seconds. Spray to the point of dampness but not run-off. Allow all sprayed articles to dry thoroughly before use. If lice infestation occurs on humans, use a product labeled for use on humans. Spray only those articles and parts of bedding including mattresses and furniture that cannot be either laundered or dry-cleaned. Do not use on sheets or pillowcases.

Bedbugs: Spray mattresses, particularly around tufts and seams. Take beds apart and spray into all joints. Treat baseboards, moldings and floors. Spray to the point of dampness but not run-off. After mattress is dry, cover with mattress cover and sheet. Do not use mattress without cover. Retreat if infestation occurs, but not more than once every two weeks.

To kill *House Dust Mites (Dermatophagoides spp.)*: this product controls house dust mites that may cause asthma, hay fever, rhinitis, watery eyes and sneezing. One treatment lasts for up to 8 weeks. **On Upholstered Furniture** – Test fabric in an inconspicuous area to insure dyes will not bleed. Spray all fabric surfaces until damp. Do not use on delicate fabrics. Allow furniture to dry thoroughly before using. **On Carpets** – Spray over entire carpet until damp. Hold nozzle approximately 12 to 18 inches from the carpet surface and spray in a sweeping motion. Use an overlapping pattern to insure total coverage. After application, brush the surface of the carpet with a broom or brush to insure deep penetration. Allow carpet to dry thoroughly before reentering the treated area. Drying time can be accelerated by using a fan. **On Mattresses** – Spray the top, bottom and sides of mattresses until damp, paying particular attention to tufts and seams. Allow to dry thoroughly before using. After mattress is dry, cover with mattress cover and sheet. Do not use mattress without cover. Vacuum entire area once dry. Since vacuuming stirs dust up in the air those with allergies should have another person vacuum or should wear a dust mask and use vacuum with a high efficiency particulate (HEPA) filter.

STORAGE AND DISPOSAL

Do not contaminate water, food or feed by storage or disposal.

Storage: Store in a cool, dry area away from children and pets and away from heat, sparks and open flame. Do not transport or store below 32°F (0°C).

~ .

Pesticide Disposal and Container Handling: Do not puncture or incinerate.

If empty: Place in trash or offer for recycling if available.

If partly filled: Call your local solid waste agency or 1-800-CLEANUP (253-2687) for disposal instructions.

NOTICE: To the extent consistent with applicable law, purchaser assumes all responsibility for safety and use not in accordance with directions.

Consumer information

Steps to Success

with 1-2-3 Lice Control System

Complete lice control for your family and home

Step 1: Treat

Lice Killing Shampoo

See Usage Guidelines to estimate how much product you will need.

Inspect

- Check each household member with a magnifying glass in bright light for lice/nits (eggs).
- Look for tiny nits near scalp, beginning at back of neck and behind ears.
- Examine small sections of hair at a time.
- Unlike dandruff which moves when touched, nits stick to the hair.
- If either lice or nits are found, treat with this product.

NOTE:

- Use towels to protect child's eyes from treatment and prevent clothes from getting wet.
- Apply Lice Killing Shampoo thoroughly to **DRY HAIR** or other affected area.
- Wetting the hair dilutes the treatment making it less effective.
- Also, lice can hold their breath when immersed in water making it difficult for the active ingredient to penetrate the lice.



• For head lice, thoroughly massage shampoo into scalp, behind the ears and to the back of the neck. Lice can crawl up and down the shaft of the hair very quickly so it is important to apply the treatment from the roots to the ends of the hair.



• Allow product to remain on the hair (or other affected area) for 10 minutes, but no longer.



- Add warm water and massage to form a lather.
- Shampoo, then rinse thoroughly.



- For head lice, towel dry hair and comb out tangles.
- Proceed to Step 2.
- A second treatment must be done in 7 to 10 days to kill any newly hatched lice.

Usage Guidelines	0	Short (ear length or shorter)		Medium (shoulder length)		Long (past shoulder length)	
	Approximate	First	1 oz –	First	2 oz –	First	3 oz–
	Amount for	application:	2 oz	application:	3 oz	application:	4 oz
	1 Adult/Child	Second	1 oz –	Second	2 oz –	Second	3 oz–

2 years and	application	:2 oz	application:	3 oz	applicatio	on:4 oz			
over	Total:	2 oz ·	–Total:	4 oz -	-Total:	6 oz			
		4 oz		6 oz		- 8			
						0 Z			
Children und	Children under 2 years: ask a doctor								

Step 2: Remove

Lice & Egg Comb-Out Gel

This product should be used **AFTER** Lice Killing Shampoo (Step 1). Combing out eggs & nits* is an **essential step** to complete lice control.

See Usage Guidelines to estimate how much product you will need.

NOTE:

• A fine-toothed comb or the special lice/nit removing comb (included) must be used to remove lice, eggs, and nits from hair.

• Before starting have on hand:

Extra towels

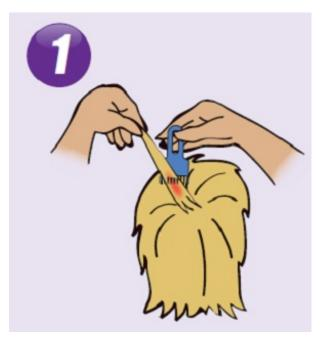
Bobby pins or hair clips

Facial tissues or paper towels

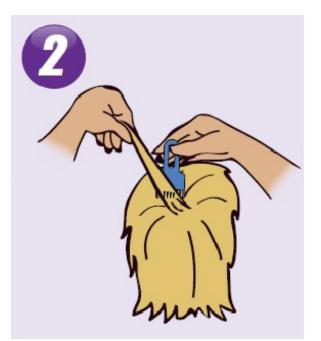
Regular comb for parting and detangling hair

Throw-away gloves

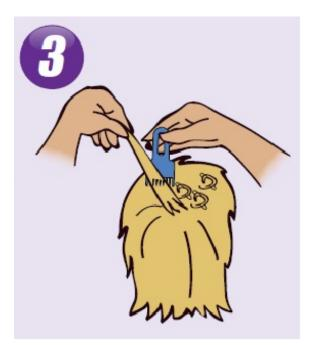
- Find a distraction for your child (e.g. books, TV, game).
- Comb out damp hair with a regular wide-tooth comb to take out snarls and tangles.



- Apply Lice & Egg Comb-Out Gel to one section of hair. (Do not apply to entire head at once, since gel dries quickly.)
- Massage thoroughly until all strands of hair in this section are covered with the gel.
- When combing, use the fine-toothed lice/nit comb provided and make sure the teeth are facing you.



- Part hair into sections. Do one section at a time starting on top of head. Longer hair may take 1 to 2 hours.
- Lift a small strand of hair (about 1-2" wide) from the section with the gel.
- Begin combing in a "scooping" motion. Place comb as close to scalp as possible and comb with a firm, even motion away from scalp, from the roots to the ends of the hair (newly-laid eggs are found near the roots of the hair so it is important to get the teeth very close to the scalp). Make sure the teeth are deeply embedded into the strands as you comb through.
- Always comb away from the head.
- Wipe eggs and nits from the teeth of the comb often with a tissue or paper towel.
- Remove any remaining nits by hand (using a throw-away glove).



• Pin back the strand you just finished combing with a bobby pin or hair clip.

- Lift up another 1-2 inch wide strand with gel and repeat the combing procedure.
- When one section with gel has been combed and pinned, apply Lice & Egg Comb-Out Gel to another section of hair. Continue to comb hair 1-2 inches at a time until entire head has been combed and pinned.



- Keep the hair damp during combing. If hair dries during combing, dampen slightly with water, and re-apply Lice & Egg Comb-Out Gel as needed.
- After you have combed and pinned the entire head, remove all bobby pins or hair clips and thoroughly recheck for lice/nits. Repeat combing if necessary. Rinse hair thoroughly with warm water. If desired, you may also wash with regular shampoo.
- Discard all the used tissues or cloths into a sealed plastic bag and dispose of immediately to prevent lice from coming back.

* Nits are empty eggshells left behind when lice hatch from eggs.

Usage Guidelines	Hair Length	Short (ear length or shorter		Medium/Long (shoulder length or longer)	
	Approximate		¹∕₂ tube		1 tube (2
	Amount for		:	application:	0Z)
	1 Adult/Child			Second	1 tube (2
	2 years and	application	:	application:	oz)
	over	Total:	1 tube	Total:	2 tubes
			(2 oz)		(4 oz)
Chi	ildren under 2	years:ask	a docto	r	

Step 3: Control

Home Lice, Bedbug & Dust Mite Spray

• Use Home Lice, Bedbug & Dust Mite Spray to kill lice and their eggs on mattresses, furniture,

car interiors and other non-washable items. A regular disinfectant spray will not kill lice and their eggs.

- After spraying the infested area, vacuum rugs and carpets. Dispose of the vacuum cleaner bags after use.
- Wash all clothes, towels, washable hats, scarves, coats and bed linens in hot water. Dry in high heat for at least 20 minutes.
- Dry clean non-washables.
- Personal combs and brushes may be disinfected by soaking in hot water (above 54°C (130°F)) for at least 10 minutes.
- Place stuffed toys in plastic bags and seal them for 4 weeks.

Checklist

- M - B - T - St - H - H	ome and auto upholstery fattresses, pillows, pillowcases ed linen owels tuffed animals, toys feadphones fats	- - - -	Bike/sports helmets Coats, scarves, earmuffs, gloves Play mats Clothing Barrettes/hair ornaments Hair rollers Combs and brushes Baseball caps
- H	eadbands	-	Baseball caps

Daily Checking

TO PREVENT REINFESTATION:

- Carefully inspect infested family member **daily** for at least 2 weeks. If you see eggs or nits, repeat Step 2.
- Check other family members for Head Lice. If anyone in the family is infested, follow Step 1 and Step 2. Repeat Step 3 with any articles or items with which they have come into contact.

Second Application

Repeat the same procedures within 7-10 days for Step 1: Treat and Step 2: Remove

There may be some eggs that were not combed out after the first treatment. These eggs will hatch and need to be killed with the second treatment.

If infestation continues, see a doctor for other treatments.

Did You Know?

Head Lice

- Lay small white eggs (nits) on hair shaft close to scalp.
- Nits are most easily found on back of neck or behind ears.
- Disinfect hats, hair ribbons, scarves, coats, towels, and bed linens by machine washing in hot water (above 54°C (130°F)), then using hottest dryer cycle for at least 20 minutes.
- Items that cannot be washed (bedspreads, blankets, pillows, stuffed toys, etc.) should be drycleaned or sealed in a plastic bag for 4 weeks, then removed outdoors and shaken out very hard before using again.

- Items that cannot be washed, dry-cleaned, or stored may be sprayed with a product designed for this purpose.
- Soak all combs and brushes in hot water (above 54°C (130°F)) for at least 10 minutes.
- Vacuum all carpets, mattresses, upholstered furniture, and car seats that may have been used by affected people.

Pubic (Crab) Lice

- May be transmitted by sexual contact. Sexual partners should be treated simultaneously to avoid reinfestation.
- Lice are very small and look like brown or grey dots on skin.
- Usually cause intense itching and lay small white eggs (nits) on the hair shaft generally close to the skin surface.
- May be present on the short hairs of groin, thighs, trunk, and underarms, and occasionally on the beard and mustache.
- Disinfect underwear by machine washing in hot water (above 54°C (130°F)), then using hottest dryer cycle for at least 20 minutes.

Body Lice

- Body lice and their eggs (nits) are generally found in the seams of clothing particularly in waistline and armpit area.
- Body lice feed on skin then return to clothing to lay their eggs.
- Disinfect clothing by machine washing in hot water (above 54°C (130°F)), then using hottest dryer cycle for at least 20 minutes.
- Do not seal clothing in a plastic bag because nits can remain dormant for up to 30 days.

Save this insert for future reference

: 10100 00 J1 Distributed By Perrigo® Allegan, MI 49010 Keep carton for important product information. Lice Killing Shampoo **Drug** Facts Active ingredients Piperonyl butoxide 4% Pyrethrum extract (equivalent to 0.33% pyrethrins) **Purpose** Lice treatment Uses treats head, pubic (crab), and body lice Warnings

For external use only

Do not use

- near eyes
- inside nose, mouth, or vagina
- on lice in eyebrows or eyelashes. See a doctor if lice are present in these areas.

Ask a doctor before use if you are

• allergic to ragweed. May cause breathing difficulty or an asthmatic attack.

When using this product

- keep eyes tightly closed and protect eyes with a washcloth or towel
- if product gets in eyes, flush with water right away
- scalp itching or redness may occur

Stop use and ask a doctor if

- breathing difficulty occurs
- eye irritation occurs
- skin or scalp irritation continues or infection occurs

Keep out of reach of children.

If swallowed, get medical help or contact a Poison Control Center right away. (1-800-222-1222)

Directions

• Important: Read warnings before use

Other information

• store at 20-25°C (68-77°F)

Inactive ingredients

benzyl alcohol, C13-C14 isoparaffin, fragrance, polyoxyethylene (1,1,3,3-tetramethyl butyl) phenyl ether, purified water, xanthan gum

Questions or comments?

1-800-719-9260

Lice & Egg Comb-Out Gel

Product Information

Use

to make egg and nit removal from the hair faster and easier

Warnings

For external use only. Keep out of reach of children.

Ingredients

purified water, glycerin, hydroxyethylcellulose, PG-hydroxyethylcellulose cocodimonium chloride,

polysorbate 20, DMDM hydantoin, fragrance, iodopropynyl butylcarbamate

Store at 20-25°C (68-77°F)

Home Lice, Bedbug & Dust Mite Spray

Not for use on humans

ACTIVE INGREDIENT:

†Permethrin	0.50%

100.00%

†Cis/trans ratio: Max. 55% (+/-) cis and Min. 45% (+/-) trans.

††Contains petroleum distillate

FIRST AID

If on skin or clothing:

- Take off contaminated clothing.
- Rinse skin immediately with plenty of water for 15-20 minutes.
- Call a poison control center or doctor for treatment advice.

If in eyes:

- Hold eye open and rinse slowly and gently with water for 15-20 minutes.
- Remove contact lenses, if present, after the first 5 minutes, then continue rinsing eye.
- Call a poison control center or doctor for treatment advice.

HOT LINE NUMBER

Have the product container or label with you when calling a poison control center or doctor, or going for treatment. For additional information on this product (including health concerns, medical emergencies or pesticide incidents), you may call 1-800-222-1222.

NOTE TO PHYSICIAN

Contains petroleum distillate – vomiting may cause aspiration pneumonia.

PRECAUTIONARY STATEMENTS

Hazards To Humans & Domestic Animals

CAUTION: Harmful if absorbed through skin. Causes moderate eye irritation. Avoid contact with skin, eyes or clothing. Wash thoroughly with soap and water after handling and before eating, drinking, chewing gum, or using tobacco or the toilet. Remove and wash contaminated clothing before reuse.

PHYSICAL OR CHEMICAL HAZARDS

Contents under pressure. Do not use or store near heat or open flame. Do not puncture or incinerate container. Exposure to temperatures above 130°F (54°C) may cause bursting.

DIRECTIONS FOR USE

It is a violation of Federal law to use this product in a manner inconsistent with its labeling.

Use Restrictions:

- Do not allow adults, children, or pets to enter until vapors, mists and aerosols have dispersed, and the treated area has been thoroughly ventilated.
- Do not allow adults, children, or pets to enter the treated area until sprays have dried.
- In the home, all food processing surfaces and utensils should be covered during treatment or thoroughly washed before use. Exposed food should be covered or removed.
- Remove pets, birds and cover any water inhabited by fish (such as aquariums and ornamental fish ponds) before application. Turnoff aquarium filtering systems before spraying and wait approximately 15 minutes after application before turning the filter back on.
- **This product is not for use on humans.** If lice infestations should occur on humans, use a product labeled for use on humans.
- Application is prohibited directly into sewers or drains, or to any area like a gutter where drainage to sewers, storm drains, water bodies, or aquatic habitat can occur. Do not allow the product to enter any drain during or after application.
- Not for broadcast use on indoor residential surfaces.

SHAKE WELL BEFORE USING

Remove protective cap. Hold container upright with nozzle away from you. Depress valve and spray from a distance of 8-10 inches (12 to 15 inches for baseboards, moldings and floors). Test product on an inconspicuous area before applying to check for possible staining or discoloration. Inspect again after drying. Spray to the point of dampness but not run-off. Over application may cause damage. Will not stain surfaces or fabrics where water alone causes no damage.

To kill *Lice* and *Louse eggs*: Clean home. Use this product for non-washable items. Washables should be washed in hot water and dried in high heat. Spray in an inconspicuous area to test for possible staining or discoloration. Inspect again after drying, then proceed to spray entire area to be treated. Hold container upright with nozzle away from you. Depress valve and spray from a distance of 8 to 10 inches. Spray each square foot for three seconds. Spray to the point of dampness but not run-off. Allow all sprayed articles to dry thoroughly before use. If lice infestation occurs on humans, use a product labeled for use on humans. Spray only those articles and parts of bedding including mattresses and furniture that cannot be either laundered or dry-cleaned. Do not use on sheets or pillowcases.

Bedbugs: Spray mattresses, particularly around tufts and seams. Take beds apart and spray into all joints. Treat baseboards, moldings and floors. Spray to the point of dampness but not run-off. After mattress is dry, cover with mattress cover and sheet. Do not use mattress without cover. Retreat if infestation occurs, but not more than once every two weeks.

To kill *House Dust Mites (Dermatophagoides spp.)* a multi-use lice spray controls house dust mites that may cause asthma, hay fever, rhinitis, watery eyes and sneezing. One treatment lasts for up to 8 weeks. **On Uphols tered Furniture** – test fabric in an inconspicuous area to insure dyes will not bleed. Spray all fabric surfaces until damp. Do not use on delicate fabrics. Allow furniture to dry thoroughly before using. **On Carpets** – Spray over entire carpet until damp. Hold nozzle approximately 12 to 18 inches from the carpet surface and spray in a sweeping motion. Use an overlapping pattern to insure total coverage. After application, brush the surface of the carpet with a broom or brush to insure deep penetration. Allow carpet to dry thoroughly before reentering the treated area. Drying time can be accelerated by using a fan. **On Mattresses** – Spray the top, bottom and sides of mattresses until damp, paying particular attention to tufts and seams. Allow to dry thoroughly before using. After mattress is dry, cover with mattress cover and sheet. Do not use mattress without cover. Vacuum entire area once dry. Since vacuuming stirs dust up in the air those with allergies should have another person vacuum or should wear a dust mask and use vacuum with a high efficiency particulate (HEPA) filter.

STORAGE AND DISPOSAL

Do not contaminate water, food or feed by storage or disposal.

Storage: Store in a cool, dry area away from children and pets and away from heat, sparks and open

flame. Do not transport or store below 32°F (0°C).

Pesticide Disposal and Container Handling: Do not puncture or incinerate.

If empty: Place in trash or offer for recycling if available.

If partly filled: Call your local solid waste agency or 1-800-CLEANUP (253-2687) for disposal instructions.

To the extent consistent with applicable law, purchaser assumes all responsibility for safety and use not in accordance with directions.

See carton for EPA numbers.

Package/Label Principal Display Panel

Compare to the active ingredients in RID® Lice Killing Shampoo

COMPLETE KIT LICE SOLUTION 3 Step Lice Control System STEP 1 LICE KILLING SHAMPOO Lice treatment Works fast to kill lice and eggs STEP 2 LICE EGG REMOVER Lice comb plus gel removes nits and eggs Makes coming faster and easier STEP 3 HOME LICE, BEDBUG & DUST MITE SPRAY Spray kills lice, bedbug & dust mites on bedding, mattresses, furniture and car interiors KEEP OUT OF REACH OF CHILDREN CAUTION: See back and side panels for additional precautions NET 4 FL OZ (118mL) LICE SHAMPOO NET WT 2 OZ (57g) GEL NET WT 5 OZ (142g) BEDDING SPRAY ONE NIT REMOVAL COMB



Lice Killing Shampoo

Drug Facts Active ingredients Purpose Piperonyl burkxide 4%. Lice treatment vrethrun extract equivalent to 0.33% pyrethrins).....Lice treatmen USES treats head, pubic (crab), and body lice Wamings Forexternal use only Do not use III near eyes III inside nose, mouth, or vagina III on lice in eyebrows or eyelashes. See a doctor if lice are present in these areas. Ask a doctor before use if you are 🛛 🖩 allergic to ragweed. Way cause breathing difficulty or an arthmatic attack. Use When using this product Ill keep eyes tightly closed and protect eyes with a washcloth keep eye or towel Bif product gets in eyes, flush with water right away Escalp itching or redness may occur Stop use and ask a doctor if Breathing difficulty occurs Beye irritation occurs Eskin or scalp irritation continues or infection occurs Geep out of reach of children. If swallowed, get medical relp or contact a Poison Control Center right away (1-800-222-1222). Directions Important Readwarnings before use. Adults and children 2 years and over: Inspect check each household member with a magnifying glass in bright light for lice/nits (eggs) look for biny nits near scalp, beginning at back of neck and behind ears examine small sections of hair at a time unlike dandruff which moves when touched, nits stick to if either lice or nits are found, treat with this product spply thoroughly to DRY HAIR or other affected area. For head lice, first spply behind ears and to back of neck. allow product to remain for 10 minutes, but no longer use warm water to form a lather, shampoo, then thoroughly rinse If for head lice, towel dry hair and comb out tangles It of head has, twel of y har and comb out largies Remove lice and their eggs (nits) use as fire-tooth or special lice birt comb. Remove any remaining mits by hard (using a throw-away glove). It hair should remain slightly damp while removing mits of hisr driss during combing, dampan slightly with water thorhows for a birt of combine. Do not excise that at before an error should remain sightly with water the thread ice, parther into sections. Do not excise that at before an error should remain in mark that 140 Paur ection at a tim ting on top of head. Longer hair may take 1 to 2 hours. ■lift a 1- to 2-inch wide strand of hair. Place comb as close nim a 1- to 2-nen whe strand or ner. Here come as cose to scalp as possible and comb with a firm, even motion eway from scalp. I pinbesk each strand of heir atter combing II dean comb often. Wipenits away with tissue and discard in a plastic bag. Seal bag and discard to prevent lice from coming back. combing, thoroughly recheck for lice/nits. Repeat combing if necessary. III check daily for any lice/hits that you missed a second treatment must be done in 7 to 10 days to kill any newly hatched lice

Drug Facts (continued) ■ if infestation continues, see a doctor for other treatments lf on skin Children under 2 years: ask a doctor thing Other information store at 20-25°C/68-77°A keep carton for important product informatis
see package insert for additional information If in eves: Inactive ingredients bencyl slochol, C13-C14 isoperatin, fragrance, poly oxyethylene (1,1,3,3-tetramethyl butyl)phenyl ether, pumied water, xanthan gun Questions or comments?1_900_710_9260 f inhalect Lice & Egg Comb-Out Gel Product information to make egg and nit removal from the hair faster and easier larning s For external use only. Keep out of reach of children. Directions for use The back using, read consumer information insert for complete directions Use AFTER stampooing with a lice killing shampoor other similar product to kill ice oneumonia. towel dry hair and comb out tangles with regular comb apply this product to one section of damp hair at a time well to ensure that the product covers th entire section III pay special attention to the areas behind the ears and at the nape In pay special diterritors to the arress bern of the easy where risks and sectors of the next where risks and agains are more likely to be found III comb out the dead lice, eggs and hits with the endoced comb (see insert for additional combing instructions). This skep is wry important. If that drive during conting, dampen alightly with water and an and out an analysis. re-apply gel as ne Contents under pre inse thoroughly with warm water after you have combed entire head disinfect combs with hot water (130°F). hursting. Other information it is inportant to wash in hot water (190°F) all dotting, bedding, towels, and hair products (combs, brushes) used by It is importance was in not was bedding, towels, and hair product infested persons
dry clean non-washable fabrics It of generation was needed to the term It of eliminate infestion of furniture and bedding that cannot be washed of dry deamed, a multi-use lice apray may be used It this product close not kill lice or their eggs. Use this product only after treating with a lice killing shanpoo or other similar other similar product. store at 20-25°C (68-77°F) *Ingredien is*: punited water, glycerin, hydroxyethylcellulose, PG-hydroxyethylcellulose coccidinonium chloride, polysorbete 20, DMDM hydantxin, fragrance, iodopropynyl butylcarbernate Questions or comments?1-800-719-9260 Home Lice, Bedbug & Dust Mite Spray Not for use on humans. RED ENT: † Permethrin... .0.50% + OTHER INGREDIENTS:.. .99.50% 100.00% †Cis/trans ratio: Max. 55 % (+/-) cis and Min. 45% (+/-) trans. ††Contains petroleum distillate

 Take off contaminated clothing.
Rinse skin immediately with plenty of water for 15-20 minut Call a poison control center or doctor for treatment advice. Hold eye open and rinse slowly and gently with water for 15-20 minutes. Remove contact lenses, if present, after the first
5 minutes, then comfinue mising eye.
Call a poison control center or doctor for treatment advice. we person to fresh air • If person is not breathing, call 911 or an

FIRST AID

ambulance, then give artificial respiration preferably by nouth-to-mouth, if possible

lave the product container or label with you when calling a poison control center or doctor, or going for treatment. For additional information on this product (including health dical emergencies or pesticide incidents). you may call 1-800-222-1222.

Contains petroleum distillate - vorniting may cause aspiration

AUTION: Harmful if absorbed through skin. Avoid inhalation of spray mist. Causes moderate eye imitation. Avoid contract wil skin, eyes or clothing. Wash fhoroughly with scep and water after handling and before eating, dm king, chewing gun, or using tobacco or the toilet. Remove and wash conts clothing before reuse.

PHYSICAL OR CHE ICAL H

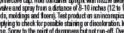
sure. Do not use or store near heat or open flame. Do not puncture or incinerate container. Exposure to temperatures above 1 30°F (54°C) may cause

It is a violation of Federal law to use this product in a manner inconsistent with its labeling. Use Restrictions:

- tee Restrictions: Do not allow adults, children, or parts to enter until vapors, mists and aerosole have dispersed, and the treated area has been thoroughly verifizied. Do not allow adults, children, or parts to enter the treated
- area until sprays have dried.

 In the home, all food processing surfaces and utensis should be overred during treatment or thoroughly washed before use. Exposed food should be covered or removed.
Remove pets, birds and cover any water infabiled by fish (such as aquariums and ormamental fish ponds) bei

- application. Turn off aquarium filtering systems before spraying and wait approximation mening systems be application before turning the filter back on. This product to get for the system of the system. s product is not for use on humans. If lice infestations
- should occur on humans, use a product labeled for use
- ormaness. Application is prohibited directly into sewers or drains, or to any area like a guther where drainage to sewers, storm drains, water bodies, or equatic habitet can occur. Do not allow the product to enter any drain during or after
- application. Not for broadcast use on indoor residential surfaces



Benove protective cog. Hold container upight with nozel sway tromyou. Depress valve and spray from a distance of 8-10 inches (12 to 15 inches for basekcowds, moldings and locred. Test product on an incorrepicuous area before applying to check for possible staring or discontation. Inspart again after drying. Spray to the point of dampness but not run-off. Over application may cause damage. Will not stain surfaces or fabrics where water alone cause to domage. Will not stain surfaces or fabrics where water alone nay cause damage. causes no damage.

KE WELL BEFORE

This product is Step 3 of a three step lice control system. Step 1: Kill lice with a lice killing sharpoor. Re-apply in 10 days. Step 2: Comb out eggs & nite with a fine toothed comb or the comb provide Step 3: Clean home. Use this product for non-weshable items. Washables should be washed in hot water and dried in high heat.

io kill Lice and Louse eggs: Clean home. Use this product for non-washable terns. Washables should be washed in hot water and dried in high heat. Spray in an inconspicuous are a to test for possible staining or discoloration. Inspec In an incomposition are not been for possible standing or deposition. In per-again after drips, then proceed to paray entries area to be transited. Hold container upright with mozels away from you. Deposate wave and paray from a distance of 8 to 10 inches. Spray each square bot for three excords. Spray to be point of damposes but not num-off. Allow all sprayed atticks to dry fincoughly before use. If ice infestition cours on humans, use a product liskeled for useen humans. Spray only these arbites and parts of before including mattresses and furniture that camnot be either landered or dow-depared. Houris used houris or reliver sees. dry-cla ed. Do not use on sheets or pillowcases.

Bedbugs: Spray natnesses, particularly around turbs and seams. Take beds apart and apray mis all joints. Treat base boards, moldings and floors. Spray to the point of dampness but not run-off. After matthesis to dy, sover with natheress cover and heter. Do not use matthesis without cover. Patreat if infestation occurs, but not more than once every two weeks.

To kill House Dust Mike (Dermateplagnides app.): this product controls a house dust mike that may cause asthma, hay forer, thirds, watery yees and reacting. One teamst tast for up to 0 weeks. Ou hybolstered Furniture – Teatfairie is nais inconspisuous area to insure dyes will not bleed. Spray al tain: surices user to dance or decards thirds. Allow furniture to dy foroughly before using. On Carpeta – Spray over entire carpet until damp. Hold noted exprovinesky 12 to 18 inches from the carpet surface and paray in savesping motion. Use an overlapping partent to insure total coverage. After application, brank the surface of the carpet with a broom or brush to insure deep penetration. How covered to dy thoroughly before rentaining the tested area. Drying time can be accelerated by using a fam. On Matheesee – Spray the top, bothan and sides of matheeses until damp, paying particular anteriant on the and sames. Naw to day from only before using. After matheesis is dy, cover with matheas cover and sheet. Do not use mattrees without over 42-our mentions areas not an one and sheet. Do not use mattrees without over 42-our mentions areas not also and sheet. Do not use mattrees and the our penetication and sheet on the surface of the carpet application. The surface of the carpet application and heart. Do not use mattrees and the our penetication and the carpet of the surface of the carpet application and the surface of the carpet application and the surface of the carpet application and the surface of the carpet application application and the surface of the carpet application applic To kill he this product controls without over Vasuum entire area once dry. Since vacuuming stirs duat up in Without over Vasuum entire area once dry. Since vacuuming stirs duat up in the air fnees with allergies should have another person vacuum or should wea a duat mask and use vacuum with a high efficiency particulate (HEPA) filter.

Do not contaminate water, food or feed by storage or disposal

Strenge: Store in a cod, dry are savey from childran and pels and savey from heat, aparts and open flame. Do not interport or store below 32°F (O°C). Pasticulo Biopensi and Container Handing. Do not puncture or insinerate. If empty: Place in trach or offer for recycling if available. If partly filled: Call your local solid waste agency or 1-800-CLEANUP (253-2687) for disposal instructions.

NOTICE: To the extent consistent with applicable law, purchaser assumes all responsibility for safety and use not in accordance with directions.

EPA Reg. No. 71-1 EPA Est. No. 89209-MI-001

*This product is not manufactured or distributed by Bayer HealthCare LLC, distributor of RD® Lice Killing Shampoo. DISTRIBUTED BY L. PERRIGO CO. 515 EASTERN AVE, ALLEGAN, MI 49010

Quality guaranteed or your mo



LOT NO.

EXP.

1 30362 OF CL

piperonyl buto	E LICE		ovtract	t lyit							
	oxide, pyro	eunume	zuaci	t Kit							
Product Inf	f <mark>ormatio</mark>	n									
Product T ype	e	HUMA	м отс	C DRUG		Item Cod	le (Sour	ce)		NDC:4152	0-339
Packaging											
# Item Co	ode		Pac	kage Des	cription		Mark	eting S	Start Date	Marke	ting End Date
NDC:41520-3	339-62 1	l in 1 KIT; 7		: Not a Co	-		04/29/2	_			
Quantity of	Parts										
Part #	Pa	ackage Q	Quant	ity			r	Total F	Product Qu	lantity	
Part 1 1BOTT						118 mL					
Part 2 1 BOTT	ΓLE					57 g					
Part 1 of	2										
CAREON	FLICI										
		E KILI	LIN	G							
piperonyl bute					00						
piperonyl but Product Inf Route of Adm	oxide, pyr f ormatio	rethrum n	extrac		00						
Product Inf Route of Adm	oxide, pyr f ormatio iinistratio	n n	extrac T(ct shampo OPICAL	00						
Product Inf Route of Adm	oxide, pyr f ormatio iinistratio	n n sctive M	extrac TC I oie ty	Ct shampo OPICAL							Streep oth
Product Inf Route of Adm Active Ingre	oxide, pyr formation ainistratio edient/A	n n Active M	extrac TC Ioiety Ingre	ct shampo OPICAL Y dient Na	me				Basis of S	-	Strength
Product Inf Route of Adm Active Ingra PIPERONYL B UNII:LWK91TU	o xide, pyr formation inistration e die nt/A UTO XIDE 9 AH)	n n Active M J (UNII: LW	extrac To Ioiety Ingre vK91TU	Ct shampo OPICAL Y dient Nai J9 AH) (PIP	m e Eronyl e				Basis of S PIPERONYL BUTOXIDE	-	4 g in 100 mL
Product Inf	o xide, pyr formation iinistratio e die nt/A uto xide 9 AH) EXTRACT	n n Active M J (UNII: LW	extrac To Ioiety Ingre vK91TU	Ct shampo OPICAL Y dient Nai J9 AH) (PIP	m e Eronyl e				PIPERONYL		
Product Inf Route of Adm Active Ingre PIPERONYL B JNII:LWK91TU PYRETHRUM I	o xide, pyr formation iinistratio e die nt/A uto xide 9 AH) EXTRACT	n n Active M J (UNII: LW	extrac To Ioiety Ingre vK91TU	Ct shampo OPICAL Y dient Nai J9 AH) (PIP	m e Eronyl e				PIPERONYL BUTOXIDE PYRETHRUM		4 g in 100 mL 0.33 g
Product Inf Route of Adm Active Ingre PIPERONYL B JNII:LWK91TU JNII:LWK91TU JNII:ZUM06L90	o xide, pyr formation ainistratio e die nt/A e die nt/A UTO XIDE 9 AH) EXTRACT 0 GV)	n n Active M (UNII: LW (UNII: ZU)	extrac To Ioiety Ingre vK91TU	Ct shampo OPICAL Y dient Nai J9 AH) (PIP	m e Eronyl e				PIPERONYL BUTOXIDE PYRETHRUM		4 g in 100 mL 0.33 g
Product Inf Route of Adm Active Ingre PIPERONYL B JNII:LWK91TU JNII:LWK91TU JNII:ZUM06L90	o xide, pyr formation ainistratio e die nt/A e die nt/A UTO XIDE 9 AH) EXTRACT 0 GV)	n n Active M (UNII: LW (UNII: ZU)	extrac To Ioiety Ingre VK91TU M06L9	Ct shampo OPICAL Y dient Nai J9 AH) (PIP	m e Eronyl e Rethrum				PIPERONYL BUTOXIDE PYRETHRUM	M	4 g in 100 mL 0.33 g
Product Inf Route of Adm Active Ingra PIPERONYL B JNII:LWK91TU PYRETHRUM H JNII:ZUM06L90 (nactive Ing BENZYL ALCO	o xide, pyr formation inistration e die nt/A e die nt/A UTO XIDE 9 AH) EXTRACT 0 GV) gre die nts DHOL (UN	rethrum (n n (UNII: LW (UNII: ZUI s s	extrac To Ioiety Ingre vK91TU M06L9	ct shampo OPICAL y dient Nat J9 AH) (PIP 90 GV) (PYI D0 GV) (PYI	m e Eronyl e Rethrum				PIPERONYL BUTOXIDE PYRETHRUM	M	4 g in 100 mL 0.33 g in 100 mL
Product Inf Route of Adm Active Ingree PIPERONYL B JNII:LWK91TUS PYRETHRUM I JNII:ZUM06L90 Inactive Ing BENZYL ALCO WATER (UNII: 0	o xide, pyr formation ainistratio e die nt/A uto xide 9 AH) EXTRACT 0 GV) gre die nts 0 GV) gre die nts	rethrum (n n Active M (UNII: LW (UNII: ZU) (UNII: ZU) S S	extrac To Ioiety Ingrev VK91TU M06L9	ct shampo OPICAL y dient Nat J9 AH) (PIP 90 GV) (PYI D0 GV) (PYI	m e Eronyl e Rethrum				PIPERONYL BUTOXIDE PYRETHRUM	M	4 g in 100 mL 0.33 g in 100 mL
Product Inf Route of Adm Active Ingra PIPERONYL B UNII:LWK91TUS PYRETHRUM I UNII:ZUM06L90 Inactive Ing BENZYL ALCO WATER (UNII: 0 XANTHAN GUI	o xide, pyr formation ainistratio e die nt/A e die nt/A UTO XIDE 9 AH) EXTRACT 0 GV) gre die nts 0 GV) gre die nts 0 HO L (UN 0 59 QF0 KC M (UNII: TT	rethrum (n n (UNII: LW (UNII: ZUI (UNII: ZUI (UNII: ZUI S S S HII: LKG84: DOR) (V12P4NE	extrac To Ioiety Ingrev VK91TU M06L9	ct shampo OPICAL y dient Nai J9AH) (PIP 90GV) (PYI Ingredie H)	m e Eronyl e Rethrum				PIPERONYL BUTOXIDE PYRETHRUM	M	4 g in 100 mL 0.33 g in 100 mL
Product Inf Route of Adm Active Ingra PIPERONYL B JNII:LWK91TUS PYRETHRUM I JNII:ZUM06L90 Inactive Ing BENZYL ALCO WATER (UNII: 0 XANTHAN GUI	o xide, pyr formation ainistratio e die nt/A e die nt/A UTO XIDE 9 AH) EXTRACT 0 GV) gre die nts 0 GV) gre die nts 0 HO L (UN 0 59 QF0 KC M (UNII: TT	rethrum (n n (UNII: LW (UNII: ZUI (UNII: ZUI (UNII: ZUI S S S HII: LKG84: DOR) (V12P4NE	extrac To Ioiety Ingrev VK91TU M06L9	ct shampo OPICAL y dient Nai J9AH) (PIP 90GV) (PYI Ingredie H)	m e Eronyl e Rethrum				PIPERONYL BUTOXIDE PYRETHRUM	M	4 g in 100 mL 0.33 g in 100 mL
Product Inf Route of Adm Active Ingre PIPERONYL B JNII: LWK9 1TUS PYRETHRUM H JNII: ZUM0 6 L90 Inactive Ing BENZYL ALCO WATER (UNII: 0 KANTHAN GUI C13-14 ISOPA	o xide, pyr formation inistratio e die nt/A e die nt/A UTO XIDE 9 AH) EXTRACT 0 GV) gre die nts 0 GV) gre die nts 0 GV (UNII: TT RAFFIN (U	rethrum (n n (UNII: LW (UNII: ZUI (UNII: ZUI (UNII: ZUI (UNII: ZUI (UNII: ZUI) (UNII: E4F12	extrac To Ioiety Ingrev VK91TU M06L9	ct shampo OPICAL y dient Nai J9AH) (PIP 90GV) (PYI Ingredie H)	m e Eronyl e Rethrum				PIPERONYL BUTOXIDE PYRETHRUM	M	4 g in 100 mL 0.33 g in 100 mL
Product Inf Route of Adm Active Ingra PIPERONYL B UNII:LWK9 1TU PYRETHRUM I	o xide, pyr formation ainistratio e die nt/A uto xide 9 AH) EXTRACT 0 GV) gre die nts 0 GV) gre die nts 0 HO L (UN 0 59 QF0 KC M (UNII: TT RAFFIN (U aracte ris	rethrum (n n (UNII: LW (UNII: ZUI (UNII: ZUI (UNII: ZUI (UNII: ZUI (UNII: ZUI (UNII: E4F12 JNII: E4F12 stics	extrac To Ioie ty Ingre VK9 1TU M0 6 L9	ct shampo OPICAL y dient Nai J9AH) (PIP 90GV) (PYI Ingredie H)	me ERONYL E RETHRUM nt Name	EXTRACT -			PIPERONYL BUTOXIDE PYRETHRUN EXTRACT	M	4 g in 100 mL 0.33 g in 100 mL

Shape			Size
Flavor			Imprint Code
Contains			
Packaging			
# Item Code	Package Description	Marketing Start Da	ate Marketing End Date
1 118 mL in 1	BOTTLE; Type 0: Not a Combination Product		
Marketing Inform	ation		
	pplication Number or Monograph Citation	Marketing Start D	Date Marketing End Date
OTC monograph final part	358G		
Part 2 of 2			
CAREONE LICE I	EGG REMOVER		
combing aid gel			
comong and ger			
Product Information			
Route of Administration	TOPICAL		
Inactive Ingredients			
	Ingredient Name		Strength
WATER (UNII: 059QF0KO0R	()		
GLYCERIN (UNII: PDC6A3C0	00X)		
POLYSORBATE 20 (UNII: 77	Г1F30 V5YH)		
DMDM HYDANTO IN (UNII: B	3YR0546TOW)		
IODOPROPYNYL BUTYLCA	ARBAMATE (UNII: 603P14DHEB)		
Packaging			
# Item Code	Package Description	Marketing Start Da	te Marketing End Date
	OTTLE; Type 0: Not a Combination Product		
Marketing Inform	ation		
	pplication Number or Monograph Citation	Marketing Start D	ate Marketing End Date
Unapproved drug other			

Marketing Category	Application Number or Monograph Citation	Marketing Start Date	Marketing End Date
OTC monograph final	part358G	04/29/2016	

Labeler - American Sales Company (809183973)

Revised: 7/2018

American Sales Company