ALBUTEROL SULFATE- albuterol sulfate solution Actavis Pharma, Inc.

Albuterol Sulfate Inhalation Solution 0.042% (1.25 mg*/3 mL) and 0.021% (0.63 mg*/3 mL) (*Potency expressed as albuterol, equivalent to 1.5 mg and 0.75 mg albuterol sulfate)

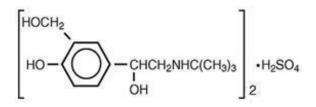
Revised: January 2017

Rx only

PRESCRIBING INFORMATION

DESCRIPTION

Albuterol sulfate inhalation solution is a sterile, clear, colorless solution of the sulfate salt of racemic albuterol, albuterol sulfate. Albuterol sulfate is a relatively selective beta₂ -adrenergic bronchodilator (see **CLINICAL PHARMACOLOGY**). The chemical name for albuterol sulfate is α_1 [(tert-butylamino) methyl]-4-hydroxy-m-xylene- α , α '-diol sulfate (2:1) (salt), and its established chemical structure is as follows:



The molecular weight of albuterol sulfate is 576.7 and the empirical formula is $(C_{13}H_{21}NO_3)_2 \cdot H_2SO_4$. Albuterol sulfate is a white crystalline powder, soluble in water and slightly soluble in ethanol. The World Health Organization recommended name for albuterol is salbutamol.

Albuterol sulfate inhalation solution is supplied in two strengths in unit dose vials. Each unit dose vial contains either 0.75 mg of albuterol sulfate (equivalent to 0.63 mg of albuterol) or 1.50 mg of albuterol sulfate (equivalent to 1.25 mg of albuterol) with sodium chloride and sulfuric acid in a 3-mL isotonic, sterile, aqueous solution. Sodium chloride is added to adjust isotonicity of the solution and sulfuric acid is added to adjust pH of the solution to 4.0 (see **HOW SUPPLIED**).

Albuterol sulfate inhalation solution does not require dilution prior to administration by nebulization. For albuterol sulfate inhalation solution, like all other nebulized treatments, the amount delivered to the lungs will depend on patient factors, the jet nebulizer utilized, and compressor performance. Using the Pari LC Plus[™] nebulizer (with face mask or mouthpiece) connected to a Pari PRONEB[™] compressor, under *in vitro* conditions, the mean delivered dose from the mouth piece (% nominal dose) was approximately 43% of albuterol (1.25 mg strength) and 39% of albuterol (0.63 mg strength) at a mean flow rate of 3.6 L/min. The mean nebulization time was 15 minutes or less. Albuterol sulfate inhalation solution should be administered from a jet nebulizer at an adequate flow rate, via a mouthpiece or face mask (see **DOSAGE AND ADMINISTRATION**).

CLINICAL PHARMACOLOGY

The prime action of beta-adrenergic drugs is to stimulate adenyl cyclase, the enzyme which catalyzes the formation of cyclic-3',5'-adenosine monophosphate (cyclic AMP) from adenosine triphosphate (ATP). The cyclic AMP thus formed mediates the cellular responses. *In vitro* studies and *in vivo* pharmacologic studies have demonstrated that albuterol has a preferential effect on beta₂ -adrenergic receptors compared with isoproterenol. While it is recognized that beta₂ -adrenergic receptors are the predominant receptors in bronchial smooth muscle, recent data indicate that 10% to 50% of the beta-receptors in the human heart may be beta₂ -receptors. The precise function of these receptors, however, is not yet established. Controlled clinical studies and other clinical experience have shown that inhaled albuterol, like other beta-adrenergic agonist drugs, can produce a significant cardiovascular effect in some patients, as measured by pulse rate, blood pressure, symptoms, and/or electrocardiographic changes. Albuterol is longer acting than isoproterenol in most patients by any route of administration because it is not a substrate for the cellular uptake processes for catecholamines nor for catechol-O-methyl transferase.

Pharmacokinetics

Studies in asthmatic patients have shown that less than 20% of a single albuterol dose was absorbed following either intermittent positive-pressure breathing (IPPB) or nebulizer administration; the remaining amount was recovered from the nebulizer and apparatus, and expired air. Most of the absorbed dose was recovered in urine collected during the 24 hours after drug administration. Following oral administration of 4 mg albuterol, the elimination half-life was five to six hours. Following a 3 mg dose of nebulized albuterol in adults, the mean maximum albuterol plasma level at 0.5 hours was 2.1 ng/mL (range, 1.4 to 3.2 ng/mL). The pharmacokinetics of albuterol following administration of 0.63 mg or 1.25 mg albuterol sulfate inhalation solution by nebulization have not been determined in children 2 to 12 years old.

Animal Pharmacology/Toxicology

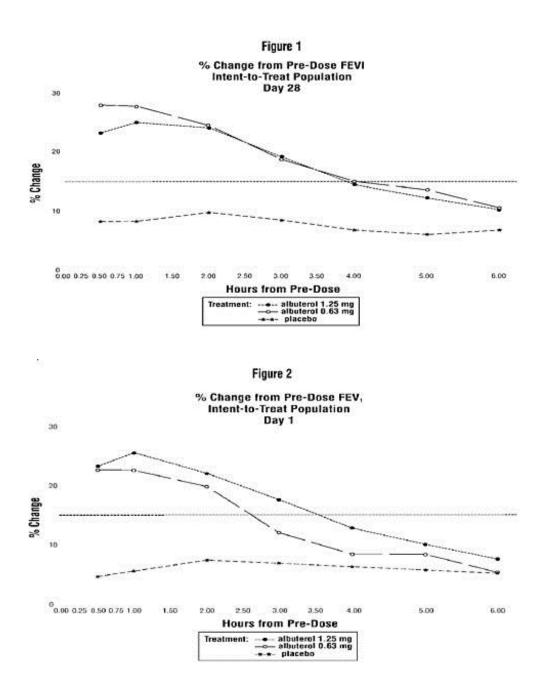
Intravenous studies in rats with albuterol sulfate have demonstrated that albuterol crosses the bloodbrain barrier and reaches brain concentrations amounting to approximately 5% of plasma concentrations. In structures outside the blood-brain barrier (pineal and pituitary glands), albuterol concentrations were found to be 100 times those found in whole brain.

Studies in laboratory animals (minipigs, rodents, and dogs) have demonstrated the occurrence of cardiac arrhythmias and sudden death (with histologic evidence of myocardial necrosis) when beta-agonists and methylxanthines are administered concurrently. The clinical significance of these findings is unknown.

Clinical Trials

The safety and efficacy of albuterol sulfate was evaluated in a 4-week, multi-center, randomized, double-blind, placebo-controlled, parallel group study in 349 children 6 to 12 years of age with mild-to-moderate asthma (mean baseline FEV₁ 60% to 70% of predicted). Approximately half of the patients were also receiving inhaled corticosteroids. Patients were randomized to receive albuterol sulfate 0.63 mg, albuterol sulfate 1.25 mg, or placebo three times a day administered via a Pari LC Plus[™] nebulizer and a Pari PRONEB[™] compressor. Racemic albuterol, delivered by a chlorofluorocarbon (CFC) metered dose inhaler (MDI) or nebulized, was used on an as-needed basis as the rescue medication.

Efficacy, as measured by the mean percent change from baseline in the area under the 6-hour curve for FEV₁, was demonstrated for both active treatment regimens (n=112 [1.25 mg group] and n=110 [0.63 mg group]) compared with placebo (n=110) on day 1 and day 28. Figures 1 and 2 illustrate the mean percentage change from pre-dose FEV₁ on day 1 and day 28, respectively. The mean baseline FEV₁ for all patients was 1.49 L.



The onset of a 15% increase in FEV_1 over baseline for both doses of albuterol sulfate was seen at 30 minutes (the first post-dose assessment). The mean time to peak effect was approximately 30 to 60 minutes for both doses on day 1 and after 4 weeks of treatment. The mean duration of effect, as measured by a >15% increase from baseline in FEV_1 , was approximately 2.5 hours for both doses on day 1 and approximately 2 hours for both doses after 4 weeks of treatment. In some patients, the duration of effect was as long as 6 hours.

INDICATIONS AND USAGE

Albuterol sulfate inhalation solution is indicated for the relief of bronchospasm in patients 2 to 12 years of age with asthma (reversible obstructive airway disease).

CONTRAINDICATIONS

Albuterol sulfate inhalation solution is contraindicated in patients with a history of hypersensitivity to any of its components.

WARNINGS

Paradoxical Bronchospasm

As with other inhaled beta-adrenergic agonists, albuterol sulfate can produce paradoxical bronchospasm, which may be life threatening. If paradoxical bronchospasm occurs, albuterol sulfate should be discontinued immediately and alternative therapy instituted. It should be noted that paradoxical bronchospasm, when associated with inhaled formulations, frequently occurs with the first use of a new canister or vial.

Use of Anti-Inflammatory Agents

The use of beta-adrenergic bronchodilators alone may not be adequate to control asthma in many patients. Early consideration should be given to adding anti-inflammatory agents (e.g., corticosteroids).

Deterioration of Asthma

Asthma may deteriorate acutely over a period of hours or chronically over several days or longer. If the patient needs more doses of albuterol sulfate than usual, this may be a marker of destabilization of asthma and requires reevaluation of the patient and the treatment regimen, giving special consideration of the possible need for anti-inflammatory treatment (e.g., corticosteroids).

Fatalities have been reported in association with excessive use of inhaled sympathomimetic drugs and with the home use of nebulizers. It is, therefore, essential that the physician instruct the patient in the need for further evaluation, if his/her asthma becomes worse.

Cardiovas cular Effects

Albuterol sulfate, like other beta-adrenergic agonists, can produce a clinically significant cardiovascular effect in some patients as measured by pulse rate, blood pressure, and/or symptoms. Although such effects are uncommon for albuterol sulfate at recommended doses, if they occur, the drug may need to be discontinued. In addition, beta-agonists have been reported to produce ECG changes, such as flattening of the T-wave, prolongation of the QTc interval, and ST segment depression. The clinical significance of these findings is unknown. Therefore, albuterol sulfate like all other sympathomimetic amines, should be used with caution in patients with cardiovascular disorders, especially coronary insufficiency, cardiac arrhythmias, and hypertension.

Immediate Hypersensitivity Reactions

Immediate hypersensitivity reactions may occur after administration of albuterol as demonstrated by rare cases of urticaria, angioedema, rash, bronchospasm, and oropharyngeal edema.

PRECAUTIONS

General

Large doses of intravenous albuterol have been reported to aggravate pre-existing diabetes mellitus and ketoacidosis. As with other beta-agonists, inhaled and intravenous albuterol may produce a significant hypokalemia in some patients, possibly through intracellular shunting, which has the potential to produce adverse cardiovascular effects. The decrease is usually transient, not requiring potassium supplementation.

Information for Patients

The action of albuterol sulfate may last up to six hours, and therefore it should not be used more frequently than recommended. Do not increase the dose or frequency of medication without consulting your physician. If you find that treatment with albuterol sulfate becomes less effective for symptomatic relief, your symptoms become worse, and/or you need to use the product more frequently than usual,

you should seek medical attention immediately. All asthma medication should only be used under the supervision and direction of a physician. Common effects with medications such as albuterol sulfate include palpitations, chest pain, rapid heart rate, tremor, or nervousness.

If you are pregnant or nursing, contact your physician about the use of albuterol sulfate. Effective and safe use of albuterol sulfate includes an understanding of the way it should be administered.

If the solution in the vial changes color or becomes cloudy, you should not use it.

The drug compatibility (physical and chemical), clinical efficacy, and safety of albuterol sulfate solution, when mixed with other drugs in a nebulizer, has not been established.

See illustrated Patient's Instructions for Use.

Drug Interactions

Other short-acting sympathomimetic aerosol bronchodilators or epinephrine should not be used concomitantly with albuterol sulfate.

Albuterol sulfate should be administered with extreme caution to patients being treated with monoamine oxidase inhibitors or tricyclic anti-depressants or within 2 weeks of discontinuation of such agents, since the action of albuterol on the vascular system may be potentiated.

Beta-receptor blocking agents not only block the pulmonary effect of beta-agonists, such as albuterol sulfate, but may produce severe bronchospasm in asthmatic patients. Therefore, patients with asthma should not normally be treated with beta-blockers. However, under certain circumstances (e.g., prophylaxis after myocardial infarction), there may be no acceptable alternatives to the use of beta-adrenergic blocking agents in patients with asthma. In this setting, cardioselective beta-blockers should be considered, although they should be administered with caution.

The ECG changes and/or hypokalemia that may result from the administration of non-potassium sparing diuretics (such as loop or thiazide diuretics) can be acutely worsened by beta-agonists, especially when the dose of the beta-agonist is exceeded. Although the clinical significance of these effects is unknown, caution is advised in the co-administration of beta-agonists with non-potassium sparing diuretics.

Mean decreases of 16% to 22% in serum digoxin levels were demonstrated after single dose intravenous and oral administration of albuterol, respectively, to normal volunteers who had received digoxin for 10 days. The clinical significance of these findings for patients with obstructive airway disease who are receiving albuterol and digoxin on a chronic basis is unclear. Nevertheless, it would be prudent to carefully evaluate the serum digoxin levels in patients who are currently receiving digoxin and albuterol.

Carcinogenesis, Mutagenesis, Impairment of Fertility

In a 2-year study in Sprague-Dawley rats, albuterol sulfate caused a significant dose-related increase in the incidence of benign leiomyomas of the mesovarium and above dietary doses of 2 mg/kg (approximately equivalent to the maximum recommended daily inhalation dose for albuterol sulfate on a mg/m² basis). In another study, this effect was blocked by the co-administration of propranolol, a non-selective beta-adrenergic antagonist.

In an 18-month study in CD-1 mice, albuterol sulfate showed no evidence of tumorigenicity at dietary doses up to 500 mg/kg (approximately 140 times the maximum recommended daily inhalation dose of albuterol sulfate on a mg/m² basis). In a 22-month study in Golden hamsters, albuterol sulfate showed no evidence of tumorigenicity at dietary doses up to 50 mg/kg (approximately 20 times the maximum recommended daily inhalation dose of albuterol sulfate on a mg/m² basis).

Albuterol sulfate was not mutagenic in the Ames test or a mutation test in yeast. Albuterol sulfate was not clastogenic in a human peripheral lymphocyte assay or in an AH_1 strain mouse micronucleus assay.

Reproduction studies in rats demonstrated no evidence of impaired fertility at oral doses of albuterol sulfate up to 50 mg/kg (approximately 30 times the maximum recommended daily inhalation dose of albuterol sulfate on a mg/m² basis).

Pregnancy

Teratogenic Effects

Pregnancy Category C: Albuterol has been shown to be teratogenic in mice. A study in CD-1 mice given albuterol subcutaneously showed cleft palate formation in 5 of 111 (4.5%) fetuses at 0.25 mg/kg (less than the maximum recommended daily inhalation dose of albuterol sulfate on a mg/m² basis) and cleft palate formation in 10 of 108 (9.3%) fetuses at 2.5 mg/kg (approximately equal to the maximum recommended daily inhalation dose of albuterol sulfate on a mg/m² basis). The drug did not induce cleft palate formation when administered subcutaneously at a dose of 0.025 mg/kg (less than the maximum recommended daily inhalation dose of albuterol sulfate on a mg/m² basis). Cleft palate formation also occurred in 23 of 72 (30.5%) fetuses from females treated subcutaneously with 2.5 mg/kg isoproterenol (positive control). A reproduction study in Stride rabbits revealed cranioschisis in 7 of 19 (37%) fetuses when albuterol sulfate was administered orally at 50 mg/kg (approximately 60 times the maximum recommended daily inhalation dose of albuterol sulfate on a mg/m² basis).

A study in which pregnant rats were dosed with radiolabelled albuterol sulfate demonstrated that drug-related material was transferred from the maternal circulation to the fetus.

There are no adequate and well-controlled studies of the use of albuterol sulfate in pregnant women. Albuterol should be used during pregnancy only if the potential benefit justifies the potential risk to the fetus.

During worldwide marketing experience, various congenital anomalies, including cleft palate and limb defects, have been reported in the offspring of patients being treated with albuterol. Some of the mothers were taking multiple medications during their pregnancies. Because no consistent pattern of defects can be discerned, a relationship between albuterol use and congenital anomalies has not been established.

Labor and Delivery

Oral albuterol has been shown to delay pre-term labor in some reports. There are presently no wellcontrolled studies that demonstrate that it will stop pre-term labor or prevent labor at term. Because of the potential for beta agonist interference with uterine contractility, use of albuterol sulfate for relief of bronchospasm during labor should be restricted to those patients in whom the benefits clearly outweigh the risk.

Albuterol has not been approved for the management of pre-term labor. The benefit: risk ratio when albuterol is administered for tocolysis has not been established. Serious adverse reactions, including pulmonary edema, have been reported following administration of albuterol to women in labor.

Nursing Mothers

It is not known whether this drug is excreted in human milk. Because of the potential for tumorigenicity shown for albuterol in some animal studies, a decision should be made whether to discontinue nursing or to discontinue the drug, taking into account the importance of the drug to the mother.

Pediatric Use

Safety and effectiveness of albuterol sulfate inhalation solution has been established in pediatric patients between the ages of 2 and 12 years. The use of albuterol sulfate in these age groups is supported by evidence from adequate and well-controlled studies of albuterol sulfate in children age 6 to 12 years and published reports of albuterol sulfate trials in pediatric patients 3 years of age and older. The safety and effectiveness of albuterol sulfate in children below 2 years of age have not been

ADVERSE REACTIONS

Clinical Trial Experience: Adverse events reported in >1% of patients receiving albuterol sulfate and more frequently than in patients receiving placebo in a four-week double-blind study are listed in the following table.

	1.25 mg Albuterol Sulfate (N=115)	0.63 mg Albuterol Sulfate (N=117)	Placebo (N=117)
Asthma Exacerbation	13	11.1	8.5
Otitis Media	4.3	0.9	0
Allergic Reaction	0.9	3.4	1.7
Gastroenteritis	0.9	3.4	0.9
Cold Symptoms	0	3.4	1.7
Flu Syndrome	2.6	2.6	1.7
Lymphadenopathy	2.6	0.9	1.7
Skin/Appendage Infection	1.7	0	0
Urticaria	1.7	0.9	0
Migraine	0.9	1.7	0
Chest Pain	0.9	1.7	0
Bronchitis	0.9	1.7	0.9
Nausea	1.7	0.9	0.9

Table 1: Adverse Events with an Incidence of >1% of Patients Receiving Albuterol Sulfate and Greater than Placebo (expressed as % of treatment group)

There was one case of ST segment depression in the 1.25 mg albuterol sulfate treatment group.

No clinically relevant laboratory abnormalities related to albuterol sulfate administration were seen in this study.

Postmarketing Experience: Metabolic acidosis has been reported after the use of albuterol sulfate inhalation solution. Because this reaction is reported voluntarily from a population of uncertain size, it is not always possible to reliably estimate its frequency or establish a causal relationship to drug exposure.

To report SUSPECTED ADVERSE EVENTS, contact Actavis at 1-800-272-5525 or FDA at 1-800-FDA-1088 or http://www.fda.gov/ for voluntary reporting of adverse reactions.

OVERDOSAGE

The expected symptoms with overdosage are those of excessive beta-adrenergic stimulation and/or occurrence or exaggeration of symptoms such as seizures, angina, hypertension or hypotension, tachycardia with rates up to 200 beats per minute, arrhythmias, nervousness, headache, tremor, dry mouth, palpitation, nausea, dizziness, fatigue, malaise, insomnia, and exaggeration of the pharmacological effects listed in **ADVERSE REACTIONS**. Hypokalemia may also occur. As with all sympathomimetic aerosol medications, cardiac arrest and even death may be associated with abuse of albuterol sulfate. Treatment consists of discontinuation of albuterol sulfate together with appropriate symptomatic therapy. The judicious use of a cardioselective beta-receptor blocker may be considered, bearing in mind that such medication can produce bronchospasm. There is insufficient evidence to

determine if dialysis is beneficial for overdosage of albuterol sulfate.

The oral median lethal dose of albuterol sulfate in mice is greater than 2000 mg/kg (approximately 580 times the maximum recommended daily inhalation dose of albuterol sulfate on a mg/m² basis). The subcutaneous median lethal dose of albuterol sulfate in mature rats and small young rats is approximately 450 mg/kg and 2000 mg/kg, respectively (approximately 260 and 1200 times the maximum recommended daily inhalation dose of albuterol sulfate on a mg/m² basis). The inhalation median lethal dose has not been determined in animals.

DOSAGE AND ADMINISTRATION

The usual starting dosage for patients 2 to 12 years of age is 1.25 mg or 0.63 mg of albuterol sulfate inhalation solution administered 3 or 4 times daily, as needed, by nebulization. More frequent administration is not recommended.

To administer 1.25 mg or 0.63 mg of albuterol, use the entire contents of one unit-dose vial [3 mL of 0.042% (1.25 mg) or 0.021% (0.63 mg) inhalation solution] by nebulization. Adjust nebulizer flow rate to deliver albuterol sulfate over 5 to 15 minutes.

The use of albuterol sulfate inhalation solution can be continued as medically indicated to control recurring bouts of bronchospasm. During this time most patients gain optimum benefit from regular use of the inhalation solution.

Patients 6 to 12 years of age with more severe asthma (baseline FEV_1 less than 60% predicted), weight >40 kg, or patients 11 to 12 years of age may achieve a better initial response with the 1.25 mg dose.

Albuterol sulfate inhalation solution has not been studied in the setting of acute attacks of bronchospasm. A 2.5 mg dose of albuterol provided by a higher concentration product (2.5 mg albuterol per 3 mL) may be more appropriate for treating acute exacerbations, particularly in children 6 years old and above.

If a previously effective dosage regimen fails to provide the usual relief, medical advice should be sought immediately, as this is often a sign of seriously worsening asthma which would require reassessment of therapy.

The drug compatibility (physical and chemical), clinical efficacy and safety of albuterol sulfate inhalation solution, when mixed with other drugs in a nebulizer have not been established.

The safety and efficacy of albuterol sulfate inhalation solution have been established in clinical trials when administered using the Pari LC Plus[™] nebulizer and Pari PRONEB[™] compressor. The safety and efficacy of albuterol sulfate inhalation solution when administered with other nebulizer systems have not been established.

Albuterol sulfate inhalation solution should be administered via jet nebulizer connected to an air compressor with adequate air flow, equipped with a mouthpiece or suitable face mask.

HOW SUPPLIED

Albuterol sulfate inhalation solution is supplied as a 3 mL, clear, colorless, sterile, preservative-free, aqueous solution in two different strengths, 0.021% (0.63 mg) and 0.042% (1.25 mg) of albuterol (equivalent to 0.75 mg of albuterol sulfate or 1.5 mg of albuterol sulfate per 3 mL) in unit-dose low-density polyethylene (LDPE) vials. Each unit-dose LDPE vial is protected in a foil pouch, and each foil pouch contains 5 unit-dose LDPE vials. Each strength of albuterol sulfate inhalation solution is available in a shelf carton containing multiple foil pouches.

Albuterol sulfate inhalation solution, 0.021% (0.63 mg/3 mL) (potency expressed as albuterol) contains 0.75 mg albuterol sulfate per 3 mL in unit-dose vials and is available in the following packaging configuration.

NDC 0591-3467-53: 5 foil pouches, each containing 5 vials, total 25 vials per carton

Albuterol sulfate inhalation solution, 0.042% (1.25 mg/3 mL) (potency expressed as albuterol) contains 1.50 mg albuterol sulfate per 3 mL in unit-dose vials and is available in the following packaging configuration.

NDC 0591-3468-53: 5 foil pouches, each containing 5 vials, total 25 vials per carton

STORAGE

Store between 20° to 25° C (68° to 77° F). [See USP Controlled Room Temperature]. Protect from light and excessive heat.

Store unit-dose vials in protective foil pouch at all times. Once removed from the foil pouch, use vial(s) within one week. Discard the vial if the solution is not colorless.

Keep out of the reach of children.

Manufactured by: Cipla Ltd. Verna Goa, INDIA

Distributed by: Actavis Pharma, Inc. Parsippany, NJ 07054 USA

Revised: January 2017

21060786

Albuterol Sulfate Inhalation Solution 0.042% (1.25 mg*/3 mL) and 0.021% (0.63 mg*/3 mL) (*Potency expressed as albuterol, equivalent to 1.5 mg and 0.75 mg albuterol sulfate) Revised: January 2017 Rx only

PATIENT'S INSTRUCTIONS FOR USE

Read this patient information completely every time your prescription is filled as information may have changed. Keep these instructions with your medication, as you may want to read them again.

Albuterol sulfate inhalation solution should only be used under the direction of a physician. Your physician and pharmacist have more information about albuterol sulfate inhalation solution and the condition for which it has been prescribed. Contact them if you have additional questions.

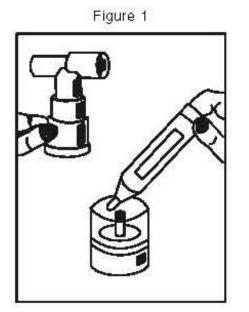
Storing your Medicine

Store albuterol sulfate inhalation solution between 20° and 25° C (68° and 77° F). [See USP Controlled Room Temperature]. Vials should be protected from light before use, therefore, keep unused vials in the foil pouch. Do not use after the expiration (EXP) date printed on the vial.

Dose

Albuterol sulfate inhalation solution is supplied as a single-dose, ready-to-use vial containing 3 mL of solution. No mixing or dilution is needed. Use one new vial with each nebulizer treatment.

- 1. Remove one vial from the foil pouch. Place remaining vials back into foil pouch for storage.
- 2. Twist the cap completely off the vial and squeeze the contents into the nebulizer reservoir (Figure
- 1).





3. Connect the nebulizer to the mouthpiece or face mask (Figure 2).



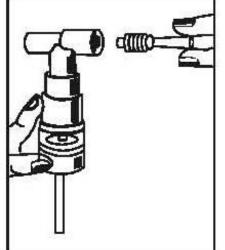
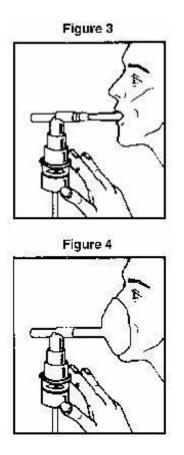


Figure 2

4. Connect the nebulizer to the compressor

5. Sit in a comfortable, upright position; place the mouthpiece in your mouth (Figure 3) or put on the face mask (Figure 4); and turn on the compressor.



6. Breathe as calmly, deeply and evenly as possible through your mouth until no more mist is formed in the nebulizer chamber (about 5-15 minutes). At this point, the treatment is finished.

7. Clean the nebulizer (see manufacturer's instructions).

Manufactured by: Cipla Ltd. Verna Goa, INDIA

Distributed by: Actavis Pharma, Inc. Parsippany, NJ 07054 USA

Revised: January 2017

PATIENT INFORMATION

Albuterol Sulfate Inhalation Solution 0.042% (1.25 mg*/3 mL) and 0.021% (0.63 mg*/3 mL) (*Potency expressed as albuterol, equivalent to 1.5 mg and 0.75 mg albuterol sulfate) Rx only

Read the patient information that comes with albuterol sulfate inhalation solution before using it and each time you get a refill for your child. There may be new information. This leaflet does not take the place of talking to your child's doctor about your child's medical condition or treatment.

What is albuterol sulfate inhalation solution?

Albuterol sulfate inhalation solution is a medicine that is used for the relief of bronchospasms caused by asthma in children ages 2 to 12 years. Bronchospasm is the tightening and swelling of the muscles around the airways. Albuterol sulfate inhalation solution can help relax these airway muscles for up to 6 hours so that your child may breathe more easily.

Who should not use albuterol sulfate inhalation solution?

Do not give your child albuterol sulfate inhalation solution if he or she is allergic to any of its ingredients. The active ingredient is albuterol sulfate. See the end of this leaflet for a complete list of ingredients.

What should I tell my child's doctor before giving albuterol sulfate inhalation solution?

Tell your child's doctor about all of your child's medical conditions including if your child has:

- Heart problems
- High blood pressure
- Seizures
- A thyroid problem called hyperthyroidism
- Diabetes

Tell your child's doctor about all the medicines your child takes, including prescription and nonprescription medicines, vitamins and herbal supplements. Albuterol sulfate inhalation solution and some other medicines can affect each other and may cause serious side effects. Especially tell your child's doctor if your child is taking or using:

- Any short-acting bronchodilator medicines (sometimes called rescue inhalers)
- Epinephrine
- Medicines called monoamine oxidase inhibitors (MAOIs) or tricyclic anti-depressants or has stopped taking them in the past 2 weeks. These medicines are usually used for mental problems.
- Medicines called beta-blockers (used for heart problems and high blood pressure)
- Certain diuretic medicines (water pills)
- Digoxin

Know the medicines your child takes. Keep a list of them and show it to your child's doctor and pharmacist each time your child gets a new medicine.

How should albuterol sulfate inhalation solution be given?

Read the Patient's Instructions for Use that comes with albuterol sulfate inhalation solution. Ask your pharmacist for these instructions if they are not with your medicine. Keep the instructions with albuterol sulfate inhalation solution because you may want to read them again.

- Give albuterol sulfate inhalation solution exactly as prescribed for your child. Do not change your child's dose or how often it is used without talking to your child's doctor first.
- Albuterol sulfate inhalation solution is breathed into the lungs. Albuterol sulfate inhalation solution is used with a special breathing machine called a nebulizer. Do not mix other medicines with albuterol sulfate inhalation solution in the nebulizer. Do not use albuterol sulfate inhalation solution that is not clear and colorless.
- Call your child's doctor or get emergency help right away if your child's breathing is not helped or gets worse during treatment with albuterol sulfate inhalation solution.
- Call your child's doctor right away if your child needs to use albuterol sulfate inhalation solution more often than prescribed.
- Albuterol sulfate inhalation solution has not been studied for treating acute attacks of bronchospasm (rescue use). Your child may need a different medicine for rescue use.
- If you give your child too much albuterol sulfate inhalation solution, call your child's doctor right away.

What are the side effects with albuterol sulfate inhalation solution?

Albuterol sulfate inhalation solution may cause the following serious side effects:

• Worsening of the tightening and swelling of the muscles around your child's airways (bronchospasm). This side effect can be life threatening. Call your child's doctor or get

emergency help right away if your child's breathing is not helped or gets worse during treatment with albuterol sulfate inhalation solution.

• Serious and life threatening allergic reactions. Symptoms of a serious allergic reaction include:

- Hives, rash
- Swelling of your child's face, eyelids, lips, tongue, or throat, and trouble swallowing
- Worsening of your child's breathing problems such as wheezing, chest tightness or shortness of breath
- Shock (loss of blood pressure and consciousness).

The most common side effects with albuterol sulfate inhalation solution include a fast or irregular heartbeat, chest pain, shakiness, or nervousness.

How should albuterol aulfate inhalation solution be stored?

- Store albuterol sulfate inhalation solution at room temperature, 20° to 25°C (68° to 77°F) in its tightly closed container. [See USP Controlled Room Temperature] in its tightly closed container.
- Protect vials from light before use. Therefore, keep unused vials in the foil pouch or carton. Once removed from the foil pouch, use vial(s) within one week.
- Do not use albuterol sulfate inhalation solution after the expiration (EXP) date printed on the vial. Do not use albuterol sulfate inhalation solution that is not clear and colorless.
- Safely, discard albuterol sulfate inhalation solution that is out-of-date or no longer needed.
- Keep albuterol sulfate inhalation solution and all medicines out of the reach of children.

General Information about albuterol sulfate inhalation solution

Medicines are sometimes prescribed for conditions that are not mentioned in the patient information leaflets. Do not use albuterol sulfate inhalation solution for a condition for which it was not prescribed. Do not give albuterol sulfate inhalation solution to other people, even if they have the same symptoms your child has. It may harm them.

This leaflet summarizes the most important information about albuterol sulfate inhalation solution. If you would like more information, talk with your child's doctor. You can ask your child's doctor or pharmacist for information about albuterol sulfate inhalation solution that is written for health professionals. You can also call Actavis toll free at 1-800-272-5525.

What are the ingredients in albuterol sulfate inhalation solution?

Active Ingredient: albuterol sulfate Inactive Ingredients: sodium chloride and sulfuric acid

Manufactured by: Cipla Ltd. Verna, Goa INDIA

Distributed by: Actavis Pharma, Inc. Parsippany, NJ 07054 USA

Revised: January 2017

PRINCIPAL DISPLAY PANEL - 0.021%

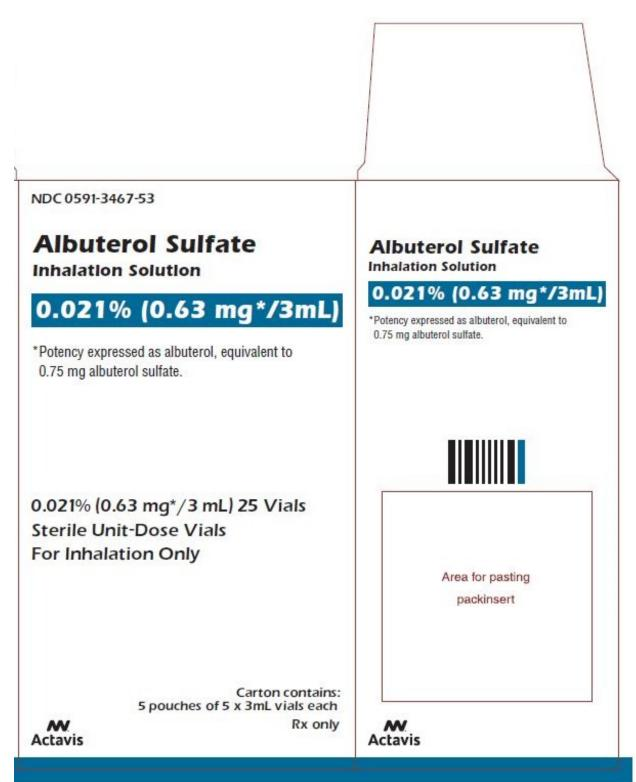
NDC 0591-3467-53

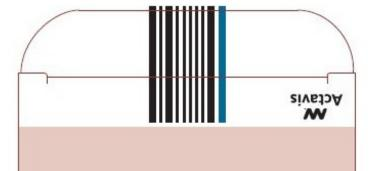
Albuterol Sulfate Inhalation Solution 0.021% (0.63 mg*/3mL) *Potency expressed as albuterol, equivalent to 0.75 mg albuterol sulfate.

0.021% (0.63mg*/3mL) 25 Vials Sterile Unit-Dose Vials For Inhalation Only

Carton contains: 5 pouches of 5 x 3mL vials each

Rx only





*Potency expressed as albuterol, equivalent to 0.75 mg albuterol sulfate.

(JmE1* pm E3.0) %120.0

Albuterol Sulfate

NDC 0591-3467-53

Albuterol Sulfate

Inhalation Solution

0.021% (0.63 mg*/3mL)

* Potency expressed as albuterol, equivalent to 0.75 mg albuterol sulfate.

ATTENTION PHARMACIST: Detach "Patient's Instructions for Use" and "Patient Information" from package insert and dispense with solution.

INGREDIENTS:

Active: albuterol sulfate 0.021% (0.75 mg/3 mL). Inactive: Sodium chloride, sulfuric acid (to adjust to pH 4.0) and water for injection.

STORAGE CONDITIONS: Protect from light. Store between 20° to 25°C (68° to 77°F). [See USP controlled room temperature.] Store the unit-dose vials in the protective foil pouch at all times. Once removed from the foil pouch, use the vial(s) within one week. Discard the vial if the solution is not colorless. Keep out of reach of children.

USUAL DOSAGE: FOR USE IN CHILDREN AGES 2 TO 12. See accompanying prescribing information. USE ONLY AS DIRECTED BY YOUR PHYSICIAN. DO NOT EXCEED RECOMMENDED DOSAGE.



21057188

NDC 0591-3467-53

Albuterol Sulfate

0.021% (0.63 mg*/3mL)

*Potency expressed as albuterol, equivalent to 0.75 mg albuterol sulfate.

0.021% (0.63 mg*/3 mL) 25 Vials

Sterile Unit-Dose Vials For Inhalation Only



M.L.536

Dist. by:	Actavis Pharma, Inc.
	Parsippany, NJ 07054 USA
Mfd. by:	Cipla Ltd. Verna, Goa INDIA

Actavis

PRINCIPAL DISPLAY PANEL - 0.042%

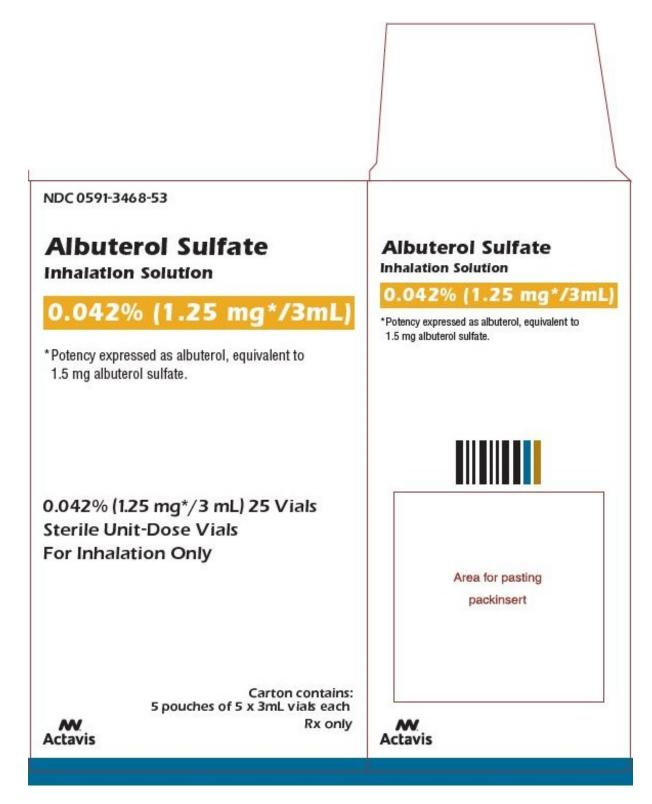
NDC 0591-3468-53

Albuterol Sulfate Inhalation Solution 0.042% (1.25 mg*/3mL) *Potency expressed as albuterol, equivalent to 1.5 mg albuterol sulfate.

0.042% (1.25mg*/3mL) 25 Vials Sterile Unit-Dose Vials For Inhalation Only

Carton contains: 5 pouches of 5 x 3mL vials each

Rx only





albuterol sulfate solut	SULFATE				
	.1011				
Product Informat	ion				
Product Type		HUMAN PRESCRIPTION DRUG	Ite m Co	de (Source)	NDC:0591-3467
Route of Administrat	ion	INTRABRONCHIAL			
Active Ingredient	Active Mai	4. 7			
Active Ingretient		edient Name		Basis of Strengt	h Strongth
ALBUTEDOL SULEAT	0	3731) (ALBUTEROL - UNII:QF8SVZ843) DE)	ALBUTEROL	h Strength 0.63 mg in 3 mL
	2 (01111 0 210 21		(_)		0100 mg m 0 m2
Inactive Ingredie	nts				
		Ingredient Name			Strength
SODIUM CHLORIDE (UNII: 451W47IQ8	X)			
SULFURIC ACID (UNII:	O40UQP6WCF)			
WATER (UNII: 059QF0)	KO0R)				
Packaging					
# Item Code	I	ackage Description	Marketi	ng Start Date M	arketing End Date
1 NDC:0591-3467-53	5 in 1 CARTON		09/25/200	7	
1	5 in 1 POUCH				
1	3 mL in 1 VIAL;	Type 0: Not a Combination Product			
	rmation				
Marketing Info			Maulta	ting Start Date M	larketing End Date
Marketing Info Marketing Category	Applicatio	n Number or Monograph Citation	Marke	ing Start Date W	lai ke ung Enu Date

ALBUTEROL SULFATE			
albuterol sulfate solution			
Product Information			
Product Type	HUMAN PRESCRIPTION DRUG	Item Code (Source)	NDC:0591-3468
Route of Administration	INTRABRONCHIAL		
Active Ingredient/Active Moi	ety		

	Ingredient Name		Basis of Stren	gth	Strength
ALBUTEROL SULFAT	E (UNII: 021SEF3731) (ALBUTEROL - UNII:QF8SVZ84	3E)	ALBUTEROL		1.25 mg in 3 mL
Inactive Ingredie	nts				
	Ingredient Name			5	Strength
SODIUM CHLORIDE (UNII: 451W47IQ8X)				
SULFURIC ACID (UNII:	: O40UQP6WCF)				
WATER (UNII: 059QF0	KO0R)				
Dackaging					
Packaging # Item Code	Package Description	Marketin	g Start Date	Mark	eting End Dat
# Item Code	Package Description 5 in 1 CARTON	Marketin 09/25/2007	•	Mark	eting End Dat
			•	Mark	eting End Dat
Item Code NDC:0591-3468-53	5 in 1 CARTON		•	Mark	eting End Dat
Item Code NDC:0591-3468-53	5 in 1 CARTON 5 in 1 POUCH		•	Mark	eting End Dat
Item Code NDC:0591-3468-53	5 in 1 CARTON 5 in 1 POUCH		•	Mark	eting End Dat
Item Code NDC:0591-3468-53	5 in 1 CARTON 5 in 1 POUCH 3 mL in 1 VIAL; Type 0: Not a Combination Product		•	Mark	eting End Dat
 # Item Code 1 NDC:0591-3468-53 1 1 	5 in 1 CARTON 5 in 1 POUCH 3 mL in 1 VIAL; Type 0: Not a Combination Product Prmation	09/25/2007			eting End Dat seting End Dat
 Item Code NDC:0591-3468-53 NDC:0591-3468-53 Marketing Info 	5 in 1 CARTON 5 in 1 POUCH 3 mL in 1 VIAL; Type 0: Not a Combination Product Prmation	09/25/2007	ing Start Date		

Labeler - Actavis Pharma, Inc. (119723554)

Revised: 1/2017

Actavis Pharma, Inc.