MIDODRINE HYDROCHLORIDE- midodrine hydrochloride tablet NorthStar Rx LLC

Midodrine Hydrochloride Tablets, USP (midodrine hydrochloride) Tablets

Warning: Because Midodrine hydrochloride can cause marked elevation of supine blood pressure, it should be used in patients whose lives are considerably impaired despite standard clinical care. The indication for use of Midodrine hydrochloride in the treatment of symptomatic orthostatic hypotension is based primarily on a change in a surrogate marker of effectiveness, an increase in systolic blood pressure measured one minute after standing, a surrogate marker considered likely to correspond to a clinical benefit. At present, however, clinical benefits of Midodrine hydrochloride, principally improved ability to carry out activities of daily living, have not been verified.

DESCRIPTION

Name: Midodrine Hydrochloride Tablets, USP

Dosage Form: 2.5 mg, 5 mg and 10 mg tablets for oral administration

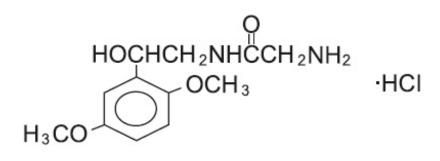
Active Ingredient: Midodrine hydrochloride, 2.5 mg, 5 mg and 10 mg

Inactive Ingredients:Colloidal Silicone Dioxide, Croscarmellose sodium, Magnesium Stearate, Microcrystalline Cellulose, Pregelatinised Starch, Sodium Lauryl Sulphate

Pharmacological Classification: Vasopressor/Antihypotensive

Chemical Names (USAN: Midodrine Hydrochloride): (1) Acetamide, 2-amino-N-[2-(2,5dimethoxyphenyl)-2-hydroxyethyl]-monohydrochloride, (±)-; (2) (±)-2-amino-N-(ßhydroxy-2,5-dimethoxyphenethyl)acetamide monohydrochloride BAN, INN, JAN: Midodrine

Structural formula:



Molecular formula:C 12H 18N 2O 4HCl;

Molecular Weight: 290.7

Organoleptic Properties: Odorless, white crystalline powder

pKa:7.8 (0.3% aqueous solution) pH:3.5 to 5.5 (5% aqueous solution)

Melting Range:200 to 203°C

CLINICAL PHARMACOLOGY

Mechanism of Action:Midodrine hydrochloride forms an active metabolite, desglymidodrine, that is an alpha ₁-agonist, and exerts its actions via activation of the alpha-adrenergic receptors of the arteriolar and venous 1 vasculature, producing an increase in vascular tone and elevation of blood pressure. Desglymidodrine does not stimulate cardiac beta-adrenergic receptors. Desglymidodrine diffuses poorly across the blood-brain barrier, and is therefore not associated with effects on the central nervous system.

Administration of Midodrine hydrochloride results in a rise in standing, sitting, and supine systolic and diastolic blood pressure in patients with orthostatic hypotension of various etiologies. Standing systolic blood pressure is elevated by approximately 15 to 30 mmHg at 1 hour after a 10-mg dose of midodrine, with some effect persisting for 2 to 3 hours. Midodrine hydrochloride has no clinically significant effect on standing or supine pulse rates in patients with autonomic failure.

Pharmacokinetics:Midodrine hydrochloride is a prodrug, i.e., the therapeutic effect of orally administered midodrine is due to the major metabolite desglymidodrine, formed by deglycination of midodrine. After oral administration, Midodrine hydrochloride is rapidly absorbed. The plasma levels of the prodrug peak after about half an hour, and decline with a half-life of approximately 25 minutes, while the metabolite reaches peak blood concentrations about 1 to 2 hours after a dose of midodrine and has a half-life of about 3 to 4 hours. The absolute bioavailability of midodrine (measured as desglymidodrine) is 93%. The bioavailability of desglymidodrine is not affected by food. Approximately the same amount of desglymidodrine is formed after intravenous and oral administration of midodrine. Neither midodrine nor desglymidodrine is bound to plasma proteins to any significant extent.

Metabolism and Excretion:Thorough metabolic studies have not been conducted, but it appears that deglycination of midodrine to desglymidodrine takes place in many tissues, and both compounds are metabolized in part by the liver. Neither midodrine nor desglymidodrine is a substrate for monoamine oxidase.

Renal elimination of midodrine is insignificant. The renal clearance of desglymidodrine is of the order of 385 mL/minute, most, about 80%, by active renal secretion. The actual mechanism of active secretion has not been studied, but it is possible that it occurs by the base-secreting pathway responsible for the secretion of several other drugs that are bases (see also **Potential for Drug Interactions**).

Clinical Studies

Midodrine has been studied in 3 principal controlled trials, one of 3-weeks duration and 2 of 1 to 2 days duration. All studies were randomized, double-blind and parallel-design trials in patients with orthostatic hypotension of any etiology and supine-to-standing fall of systolic blood pressure of at least 15 mmHg accompanied by at least moderate

dizziness/lightheadedness. Patients with pre-existing sustained supine hypertension above 180/110 mmHg were routinely excluded. In a 3-week study in 170 patients, most previously untreated with midodrine, the midodrine-treated patients (10 mg t.i.d., with the last dose not later than 6 P.M.) had significantly higher (by about 20 mmHg) 1minute standing systolic pressure 1 hour after dosing (blood pressures were not measured at other times) for all 3 weeks. After week 1, midodrine-treated patients had small improvements in dizziness/lightheadedness/unsteadiness scores and global evaluations, but these effects were made difficult to interpret by a high early drop-out rate (about 25% vs 5% on placebo). Supine and sitting blood pressure rose 16/8 and 20/10 mmHg, respectively, on average.

In a 2-day study, after open-label midodrine, known midodrine responders received midodrine 10 mg or placebo at 0, 3, and 6 hours. One-minute standing systolic blood pressures were increased 1 hour after each dose by about 15 mmHg and 3 hours after each dose by about 12mmHg; 3-minute standing pressures were increased also at 1, but not 3, hours after dosing. There were increases in standing time seen intermittently 1 hour after dosing, but not at 3 hours.

In a 1-day, dose-response trial, single doses of 0, 2.5, 10, and 20 mg of midodrine were given to 25 patients. The 10- and 20-mg doses produced increases in standing 1-minute systolic pressure of about 30 mmHg at 1 hour; the increase was sustained in part for 2 hours after 10 mg and 4 hours after 20 mg. Supine systolic pressure was \geq 200 mmHg in 22% of patients on 10mg and 45% of patients on 20 mg; elevated pressures often lasted 6 hours or more.

Special Populations

A study with 16 patients undergoing hemodialysis demonstrated that Midodrine hydrochloride is removed by dialysis.

INDICATIONS AND USAGE

Midodrine Hydrochloride Tablets, USP are indicated for the treatment of symptomatic orthostatic hypotension (OH). Because Midodrine Hydrochloride Tablets, USP can cause marked elevation of supine blood pressure (BP>200 mmHg systolic), it should be used in patients whose lives are considerably impaired despite standard clinical care, including non-pharmacologic treatment (such as support stockings), fluid expansion, and lifestyle alterations. The indication is based on Midodrine Hydrochloride Tablets, USP effect on increases in 1-minute standing systolic blood pressure, a surrogate marker considered likely to correspond to a clinical benefit. At present, however, clinical benefits of Midodrine Hydrochloride Tablets, USP principally improved ability to perform life activities, have not been established. Further clinical trials are underway to verify and describe the clinical benefits of Midodrine Hydrochloride Tablets, USP.

After initiation of treatment, Midodrine Hydrochloride Tablets, USP should be continued only for patients who report significant symptomatic improvement.

CONTRAINDICATIONS

Midodrine hydrochloride is contraindicated in patients with severe organic heart disease, acute renal disease, urinary retention, pheochromocytoma or thyrotoxicosis. Midodrine hydrochloride should not be used in patients with persistent and excessive supine

WARNINGS

Supine Hypertension: The most potentially serious adverse reaction associated with Midodrine hydrochloride therapy is marked elevation of supine arterial blood pressure (supine hypertension). Systolic pressure of about 200 mmHg were seen overall in about 13.4% of patients given 10 mg of Midodrine hydrochloride. Systolic elevations of this degree were most likely to be observed in patients with relatively elevated pre-treatment systolic blood pressures (mean 170 mmHg). There is no experience in patients with initial supine systolic pressure above 180 mmHg, as those patients were excluded from the clinical trials. Use of Midodrine hydrochloride in such patients is not recommended. Sitting blood pressures were also elevated by Midodrine hydrochloride therapy. It is essential to monitor supine and sitting blood pressures in patients maintained on Midodrine hydrochloride. Uncontrolled hypertension increases the risk of cardiovascular events, particularly stroke.

PRECAUTIONS

General: The potential for supine and sitting hypertension should be evaluated at the beginning of Midodrine hydrochloride therapy. Supine hypertension can often be controlled by preventing the patient from becoming fully supine, i.e., sleeping with the head of the bed elevated. The patient should be cautioned to report symptoms of supine hypertension immediately. Symptoms may include cardiac awareness, pounding in the ears, headache, blurred vision, etc. The patient should be advised to discontinue the medication immediately if supine hypertension persists.

Blood pressure should be monitored carefully when Midodrine hydrochloride is used concomitantly with other agents that cause vasoconstriction, such as phenylephrine, ephedrine, dihydroergotamine, phenylpropanolamine, or pseudoephedrine.

A slight slowing of the heart rate may occur after administration of Midodrine hydrochloride, primarily due to vagal reflex. Caution should be exercised when Midodrine hydrochloride is used concomitantly with cardiac glycosides (such as digitalis), psychopharmacologic agents, beta blockers or other agents that directly or indirectly reduce heart rate. Patients who experience any signs or symptoms suggesting bradycardia (pulse slowing, increased dizziness, syncope, cardiac awareness) should be advised to discontinue Midodrine hydrochloride and should be re-evaluated.

Midodrine hydrochloride should be used cautiously in patients with urinary retention problems, as desglymidodrine acts on the alpha-adrenergic receptors of the bladder neck.

Midodrine hydrochloride should be used with caution in orthostatic hypotensive patients who are also diabetic, as well as those with a history of visual problems who are also taking fludrocortisone acetate, which is known to cause an increase in intraocular pressure and glaucoma.

Midodrine hydrochloride use has not been studied in patients with renal impairment. Because desglymidodrine is eliminated via the kidneys, and higher blood levels would be expected in such patients, Midodrine hydrochloride should be used with caution in patients with renal impairment, with a starting dose of 2.5 mg (see DOSAGE AND ADMINISTRATION). Renal function should be assessed prior to initial use of Midodrine hydrochloride.

Midodrine hydrochloride use has not been studied in patients with hepatic impairment. Midodrine hydrochloride should be used with caution in patients with hepatic impairment, as the liver has a role in the metabolism of midodrine.

Information for Patients:Patients should be told that certain agents in over-thecounter products, such as cold remedies and diet aids, can elevate blood pressure, and therefore, should be used cautiously with Midodrine hydrochloride, as they may enhance or potentiate the pressor effects of Midodrine hydrochloride (see **Drug Interactions**). Patients should also be made aware of the possibility of supine hypertension. They should be told to avoid taking their dose if they are to be supine for any length of time, i.e., they should take their last daily dose of Midodrine hydrochloride 3 to 4 hours before bedtime to minimize nighttime supine hypertension.

Laboratory Tests:Since desglymidodrine is eliminated by the kidneys and the liver has a role in its metabolism, evaluation of the patient should include assessment of renal and hepatic function prior to initiating therapy and subsequently, as appropriate.

Drug Interactions:When administered concomitantly with Midodrine hydrochloride, cardiac glycosides may enhance or precipitate bradycardia, A.V. block or arrhythmia.

The risk of hypertension increases with concomitant administration of drugs that increase blood pressure (phenylephrine, pseudoephedrine, ephedrine, dihydroergotamine, thyroid hormones, or droxidopa). Avoid concomitant use of drugs that increase blood pressure. If concomitant use cannot be avoided, monitor blood pressure closely.

Avoid use of MAO inhibitors or linezolid with midodrine.

Midodrine hydrochloride has been used in patients concomitantly treated with saltretaining steroid therapy (i.e., fludrocortisone acetate), with or without salt supplementation. The potential for supine hypertension should be carefully monitored in these patients and may be minimized by either reducing the dose of fludrocortisone acetate or decreasing the salt intake prior to initiation of treatment with Midodrine hydrochloride. Alpha-adrenergic blocking agents, such as prazosin, terazosin, and doxazosin, can antagonize the effects of Midodrine hydrochloride.

Potential for Drug Interaction: It appears possible, although there is no supporting experimental evidence, that the high renal clearance of desyglymidodrine (a base) is due to active tubular secretion by the base-secreting system also responsible for the secretion of such drugs as metformin, cimetidine, ranitidine, procainamide, triamterene, flecainide, and quinidine. Thus there may be a potential for drug-drug interactions with these drugs.

Carcinogenesis, Mutagenesis, Impairment of Fertility:Long-term studies have been conducted in rats and mice at dosages 3 to 4 times the maximum recommended daily human dose on a mg/m² basis, with no indication of carcinogenic effects related to Midodrine hydrochloride. Studies investigating the mutagenic potential of Midodrine hydrochloride revealed no evidence of mutagenicity. Other than the dominant lethal assay in male mice, where no impairment of fertility was observed, there have been no

studies on the effects of Midodrine hydrochloride on fertility.

Pregnancy:*Pregnancy Category C.*Midodrine hydrochloride increased the rate of embryo resorption, reduced fetal body weight in rats and rabbits, and decreased fetal survival in rabbits when given in doses 13 (rat) and 7 (rabbit) times the maximum human dose based on body surface area (mg/m²). There are no adequate and wellcontrolled studies in pregnant women. Midodrine hydrochloride should be used during pregnancy only if the potential benefit justifies the potential risk to the fetus. No teratogenic effects have been observed in studies in rats and rabbits.

Nursing Mothers: It is not known whether this drug is excreted in human milk. Because many drugs are excreted in human milk, caution should be exercised when Midodrine hydrochloride is administered to a nursing woman.

Pediatric Use: Safety and effectiveness in pediatric patients have not been established.

ADVERSE REACTIONS

The most frequent adverse reactions seen in controlled trials were supine and sitting hypertension; paresthesia and pruritus, mainly of the scalp; goosebumps; chills; urinary urge; urinary retention and urinary frequency.

The frequency of these events in a 3-week placebo-controlled trial is shown in the following table:

		cebo =88	Midodrine n=82		
Event	# of reports	% of patients	# of reports	s % of patients	
Total # of reports	22		77		
Paresthesia ¹	4	4.5	15	18.3	
Piloerection	0	0	11	13.4	
Dysuria ²	0	0	11	13.4	
Pruritis ³	2	2.3	10	12.2	
Supine hypertension ⁴	0	0	6	7.3	
Chills	0	0	4	4.9	
Pain ⁵	0	0	4	4.9	
Rash	1	1.1	2	2.4	

Adverse Events

¹Includes hyperesthesia and scalp paresthesia

²Includes dysuria (1), increased urinary frequency (2), impaired urination (1), urinary retention (5), urinary urgency (2)

³Includes scalp pruritus

⁴Includes patients who experienced an increase in supine hypertension

⁵Includes abdominal pain and pain increase

Less frequent adverse reactions were headache; feeling of pressure/fullness in the head;

vasodilation/flushing face; confusion/thinking abnormality; dry mouth; nervousness/anxiety and rash. Other adverse reactions that occurred rarely were visual field defect; dizziness; skin hyperesthesia; insomnia; somnolence; erythema multiforme; canker sore; dry skin; dysuria; impaired urination; asthenia; backache; pyrosis; nausea; gastrointestinal distress; flatulence and leg cramps.

The most potentially serious adverse reaction associated with Midodrine hydrochloride therapy is supine hypertension. The feelings of paresthesia, pruritus, piloerection and chills are pilomotor reactions associated with the action of midodrine on the alphaadrenergic receptors of the hair follicles. Feelings of urinary urgency, retention and frequency are associated with the action of midodrine on the alphabladder neck.

OVERDOSAGE

Symptoms of overdose could include hypertension, piloerection (goosebumps), a sensation of coldness and urinary retention. There are 2 reported cases of overdosage with Midodrine hydrochloride, both in young males. One patient ingested Midodrine hydrochloride drops, 250 mg, experienced systolic blood pressure greater than 200 mmHg, was treated with an IV injection of 20 mg of phentolamine, and was discharged the same night without any complaints. The other patient ingested 205 mg of Midodrine hydrochloride (41 5-mg tablets), and was found lethargic and unable to talk, unresponsive to voice but responsive to painful stimuli, hypertensive and bradycardic. Gastric lavage was performed, and the patient recovered fully by the next day without sequelae.

The single doses that would be associated with symptoms of overdosage or would be potentially life-threatening are unknown. The oral LD $_{50}$ is approximately 30 to 50 mg/kg in rats, 675 mg/kg in mice, and 125 to 160 mg/kg in dogs.

Desglymidodrine is dialyzable.

Recommended general treatment, based on the pharmacology of the drug, includes induced emesis and administration of alpha-sympatholytic drugs (e.g., phentolamine).

DOSAGE AND ADMINISTRATION

The recommended dose of Midodrine Hydrochloride Tablets, USP is 10 mg, 3 times daily.Dosing should take place during the daytime hours when the patient needs to be upright, pursuing the activities of daily living. A suggested dosing schedule of approximately 4-hour intervals is as follows: shortly before, or upon arising in the morning, midday and late afternoon (not later than 6 P.M.). Doses may be given in 3-hour intervals, if required, to control symptoms, but not more frequently. Single doses as high as 20 mg have been given to patients, but severe and persistent systolic supine hypertension occurs at a high rate (about 45%) at this dose. In order to reduce the potential for supine hypertension during sleep, Midodrine Hydrochloride Tablets, USP should not be given after the evening meal or less than 4 hours before bedtime. Total daily doses greater than 30 mg have been tolerated by some patients, but their safety and usefulness have not been studied systematically or established. Because of the risk of supine hypertension, Midodrine Hydrochloride Tablets, USP should be continued only in patients who appear to attain symptomatic improvement during initial treatment.

The supine and standing blood pressure should be monitored regularly, and the administration of Midodrine Hydrochloride Tablets, USP should be stopped if supine blood pressure increases excessively.

Because desglymidodrine is excreted renally, dosing in patients with abnormal renal function should be cautious; although this has not been systematically studied, it is recommended that treatment of these patients be initiated using 2.5-mg doses.

Dosing in children has not been adequately studied.

Blood levels of midodrine and desglymidodrine were similar when comparing levels in patients 65 or older vs. younger than 65 and when comparing males vs. females, suggesting dose modifications for these groups are not necessary.

HOW SUPPLIED

Midodrine Hydrochloride Tablets, USP 2.5mg, 5mg and 10mg tablets for oral administration.

Midodrine Hydrochloride Tablets, USP 2.5mg are white to off white, round beveled edge, scored tablets debossed with "^" above the score line on one side and "040" on other side.

NDC 72603-605-01: Bottles of 100 tablets

Midodrine Hydrochloride Tablets, USP 5mg are white to off white, round beveled edge, scored tablets debossed with "^" above the score line on one side and "041" on other side.

NDC 72603-606-01: Bottles of 100 tablets

Midodrine Hydrochloride Tablets, USP 10mg are white to off white, round beveled edge, scored tablets debossed with "^" above the score line on one side and "042" on other side.

NDC 72603-607-01: Bottles of 100 tablets

Store at 20° to 25°C (68° to 77°F) excursions permitted between 15° to 30° C (59° to 86°F) [see USP Controlled Room Temperature].

Dispense in a tight, light-resistant container as defined in the USP, using a child-resistant closure.

To report SUSPECTED ADVERSE REACTIONS, contact NorthStar Rx LLC at 1-800-206-7821 or FDA at 1-800-FDA-1088 or www.fda.gov/medwatch

Manufactured for:

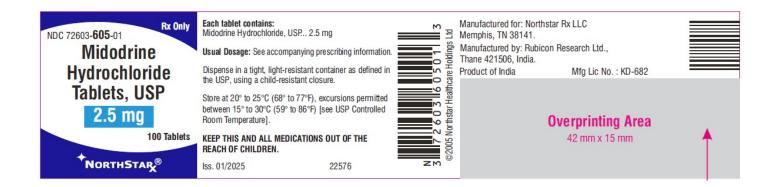
Northstar Rx LLC Memphis, TN 38141. Toll-Free: 1-800-206-7821

Manufactured by: **Rubicon Research Ltd.,** Thane 421506, India.

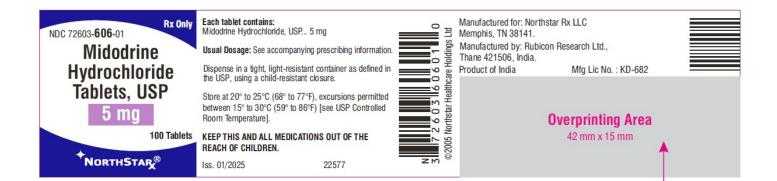
Rx Only

PACKAGE LABEL.PRINCIPAL DISPLAY PANEL

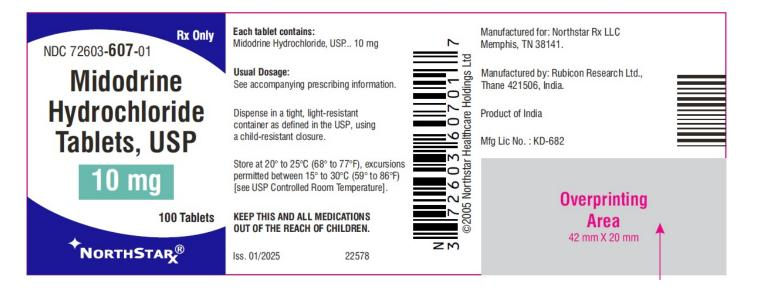
Midodrine Hydrochloride Tablets, USP 2.5mg - 100 Tablets - NDC 72603-605-01



Midodrine Hydrochloride Tablets, USP 5mg - 100 Tablets - NDC 72603-606-01



Midodrine Hydrochloride Tablets, USP 10mg - 100 Tablets - NDC 72603-607-01



MIDODRIN	E HYDRO	CHLORIDE						
midodrine hydro								
		-						
Product Info	ormation							
Product Type		HUMAN PRESCRIPTION DRUC	ite	m Co	de (Sou	rce)	NDC:7	2603-605
Route of Admi	nistration	ORAL						
Active Ingree	dient/Active	Moiety						
	Ingre	dient Name			Basis	of Strer	ngth	Strength
MIDODRINE HYD UNII:6YE7PBM15H		NII: 59JV96YTXV) (MIDODRINE	-		MIDODRIN HYDROCH			2.5 mg
Inactive Ingr	edients							
		Ingredient Name					St	rength
CROSCARMELLO	SE SODIUM (UN	II: M28OL1HH48)						
MAGNESIUM STE	ARATE (UNII: 70	097M6I30)						
STARCH, CORN (UNII: 08232NY3S	J)						
MICROCRYSTALI	LINE CELLULOSI	102 (UNII: PNR0YF693Y)						
SILICON DIOXIDI	E (UNII: ETJ7Z6XB	U4)						
SODIUM LAURYL	SULFATE (UNII:	368GB5141J)						
Product Cha	racteristics							
Color	white (white to o	ff white)	Score			2 pieces		
Shape	ROUND (round b	eveled edge)	Size			6mm		
Flavor			Imprint	Code	e	UpArrow	head;0	40
Contains								
Packaging								

#	Item Code	Package Description	Marketing Start Date	Marketing End Date		
1	NDC:72603-605- 01	100 in 1 BOTTLE; Type 0: Not a Combination Product	04/21/2025			
Marketing Information						
	Marketing Category	Application Number or Monograph Citation	Marketing Start Date	Marketing End Date		
AN	DA	ANDA212543	04/21/2025			
MIDODRINE HYDROCHLORIDE						
midodrine hydrochloride tablet						
Product Information						

Product Information			
Product Type	HUMAN PRESCRIPTION DRUG	Item Code (Source)	NDC:72603-606
Route of Administration	ORAL		

Active Ingredient/Active Moiety				
Ingredient Name	Basis of Strength	Strength		
MIDODRINE HYDROCHLORIDE (UNII: 59JV96YTXV) (MIDODRINE - UNII:6YE7PBM15H)	MIDODRINE HYDROCHLORIDE	5 mg		

Inactive Ingredients		
Ingred	lient Name	Strength
CROSCARMELLOSE SODIUM (UNII: M280L1	IH48)	
MAGNESIUM STEARATE (UNII: 70097M6I30)		
STARCH, CORN (UNII: 08232NY3SJ)		
MICROCRYSTALLINE CELLULOSE 102 (UNII	PNR0YF693Y)	
SILICON DIOXIDE (UNII: ETJ7Z6XBU4)		
SODIUM LAURYL SULFATE (UNII: 368GB514	LJ)	

Product Characteristics						
Color	white (white to off white)	Score	2 pieces			
Shape	ROUND (round beveled edge)	Size	8mm			
Flavor		Imprint Code	UpArrowhead;041			
Contains						
Packaging						

#	ltem Code	Package Description	Marketing Start Date	Marketing End Date
	NDC:72603-606- 01	100 in 1 BOTTLE; Type 0: Not a Combination Product	04/21/2025	

Marketing	j Informat	lion						
Marketing Category	Applica	tion Number or Monogra Citation	aph	Mark	ceting Sta Date	art	Marketing End Date	
ANDA	ANDA21254	3		04/21/2	025			
MIDODRIN	E HYDRO	CHLORIDE						
midodrine hydr	ochloride table	et						
Product Info	ormation							
Product Type		HUMAN PRESCRIPTION DRUG	i	ltem Co	ode (Sour	ce)	NDC:7	2603-607
Route of Admi	nistration	ORAL						
Active Ingre	dient/Active	Moiety						
	Ingre	edient Name			Basis o	of St	rength	Strength
MIDODRINE HYD UNII:6YE7PBM15H		JNII: 59JV96YTXV) (MIDODRINE	-		MIDODRINE HYDROCHL		1	10 mg
Inactive Ing	redients							
		Ingredient Name					St	rength
CROSCARMELLO								
STARCH, CORN								
		E 102 (UNII: PNR0YF693Y)						
SILICON DIOXID	E (UNII: ETJ7Z6XI	3U4)						
SODIUM LAURYI	SULFATE (UNII:	368GB5141J)						
Product Cha	racteristics							
Color	white (white to		Sco			2 pie	ces	
Shape 	ROUND (round b	peveled edge)	Siz			10mr		
Flavor			Imp	orint Code	e	UpArı	owhead;0	42
Contains								
Packaging								
# Item Code	e Pa	ckage Description			ting Star Date	t		ting End ate
1 NDC:72603-60	7- 100 in 1 BOT Product	ГLE; Туре 0: Not a Combinatio	n	04/21/202	5			

Marketing Category	Application Number or Monograph Citation	Marketing Start Date	Marketing End Date
ANDA	ANDA212543	04/21/2025	

Labeler - NorthStar Rx LLC (830546433)

Registrant - Rubicon Research Limited (918629544)

Establishment					
Name	Address	ID/FEI	Business Operations		
Rubicon Research Limited		677604197	manufacture(72603-605, 72603-606, 72603-607) , analysis(72603-605, 72603- 606, 72603-607) , pack(72603-605, 72603-606, 72603-607)		

Revised: 4/2025

NorthStar Rx LLC