METOPROLOL SUCCINATE- metoprolol succinate tablet, extended release Pharmadax Inc.

HIGHLIGHTS OF PRESCRIBING INFORMATION

These highlights do not include all the information needed to use METOPROLOL SUCCINATE EXTENDED-**RELEASE TABLETS safely and effectively. See full prescribing information for METOPROLOL SUCCINATE EXTENDED-RELEASE TABLETS.**

METOPROLOL SUCCINATE extended-release tablets, for oral use.

Initial U.S. Approval: 1992

WARNING: ISCHEMIC HEART DISEASE

(See Full Prescribing Information for complete boxed warning)

Following abrupt cessation of therapy with beta-blocking agents, exacerbations of angina pectoris and myocardial infarction have occurred. Warn patients against interruption or discontinuation of therapy without the physician's advice. (5.1)

INDICATIONS AND USAGE Metoprolol Succinate Extended-Release Tablets USP, metoprolol succinate, is a beta 1-selective adrenoceptor blocking agent.

Metoprolol Succinate Extended-Release Tablets USP are indicated for the treatment of:

- Hypertension, to lower blood pressure. Lowering blood pressure reduces the risk of fatal and non-fatal cardiovascular events, primarily strokes and myocardial infarctions. (1.1)
- Angina Pectoris. (1.2)
- Heart Failure for the treatment of stable, symptomatic (NYHA Class II or III) heart failure of ischemic, hypertensive, • or cardiomyopathic origin. (1.3)
- ------ DOSAGE AND ADMINISTRATION ------
- Administer once daily. Dosing of Metoprolol Succinate Extended-Release Tablets should be individualized. (2)
- Heart Failure: Recommended starting dose is 12.5 mg or 25 mg doubled every two weeks to the highest dose tolerated or up to 200 mg. (2.3)
- Hypertension: Usual initial dosage is 25 to 100 mg once daily. The dosage may be increased at weekly (or longer) intervals until optimum blood pressure reduction is achieved. Dosages above 400 mg per day have not been studied. (2.1)
- Angina Pectoris: Usual initial dosage is 100 mg once daily. Gradually increase the dosage at weekly intervals until • optimum clinical response has been obtained or there is an unacceptable bradycardia. Dosages above 400 mg per day have not been studied. (2.2)
- Switching from immediate-release metoprolol to Metoprolol Succinate Extended-Release Tablets: use the same total daily dose of Metoprolol Succinate Extended-Release Tablets. (2)

DOSAGE FORMS AND STRENGTHS
Metoprolol Succinate Extended-Release Tablets: 25 mg and 50 mg. (3)
CONTRAINDICATIONS
• Known hypersensitivity to product components (1)

- Known hypersensitivity to product components. (4)
- Severe bradycardia. (4) •
- Heart block greater than first degree. (4) •
- Cardiogenic shock. (4)
- Decompensated cardiac failure. (4) •
- Sick sinus syndrome without a pacemaker. (4) •

------ WARNINGS AND PRECAUTIONS ------

- Heart Failure: Worsening cardiac failure may occur. (5.2) •
- Bronchospastic Disease: Avoid beta blockers. (5.3)
- Pheochromocytoma: If required, first initiate therapy with an alpha blocker. (5.4)
- Major Surgery: Avoid initiation of high-dose extended-release metoprolol in patients undergoing non-cardiac surgery • because it has been associated with bradycardia, hypotension, stroke and death. Do not routinely withdraw chronic beta blocker therapy prior to surgery. (5.5, 6.1)
- Diabetes and Hypoglycemia: May mask tachycardia occurring with hypoglycemia. (5.6)
- Patients with Hepatic Impairment: (5.7)

- Thyrotoxicosis: Abrupt withdrawal in patients with thyrotoxicosis might precipitate a thyroid storm. (5.8)
- Anaphylactic Reactions: Patients may be unresponsive to the usual doses of epinephrine used to treat allergic reaction. (5.9)
- Peripheral Vascular Disease: Can aggravate symptoms of arterial insufficiency. (5.10)
- Calcium Channel Blockers: Because of significant inotropic and chronotropic effects in patients treated with betablockers and calcium channel blockers of the verapamil and diltiazem type, caution should be exercised in patients treated with these agents concomitantly. (5.11).

----- ADVERSE REACTIONS ------

• Most common adverse reactions: tiredness, dizziness, depression, shortness of breath, bradycardia, hypotension, diarrhea, pruritus, rash. (6.1)

To report SUSPECTED ADVERSE REACTIONS, contact Pharmadax at 1-888-356-4222 or FDA at 1-800-FDA-1088 or www.fda.gov/medwatch.

- ----- DRUG INTERACTIONS
- Catecholamine-depleting drugs may have an additive effect when given with beta-blocking agents. (7.1)
- CYP2D6 Inhibitors are likely to increase metoprolol concentration. (7.2)
- Concomitant use of glycosides, clonidine, and diltiazem and verapamil with beta-blockers can increase the risk of bradycardia. (7.3)
- Beta-blockers including metoprolol, may exacerbate the rebound hypertension that can follow the withdrawal of clonidine. (7.3)

USE IN SPECIFIC POPULATIONS

- Pregnancy: There are no adequate and well-controlled studies in pregnant women. Use this drug during pregnancy only if clearly needed. (8.1)
- Nursing Mothers: Consider possible infant exposure. (8.3)
- Pediatrics: Safety and effectiveness have not been established in patients < 6 years of age. (8.4)
- Geriatrics: No notable difference in efficacy or safety vs. younger patients. (8.5)
- Hepatic Impairment: Consider initiating Metoprolol Succinate Extended-Release Tablets therapy at low doses and gradually increase dosage to optimize therapy, while monitoring closely for adverse events. (8.6)

See 17 for PATIENT COUNSELING INFORMATION See 17 for PATIENT COUNSELING INFORMATION.

Revised: 4/2020

FULL PRESCRIBING INFORMATION: CONTENTS* 1 INDICATIONS AND USAGE

- **1.1 Hypertension**
- **1.2 Angina Pectoris**
- 1.3 Heart Failure
- **2 DOSAGE AND ADMINISTRATION**
 - 2.1 Hypertension
 - 2.2 Angina Pectoris
 - 2.3 Heart Failure
- **3 DOSAGE FORMS AND STRENGTHS**
- **4 CONTRAINDICATIONS**
- **5 WARNINGS AND PRECAUTIONS**
 - 5.1 Is chemic Heart Disease
 - **5.2 Heart Failure**
 - 5.3 Bronchospastic Disease
 - 5.4 Pheochromocytoma
 - 5.5 Major Surgery
 - 5.6 Diabetes and Hypoglycemia
 - 5.7 Hepatic Impairment

5.8 Thyrotoxicosis 5.9 Anaphylactic Reaction 5.10 Peripheral Vascular Disease 5.11 Calcium Channel Blockers **6 ADVERSE REACTIONS 6.1 Clinical Trials Experience** 6.2 Post-Marketing Experience 6.3 Laboratory Test Findings **7 DRUG INTERACTIONS** 7.1 Catecholamine Depleting Drugs 7.2 CYP2D6 Inhibitors 7.3 Digitalis, Clonidine, and Calcium Channel Blockers **8 USE IN SPECIFIC POPULATIONS** 8.1 Pregnancy **8.3 Nursing Mothers** 8.4 Pediatric Use 8.5 Geriatric Use **8.6 Hepatic Impairment** 8.7 Renal Impairment **10 OVERDOSAGE 11 DESCRIPTION 12 CLINICAL PHARMACOLOGY** 12.1 Mechanism of Action 12.2 Pharmacodynamics 12.3 Pharmacokinetics **13 NONCLINICAL TOXICOLOGY** 13.1 Carcinogenesis, Mutagenesis, Impairment of Fertility **14 CLINICAL STUDIES** 14.1 Angina Pectoris **14.2 Heart Failure 15 REFERENCES 16 HOW SUPPLIED/STORAGE AND HANDLING 17 PATIENTS COUNSELING INFORMATION INFORMATION FOR PATIENTS** * Sections or subsections omitted from the full prescribing information are not listed.

FULL PRESCRIBING INFORMATION

WARNING: ISCHEMIC HEART DISEASE:

Following abrupt cessation of therapy with certain beta-blocking agents, exacerbations of angina pectoris and, in some cases, myocardial infarction have occurred. When discontinuing chronically administered Metoprolol Succinate Extended-Release Tablets, particularly in patients with ischemic heart disease, the dosage should be gradually reduced over a period of 1 to 2 weeks and the patient should be carefully monitored. If angina markedly worsens or acute coronary insufficiency develops, Metoprolol Succinate Extended-Release Tablets administration should be reinstated promptly, at least temporarily, and other measures appropriate for the management of unstable angina should be taken. Warn patients against interruption or discontinuation of therapy without the physician's advice. Because coronary artery disease is common and may be unrecognized, it may be prudent not to discontinue Metoprolol Succinate Extended-Release Tablets therapy abruptly even in patients treated only for hypertension (5.1).

1 INDICATIONS AND USAGE

1.1 Hypertension

Metoprolol Succinate Extended-Release Tablets USP are indicated for the treatment of hypertension, to lower blood pressure. Lowering blood pressure lowers the risk of fatal and non-fatal cardiovascular events, primarily strokes and myocardial infarctions. These benefits have been seen in controlled trials of antihypertensive drugs from a wide variety of pharmacologic classes including metoprolol.

Control of high blood pressure should be part of comprehensive cardiovascular risk management, including, as appropriate, lipid control, diabetes management, antithrombotic therapy, smoking cessation, exercise, and limited sodium intake. Many patients will require more than 1 drug to achieve blood pressure goals. For specific advice on goals and management, see published guidelines, such as those of the National High Blood Pressure Education Program's Joint National Committee on Prevention, Detection, Evaluation, and Treatment of High Blood Pressure (JNC).

Numerous antihypertensive drugs, from a variety of pharmacologic classes and with different mechanisms of action, have been shown in randomized controlled trials to reduce cardiovascular morbidity and mortality, and it can be concluded that it is blood pressure reduction, and not some other pharmacologic property of the drugs, that is largely responsible for those benefits. The largest and most consistent cardiovascular outcome benefit has been a reduction in the risk of stroke, but reductions in myocardial infarction and cardiovascular mortality also have been seen regularly.

Elevated systolic or diastolic pressure causes increased cardiovascular risk, and the absolute risk increase per mmHg is greater at higher blood pressures, so that even modest reductions of severe hypertension can provide substantial benefit. Relative risk reduction from blood pressure reduction is similar across populations with varying absolute risk, so the absolute benefit is greater in patients who are at higher risk independent of their hypertension (for example, patients with diabetes or hyperlipidemia), and such patients would be expected to benefit from more aggressive treatment to a lower blood pressure goal.

Some antihypertensive drugs have smaller blood pressure effects (as monotherapy) in black patients, and many antihypertensive drugs have additional approved indications and effects (e.g., on angina, heart failure, or diabetic kidney disease). These considerations may guide selection of therapy.

Metoprolol Succinate Extended-Release Tablets USP may be administered with other antihypertensive agents.

1.2 Angina Pectoris

Metoprolol Succinate Extended-Release Tablets USP are indicated in the long-term treatment of angina

pectoris, to reduce angina attacks and to improve exercise tolerance.

1.3 Heart Failure

Metoprolol Succinate Extended-Release Tablets USP are indicated for the treatment of stable, symptomatic (NYHA Class II or III) heart failure of ischemic, hypertensive, or cardiomyopathic origin. It was studied in patients already receiving ACE inhibitors, diuretics, and, in the majority of cases, digitalis. In this population, Metoprolol Succinate Extended-Release Tablets USP decreased the rate of mortality plus hospitalization, largely through a reduction in cardiovascular mortality and hospitalizations for heart failure.

2 DOSAGE AND ADMINISTRATION

Metoprolol Succinate Extended-Release Tablets are an extended-release tablet intended for once daily administration. For treatment of hypertension and angina, when switching from immediate-release metoprolol to Metoprolol Succinate Extended-Release Tablets, use the same total daily dose of Metoprolol Succinate Extended-Release Tablets. Individualize the dosage of Metoprolol Succinate Extended-Release Tablets. The patients.

Metoprolol Succinate Extended-Release Tablets are scored and can be divided; however, do not crush or chew the whole or half tablet.

2.1 Hypertension

Adults: The usual initial dosage is 25 to 100 mg daily in a single dose. The dosage may be increased at weekly (or longer) intervals until optimum blood pressure reduction is achieved. In general, the maximum effect of any given dosage level will be apparent after 1 week of therapy. Dosages above 400 mg per day have not been studied.

Pediatric Hypertensive Patients \geq 6 *Years of age:* A pediatric clinical hypertension study in patients 6 to 16 years of age did not meet its primary endpoint (dose response for reduction in SBP); however some other endpoints demonstrated effectiveness [*see Use in Specific Populations (8.4)*]. If selected for treatment, the recommended starting dose of Metoprolol Succinate Extended-Release Tablets is 1 mg/kg once daily, but the maximum initial dose should not exceed 50 mg once daily. Dosage should be adjusted according to blood pressure response. Doses above 2 mg/kg (or in excess of 200 mg) once daily have not been studied in pediatric patients [*see Clinical Pharmacology (12.3)*].

Metoprolol Succinate Extended-Release Tablets are not recommended in pediatric patients < 6 years of age *[see Use in Specific Populations (8.4)]*.

2.2 Angina Pectoris

Individualize the dosage of Metoprolol Succinate Extended-Release Tablets. The usual initial dosage is 100 mg daily, given in a single dose. Gradually increase the dosage at weekly intervals until optimum clinical response has been obtained or there is a pronounced slowing of the heart rate. Dosages above 400 mg per day have not been studied. If treatment is to be discontinued, reduce the dosage gradually over a period of 1 to 2 weeks *[see Warnings and Precautions (5)]*.

2.3 Heart Failure

Dosage must be individualized and closely monitored during up-titration. Prior to initiation of Metoprolol Succinate Extended-Release Tablets, stabilize the dose of other heart failure drug therapy. The recommended starting dose of Metoprolol Succinate Extended-Release Tablets is 25 mg once daily for two weeks in patients with NYHA Class II heart failure and 12.5 mg once daily in patients with more severe heart failure. Double the dose every two weeks to the highest dosage level tolerated by the patient or up to 200 mg of Metoprolol Succinate Extended-Release Tablets. Initial difficulty with titration should not preclude later attempts to introduce Metoprolol Succinate Extended-Release

Tablets. If patients experience symptomatic bradycardia, reduce the dose of Metoprolol Succinate Extended-Release Tablets. If transient worsening of heart failure occurs, consider treating with increased doses of diuretics, lowering the dose of Metoprolol Succinate Extended-Release Tablets or temporarily discontinuing it. The dose of Metoprolol Succinate Extended-Release Tablets should not be increased until symptoms of worsening heart failure have been stabilized.

3 DOSAGE FORMS AND STRENGTHS

25 mg tablets: White to off-white oval film coated tablets with a score on both sides and engraved with "P01" on one side.

50 mg tablets: White to off-white oval film coated tablets with a score on one side and engraved with "P02" on the other side

4 CONTRAINDICATIONS

Metoprolol Succinate Extended-Release Tablets are contraindicated in severe bradycardia, second or third degree heart block, cardiogenic shock, decompensated cardiac failure, sick sinus syndrome (unless a permanent pacemaker is in place), and in patients who are hypersensitive to any component of this product.

5 WARNINGS AND PRECAUTIONS

5.1 Is chemic Heart Disease

Following abrupt cessation of therapy with certain beta-blocking agents, exacerbations of angina pectoris and, in some cases, myocardial infarction have occurred. When discontinuing chronically administered Metoprolol Succinate Extended-Release Tablets, particularly in patients with ischemic heart disease, gradually reduce the dosage over a period of 1 to 2 weeks and monitor the patient. If angina markedly worsens or acute coronary ischemia develops, promptly reinstate Metoprolol Succinate Extended-Release Tablets, and take measures appropriate for the management of unstable angina. Warn patients not to interrupt therapy without their physician's advice. Because coronary artery disease is common and may be unrecognized, avoid abruptly discontinuing Metoprolol Succinate Extended-Release Tablets in patients treated only for hypertension.

5.2 Heart Failure

Worsening cardiac failure may occur during up-titration of Metoprolol Succinate Extended-Release Tablets. If such symptoms occur, increase diuretics and restore clinical stability before advancing the dose of Metoprolol Succinate Extended-Release Tablets *[see Dosage and Administration (2)]*. It may be necessary to lower the dose of Metoprolol Succinate Extended-Release Tablets or temporarily discontinue it. Such episodes do not preclude subsequent successful titration of Metoprolol Succinate Extended-Release Tablets.

5.3 Bronchospastic Disease

PATIENTS WITH BRONCHOSPASTIC DISEASES SHOULD, IN GENERAL, NOT RECEIVE BETA-BLOCKERS. Because of its relative beta ₁ cardio-selectivity, however, Metoprolol Succinate Extended-Release Tablets may be used in patients with bronchospastic disease who do not respond to, or cannot tolerate, other antihypertensive treatment. Because beta ₁-selectivity is not absolute, use the lowest possible dose of Metoprolol Succinate Extended-Release Tablets. Bronchodilators, including beta ₂-agonists, should be readily available or administered concomitantly [*see Dosage and Administration (2)*].

5.4 Pheochromocytoma

If Metoprolol Succinate Extended-Release Tablets are used in the setting of pheochromocytoma, it should be given in combination with an alpha blocker, and only after the alpha blocker has been initiated. Administration of beta-blockers alone in the setting of pheochromocytoma has been associated with a paradoxical increase in blood pressure due to the attenuation of beta-mediated vasodilatation in skeletal muscle.

5.5 Major Surgery

Avoid initiation of a high-dose regimen of extended-release metoprolol in patients undergoing noncardiac surgery, since such use in patients with cardiovascular risk factors has been associated with bradycardia, hypotension, stroke and death.

Chronically administered beta-blocking therapy should not be routinely withdrawn prior to major surgery, however, the impaired ability of the heart to respond to reflex adrenergic stimuli may augment the risks of general anesthesia and surgical procedures.

5.6 Diabetes and Hypoglycemia

Beta-blockers may mask tachycardia occurring with hypoglycemia, but other manifestations such as dizziness and sweating may not be significantly affected.

5.7 Hepatic Impairment

Consider initiating Metoprolol Succinate Extended-Release Tablets therapy at doses lower than those recommended for a given indication; gradually increase dosage to optimize therapy, while monitoring closely for adverse events.

5.8 Thyrotoxicosis

Beta-adrenergic blockade may mask certain clinical signs of hyperthyroidism, such as tachycardia. Abrupt withdrawal of beta-blockade may precipitate a thyroid storm.

5.9 Anaphylactic Reaction

While taking beta-blockers, patients with a history of severe anaphylactic reactions to a variety of allergens may be more reactive to repeated challenge and may be unresponsive to the usual doses of epinephrine used to treat an allergic reaction.

5.10 Peripheral Vascular Disease

Beta-blockers can precipitate or aggravate symptoms of arterial insufficiency in patients with peripheral vascular disease.

5.11 Calcium Channel Blockers

Because of significant inotropic and chronotropic effects in patients treated with beta-blockers and calcium channel blockers of the verapamil and diltiazem type, caution should be exercised in patients treated with these agents concomitantly.

6 ADVERSE REACTIONS

The following adverse reactions are described elsewhere in labeling:

- Worsening angina or myocardial infarction. [see Warnings and Precautions (5)]
- Worsening heart failure. [see Warnings and Precautions (5)]
- Worsening AV block. [see Contraindications (4)]

6.1 Clinical Trials Experience

Because clinical trials are conducted under widely varying conditions, adverse reaction rates observed

in the clinical trials of a drug cannot be directly compared to rates in the clinical trials of another drug and may not reflect the rates observed in practice. The adverse reaction information from clinical trials does, however, provide a basis for identifying the adverse events that appear to be related to drug use and for approximating rates.

Hypertension and Angina: Most adverse reactions have been mild and transient. The most common (>2%) adverse reactions are tiredness, dizziness, depression, diarrhea, shortness of breath, bradycardia, and rash.

Heart Failure: In the MERIT-HF study comparing Metoprolol Succinate Extended-Release Tablets in daily doses up to 200 mg (mean dose 159 mg once-daily; n=1990) to placebo (n=2001), 10.3% of Metoprolol Succinate Extended-Release Tablets patients discontinued for adverse reactions vs.12.2% of placebo patients.

The table below lists adverse reactions in the MERIT-HF study that occurred at an incidence of \geq 1% in the Metoprolol Succinate Extended-Release Tablets group and greater than placebo by more than 0.5%, regardless of the assessment of causality.

Adverse Reactions Occurring in the MERIT-HF Study at an Incidence ≥ 1 % in the Metoprolol Succinate Extended-Release Tablets Group and Greater Than Placebo by More Than 0.5 %

	Metoprolol Succinate Extended-Release Tablets	Placebo
		n=2001 % of
	n=1990 % of patients	patients
Dizziness/vertigo	1.8	1.0
Bradycardia	1.5	0.4
Accident and/or	1.4	0.8
injury		

Post-operative Adverse Events: In a randomized, double-blind, placebo-controlled trial of 8351 patients with or at risk for atherosclerotic disease undergoing non-vascular surgery and who were not taking beta–blocker therapy, Metoprolol Succinate Extended-Release Tablets 100 mg was started 2 to 4 hours prior to surgery then continued for 30 days at 200 mg per day. Metoprolol Succinate Extended-Release Tablets use was associated with a higher incidence of bradycardia (6.6% vs. 2.4%; HR 2.74; 95% CI 2.19, 3.43), hypotension (15% vs. 9.7%; HR 1.55; 95% CI 1.37, 1.74), stroke (1.0% vs. 0.5%; HR 2.17; 95% CI 1.26, 3.74) and death (3.1% vs. 2.3%; HR 1.33; 95% CI 1.03, 1.74) compared to placebo.

6.2 Post-Marketing Experience

The following adverse reactions have been identified during post-approval use of Metoprolol Succinate Extended-Release Tablets or immediate-release metoprolol. Because these reactions are reported voluntarily from a population of uncertain size, it is not always possible to reliably estimate their frequency or establish a causal relationship to drug exposure.

Cardiovascular: Cold extremities, arterial insufficiency (usually of the Raynaud type), palpitations, peripheral edema, syncope, chest pain and hypotension.

Respiratory: Wheezing (bronchospasm), dyspnea.

Central Nervous System: Confusion, short-term memory loss, headache, somnolence, nightmares, insomnia, anxiety/nervousness, hallucinations, paresthesia.

Gastrointestinal: Nausea, dry mouth, constipation, flatulence, heartburn, hepatitis, vomiting.

Hypersensitive Reactions: Pruritus.

Miscellaneous: Musculoskeletal pain, arthralgia, blurred vision, decreased libido, male impotence, tinnitus, reversible alopecia, agranulocytosis, dry eyes, worsening of psoriasis, Peyronie's disease, sweating, photosensitivity, taste disturbance

Potential Adverse Reactions: In addition, there are adverse reactions not listed above that have been reported with other beta-adrenergic blocking agents and should be considered potential adverse reactions to Metoprolol Succinate Extended-Release Tablets.

Central Nervous System: Reversible mental depression progressing to catatonia; an acute reversible syndrome characterized by disorientation for time and place, short-term memory loss, emotional lability, clouded sensorium, and decreased performance on neuropsychometrics.

Hematologic: Agranulocytosis, nonthrombocytopenic purpura, thrombocytopenic purpura.

Hypersensitive Reactions: Laryngospasm, respiratory distress.

6.3 Laboratory Test Findings

Clinical laboratory findings may include elevated levels of serum transaminase, alkaline phosphatase, and lactate dehydrogenase.

7 DRUG INTERACTIONS

7.1 Catecholamine Depleting Drugs

Catecholamine depleting drugs (e.g., reserpine, monoamine oxidase (MAO) inhibitors) may have an additive effect when given with beta-blocking agents. Observe patients treated with Metoprolol Succinate Extended-Release Tablets plus a catecholamine depletor for evidence of hypotension or marked bradycardia, which may produce vertigo, syncope, or postural hypotension.

7.2 CYP2D6 Inhibitors

Drugs that inhibit CYP2D6 such as quinidine, fluoxetine, paroxetine, and propafenone are likely to increase metoprolol concentration. In healthy subjects with CYP2D6 extensive metabolizer phenotype, coadministration of quinidine 100 mg and immediate-release metoprolol 200 mg tripled the concentration of S-metoprolol and doubled the metoprolol elimination half-life. In four patients with cardiovascular disease, coadministration of propafenone 150 mg t.i.d. with immediate-release metoprolol 50 mg t.i.d. resulted in two- to five-fold increases in the steady-state concentration of metoprolol. These increases in plasma concentration would decrease the cardioselectivity of metoprolol.

7.3 Digitalis, Clonidine, and Calcium Channel Blockers

Digitalis glycosides, clonidine, diltiazem and verapamil slow atrioventricular conduction and decrease heart rate. Concomitant use with beta blockers can increase the risk of bradycardia.

If clonidine and a beta blocker, such as metoprolol are coadministered, withdraw the beta-blocker several days before the gradual withdrawal of clonidine because beta-blockers may exacerbate the rebound hypertension that can follow the withdrawal of clonidine. If replacing clonidine by beta-blocker therapy, delay the introduction of beta-blockers for several days after clonidine administration has stopped [see Warnings and Precautions (5.11)].

8 USE IN SPECIFIC POPULATIONS

8.1 Pregnancy

Pregnancy Category C

Metoprolol tartrate has been shown to increase post-implantation loss and decrease neonatal survival in rats at doses up to 22 times, on a mg/m² basis, the daily dose of 200 mg in a 60-kg patient. Distribution studies in mice confirm exposure of the fetus when metoprolol tartrate is administered to the pregnant animal. These studies have revealed no evidence of impaired fertility or teratogenicity. There are no adequate and well-controlled studies in pregnant women. Because animal reproduction studies are not always predictive of human response, use this drug during pregnancy only if clearly needed.

8.3 Nursing Mothers

Metoprolol is excreted in breast milk in very small quantities. An infant consuming 1 liter of breast milk daily would receive a dose of less than 1 mg of the drug. Consider possible infant exposure when Metoprolol Succinate Extended-Release Tablets are administered to a nursing woman.

8.4 Pediatric Use

One hundred forty-four hypertensive pediatric patients aged 6 to 16 years were randomized to placebo or to one of three dose levels of Metoprolol Succinate Extended-Release Tablets (0.2, 1.0 or 2.0 mg/kg once daily) and followed for 4 weeks. The study did not meet its primary endpoint (dose response for reduction in SBP). Some pre-specified secondary endpoints demonstrated effectiveness including:

- Dose-response for reduction in DBP,
- 1.0 mg/kg vs. placebo for change in SBP, and
- 2.0 mg/kg vs. placebo for change in SBP and DBP.

The mean placebo corrected reductions in SBP ranged from 3 to 6 mmHg, and DBP from 1 to 5 mmHg. Mean reduction in heart rate ranged from 5 to 7 bpm but considerably greater reductions were seen in some individuals [see Dosage and Administration (2.1)].

No clinically relevant differences in the adverse event profile were observed for pediatric patients aged 6 to 16 years as compared with adult patients.

Safety and effectiveness of Metoprolol Succinate Extended-Release Tablets have not been established in patients < 6 years of age.

8.5 Geriatric Use

Clinical studies of Metoprolol Succinate Extended-Release Tablets in hypertension did not include sufficient numbers of subjects aged 65 and over to determine whether they respond differently from younger subjects. Other reported clinical experience in hypertensive patients has not identified differences in responses between elderly and younger patients.

Of the 1,990 patients with heart failure randomized to Metoprolol Succinate Extended-Release Tablets in the MERIT-HF trial, 50% (990) were 65 years of age and older and 12% (238) were 75 years of age and older. There were no notable differences in efficacy or the rate of adverse reactions between older and younger patients.

In general, use a low initial starting dose in elderly patients given their greater frequency of decreased hepatic, renal, or cardiac function, and of concomitant disease or other drug therapy.

8.6 Hepatic Impairment

No studies have been performed with Metoprolol Succinate Extended-Release Tablets in patients with hepatic impairment. Because Metoprolol Succinate Extended-Release Tablets are metabolized by the liver, metoprolol blood levels are likely to increase substantially with poor hepatic function. Therefore, initiate therapy at doses lower than those recommended for a given indication; and increase doses gradually in patients with impaired hepatic function.

8.7 Renal Impairment

The systemic availability and half-life of metoprolol in patients with renal failure do not differ to a clinically significant degree from those in normal subjects. No reduction in dosage is needed in patients with chronic renal failure [see Clinical Pharmacology (12.3)].

10 OVERDOSAGE

Signs and Symptoms - Overdosage of Metoprolol Succinate Extended-Release Tablets may lead to severe bradycardia, hypotension, and cardiogenic shock. Clinical presentation can also include: atrioventricular block, heart failure, bronchospasm, hypoxia, impairment of consciousness/coma, nausea and vomiting.

Treatment – Consider treating the patient with intensive care. Patients with myocardial infarction or heart failure may be prone to significant hemodynamic instability. Seek consultation with a regional poison control center and a medical toxicologist as needed. Beta-blocker overdose may result in significant resistance to resuscitation with adrenergic agents, including beta-agonists. On the basis of the pharmacologic actions of metoprolol, employ the following measures.

There is very limited experience with the use of hemodialysis to remove metoprolol, however metoprolol is not highly protein bound.

Bradycardia: Evaluate the need for atropine, adrenergic-stimulating drugs or pacemaker to treat bradycardia and conduction disorders.

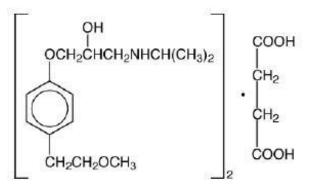
Hypotension: Treat underlying bradycardia. Consider intravenous vasopressor infusion, such as dopamine or norepinephrine.

Heart failure and shock: May be treated when appropriate with suitable volume expansion, injection of glucagon (if necessary, followed by an intravenous infusion of glucagon), intravenous administration of adrenergic drugs such as dobutamine, with α_1 receptor agonistic drugs added in presence of vasodilation.

Bronchospasm: Can usually be reversed by bronchodilators.

11 DESCRIPTION

Metoprolol succinate is a beta ₁-selective (cardioselective) adrenoceptor blocking agent, for oral administration, available as extended-release tablets. Metoprolol Succinate Extended-Release Tablets USP have been formulated to provide a controlled and predictable release of metoprolol for once-daily administration. The tablets contain 23.75 and 47.5 mg of metoprolol succinate equivalent to 25 and 50 mg of metoprolol tartrate, USP, respectively. Its chemical name is $(\pm)1$ -(isopropylamino)-3-[p-(2-methoxyethyl) phenoxy]-2-propanol succinate (2:1) (salt). Its structural formula is:



Metoprolol succinate is a white crystalline powder with a molecular weight of 652.8. It is freely soluble in water; soluble in methanol; sparingly soluble in ethanol; slightly soluble in dichloromethane and 2-propanol; practically insoluble in ethyl-acetate, acetone, diethylether and heptane. Inactive ingredients: Inactive ingredients: colloidal silicon dioxide, crospovidone, ethylcellulose, ethylene

glycol and vinyl alcohol graft copolymer, glycerol monocaprylocaprate, magnesium stearate, microcrystalline cellulose, polyethylene glycol, polyvinyl alcohol, povidone, talc, titanium dioxide, triethyl citrate. Contains no ingredient made from a gluten-containing grain (wheat, barley, or rye).

FDA approved dissolution specification differs from the USP dissolution specification.

12 CLINICAL PHARMACOLOGY

12.1 Mechanism of Action

Hypertension: The mechanism of the antihypertensive effects of beta-blocking agents has not been elucidated. However, several possible mechanisms have been proposed: (1) competitive antagonism of catecholamines at peripheral (especially cardiac) adrenergic neuron sites, leading to decreased cardiac output; (2) a central effect leading to reduced sympathetic outflow to the periphery; and (3) suppression of renin activity.

Heart Failure: The precise mechanism for the beneficial effects of beta-blockers in heart failure has not been elucidated.

12.2 Pharmacodynamics

Clinical pharmacology studies have confirmed the beta-blocking activity of metoprolol in man, as shown by (1) reduction in heart rate and cardiac output at rest and upon exercise, (2) reduction of systolic blood pressure upon exercise, (3) inhibition of isoproterenol-induced tachycardia, and (4) reduction of reflex orthostatic tachycardia.

Metoprolol is a beta ₁-selective (cardioselective) adrenergic receptor blocking agent. This preferential effect is not absolute, however, and at higher plasma concentrations, metoprolol also inhibits beta ₂-adrenoreceptors, chiefly located in the bronchial and vascular musculature. Metoprolol has no intrinsic sympathomimetic activity, and membrane-stabilizing activity is detectable only at plasma concentrations much greater than required for beta-blockade. Animal and human experiments indicate that metoprolol slows the sinus rate and decreases AV nodal conduction.

The relative beta $_1$ -selectivity of metoprolol has been confirmed by the following: (1) In normal subjects, metoprolol is unable to reverse the beta $_2$ -mediated vasodilating effects of epinephrine. This contrasts with the effect of nonselective beta-blockers, which completely reverse the vasodilating effects of epinephrine. (2) In asthmatic patients, metoprolol reduces FEV $_1$ and FVC significantly less than a nonselective beta-blocker, propranolol, at equivalent beta $_1$ -receptor blocking doses.

The relationship between plasma metoprolol levels and reduction in exercise heart rate is independent of the pharmaceutical formulation. Using an E $_{max}$ model, the maximum effect is a 30% reduction in exercise heart rate, which is attributed to beta $_1$ -blockade. Beta $_1$ -blocking effects in the range of 30 to 80% of the maximal effect (approximately 8 to 23% reduction in exercise heart rate) correspond to metoprolol plasma concentrations from 30 to 540 nmol/L. The relative beta $_1$ -selectivity of metoprolol diminishes and blockade of beta $_2$ -adrenoceptors increases at plasma concentration above 300 nmol/L.

Although beta-adrenergic receptor blockade is useful in the treatment of angina, hypertension, and heart failure there are situations in which sympathetic stimulation is vital. In patients with severely damaged hearts, adequate ventricular function may depend on sympathetic drive. In the presence of AV block, beta-blockade may prevent the necessary facilitating effect of sympathetic activity on conduction. Beta 2-adrenergic blockade results in passive bronchial constriction by interfering with endogenous adrenergic bronchodilator activity in patients subject to bronchospasm and may also interfere with exogenous bronchodilators in such patients.

In other studies, treatment with Metoprolol Succinate Extended-Release Tablets produced an improvement in left ventricular ejection fraction. Metoprolol Succinate Extended-Release Tablets were also shown to delay the increase in left ventricular end-systolic and end-diastolic volumes after 6 months of treatment.

12.3 Pharmacokinetics

Adults: In man, absorption of metoprolol is rapid and complete. Plasma levels following oral administration of conventional metoprolol tablets, however, approximate 50% of levels following intravenous administration, indicating about 50% first-pass metabolism. Metoprolol crosses the bloodbrain barrier and has been reported in the CSF in a concentration 78% of the simultaneous plasma concentration.

Plasma levels achieved are highly variable after oral administration. Only a small fraction of the drug (about 12%) is bound to human serum albumin. Metoprolol is a racemic mixture of R- and S- enantiomers, and is primarily metabolized by CYP2D6. When administered orally, it exhibits stereoselective metabolism that is dependent on oxidation phenotype. Elimination is mainly by biotransformation in the liver, and the plasma half-life ranges from approximately 3 to 7 hours. Less than 5% of an oral dose of metoprolol is recovered unchanged in the urine; the rest is excreted by the kidneys as metabolites that appear to have no beta-blocking activity.

Following intravenous administration of metoprolol, the urinary recovery of unchanged drug is approximately 10%. The systemic availability and half-life of metoprolol in patients with renal failure do not differ to a clinically significant degree from those in normal subjects. Consequently, no reduction in metoprolol succinate dosage is usually needed in patients with chronic renal failure.

Metoprolol is metabolized predominantly by CYP2D6, an enzyme that is absent in about 8% of Caucasians (poor metabolizers) and about 2% of most other populations. CYP2D6 can be inhibited by a number of drugs. Poor metabolizers and extensive metabolizers who concomitantly use CYP2D6 inhibiting drugs will have increased (several-fold) metoprolol blood levels, decreasing metoprolol's cardioselectivity [*see Drug Interactions (7.2*)].

In comparison to conventional metoprolol, the plasma metoprolol levels following administration of Metoprolol Succinate Extended-Release Tablets are characterized by lower peaks, longer time to peak and significantly lower peak to trough variation. The peak plasma levels following once-daily administration of Metoprolol Succinate Extended-Release Tablets average one-fourth to one-half the peak plasma levels obtained following a corresponding dose of conventional metoprolol, administered once daily or in divided doses. At steady state the average bioavailability of metoprolol following administration of Metoprolol Succinate Extended-Release Tablets, across the dosage range of 50 to 400 mg once daily, was 77% relative to the corresponding single or divided doses of conventional metoprolol. Nevertheless, over the 24-hour dosing interval, β_1 -blockade is comparable and dose-related [*see Clinical Pharmacology (12)*]. The bioavailability of metoprolol shows a dose-related, although not directly proportional, increase with dose and is not significantly affected by food following Metoprolol Succinate Extended-Release Tablets administration.

Pediatrics: The pharmacokinetic profile of Metoprolol Succinate Extended-Release Tablets was studied in 120 pediatric hypertensive patients (6 to 17 years of age) receiving doses ranging from 12.5 to 200 mg once daily. The pharmacokinetics of metoprolol were similar to those described previously in adults. Age, gender, race, and ideal body weight had no significant effects on metoprolol pharmacokinetics. Metoprolol apparent oral clearance (CL/F) increased linearly with body weight. Metoprolol pharmacokinetics have not been investigated in patients < 6 years of age.

13 NONCLINICAL TOXICOLOGY

13.1 Carcinogenesis, Mutagenesis, Impairment of Fertility

Long-term studies in animals have been conducted to evaluate the carcinogenic potential of metoprolol tartrate. In 2-year studies in rats at three oral dosage levels of up to 800 mg/kg/day (41 times, on a mg/m ² basis, the daily dose of 200 mg for a 60-kg patient), there was no increase in the development of spontaneously occurring benign or malignant neoplasms of any type. The only histologic changes that

appeared to be drug related were an increased incidence of generally mild focal accumulation of foamy macrophages in pulmonary alveoli and a slight increase in biliary hyperplasia. In a 21-month study in Swiss albino mice at three oral dosage levels of up to 750 mg/kg/day (18 times, on a mg/m² basis, the daily dose of 200 mg for a 60-kg patient), benign lung tumors (small adenomas) occurred more frequently in female mice receiving the highest dose than in untreated control animals. There was no increase in malignant or total (benign plus malignant) lung tumors, nor in the overall incidence of tumors or malignant tumors. This 21-month study was repeated in CD-1 mice, and no statistically or biologically significant differences were observed between treated and control mice of either sex for any type of tumor.

All genotoxicity tests performed on metoprolol tartrate (a dominant lethal study in mice, chromosome studies in somatic cells, a *Salmonella*/mammalian-microsome mutagenicity test, and a nucleus anomaly test in somatic interphase nuclei) and metoprolol succinate (a *Salmonella*/mammalian-microsome mutagenicity test) were negative.

No evidence of impaired fertility due to metoprolol tartrate was observed in a study performed in rats at doses up to 22 times, on a mg/m² basis, the daily dose of 200 mg in a 60 kg patient.

14 CLINICAL STUDIES

In five controlled studies in normal healthy subjects, the same daily doses of Metoprolol Succinate Extended-Release Tablets and immediate-release metoprolol were compared in terms of the extent and duration of beta 1-blockade produced. Both formulations were given in a dose range equivalent to 100 to 400 mg of immediate-release metoprolol per day. In these studies, Metoprolol Succinate Extended-Release Tablets was administered once a day and immediate-release metoprolol was administered once to four times a day. A sixth controlled study compared the beta 1-blocking effects of a 50 mg daily dose of the two formulations. In each study, beta 1-blockade was expressed as the percent change from baseline in exercise heart rate following standardized submaximal exercise tolerance tests at steady state. Metoprolol Succinate Extended-Release Tablets administered once a day, and immediate-release metoprolol administered once to four times a day, provided comparable total beta 1-blockade over 24 hours (area under the beta 1-blockade versus time curve) in the dose range 100 to 400 mg. At a dosage of 50 mg once daily. Metoprolol Succinate Extended-Release Tablets produced significantly higher total beta 1-blockade over 24 hours than immediate-release metoprolol. For Metoprolol Succinate Extended-Release Tablets, the percent reduction in exercise heart rate was relatively stable throughout the entire dosage interval and the level of beta 1-blockade increased with increasing doses from 50 to 300 mg daily. The effects at peak/trough (i.e., at 24-hours post-dosing) were: 14/9, 16/10, 24/14, 27/22 and 27/20% reduction in exercise heart rate for doses of 50, 100, 200, 300 and 400 mg Metoprolol Succinate Extended-Release Tablets once a day, respectively. In contrast to Metoprolol Succinate Extended-Release Tablets, immediate-release metoprolol given at a dose of 50 to 100 mg once a day produced a significantly larger peak effect on exercise tachycardia, but the effect was not evident at 24 hours. To match the peak to trough ratio obtained with Metoprolol Succinate Extended-Release Tablets over the dosing range of 200 to 400 mg, a t.i.d. to q.i.d. divided dosing regimen was required for immediate-release metoprolol. A controlled cross-over study in heart failure patients compared the plasma concentrations and beta 1-blocking effects of 50 mg immediate-release metoprolol administered t.i.d., 100 mg and 200 mg Metoprolol Succinate Extended-Release Tablets once daily. A 50 mg dose of immediate-release metoprolol t.i.d. produced a peak plasma level of metoprolol similar to the peak level observed with 200 mg of Metoprolol Succinate Extended-Release Tablets. A 200 mg dose of Metoprolol Succinate Extended-Release Tablets produced a larger effect on suppression of exerciseinduced and Holter-monitored heart rate over 24 hours compared to 50 mg t.i.d. of immediate-release metoprolol.

In a double-blind study, 1092 patients with mild-to-moderate hypertension were randomized to once daily Metoprolol Succinate Extended-Release Tablets (25, 100, or 400 mg), PLENDIL® (felodipine extended-release tablets), the combination, or placebo. After 9 weeks, Metoprolol Succinate Extended-

Release Tablets alone decreased sitting blood pressure by 6 to 8/4 to 7 mmHg (placebo-corrected change from baseline) at 24 hours post-dose. The combination of Metoprolol Succinate Extended-Release Tablets with PLENDIL has greater effects on blood pressure.

In controlled clinical studies, an immediate-release dosage form of metoprolol was an effective antihypertensive agent when used alone or as concomitant therapy with thiazidetype diuretics at dosages of 100 to 450 mg daily. Metoprolol Succinate Extended-Release Tablets, in dosages of 100 to 400 mg once daily, produces similar β_1 -blockade as conventional metoprolol tablets administered two to four times daily. In addition, Metoprolol Succinate Extended-Release Tablets administered at a dose of 50 mg once daily lowered blood pressure 24-hours post-dosing in placebo-controlled studies. In controlled, comparative, clinical studies, immediate-release metoprolol appeared comparable as an antihypertensive agent to propranolol, methyldopa, and thiazide-type diuretics, and affected both supine and standing blood pressure. Because of variable plasma levels attained with a given dose and lack of a consistent relationship of antihypertensive activity to drug plasma concentration, selection of proper dosage requires individual titration.

14.1 Angina Pectoris

By blocking catecholamine-induced increases in heart rate, in velocity and extent of myocardial contraction, and in blood pressure, metoprolol reduces the oxygen requirements of the heart at any given level of effort, thus making it useful in the long-term management of angina pectoris.

In controlled clinical trials, an immediate-release formulation of metoprolol has been shown to be an effective antianginal agent, reducing the number of angina attacks and increasing exercise tolerance. The dosage used in these studies ranged from 100 to 400 mg daily. Metoprolol Succinate Extended-Release Tablets, in dosages of 100 to 400 mg once daily, have been shown to possess beta-blockade similar to conventional metoprolol tablets administered two to four times daily.

14.2 Heart Failure

MERIT-HF was a double-blind, placebo-controlled study of Metoprolol Succinate Extended-Release Tablets conducted in 14 countries including the US. It randomized 3991 patients (1990 to Metoprolol Succinate Extended-Release Tablets) with ejection fraction ≤ 0.40 and NYHA Class II-IV heart failure attributable to ischemia, hypertension, or cardiomyopathy. The protocol excluded patients with contraindications to beta-blocker use, those expected to undergo heart surgery, and those within 28 days of myocardial infarction or unstable angina. The primary endpoints of the trial were (1) all-cause mortality plus all-cause hospitalization (time to first event) and (2) all-cause mortality. Patients were stabilized on optimal concomitant therapy for heart failure, including diuretics, ACE inhibitors, cardiac glycosides, and nitrates. At randomization, 41% of patients were NYHA Class II; 55% NYHA Class III; 65% of patients had heart failure attributed to ischemic heart disease; 44% had a history of hypertension; 25% had diabetes mellitus; 48% had a history of myocardial infarction. Among patients in the trial, 90% were on diuretics, 89% were on ACE inhibitors, 64% were on digitalis, 27% were on a lipid-lowering agent, 37% were on an oral anticoagulant, and the mean ejection fraction was 0.28. The mean duration of follow-up was one year. At the end of the study, the mean daily dose of Metoprolol Succinate Extended-Release Tablets was 159 mg.

The trial was terminated early for a statistically significant reduction in all-cause mortality (34%, nominal p=0.00009). The risk of all-cause mortality plus all-cause hospitalization was reduced by 19% (p=0.00012). The trial also showed improvements in heart failure-related mortality and heart failure-related hospitalizations, and NYHA functional class.

The table below shows the principal results for the overall study population. The figure below illustrates principal results for a wide variety of subgroup comparisons, including US vs. non-US populations (the latter of which was not pre-specified). The combined endpoints of all-cause mortality plus all-cause hospitalization and of mortality plus heart failure hospitalization showed consistent effects in the overall study population and the subgroups, including women and the US population.

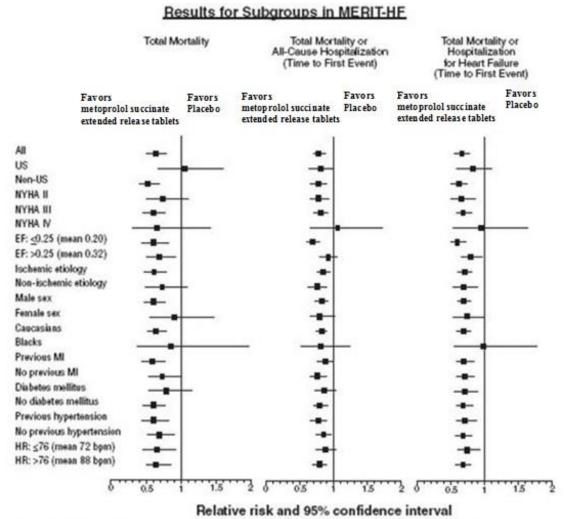
However, in the US subgroup (n=1071) and women (n=898), overall mortality and cardiovascular mortality appeared less affected. Analyses of female and US patients were carried out because they each represented about 25% of the overall population. Nonetheless, subgroup analyses can be difficult to interpret and it is not known whether these represent true differences or chance effects.

Clinical Endpoint	Number of Patients		Risk	Risk Reduction With Metoprolol Succinate Extended-Release Tablets	Nominal P- value
		Metoprolol Succinate Extended- Release Tablets n=1990			
All-cause mortality plus all-caused hospitalization*	767	641	0.81 (0.73 to 0.90)	19%	0.00012
All-cause mortality	217	145	0.66 (0.53 to 0.81)	34%	0.00009
All-cause mortality plus heart failure hospitalization*	439	311	0.69 (0.60 to 0.80)	31%	0.0000008
Cardiovascular mortality	203	128	0.62 (0.50 to 0.78)	38%	0.000022
Sudden death	132	79	0.59 (0.45 to 0.78)	41%	0.0002
Death due to worsening heart failure	58	30	0.51 (0.33 to 0.79)	49%	0.0023
Hospitalizations due to worsening heart failure†	451	317	N/A	N/A	0.0000076
Cardiovascular hospitalization† *Time to first event	773	649	N/A	N/A	0.00028

Clinical Endpoints in the MERIT-HF Study

*Time to first event

[†]Comparison of treatment groups examines the number of hospitalizations (Wilcoxon test); relative risk and risk reduction are not applicable.



US = United States; NYHA = New York Heart Association; EF = ejection fraction; MI = myocardial infarction; HR = heart rate.

15 REFERENCES

1. Devereaux PJ, Yang H, Yusuf S, Guyatt G, Leslie K, Villar JC et al. Effects of extended-release metoprolol succinate in patients undergoing non-cardiac surgery (POISE trial): a randomised controlled trial. *Lancet*. 2008; 371:1839-47.

16 HOW SUPPLIED/STORAGE AND HANDLING

Tablets containing metoprolol succinate equivalent to the indicated weight of metoprolol tartrate, USP, are white, film-coated, and scored.

Metoprolol Succinate Extended-Release Tablets USP are supplied as follows:

25 mg tablets: White to off-white oval film coated tablets with a score on both sides and engraved with "P01" on one side.

Bottle of 100: NDC# 60050-001-01

Bottle of 1000: NDC# 60050-001-10

50 mg tablets: White to off-white oval film coated tablets with a score on one side and engraved with "P02" on the other side.

Bottle of 100: NDC# 60050-002-01

Bottle of 1000: NDC# 60050-002-10

Store at 20° to 25°C (68° to 77°F); excursions permitted to 15° to 30°C (59° to 86°F). [see USP Controlled Room Temperature]

17 PATIENTS COUNSELING INFORMATION INFORMATION FOR PATIENTS

Advise patients to take Metoprolol Succinate Extended-Release Tablets regularly and continuously, as directed, preferably with or immediately following meals. If a dose is missed, the patient should take only the next scheduled dose (without doubling it). Patients should not interrupt or discontinue Metoprolol Succinate Extended-Release Tablets without consulting the physician.

Advise patients (1) to avoid operating automobiles and machinery or engaging in other tasks requiring alertness until the patient's response to therapy with Metoprolol Succinate Extended-Release Tablets has been determined; (2) to contact the physician if any difficulty in breathing occurs; (3) to inform the physician or dentist before any type of surgery that he or she is taking Metoprolol Succinate Extended-Release Tablets.

Heart failure patients should be advised to consult their physician if they experience signs or symptoms of worsening heart failure such as weight gain or increasing shortness of breath.

PLENDIL is a trademark of the AstraZeneca group of companies.

Manufactured by:



Pharmadax Inc. Guangdong Province, P.R. China 528244 Revised: 04/2020

Metoprolol Succinate Extended-Release Tablets USP, 25 mg

NDC 60050-001-01

100 tablets

Metoprolol Succinate Extended-Release Tablets USP, 25 mg

Rx only

Manufactured by:

Pharmadax Inc.

Dachong Industrial District, Lishui Town, Nanhai District, Foshan, Guangdong Province, China



NDC 60050-001-10

1000 tablets

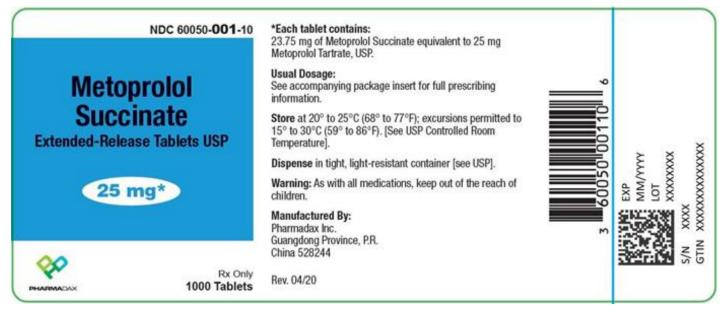
Metoprolol Succinate Extended-Release Tablets USP, 25 mg

Rx only

Manufactured by:

Pharmadax Inc.

Dachong Industrial District, Lishui Town, Nanhai District, Foshan, Guangdong Province, China



Metoprolol Succinate Extended-Release Tablets USP, 50 mg

NDC 60050-002-01 100 tablets Metoprolol Succinate Extended-Release Tablets USP, 50 mg Rx only Manufactured by: Pharmadax Inc. Dachong Industrial District, Lishui Town, Nanhai District, Foshan, Guangdong Province, China



DC 60050-002-10

1000 tablets

Metoprolol Succinate Extended-Release Tablets USP, 50 mg

Rx only

Manufactured by:

Pharmadax Inc.

Dachong Industrial District, Lishui Town, Nanhai District, Foshan, Guangdong Province, China



METOPROLOL SUCCINATE metoprolol succinate tablet, extended release							
Product Information							
Product Type	HUMAN PRESCRIPTION DRUG	Item Code (Source)	NDC:60050-001				
Route of Administration	ORAL						

	t/Active	-					
		Ingredient Na	me		Basis of S	trength	Strengtl
METOPROLOL SUCCINATE (UNII: TH25PD4CCB) (METOPROLOL - UNII:GEB06NHM23) METOPROLOL TARTRATE							
Inactive Ingredie	nts						
Ingredient Name							
MAGNESIUM STEARA	TE (UNII:	70097M6I30)					
ETHYLCELLULOSE (10 MPA.S) (UNII: 3DYK7UYZ6	52)				
SILICON DIO XIDE (U	NII: ETJ7Z	6XBU4)					
POLYETHYLENE GL	YCOL 600	00 (UNII: 30IQX730V	WE)				
POLYVINYL ALCOH	DL (UNII:	532B59J990)					
TALC (UNII: 7SEV7J4F	R1U)						
TITANIUM DIO XIDE (UNII: 15FD	X9 V2JP)					
POVIDONE K90 (UNI	: RDH86H.	IV5Z)					
MICROCRYSTALLIN	E CELLUI	L OSE 101 (UNII: 7T9	FYH5QMK)				
TRIETHYL CITRATE	(UNII: 8Z9	6QXD6UM)					
GLYCERYL MONOCA	APRYLOC	CAPRATE (UNII: G75	515SW10N)				
CROSPOVIDONE (UN	II: 684019	60MK)					
POLYVINYL ALCOH	OL GRAF	T POLYETHYLENE	E GLYCOL COPOLYMER	R (3:1; 4500	0 MW) (UNII: 23	ZQ42JZZH)	
Product Characte Color	ristics	white	Score		2	pieces	
Shape		OVAL	Size			lmm	
Flavor			Imprint Code		P	01	
Contains							
Packaging							
# Item Code		Dackage De	scription	Markotir	ıg Start Date	Markating	End Date
	100 in 1 F	•	Package Description			Marketing	Lifu Date
1 NDC 60050-001-01		in 1 BOTTLE; Type 0: Not a Combination Product					
				05/01/2020			
			t a Combination Product lot a Combination Product	05/01/2020			
2 NDC:60050-001-10	1000 in 1	BOTTLE; Type 0: N					
2 NDC:60050-001-10 Marketing Info	1000 in 1 ormati	BOTTLE; Type 0: N	lot a Combination Product	05/01/2020)	Marketing	End Date
	1000 in 1 ormati	BOTTLE; Type 0: N ON lication Number of		05/01/2020 Marketin) ng Start Date	Marketing	End Date
2 NDC:60050-001-10 Marketing Info Marketing Category	1000 in 1 Ormati y Appl	BOTTLE; Type 0: N ON lication Number of	lot a Combination Product	05/01/2020) ng Start Date	Marketing	End Date
2 NDC:60050-001-10 Marketing Info Marketing Category	1000 in 1 Ormati y Appl	BOTTLE; Type 0: N ON lication Number of	lot a Combination Product	05/01/2020 Marketin) ng Start Date	Marketing	End Date
2 NDC:60050-001-10 Marketing Info Marketing Category	1000 in 1 Ormati y Appl ANDA2	BOTTLE; Type 0: N O I Ication Number o 03028	lot a Combination Product	05/01/2020 Marketin) ng Start Date	Marketing	End Date

Product Information			
Product T ype	HUMAN PRESCRIPTION DRUG	Item Code (Source)	NDC:60050-002
Route of Administration	ORAL		

	Ingredient Name					Basis of S	Strength	Strengt	
METOPROLOL SUCC	<u> </u>						L TARTRATE	-	
Inactive Ingredie	nts								
Ingredient Name								Strengt	
MAGNESIUM STEARATE (UNII: 70097M6I30)									
ETHYLCELLULOSE (K/UYZ62)						
SILICON DIOXIDE (UN			N TO MT						
POLYETHYLENE GLY									
POLYVINYL ALCOHO TALC (UNII: 7SEV7J4R		520291990)							
TITANIUM DIO XIDE (U		9V2ID)							
POVIDONE K90 (UNII:									
MICROCRYSTALLINE		,	NII: 7T9 FYH	5QMK)					
TRIETHYL CITRATE (,		. ,					
GLYCERYL MONOCA			NII: G7515SV	W10N)					
CROSPOVIDONE (UN	II: 6840196	CROSPOVIDONE (UNII: 68401960MK)							
POLYVINYL ALCOHOL GRAFT POLYETHYLENE GLYCOL COPOLYMER (3:1; 45000 MW) (UNII: 23ZQ42JZZH)									
POLYVINYL ALCOHO	DL GRAFI		YLENE GLY	YCOL COPOLYMER	(3:1; 4500)) MW) (UNII: 23	3ZQ42JZZH)		
Product Characte		F POLYETHY			(3:1; 4500)				
Product Characte Color		white	S	core	(3:1; 4500)	2	pieces		
Product Characte Color Shape		F POLYETHY	S	icore iize	(3:1; 4500)	2	pieces 4mm		
Product Characte Color Shape Flavor		white	S	core	(3:1; 4500)	2	pieces		
Product Characte Color Shape		white	S	icore iize	(3:1; 4500)	2	pieces 4mm		
Product Characte Color Shape Flavor Contains		white	S	icore iize	(3:1; 4500)	2	pieces 4mm		
Product Characte Color Shape Flavor Contains Packaging		white OVAL	S S Iu	score Size mprint Code		2 14 Pr	pieces 4mm 02	End Dat	
Product Characte Color Shape Flavor Contains Packaging # Item Code	ristics	POLYETHY white OVAL Packa	S S Iu nge Descri	score size mprint Code ption		2 14 Pi	pieces 4mm 02	End Dat	
Product Characte Color Shape Flavor Contains Packaging I tem Code 1 NDC:60050-002-01	ristics 100 in 1 B	POLYETHY white OVAL Packa OTTLE; Type	S S I I S E O S S S S S S S S S S S S S S S S S	Score Size mprint Code ption ombination Product	Marketin	2 14 Pi 14 Pi	pieces 4mm 02	End Dat	
Product Characte Color Shape Flavor Contains Packaging	ristics 100 in 1 B	POLYETHY white OVAL Packa OTTLE; Type	S S I I S E O S S S S S S S S S S S S S S S S S	Score Size mprint Code ption ombination Product	Marketin 05/01/2020	2 14 Pi 14 Pi	pieces 4mm 02	End Dat	
Product Characte Color Shape Flavor Contains Packaging I tem Code I NDC:60050-002-01 2 NDC:60050-002-10	ristics 100 in 1 B 1000 in 1	POLYETHY white OVAL Packa; OTTLE; Type BOTTLE; Typ	S S I I S E O S S S S S S S S S S S S S S S S S	Score Size mprint Code ption ombination Product	Marketin 05/01/2020	2 14 Pi 14 Pi	pieces 4mm 02	End Dat	
Product Characte Color Shape Flavor Contains Packaging I Item Code 1 NDC:60050-002-10 2 NDC:60050-002-10	ristics 100 in 1 B 1000 in 1	POLYETHY white OVAL OVAL OTTLE; Type BOTTLE; Type	S S b b b b b b b b b b b b b b b b b b	icore ize mprint Code ption ombination Product Combination Product	Marketin 05/01/2020 05/01/2020	2 14 Pi	pieces 4mm 02 Marketing		
Product Characte Color Shape Flavor Contains Packaging I tem Code NDC:60050-002-00 NDC:60050-002-10	ristics 100 in 1 B 1000 in 1	POLYETHN white OVAL OVAL Packa OTTLE; Type BOTTLE; Type BOTTLE; Type	S S b b b b b b b b b b b b b b b b b b	Score Size mprint Code ption ombination Product	Marketin 05/01/2020 05/01/2020	2 14 Pi Start Date	pieces 4mm 02		

Registrant - Pharmadax Inc. (656535874)

Name

Address

Business Operations

Name	Address	ID/FEI	Business Operations
Establishment			
Apace Packaging, LLC		36 19 6 1142	pack(60050-001, 60050-002)

manufacture(60050-001, 60050-002)

421295980

Revised: 4/2020

Pharmadax (Foshan) Co.,Ltd

Pharmadax Inc.