CELLTRION USA, INC.	
	ORMATION e information needed to use AZACITIDINE FOR INJECTION safely and nation for AZACITIDINE FOR INJECTION.
AZACITIDINE for injection for subcu Initial U.S. Approval: 2004	taneous or intravenous use
	RECENT MAJOR CHANGES
Dosage and Administration (2.7)	7/2018
Azacitidine for injection is a nucleoside me myelodysplastic syndrome (MDS) subtype (RARS) (if accompanied by neutropenia o blasts (RAEB), refractory anemia with exc (CMMoL). (1)	etabolic inhibitor indicated for the treatment of patients with the following FAB es: Refractory anemia (RA) or refractory anemia with ringed sideroblasts r thrombocytopenia or requiring transfusions), refractory anemia with excess ess blasts in transformation (RAEB-T), and chronic myelomonocytic leukemia
	DOSAGE AND ADMINISTRATION
	ne first treatment cycle, for all patients regardless of baseline hematology values, aily for 7 days to be administered by subcutaneous injection or intravenous romiting. (2.1)
• Repeat cycles every 4 weeks (2.2). Aft	ter 2 cycles, may increase dose to 100 mg/m^2 if no beneficial effect is seen and iting has occurred (2.2). Patients should be treated for a minimum of 4 to 6 cycles. uire additional treatment cycles (2.2).
	onse and for renal toxicity; delay or reduce dosage as appropriate (2.3, 2.4, 2.5).
• Lyophilized powder in 100 mg single-d	4.1).
 Anemia, Neutropenia and Thrombocyt Hepatotoxicity: Patients with severe pr Renal Toxicity: Monitor patients with r excreted by the kidneys (5.3). Tumor Lysis Syndrome: Azacitidine m Assess baseline risk and monitor and to 	warnings and precautions
	ADVERSE REACTIONS
pyrexia, leukopenia, diarrhea, injection	%) by subcutaneous route are: nausea, anemia, thrombocytopenia, vomiting, site erythema, constipation, neutropenia and ecchymosis. Most common e also included petechiae, rigors, weakness and hypokalemia (6.1).
www.fda.gov/medwatch.	ACTIONS, contact 1-888-557-1212 or FDA at 1-800-FDA-1088 or
	USE IN SPECIFIC POPULATIONSto consideration the importance of drug to mother (8.2).
See 17 for PATIENT COUNSELING IN	FORMATION.
	Revised: 12/2019

AZACITIDINE- azacitidine injection, powder, lyophilized, for solution

FULL PRESCRIBING INFORMATION: CONTENTS* 1 INDICATIONS AND USAGE

2 DOSAGE AND ADMINISTRATION

- 2.1 First Treatment Cycle
- 2.2 Subsequent Treatment Cycles
- 2.3 Dosage Adjustment Based on Hematology Laboratory Values
- 2.4 Dosage Adjustment Based on Serum Electrolytes and Renal Toxicity
- 2.5 Use in Geriatric Patients
- 2.6 Preparation of Azacitidine for injection
- 2.7 Instructions for Subcutaneous Administration
- 2.8 Instructions for Intravenous Administration

3 DOSAGE FORMS AND STRENGTHS

4 CONTRAINDICATIONS

- 4.1 Advanced Malignant Hepatic Tumors
- 4.2 Hypersensitivity to Azacitidine or Mannitol

5 WARNINGS AND PRECAUTIONS

- 5.1 Anemia, Neutropenia and Thrombocytopenia
- 5.2 Hepatotoxicity in Patients with Severe Pre-existing Hepatic Impairment
- 5.3 Renal Toxicity
- 5.4 Tumor Lysis Syndrome
- 5.5 Embryo-Fetal Risk

6 ADVERSE REACTIONS

- 6.1 Adverse Reactions in Clinical Trials
- 6.2 Postmarketing Experience

8 USE IN SPECIFIC POPULATIONS

- 8.1 Pregnancy
- 8.2 Lactation
- 8.3 Females and Males of Reproductive Potential
- 8.4 Pediatric Use
- 8.5 Geriatric Use

10 OVERDOSAGE

11 DESCRIPTION

12 CLINICAL PHARMACOLOGY

- 12.1 Mechanism of Action
- 12.3 Pharmacokinetics

13 NONCLINICAL TOXICOLOGY

13.1 Carcinogenesis, Mutagenesis, Impairment of Fertility

14 CLINICAL STUDIES

15 REFERENCES

16 HOW SUPPLIED/STORAGE AND HANDLING

17 PATIENT COUNSELING INFORMATION

FULL PRESCRIBING INFORMATION

1 INDICATIONS AND USAGE

1.1 Myelodysplastic Syndromes (MDS)

Azacitidine for injection is indicated for treatment of patients with the following French-American-British (FAB) myelodysplastic syndrome subtypes: refractory anemia (RA) or refractory anemia with ringed sideroblasts (if accompanied by neutropenia or thrombocytopenia or requiring transfusions), refractory anemia with excess blasts (RAEB), refractory anemia with excess blasts in transformation (RAEB-T), and chronic myelomonocytic leukemia (CMMoL).

2 DOSAGE AND ADMINISTRATION

2.1 First Treatment Cycle

^{*} Sections or subsections omitted from the full prescribing information are not listed.

The recommended starting dose for the first treatment cycle, for all patients regardless of baseline hematology laboratory values, is 75 mg/m² subcutaneously or intravenously, daily for 7 days. Premedicate patients for nausea and vomiting.

Obtain complete blood counts, liver chemistries and serum creatinine prior to the first dose.

2.2 Subsequent Treatment Cycles

Repeat cycles every 4 weeks. The dose may be increased to 100 mg/m² if no beneficial effect is seen after 2 treatment cycles and if no toxicity other than nausea and vomiting has occurred. It is recommended that patients be treated for a minimum of 4 to 6 cycles. However, complete or partial response may require additional treatment cycles. Treatment may be continued as long as the patient continues to benefit.

Monitor patients for hematologic response and renal toxicities [see Warnings and Precautions (5.3)], and delay or reduce dosage if necessary as described below.

2.3 Dosage Adjustment Based on Hematology Laboratory Values

• For patients with baseline (start of treatment) WBC greater than or equal to 3.0×10^9 /L, ANC greater than or equal to 1.5×10^9 /L, and platelets greater than or equal to 75.0×10^9 /L, adjust the dose as follows, based on nadir counts for any given cycle:

Nadir Counts		% Dose in the Next Course
ANC $(x10^{9}/L)$	<u>Platelets (x10⁹/L)</u>	
Less than 0.5	Less than 25	50%
0.5 –1.5	25-50	67%
Greater than 1.5	Greater than 50	100%

• For patients whose baseline counts are WBC less than 3.0×10^9 /L, ANC less than 1.5×10^9 /L, or platelets less than 75.0×10^9 /L, base dose adjustments on nadir counts and bone marrow biopsy cellularity at the time of the nadir as noted below, unless there is clear improvement in differentiation (percentage of mature granulocytes is higher and ANC is higher than at onset of that course) at the time of the next cycle, in which case continue the current dose.

WBC or Platelet Nadir % decrease in counts from baseline	Bone Marrow Biopsy Cellularity at Time of Nadir (%)[[]		
Counts from basefine	30-60	15-30	Less than 15
F0 7F	9	6 Dose in the Next Cours	se
50-75 Greater than 750	100	50	33
Greater than 750	75	50	33

If a nadir as defined in the table above has occurred, give the next course 28 days after the start of the preceding course, provided that both the WBC and the platelet counts are greater than 25% above the nadir and rising. If a greater than 25% increase above the nadir is not seen by day 28, reassess counts every 7 days. If a 25% increase is not seen by day 42, reduce the scheduled dose by 50%.

2.4 Dos age Adjustment Based on Serum Electrolytes and Renal Toxicity

If unexplained reductions in serum bicarbonate levels to less than 20 mEq/L occur, reduce the dosage by 50% for the next course. Similarly, if unexplained elevations of BUN or serum creatinine occur, delay the next cycle until values return to normal or baseline and reduce the dose by 50% for the next course [see Warnings and Precautions (5.3)].

2.5 Use in Geriatric Patients

Azacitidine and its metabolites are known to be substantially excreted by the kidney, and the risk of toxic reactions to this drug may be greater in patients with impaired renal function. Because elderly patients are more likely to have decreased renal function, select the dose carefully and monitor renal function [see Warnings and Precautions (5.3) and Use in Specific Populations (8.5)].

2.6 Preparation of Azacitidine for injection

Azacitidine for injection is a cytotoxic drug. Follow applicable special handling and disposal procedures. 1

The Azacitidine for injection vial is single-dose and does not contain any preservatives. Discard unused portions of each vial properly [see How Supplied/Storage and Handling (16)]. Do not save any unused portions for later administration.

2.7 Instructions for Subcutaneous Administration

Reconstitute Azacitidine for injection aseptically with 4 mL sterile water for injection. Inject the diluent slowly into the vial. Vigorously shake or roll the vial until a uniform suspension is achieved. The suspension will be cloudy. The resulting suspension will contain azacitidine 25 mg/mL. Do not filter the suspension after reconstitution. Doing so could remove the active substance.

Preparation for Immediate Subcutaneous Administration: For doses requiring more than 1 vial, divide the dose equally between the syringes (e.g., dose 150 mg = 6 mL, 2 syringes with 3 mL in each syringe) and inject into two separate sites. Due to retention in the vial and needle, it may not be feasible to withdraw all of the suspension from the vial. The product may be held at room temperature for up to 1 hour, but must be administered within 1 hour after reconstitution.

Preparation for Delayed Subcutaneous Administration: The reconstituted product may be kept in the vial or drawn into a syringe. For doses requiring more than 1 vial, divide the dose equally between the syringes (e.g., dose 150 mg = 6 mL, 2 syringes with 3 mL in each syringe) and inject into two separate sites. Due to retention in the vial and needle, it may not be feasible to withdraw all of the suspension from the vial. The product must be refrigerated immediately. When Azacitidine for injection is reconstituted using water for injection that has not been refrigerated, the reconstituted product may be held under refrigerated conditions (2°C - 8°C, 36°F - 46°F) for up to 8 hours. When Azacitidine for injection is reconstituted using refrigerated (2°C - 8°C, 36°F - 46°F) water for injection, the reconstituted product may be stored under refrigerated conditions (2°C - 8°C, 36°F - 46°F) for up to 22 hours. After removal from refrigerated conditions, the suspension may be allowed to equilibrate to room temperature for up to 30 minutes prior to administration.

Subcutaneous Administration

To provide a homogeneous suspension, the contents of the dosing syringe must be re-suspended immediately prior to administration. To re-suspend, vigorously roll the syringe between the palms until a uniform, cloudy suspension is achieved.

Azacitidine for injection suspension is administered subcutaneously. Rotate sites for each injection (thigh, abdomen, or upper arm). New injections should be given at least one inch from an old site and never into areas where the site is tender, bruised, red, or hard.

Suspension Stability: Azacitidine for injection reconstituted with non-refrigerated water for injection for subcutaneous administration may be stored for up to 1 hour at 25°C (77°F) or for up to 8 hours between 2°C and 8°C (36°F and 46°F); when reconstituted with refrigerated (2°C - 8°C, 36°F - 46°F) water for injection, it may be stored for 22 hours between 2°C and 8°C (36°F and 46°F).

2.8 Instructions for Intravenous Administration

Reconstitute the appropriate number of Azacitidine for injection vials to achieve the desired dose. Reconstitute each vial with 10 mL sterile water for injection. Vigorously shake or roll the vial until all solids are dissolved. The resulting solution will contain azacitidine 10 mg/mL. The solution should be clear. Parenteral drug product should be inspected visually for particulate matter and discoloration prior to administration, whenever solution and container permit.

Withdraw the required amount of Azacitidine for injection solution to deliver the desired dose and inject into a 50 -100 mL infusion bag of either 0.9% Sodium Chloride Injection or Lactated Ringer's Injection.

Intravenous Solution Incompatibility

Azacitidine is incompatible with 5% Dextrose solutions, Hespan, or solutions that contain bicarbonate. These solutions have the potential to increase the rate of degradation of Azacitidine for injection and should therefore be avoided.

Intravenous Administration

Azacitidine solution is administered intravenously. Administer the total dose over a period of 10 - 40 minutes. The administration must be completed within 1 hour of reconstitution of the Azacitidine for injection vial.

Solution Stability: Azacitidine for injection reconstituted for intravenous administration may be stored at 25°C (77°F), but administration must be completed within 1 hour of reconstitution.

3 DOSAGE FORMS AND STRENGTHS

Azacitidine for injection is supplied as lyophilized powder in 100 mg single-dose vials.

4 CONTRAINDICATIONS

4.1 Advanced Malignant Hepatic Tumors

Azacitidine is contraindicated in patients with advanced malignant hepatic tumors [see Warnings and *Precautions* (5.2)].

4.2 Hypersensitivity to Azacitidine or Mannitol

Azacitidine is contraindicated in patients with a known hypersensitivity to azacitidine or mannitol.

5 WARNINGS AND PRECAUTIONS

5.1 Anemia, Neutropenia and Thrombocytopenia

Azacitidine causes anemia, neutropenia and thrombocytopenia. Monitor complete blood counts frequently for response and/or toxicity, at a minimum, prior to each dosing cycle. After administration of the recommended dosage for the first cycle, adjust dosage for subsequent cycles based on nadir counts and hematologic response [see Dosage and Administration (2.3)].

5.2 Hepatotoxicity in Patients with Severe Pre-existing Hepatic Impairment

Because azacitidine is potentially hepatotoxic in patients with severe pre-existing hepatic impairment, caution is needed in patients with liver disease. Patients with extensive tumor burden due to metastatic disease have been reported to experience progressive hepatic coma and death during azacitidine treatment, especially in such patients with baseline albumin <30 g/L. Azacitidine is contraindicated in patients with advanced malignant hepatic tumors [see Contraindications (4.1)]. Monitor liver chemistries prior to initiation of therapy and with each cycle.

Safety and effectiveness of Azacitidine in patients with MDS and hepatic impairment have not been studied as these patients were excluded from the clinical trials.

5.3 Renal Toxicity

Renal toxicity ranging from elevated serum creatinine to renal failure and death have been reported in patients treated with intravenous azacitidine in combination with other chemotherapeutic agents for nonMDS conditions. In addition, renal tubular acidosis, defined as a fall in serum bicarbonate to <20 mEq/L in association with an alkaline urine and hypokalemia (serum potassium <3 mEq/L) developed in 5 patients with CML treated with azacitidine and etoposide. Monitor serum creatinine and electrolytes prior to initiation of therapy and with each cycle. If unexplained reductions in serum bicarbonate <20 mEq/L or elevations of BUN or serum creatinine occur, reduce or hold the dose [see Dosage and Administration (2.4)].

Patients with renal impairment may be at increased risk for renal toxicity. Also, azacitidine and its metabolites are primarily excreted by the kidney. Therefore, monitor these patients closely for toxicity [see Dosage and Administration (2.4, 2.5)]. Patients with MDS and renal impairment were excluded from the clinical studies.

5.4 Tumor Lysis Syndrome

Azacitidine may cause fatal or serious tumor lysis syndrome, including in patients with MDS. Tumor

lysis syndrome may occur despite concomitant use of allopurinol. Assess baseline risk and monitor and treat as appropriate.

5.5 Embryo-Fetal Risk

Based on the mechanism of action and findings in animals, azacitidine can cause fetal harm when administered to a pregnant woman. Azacitidine administered to pregnant rats via a single intraperitoneal (IP) dose approximating 8% of the recommended human daily dose caused fetal death and anomalies [see Use in Specific Populations (8.1)].

Advise females with reproductive potential to avoid pregnancy during treatment with Azacitidine [see *Use in Specific Populations (8.3)*]. Men should be advised to not father a child while receiving treatment with Azacitidine.

6 ADVERSE REACTIONS

The following adverse reactions are described in other labeling sections:

- Anemia, Neutropenia and Thrombocytopenia [see Warnings and Precautions (5.1)]
- Hepatotoxicity in Patients with Severe Pre-existing Hepatic Impairment [see Warnings and *Precautions* (5.2)]
- Renal Toxicity [see Warnings and Precautions (5.3)]
- Tumor Lysis Syndrome [see Warnings and Precautions (5.4)]
- Embryo-Fetal Risk [see *Warnings and Precautions (5.5)*]

Most Commonly Occurring Adverse Reactions (Subcutaneous or Intravenous Route): nausea, anemia, thrombocytopenia, vomiting, pyrexia, leukopenia, diarrhea, injection site erythema, constipation, neutropenia, ecchymosis. The most common adverse reactions by intravenous route also included petechiae, rigors, weakness and hypokalemia.

Adverse Reactions Most Frequently (>2%) Resulting in Clinical Intervention (Subcutaneous or Intravenous Route):

Discontinuation: leukopenia, thrombocytopenia, neutropenia.

Dose Held: leukopenia, neutropenia, thrombocytopenia, pyrexia, pneumonia, febrile neutropenia.

Dose Reduced: leukopenia, neutropenia, thrombocytopenia.

6.1 Adverse Reactions in Clinical Trials

Because clinical trials are conducted under widely varying conditions, adverse reaction rates observed in the clinical trials of a drug cannot be directly compared to rates in the clinical trials of another drug and may not reflect the rates observed in practice.

The data described below reflect exposure to Azacitidine in 443 MDS patients from 4 clinical studies. Study 1 was a supportive-care controlled trial (subcutaneous administration), Studies 2 and 3 were single arm studies (one with subcutaneous administration and one with intravenous administration), and Study 4 was an international randomized trial (subcutaneous administration) [see Clinical Studies (14)].

In Studies 1, 2 and 3, a total of 268 patients were exposed to Azacitidine, including 116 exposed for 6 cycles (approximately 6 months) or more and 60 exposed for greater than 12 cycles (approximately one year). Azacitidine was studied primarily in supportive-care controlled and uncontrolled trials (n=150 and n=118, respectively). The population in the subcutaneous studies (n=220) was 23 to 92 years old (mean 66.4 years), 68% male, and 94% white, and had MDS or AML. The population in the intravenous study (n=48) was 35 to 81 years old (mean 63.1 years), 65% male, and 100% white. Most patients received average daily doses between 50 and 100 mg/m².

In Study 4, a total of 175 patients with higher-risk MDS (primarily RAEB and RAEB-T subtypes) were exposed to Azacitidine. Of these patients, 119 were exposed for 6 or more cycles, and 63 for at least 12 cycles. The mean age of this population was 68.1 years (ranging from 42 to 83 years), 74% were male, and 99% were white. Most patients received daily Azacitidine doses of 75 mg/m².

Table 1 presents adverse reactions occurring in at least 5% of patients treated with Azacitidine (subcutaneous) in Studies 1 and 2. It is important to note that duration of exposure was longer for the Azacitidine-treated group than for the observation group: patients received Azacitidine for a mean of

Table 1: Most Frequently Observed Adver Azacitidine Treated Pa	rse Reactions (≥ 5.0% in Allatients; Studies 1 and 2)	Subcutaneous		
11240144110 110410411		Number (%) of Patients		
	All Azacitidine ^b	Observation ^c		
System Organ Class Preferred Term ^a	(N=220)	(N=92)		
Blood and lymphatic system disorders	(-: ===,	(
Anemia	153 (70)	59 (64)		
Anemia aggravated	12 (6)	5 (5)		
Febrile neutropenia	36 (16)	4 (4)		
Leukopenia	106 (48)	27 (29)		
Neutropenia	71 (32)	10 (11)		
Thrombocytopenia	144 (66)	42 (46)		
Gas trointes tinal disorders	111 (00)	12 (10)		
Abdominal tenderness	26 (12)	1(1)		
Constipation	74 (34)	6 (7)		
Diarrhea	80 (36)	13 (14)		
Gingival bleeding	21 (10)	4 (4)		
Loose stools	12 (6)	0		
Mouth hemorrhage	11 (5)	1(1)		
Nausea	155 (71)	16 (17)		
Stomatitis	17 (8)	0		
Vomiting	119 (54)	5 (5)		
General disorders and administration site condit	` /	3 (3)		
Chest pain	36 (16)	5 (5)		
Injection site bruising	31 (14)	0		
-	` '	0		
Injection site erythema	77 (35)	0		
Injection site granuloma	11 (5) 50 (23)	0		
Injection site pain		0		
Injection site pigmentation changes Injection site pruritus	11 (5)	0		
•	15 (7)	0		
Injection site reaction	30 (14)			
Injection site swelling	11 (5)	0		
Lethargy	17 (8)	2 (2)		
Malaise	24 (11)	1(1)		
Pyrexia	114 (52)	28 (30)		
Infections and infestations	22 (15)	2 (2)		
Nasopharyngitis	32 (15)	3 (3)		
Pneumonia	24 (11)	5 (5)		
Upper respiratory tract infection	28 (13)	4 (4)		
Injury, poisoning, and procedural complications		4 (4)		
Post procedural hemorrhage	13 (6)	1 (1)		
Metabolism and nutrition disorders	45 (04)	C (E)		
Anorexia	45 (21)	6 (7)		
Musculoskeletal and connective tissue disorders	I	2 (2)		
Arthralgia	49 (22)	3 (3)		
Chest wall pain	11 (5)	0		
Myalgia	35 (16)	2 (2)		
Nervous system disorders				
Dizziness	41 (19)	5 (5)		
Headache	48 (22)	10 (11)		
Psychiatric disorders				

Anxiety	29 (13)	3 (3)		
Insomnia	24 (11)	4 (4)		
Respiratory, thoracic and mediastinal disorders				
Dyspnea	64 (29)	11 (12)		
Skin and subcutaneous tissue disorders				
Dry skin	11 (5)	1 (1)		
Ecchymosis	67 (31)	14 (15)		
Erythema	37 (17)	4 (4)		
Rash	31 (14)	9 (10)		
Skin nodule	11 (5)	1 (1)		
Urticaria	13 (6)	1(1)		
Vas cular dis orders				
Hematoma	19 (9)	0		
Hypotension	15 (7)	2 (2)		
Petechiae	52 (24)	8 (9)		

^a Multiple terms of the same preferred terms for a patient are only counted once within each treatment

Table 2 presents adverse reactions occurring in at least 5% of patients treated with Azacitidine in Study 4. Similar to Studies 1 and 2 described above, duration of exposure to treatment with Azacitidine was longer (mean 12.2 months) compared with best supportive care (mean 7.5 months).

Table 2: Most Frequently Observed Adverse Reactions (≥ 5.0% in the Azacitidine Treated						
Patients						
and the Percentage with NCI CTC Grade 3/4 Reactions; Study 4)						
			o) of Patients	1 2/4		
	Any	Grade	Grac	le 3/4		
System Organ Class	Azacitidine	Best Supportive	Azacitidine	Best Supportive		
Preferred Term ^a	(N=175)	Care Only (N=102)	(N=175)	Care Only (N=102)		
Blood and lymphatic system disorder	rs					
Anemia	90 (51)	45 (44)	24 (14)	9 (9)		
Febrile neutropenia	24 (14)	10 (10)	22 (13)	7 (7)		
Leukopenia	32 (18)	2 (2)	26 (15)	1(1)		
Neutropenia	115 (66)	29 (28)	107 (61)	22 (22)		
Thrombocytopenia	122 (70)	35 (34)	102 (58)	29 (28)		
Gas trointes tinal dis orders						
Abdominal pain	22 (13)	7 (7)	7 (4)	0		
Constipation	88 (50)	8 (8)	2 (1)	0		
Dyspepsia	10 (6)	2 (2)	0	0		
Nausea	84 (48)	12 (12)	3 (2)	0		
Vomiting	47 (27)	7 (7)	0	0		
General disorders and administration	n site conditions			_		
Fatigue	42 (24)	12 (12)	6 (3)	2 (2)		
Injection site bruising	9 (5)	0	0	0		
Injection site erythema	75 (43)	0	0	0		
Injection site hematoma	11 (6)	0	0	0		
Injection site induration	9 (5)	0	0	0		
Injection site pain	33 (19)	0	0	0		

group. b Includes adverse reactions from all patients exposed to Azacitidine, including patients after crossing over from observations.

^c Includes adverse reactions from observation period only; excludes any adverse events after crossover to Azacitidine.

10 (6)	0	Λ	0
` '			0
` ′			1 (1)
33 (30)	10 (10)	0 (3)	1 (1)
10 (6)	1 (1)	0	0
` '	` '		0
	` '		0
13 (3)	3 (3)	3 (2)	U
14 (8)	0	1 (1)	0
14 (0)	U	1 (1)	U
11 (6)	3 (3)	3 (2)	3 (3)
11 (0)	3 (3)	3 (2)	3 (3)
13 (7)	2 (2)	0	1(1)
15 (7)	2 (2)	0	1 (1)
9 (5)	1 (1)	0	0
` '	` '		0
13 (5)	3 (3)	<u> </u>	<u> </u>
11 (6)	2 (2)	4 (2)	1(1)
` '	_ (_)	. (=)	1 (1)
	5 (5)	6 (3)	2 (2)
` ′	` '	` '	0
` ` `	` '	0	0
rs	- (-)	-	-
	3 (3)	0	0
		2 (1)	0
` ` `		0	0
		0	0
15 (9)	4 (4)	2 (1)	2 (2)
	10 (6) 51 (29) 53 (30) 10 (6) 16 (9) 15 (9) 14 (8) 11 (6) 13 (7) 9 (5) 15 (9) 11 (6) disorders 26 (15) 9 (5) 11 (6) rs 13 (7) 20 (11) 21 (12) 18 (10)	51 (29) 0 53 (30) 18 (18) 10 (6) 1 (1) 16 (9) 4 (4) 15 (9) 3 (3) 14 (8) 0 11 (6) 3 (3) 13 (7) 2 (2) 9 (5) 1 (1) 15 (9) 3 (3) 11 (6) 2 (2) disorders 26 (15) 5 (5) 9 (5) 1 (1) 11 (6) 3 (3) rs 13 (7) 3 (3) 20 (11) 4 (4) 21 (12) 2 (2) 18 (10) 1 (1)	51 (29) 0 1 (1) 53 (30) 18 (18) 8 (5) 10 (6) 1 (1) 0 16 (9) 4 (4) 3 (2) 15 (9) 3 (3) 3 (2) 14 (8) 0 1 (1) 11 (6) 3 (3) 3 (2) 9 (5) 1 (1) 0 15 (9) 3 (3) 0 11 (6) 2 (2) 4 (2) disorders 26 (15) 5 (5) 6 (3) 9 (5) 1 (1) 0 11 (6) 3 (3) 0 rs 13 (7) 3 (3) 0 20 (11) 4 (4) 2 (1) 21 (12) 2 (2) 0 18 (10) 1 (1) 0

^a Multiple reports of the same preferred term from a patient were only counted once within each treatment.

In Studies 1, 2 and 4 with subcutaneous administration of Azacitidine, adverse reactions of neutropenia, thrombocytopenia, anemia, nausea, vomiting, diarrhea, constipation, and injection site erythema/reaction tended to increase in incidence with higher doses of Azacitidine. Adverse reactions that tended to be more pronounced during the first 1 to 2 cycles of subcutaneous treatment compared with later cycles included thrombocytopenia, neutropenia, anemia, nausea, vomiting, injection site erythema/pain/bruising/reaction, constipation, petechiae, dizziness, anxiety, hypokalemia, and insomnia. There did not appear to be any adverse reactions that increased in frequency over the course of treatment.

Overall, adverse reactions were qualitatively similar between the intravenous and subcutaneous studies. Adverse reactions that appeared to be specifically associated with the intravenous route of administration included infusion site reactions (e.g. erythema or pain) and catheter site reactions (e.g. infection, erythema, or hemorrhage).

In clinical studies of either subcutaneous or intravenous Azacitidine, the following serious adverse reactions occurring at a rate of < 5% (and not described in Tables 1 or 2) were reported:

Blood and lymphatic system disorders: agranulocytosis, bone marrow failure, pancytopenia splenomegaly.

Cardiac disorders: atrial fibrillation, cardiac failure, cardiac failure congestive, cardiorespiratory arrest, congestive cardiomyopathy.

Eye disorders: eye hemorrhage

Gas trointes tinal dis orders: diverticulitis, gastrointes tinal hemorrhage, melena, perirectal abscess.

General disorders and administration site conditions: catheter site hemorrhage, general physical health deterioration, systemic inflammatory response syndrome.

Hepatobiliary disorders: cholecystitis.

Immune system disorders: anaphylactic shock, hypersensitivity.

Infections and infestations: abscess limb, bacterial infection, cellulitis, blastomycosis, injection site infection, Klebsiella sepsis, neutropenic sepsis, pharyngitis streptococcal, pneumonia Klebsiella, sepsis, septic shock, Staphylococcal bacteremia, Staphylococcal infection, toxoplasmosis.

Metabolism and nutrition disorders: dehydration.

Musculos keletal and connective tissue disorders: bone pain aggravated, muscle weakness, neck pain.

Neoplasms benign, malignant and unspecified: leukemia cutis.

Nervous system disorders: cerebral hemorrhage, convulsions, intracranial hemorrhage.

Renal and urinary disorders: loin pain, renal failure.

Respiratory, thoracic and medias tinal disorders: hemoptysis, lung infiltration, pneumonitis, respiratory distress.

Skin and subcutaneous tissue disorders: pyoderma gangrenosum, rash pruritic, skin induration.

Surgical and medical procedures: cholecystectomy.

Vascular disorders: orthostatic hypotension.

6.2 Postmarketing Experience

The following adverse reactions have been identified during postmarketing use of Azacitidine. Because these reactions are reported voluntarily from a population of uncertain size, it is not always possible to reliably estimate their frequency or establish a causal relationship to drug exposure.

- Interstitial lung disease
- Tumor lysis syndrome
- Injection site necrosis
- Sweet's syndrome (acute febrile neutrophilic dermatosis)
- Necrotizing fasciitis (including fatal cases)

8 USE IN SPECIFIC POPULATIONS

8.1 Pregnancy

Risk Summary

Based on its mechanism of action and findings in animals, Azacitidine can cause fetal harm when administered to a pregnant woman [see Clinical Pharmacology (12.1)]. There are no data on the use of azacitidine in pregnant women. Azacitidine was teratogenic and caused embryo-fetal lethality in animals at doses lower than the recommended human daily dose (see Data). Advise pregnant women of the potential risk to the fetus.

The background rate of major birth defects and miscarriage is unknown for the indicated population. All pregnancies have a background risk of birth defect, loss, or other adverse outcomes. In the U.S. general population, the estimated background risk of major birth defects and miscarriage in clinically recognized pregnancies is 2%-4% and 15%-20%, respectively.

Data

Animal Data

Early embryotoxicity studies in mice revealed a 44% frequency of intrauterine embryonal death (increased resorption) after a single IP (intraperitoneal) injection of 6 mg/m² (approximately 8% of the recommended human daily dose on a mg/m² basis) azacitidine on gestation day 10. Developmental abnormalities in the brain have been detected in mice given azacitidine on or before gestation day 15 at

doses of \sim 3-12 mg/m² (approximately 4%-16% the recommended human daily dose on a mg/m² basis).

In rats, azacitidine was clearly embryotoxic when given IP on gestation days 4-8 (postimplantation) at a dose of 6 mg/m² (approximately 8% of the recommended human daily dose on a mg/m² basis), although treatment in the preimplantation period (on gestation days 1-3) had no adverse effect on the embryos. Azacitidine caused multiple fetal abnormalities in rats after a single IP dose of 3 to 12 mg/m² (approximately 8% the recommended human daily dose on a mg/m² basis) given on gestation day 9, 10, 11 or 12. In this study azacitidine caused fetal death when administered at 3-12 mg/m² on gestation days 9 and 10; average live animals per litter was reduced to 9% of control at the highest dose on gestation day 9. Fetal anomalies included: CNS anomalies (exencephaly/encephalocele), limb anomalies (micromelia, club foot, syndactyly, oligodactyly), and others (micrognathia, gastroschisis, edema, and rib abnormalities).

8.2 Lactation

Risk Summary

There is no information regarding the presence of azacitidine in human milk, the effects of Azacitidine on the breastfed infant, or the effects of Azacitidine on milk production. Because many drugs are excreted in human milk and because of the potential for tumorigenicity shown for azacitidine in animal studies [see Nonclinical Toxicology (13.1)] and the potential for serious adverse reactions in nursing infants from Azacitidine, advise patients not to breastfeed during treatment with Azacitidine.

8.3 Females and Males of Reproductive Potential

Based on its mechanism of action and findings in animals, Azacitidine can cause fetal harm when administered to a pregnant woman [see Use in Specific Populations (8.1)].

Pregnancy Testing

Verify the pregnancy status of females of reproductive potential prior to initiating azacitidine.

Contraception

<u>Females</u>

Advise females of reproductive potential to avoid pregnancy during treatment with azacitidine.

Males

Males with female sexual partners of reproductive potential should not father a child and should use effective contraception during treatment with azacitidine.

Infertility

Based on animal data, azacitidine could have an effect on male or female fertility [see Nonclinical Toxicology (13.1)].

8.4 Pediatric Use

Safety and effectiveness in pediatric patients have not been established.

8.5 Geriatric Use

Of the total number of patients in Studies 1, 2 and 3, 62% were 65 years and older and 21% were 75 years and older. No overall differences in effectiveness were observed between these patients and younger patients. In addition there were no relevant differences in the frequency of adverse reactions observed in patients 65 years and older compared to younger patients.

Of the 179 patients randomized to azacitidine in Study 4, 68% were 65 years and older and 21% were 75 years and older. Survival data for patients 65 years and older were consistent with overall survival results. The majority of adverse reactions occurred at similar frequencies in patients < 65 years of age and patients 65 years of age and older.

Elderly patients are more likely to have decreased renal function. Monitor renal function in these patients [see Dosage and Administration (2.5) and Warnings and Precautions (5.3)].

10 OVERDOSAGE

One case of overdose with Azacitidine was reported during clinical trials. A patient experienced diarrhea, nausea, and vomiting after receiving a single intravenous dose of approximately 290 mg/m², almost 4 times the recommended starting dose. The events resolved without sequelae, and the correct dose was resumed the following day. In the event of overdosage, the patient should be monitored with appropriate blood counts and should receive supportive treatment, as necessary. There is no known specific antidote for Azacitidine overdosage.

11 DESCRIPTION

Azacitidine for injection contains azacitidine, which is a pyrimidine nucleoside analog of cytidine. Azacitidine is 4-amino-1- β -D-ribofuranosyl-s-triazin-2(1H)-one. The structural formula is as follows:

The empirical formula is $C_8H_{12}N_4O_5$. The molecular weight is 244. Azacitidine is a white to off-white solid. Azacitidine was found to be insoluble in acetone, ethanol, and methyl ethyl ketone; slightly soluble in ethanol/water (50/50), propylene glycol, and polyethylene glycol; sparingly soluble in water, water saturated octanol, 5% dextrose in water, N-methyl-2-pyrrolidone, normal saline and 5% Tween 80 in water; and soluble in dimethylsulfoxide (DMSO).

The finished product is supplied in a sterile form for reconstitution as a suspension for subcutaneous injection or reconstitution as a solution with further dilution for intravenous infusion. Vials of Azacitidine for injection contain 100 mg of azacitidine and 100 mg mannitol as a sterile lyophilized powder.

12 CLINICAL PHARMACOLOGY

12.1 Mechanism of Action

Azacitidine is a pyrimidine nucleoside analog of cytidine. Azacitidine is believed to exert its antineoplastic effects by causing hypomethylation of DNA and direct cytotoxicity on abnormal hematopoietic cells in the bone marrow. The concentration of azacitidine required for maximum inhibition of DNA methylation *in vitro* does not cause major suppression of DNA synthesis. Hypomethylation may restore normal function to genes that are critical for differentiation and proliferation. The cytotoxic effects of azacitidine cause the death of rapidly dividing cells, including cancer cells that are no longer responsive to normal growth control mechanisms. Non-proliferating cells are relatively insensitive to azacitidine.

12.3 Pharmacokinetics

The pharmacokinetics of azacitidine were studied in 6 MDS patients following a single 75 mg/m² subcutaneous dose and a single 75 mg/m² intravenous dose.

Absorption

Azacitidine is rapidly absorbed after subcutaneous administration; the peak plasma azacitidine concentration of 750 ± 403 ng/ml occurred in 0.5 hour.

Distribution

The bioavailability of subcutaneous azacitidine relative to intravenous azacitidine is approximately

89%, based on area under the curve. Mean volume of distribution following intravenous dosing is 76 \pm 26 L. Mean apparent subcutaneous clearance is 167 \pm 49 L/hour and mean half-life after subcutaneous administration is 41 \pm 8 minutes. The AUC and C_{max} of subcutaneous administration of azacitidine in 21 patients with cancer were approximately dose proportional within the 25 to 100 mg/m² dose range. Multiple dosing at the recommended dose-regimen does not result in drug accumulation.

Elimination

Published studies indicate that urinary excretion is the primary route of elimination of azacitidine and its metabolites. Following intravenous administration of radioactive azacitidine to 5 cancer patients, the cumulative urinary excretion was 85% of the radioactive dose. Fecal excretion accounted for <1% of administered radioactivity over 3 days. Mean excretion of radioactivity in urine following subcutaneous administration of 14 C-azacitidine was 50%. The mean elimination half-lives of total radioactivity (azacitidine and its metabolites) were similar after intravenous and subcutaneous administrations, about 4 hours.

Specific Populations

In patients with cancer the pharmacokinetics of azacitidine in 6 patients with normal renal function (CLcr > 80 mL/min) and 6 patients with severe renal impairment (CLcr < 30 mL/min) were compared following daily subcutaneous dosing (Days 1 through 5) at 75 mg/m²/day. Severe renal impairment increased azacitidine exposure by approximately 70% after single and 41% after multiple subcutaneous administrations. This increase in exposure was not correlated with an increase in adverse events. The exposure was similar to exposure in patients with normal renal function receiving 100 mg/m². Therefore, a Cycle 1 dose modification is not recommended.

The effects of hepatic impairment, gender, age, or race on the pharmacokinetics of azacitidine have not been studied.

Drug-Drug Interactions

No formal clinical drug interaction studies with azacitidine have been conducted.

An *in vitro* study of azacitidine incubation in human liver fractions indicated that azacitidine may be metabolized by the liver. Whether azacitidine metabolism may be affected by known microsomal enzyme inhibitors or inducers has not been studied.

An *in vitro* study with cultured human hepatocytes indicated that azacitidine at concentrations up to 100 μ M (IV C_{max} = 10.6 μ M) does not cause any inhibition of CYP2B6 and CYP2C8. The potential of azacitidine to inhibit other cytochrome P450 (CYP) enzymes is not known.

In vitro studies with human cultured hepatocytes indicate that azacitidine at concentrations of 1.0 μ M to 100 μ M does not induce CYP 1A2, 2C19, or 3A4/5.

13 NONCLINICAL TOXICOLOGY

13.1 Carcinogenesis, Mutagenesis, Impairment of Fertility

The potential carcinogenicity of azacitidine was evaluated in mice and rats. Azacitidine induced tumors of the hematopoietic system in female mice at 2.2 mg/kg (6.6 mg/m², approximately 8% the recommended human daily dose on a mg/m² basis) administered IP three times per week for 52 weeks. An increased incidence of tumors in the lymphoreticular system, lung, mammary gland, and skin was seen in mice treated with azacitidine IP at 2.0 mg/kg (6.0 mg/m², approximately 8% the recommended human daily dose on a mg/m² basis) once a week for 50 weeks. A tumorigenicity study in rats dosed twice weekly at 15 or 60 mg/m² (approximately 20%-80% the recommended human daily dose on a mg/m² basis) revealed an increased incidence of testicular tumors compared with controls.

The mutagenic and clastogenic potential of azacitidine was tested in *in vitro* bacterial systems Salmonella typhimurium strains TA100 and several strains of trpE8, Escherichia coli strains WP14 Pro, WP3103P, WP3104P, and CC103; in *in vitro* forward gene mutation assay in mouse lymphoma cells and human lymphoblast cells; and in an *in vitro* micronucleus assay in mouse L5178Y lymphoma cells and Syrian hamster embryo cells. Azacitidine was mutagenic in bacterial and mammalian cell systems. The clastogenic effect of azacitidine was shown by the induction of micronuclei in L5178Y mouse cells and Syrian hamster embryo cells.

Administration of azacitidine to male mice at 9.9 mg/m² (approximately 9% the recommended human

remainstance of accountaine to make times at 5.5 mg/m (approximately 5.70 are recommended manami

daily dose on a mg/m² basis) daily for 3 days prior to mating with untreated female mice resulted in decreased fertility and loss of offspring during subsequent embryonic and postnatal development. Treatment of male rats 3 times per week for 11 or 16 weeks at doses of 15-30 mg/m² (approximately 20%-40%, the recommended human daily dose on a mg/m² basis) resulted in decreased weight of the testes and epididymides, and decreased sperm counts accompanied by decreased pregnancy rates and increased loss of embryos in mated females. In a related study, male rats treated for 16 weeks at 24 mg/m² resulted in an increase in abnormal embryos in mated females when examined on day 2 of gestation.

14 CLINICAL STUDIES

Myelodysplastic Syndromes (MDS)

Study 1 was a randomized, open-label, controlled trial carried out in 53 U.S. sites compared the safety and efficacy of subcutaneous Azacitidine plus supportive care with supportive care alone ("observation") in patients with any of the five FAB subtypes of myelodysplastic syndromes (MDS): refractory anemia (RA), RA with ringed sideroblasts (RARS), RA with excess blasts (RAEB), RAEB in transformation (RAEB-T), and chronic myelomonocytic leukemia (CMMoL). RA and RARS patients were included if they met one or more of the following criteria: required packed RBC transfusions; had platelet counts $\leq 50.0 \times 10^9 / L$; required platelet transfusions; or were neutropenic (ANC $<1.0 \times 10^9 / L$) with infections requiring treatment with antibiotics. Patients with acute myelogenous leukemia (AML) were not intended to be included. Supportive care allowed in this study included blood transfusion products, antibiotics, antiemetics, analgesics and antipyretics. The use of hematopoietic growth factors was prohibited. Baseline patient and disease characteristics are summarized in Table 3; the 2 groups were similar.

Azacitidine was administered at a subcutaneous dose of 75 mg/m² daily for 7 days every 4 weeks. The dose was increased to 100 mg/m² if no beneficial effect was seen after 2 treatment cycles. The dose was decreased and/or delayed based on hematologic response or evidence of renal toxicity. Patients in the observation arm were allowed by protocol to cross over to Azacitidine if they had increases in bone marrow blasts, decreases in hemoglobin, increases in red cell transfusion requirements, or decreases in platelets, or if they required a platelet transfusion or developed a clinical infection requiring treatment with antibiotics. For purposes of assessing efficacy, the primary endpoint was response rate (as defined in Table 4).

Of the 191 patients included in the study, independent review (adjudicated diagnosis) found that 19 had the diagnosis of AML at baseline. These patients were excluded from the primary analysis of response rate, although they were included in an intent-to-treat (ITT) analysis of all patients randomized. Approximately 55% of the patients randomized to observation crossed over to receive Azacitidine treatment.

Table 3. Baseline Demographics and Disease Characteristics				
	Azacitidine (□N=99)	Observation ([]N=92)		
Gender (n%)				
Male	72 (72.7)	60 (65.2)		
Female	27 (27.3)	32 (34.8)		
Race (n%)				
White	93 (93.9)	85 (92.4)		
Black	1 (1.0)	1 (1.1)		
Hispanic	3 (3.0)	5 (5.4)		
Asian/Oriental	2 (2.0)	1 (1.1)		
Age (years)				
N	99	91		
Mean ± SD	67.3 ± 10.39	68.0 ± 10.23		
Range	31 - 92	35 - 88		
Adjudicated MDS diagnosis at	study entry (n%)			
RA	21 (21.2)	18 (19.6)		

RARS	6 (6.1)	5 (5.4)			
RAEB	38 (38.4)	39 (42.4)			
RAEB-T	16 (16.2)	14 (15.2)			
CMMoL	8 (8.1)	7 (7.6)			
AML	10 (10.1)	9 (9.8)			
Transfusion product used in 3 months before study entry (n%)					
Any transfusion product	70 (70.7)	59 (64.1)			
Blood cells, packed human	66 (66.7)	55 (59.8)			
Platelets, human blood	15 (15.2)	12 (13.0)			
Hetastarch	0 (0.0)	1 (1.1)			
Plasma protein fraction	1 (1.0)	0 (0.0)			
Other	2 (2.0)	2 (2.2)			

Table 4. Response Criteria						
		RA	RARS	RAEB	RAEB-T	CMMoL
Completed Response	Marrow	<5% blasts				
(CR), duration ≥ 4	Peripheral Blood	Normal CB	C if abnormal at bas	eline		
weeks[]		Absence of	f blasts in the periph	eral circula	tion	
Partial Response (PR),	Marrow	No marrow	requirements	≥50% decr	ease in blasts	
duration \geq 4 weeks \square				Improveme	nt of marrow dys	spoiesis
	Peripheral Blood	≥50% resto	ration in the deficit	from norma	l levels of base	line white cells,
		hemoglobii	n and platelets if abn	ormal at bas	seline	
		No blasts i	n the peripheral circ	ulation		
			L, if WBC is elevat nt over the upper lir		•	ction in the

The overall response rate (CR + PR) of 15.7% in Azacitidine -treated patients without AML (16.2% for all Azacitidine randomized patients including AML) was statistically significantly higher than the response rate of 0% in the observation group (p<0.0001) (Table 5). The majority of patients who achieved either CR or PR had either 2 or 3 cell line abnormalities at baseline (79%; 11/14) and had elevated bone marrow blasts or were transfusion dependent at baseline. Patients responding to Azacitidine had a decrease in bone marrow blasts percentage, or an increase in platelets, hemoglobin or WBC. Greater than 90% of the responders initially demonstrated these changes by the 5th treatment cycle. All patients who had been transfusion dependent became transfusion independent during PR or CR. The mean and median duration of clinical response of PR or better was estimated as 512 and 330 days, respectively; 75% of the responding patients were still in PR or better at completion of treatment. Response occurred in all MDS subtypes as well as in patients with adjudicated baseline diagnosis of AML.

Table 5. Response Rates					
	Azacitidine (N=89)	Observation Before Crossover (N=83)			
Response	n (%)	n (%)	P value		
Overall (CR+PR)	14 (15.7)	0 (0.0)	(<0.0001)		
Complete (CR)	5 (5.6)	0 (0.0)	(0.06)		
Partial (PR)	9 (10.1)	0 (0.0)			

Patients in the observation group who crossed over to receive Azacitidine treatment (47 patients) had a response rate of 12.8%.

Study 2, a multi-center, open-label, single-arm study of 72 patients with RAEB, RAEB-T, CMMoL, or AML was also carried out. Treatment with subcutaneous Azacitidine resulted in a response rate (CR + PR) of 13.9%, using criteria similar to those described above. The mean and median duration of clinical response of PR or better was estimated as 810 and 430 days, respectively; 80% of the responding

patients were still in PR or better at the time of completion of study involvement. In Study 3, another open-label, single-arm study of 48 patients with RAEB, RAEB-T, or AML, treatment with intravenous Azacitidine resulted in a response rate of 18.8%, again using criteria similar to those described above. The mean and median duration of clinical response of PR or better was estimated as 389 and 281 days, respectively; 67% of the responding patients were still in PR or better at the time of completion of treatment. Response occurred in all MDS subtypes as well as in patients with adjudicated baseline diagnosis of AML in both of these studies. Azacitidine dosage regimens in these 2 studies were similar to the regimen used in the controlled study.

Benefit was seen in patients who did not meet the criteria for PR or better, but were considered "improved." About 24% of Azacitidine-treated patients were considered improved, and about 2/3 of those lost transfusion dependence. In the observation group, only 5/83 patients met criteria for improvement; none lost transfusion dependence. In all 3 studies, about 19% of patients met criteria for improvement with a median duration of 195 days.

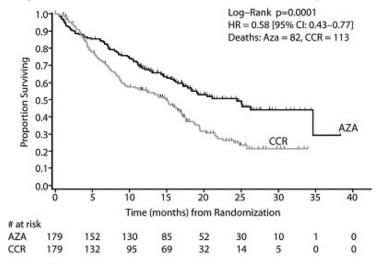
Study 4 was an international, multicenter, open-label, randomized trial in MDS patients with RAEB, RAEB-T or modified CMMoL according to FAB classification and Intermediate-2 and High risk according to IPSS classification. Of the 358 patients enrolled in the study, 179 were randomized to receive azacitidine plus best supportive care (BSC) and 179 were randomized to receive conventional care regimens (CCR) plus BSC (105 to BSC alone, 49 to low dose cytarabine and 25 to chemotherapy with cytarabine and anthracycline). The primary efficacy endpoint was overall survival.

The azacitidine and CCR groups were comparable for baseline parameters. The median age of patients was 69 years (range was 38-88 years), 98% were Caucasian, and 70% were male. At baseline, 95% of the patients were higher risk by FAB classification: RAEB (58%), RAEB-T (34%), and CMMoL (3%). By IPSS classification, 87% were higher risk: Int-2 (41%), High (47%). At baseline, 32% of patients met WHO criteria for AML.

Azacitidine was administered subcutaneously at a dose of 75 mg/m² daily for 7 consecutive days every 28 days (which constituted one cycle of therapy). Patients continued treatment until disease progression, relapse after response, or unacceptable toxicity. Azacitidine patients were treated for a median of 9 cycles (range 1 to 39), BSC only patients for a median of 7 cycles (range 1 to 26), low dose cytarabine patients for a median of 4.5 cycles (range 1 to 15), and chemotherapy with cytarabine and anthracycline patients for a median of 1 cycle (range 1 to 3, i.e. induction plus 1 or 2 consolidation cycles).

In the Intent-to-Treat analysis, patients treated with azacitidine demonstrated a statistically significant difference in overall survival as compared to patients treated with CCR (median survival of 24.5 months vs. 15.0 months; stratified log-rank p=0.0001). The hazard ratio describing this treatment effect was 0.58 (95% CI: 0.43, 0.77).

Kaplan-Meier Curve of Time to Death from Any Cause: (Intent-to-Treat Population)



Key: AZA = azacitidine; CCR = conventional care regimens; CI = confidence interval; HR = Hazard Ratio

Azacitidine treatment led to a reduced need for red blood cell transfusions (see Table 6). In patients treated with azacitidine who were RBC transfusion dependent at baseline and became transfusion

independent, the median duration of RBC transfusion independence was 13.0 months.

Table 6. Effect of Azacitidine on RBC Transfusions in MDS Patients					
Efficacy Parameter	Azacitidine plus BSC (n= 179)	Conventional Care Regimens (In= 179)			
Number and percent of patients who were transfusion dependent at baseline who became transfusion independent on treatment 1	50/111 (45.0%)	13/114 (11.4%)			
Number and percent of patients who were transfusion-independent at baseline who	(95% CI: 35.6%, 54.8%)	(95% CI: 6.2%, 18.7%)			
became transfusion-dependent on treatment[]	10/68 (14.7%)	28/65 (43.1%)			
	(95% CI: 7.3%, 25.4%)	(95% CI: 30.9%, 56.0%)			

¹ A patient was considered RBC transfusion independent during the treatment period if the patient had no RBC transfusions during any 56 consecutive days or more during the treatment period. Otherwise, the patient was considered transfusion dependent.

15 REFERENCES

1. "OSHA Hazardous Drugs." OSHA. http://www.osha.gov/SLTC/hazardousdrugs/index.html

16 HOW SUPPLIED/STORAGE AND HANDLING

How Supplied

Azacitidine for injection is supplied as a lyophilized powder in 100 mg single-dose vials packaged in cartons of 1 vial (NDC 72606-558-01).

Storage

Store unreconstituted vials at 25°C (77°F); excursions permitted to 15°-30°C (59°-86°F) (See USP Controlled Room Temperature).

Handling and Disposal

Azacitidine for injection is a cytotoxic drug. Follow applicable special handling and disposal procedures. 1

17 PATIENT COUNSELING INFORMATION

Hepatotoxicity in Patients with Severe Pre-Existing Hepatic Impairment

Instruct patients to inform their physician about any underlying liver disease [see Warnings and Precautions (5.2)].

Renal Toxicity

Instruct patients to inform their physician about any underlying renal disease [see Warnings and Precautions (5.3) and Use in Specific Populations (8.6)].

Embryo-Fetal Risk

Advise pregnant women of the potential risk to a fetus [see Warnings and Precautions (5.5) and Use in Specific Populations (8.1)].

Advise females of reproductive potential to avoid pregnancy during treatment with Azacitidine for injection. Advise males with female sexual partners of reproductive potential to not father a child and to use effective contraception during treatment with Azacitidine for injection. Advise patients to report pregnancy to their physicians immediately [see Warnings and Precautions (5.5) and Use in Specific Populations (8.3)].

Lactation

Advise patients to avoid breastfeeding while receiving Azacitidine for injection [see *Use in Specific Populations* (8.2)].

Manufactured by:

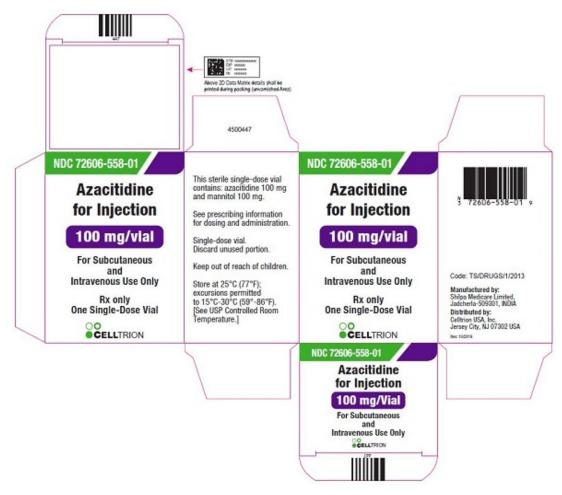
Shilpa Medicare Limited Jadcherla - 509301 INDIA

Distributed by:

Celltrion USA, Inc. Jersey City, NJ 07302 USA

Revised: 12/2019

PACKAGE LABEL. PRINCIPAL DISPLAY PANEL



NDC 72606-558-01 **Azacitidine** for Injection 100 mg/vial

For Subcutaneous and Intravenous Use Only Single-Dose Vial

OCELLTRION

Rx Only

This sterile single-dose vial contains: azacitidine 100 mg and mannitol 100 mg.

See prescribing information for dosing and administration.

Single-dose vial. Discard unused portion.

Keep out of reach of children.

Store at 25°C (77°F); excursions permitted to 15°C-30°C (59°-86°F). [See USP Controlled Room Temperature.]


EXP LOT

4500446

Manufactured by: Shilpa Medicare Limited, Jadcherla-509301, INDIA

Code: TS/DRUGS/1/2013

Distributed by: Celltrion USA, Inc. Jersey City, NJ 07302 USA



AZACITIDINE

azacitidine injection, powder, lyophilized, for solution

Product Information

HUMAN PRESCRIPTION DRUG NDC:72606-558 Product Type Item Code (Source)

INTRAVENOUS, SUBCUTANEOUS **Route of Administration**

Active Ingredient/Active Moiety

Ingredient Name Basis of Strength Strength

AZACITIDINE (UNII: M801H13NRU) (AZACITIDINE - UNII:M801H13NRU) AZACITIDINE 100 mg

Inactive Ingredients

Ingredient Name Strength

MANNITOL (UNII: 3OWL53L36A)

Product Characteristics

Color	white (White to off white)	Score
Shape		Size
Flavor		Imprint Code
Contains		

Dackaging

P	rackaging					
#	Item Code	Package Description	Marketing Start Date	Marketing End Date		
1	NDC:72606-558-01	1 in 1 CARTON	01/06/2020			
1		1 in 1 VIAL; Type 0: Not a Combination Product				

Marketing Information

Marketing Category	Application Number or Monograph Citation	Marketing Start Date	Marketing End Date
ANDA	ANDA207518	01/06/2020	

Labeler - CELLTRION USA, INC. (116587378)

Revised: 1/2020 CELLTRION USA, INC.