SENSORCAINE MPF - bupivacaine hydrochloride injection, solution SENSORCAINE - bupivacaine hydrochloride and epinephrine bitartrate injection, solution SENSORCAINE MPF - bupivacaine hydrochloride and epinephrine bitartrate injection, solution Fresenius Kabi USA. LLC

-----

#### HIGHLIGHTS OF PRESCRIBING INFORMATION

These highlights do not include all the information needed to use SENSORCAINE®-MPF, SENSORCAINE®-MPF WITH EPINEPHRINE, SENSORCAINE®, and SENSORCAINE® WITH EPINEPHRINE, safely and effectively. See full prescribing information for SENSORCAINE®-MPF, SENSORCAINE®-MPF WITH EPINEPHRINE, SENSORCAINE®, and SENSORCAINE® WITH EPINEPHRINE.

SENSORCAINE®-MPF (bupivacaine hydrochloride) injection, for infiltration, perineural, caudal, epidural, or retrobulbar use

SENSORCAINE®-MPF WITH EPINEPHRINE (bupivacaine hydrochloride and epinephrine) injection, for infiltration, perineural, caudal, epidural, or retrobulbar use SENSORCAINE® (bupivacaine hydrochloride) injection, for infiltration, perineural use SENSORCAINE® WITH EPINEPHRINE (bupivacaine hydrochloride and epinephrine) injection, for infiltration, perineural use

Initial U.S. Approval: 1972

## WARNING: RISK OF CARDIAC ARREST WITH USE OF SENSORCAINE IN OBSTETRICAL ANESTHESIA

See full prescribing information for complete boxed warning.

There have been reports of cardiac arrest with difficult resuscitation or death during use of SENSORCAINE for epidural anesthesia in obstetrical patients. In most cases, this has followed use of the 0.75% (7.5 mg/mL) concentration. Resuscitation has been difficult or impossible despite apparently adequate preparation and appropriate management. Cardiac arrest has occurred after convulsions resulting from systemic toxicity, presumably following unintentional intravascular injection. The 0.75% (7.5 mg/mL) concentration of SENSORCAINE is not recommended for obstetrical anesthesia and should be reserved for surgical procedures where a high degree of muscle relaxation and prolonged effect are necessary (5.1).

#### .....INDICATIONS AND USAGE

SENSORCAINE contains bupivacaine, an amide local anesthetic, and SENSORCAINE WTH EPINEPHRINE is a combination of bupivacaine, an amide local anesthetic, and epinephrine, an alpha and beta-adrenergic agonist. SENSORCAINE/SENSORCAINE WTH EPINEPHRINE is indicated in adults for the production of local or regional anesthesia or analgesia for surgery, dental and oral surgery procedures, diagnostic and therapeutic procedures, and for obstetrical procedures. For each type of block indicated to produce local or regional anesthesia or analgesia, specific concentrations and presentations are recommended. (1, 2.2) Limitations of Use

Not all blocks are indicated for use with SENSORCAINE/ SENSORCAINE WITH EPINEPHRINE given clinically significant risks associated with use. (1, 2.2, 4, 5.1, 5.4, 5.5, 5.7, 5.9)

#### DOSAGE AND ADMINISTRATION

- Not for intrathecal use. (2.1)
- Avoid use of solutions containing antimicrobial preservatives (i.e., multiple dose vials) for epidural or caudal anesthesia. (2.1, 5.4)
- Three mL of SENSORCAINE-MPF WITH EPINEPHRINE without antimicrobial preservative (0.5% bupivacaine with 1:200,000 epinephrine) is recommended for use as a test dose prior to caudal and lumbar epidural blocks when clinical conditions permit. (2.4)
- See full prescribing information for:
  - Recommended concentrations and dosages of SENSORCAINE / SENSORCAINE WITH EPINEPHRINE according to type of block. (2.2)
  - Additional dosage and administration information pertaining to use in epidural anesthesia, test dose for caudal and lumbar epidural blocks, use in dentistry, and use in ophthalmic surgery. (2.3, 2.4, 2.5, 2.6)

<b>DOSAGE</b>	<b>FORMS</b>	AND	STRENG	THS
---------------	--------------	-----	--------	-----

SENSORCAINE-MPF/SENSORCAINE-MPF WITH EPINEPHRINE and SENSORCAINE/ SENSORCAINE WITH EPINEPHRINE injections are available in multiple concentrations. See full prescribing information for detailed description of each formulation. (3)

## -----CONTRAINDICATIONS ------

• Obstetrical paracervical block anesthesia. (4)

- Intravenous regional anesthesia (Bier Block). (4)
- Known hypersensitivity to bupivacaine or to any local anesthetic agent of the amide-type or to other components of SENSORCAINE/ SENSORCAINE WITH EPINEPHRINE. (4)

### ..... WARNINGS AND PRECAUTIONS

- <u>Dose-Related Toxicity</u>: Monitor cardiovascular and respiratory vital signs and patient's state of consciousness after injection of SENSORCAINE/ SENSORCAINE WITH EPINEPHRINE. (5.2)
- <u>Methemoglobinemia</u>: Cases of methemoglobinemia have been reported in association with local anesthetic use. See full prescribing information for more detail on managing these risks. (5.3)
- <u>Chondrolysis with Intra-Articular Infusion</u>: Intra-articular infusions of local anesthetics including SENSORCAINE following arthroscopic and other surgical procedures is an unapproved use, and there have been post-marketing reports of chondrolysis in patients receiving such infusions. (5.5)
- Risk of Cardiac Arrest with Intravenous Regional Anesthesia Use (Bier Block): There have been reports
  of cardiac arrest and death during the use of bupivacaine for intravenous regional anesthesia (Bier
  Block). (5.7)
- Allergic-Type Reactions to Sulfites in SENSORCAINE WTH EPINEPHRINE: SENSORCAINE WTH
  EPINEPHRINE contains sodium metabisulfite, a sulfite that may cause allergic-type reactions including
  anaphylactic symptoms and life-threatening or less severe asthmatic episodes in certain susceptible
  people. (5.8)
- Risk of Systemic Toxicities with Unintended Intravascular or Intrathecal Injection: Unintended
  intravascular or intrathecal injection may be associated with systemic toxicities, including CNS or
  cardiorespiratory depression and coma, progressing ultimately to respiratory arrest. Aspirate for blood
  or cerebrospinal fluid (where applicable) prior to each dose and consider using a test dose of
  SENSORCAINE-MPF WITH EPINEPHRINE. (5.9)

#### -----ADVERSE REACTIONS ------

Most common adverse reactions are related to the central nervous system and the cardiovascular system. (6)

To report SUSPECTED ADVERSE REACTIONS, contact Fresenius Kabi USA, LLC at 1-800-551-7176 or FDA at 1-800-FDA-1088 or www.fda.gov/medwatch

#### ...... DRUG INTERACTIONS .....

- <u>Local Anesthetics</u>: The toxic effects of local anesthetics are additive. Monitor for neurologic and cardiovascular effects when additional local anesthetics are administered. (7.1)
- <u>Monoamine Oxidase Inhibitors and Tricyclic Antidepressants</u>: Administration of SENSORCAINE WITH EPINEPHRINE to patients receiving monoamine oxidase inhibitors or tricyclic antidepressants may produce severe, prolonged hypertension. Concurrent use of these agents should generally be avoided. (5.6, 7.2)
- <u>Ergot-Type Oxytocic Drugs</u>: Concurrent administration of SENSORCAINE WITH EPINEPHRINE and ergottype oxytocic drugs may cause severe, persistent hypertension or cerebrovascular accidents. (5.6, 7.3)
- Nonselective Beta-Adrenergic Antagonists: Administration of SENSORCAINE WITH EPINEPHRINE (containing a vasoconstrictor) in patients receiving nonselective beta-adrenergic antagonists may cause severe hypertension and bradycardia. Concurrent use of these agents should generally be avoided. (5.6, 7.4)
- <u>Drugs Associated with Methemoglobinemia</u>: Patients are at increased risk of developing methemoglobinemia when concurrently exposed to nitrates, nitrites, local anesthetics, antineoplastic agents, antibiotics, antimalarials, anticonvulsants, and other drugs. (7.5)
- <u>Potent Inhalation Anesthetics</u>: Serious dose-related cardiac arrhythmias may occur if preparations containing a vasoconstrictor such as epinephrine are used in patients during or following the administration of potent inhalation anesthetics. (5.13, 7.6)

## .....USE IN SPECIFIC POPULATIONS .....

- <u>Pediatric Use</u>: Administration of SENSORCAINE/ SENSORCAINE WITH EPINEPHRINE in pediatric patients younger than 12 years is not recommended. (8.4)
- <u>Geriatric Use</u>: Patients 65 years and over, particularly those with hypertension, may be at increased risk for developing hypotension while undergoing anesthesia with SENSORCAINE/SENSORCAINE WITH EPINEPHRINE (8.5)
- <u>Moderate to Severe Hepatic Impairment</u>: Consider increased monitoring for bupivacaine systemic toxicity. (8.6)

See 17 for PATIENT COUNSELING INFORMATION.

Revised: 11/2022

#### 2 DOSAGE AND ADMINISTRATION

- 2.1 Important Dosage and Administration Information
- 2.2 Recommended Concentrations and Dosages of SENSORCAINE/ SENSORCAINE WITH EPINEPHRINE
- 2.3 Use in Epidural Anesthesia
- 2.4 Test Dose for Caudal and Lumbar Epidural Blocks
- 2.5 Use in Dentistry
- 2.6 Use in Ophthalmic Surgery

#### **3 DOSAGE FORMS AND STRENGTHS**

#### **4 CONTRAINDICATIONS**

### **5 WARNINGS AND PRECAUTIONS**

- 5.1 Risk of Cardiac Arrest with Use of SENSORCAINE in Obstetrical Anesthesia
- 5.2 Dose-Related Toxicity
- 5.3 Methemoglobinemia
- 5.4 Antimicrobial Preservatives in Multiple Dose Vials
- 5.5 Chondrolysis with Intra-Articular Infusion
- 5.6 Risk of Adverse Reactions Due to Drug Interactions with SENSORCAINE WITH EPINEPHRINE
- 5.7 Risk of Cardiac Arrest with Intravenous Regional Anesthesia Use (Bier Block)
- 5.8 Allergic-Type Reactions to Sulfites in SENSORCAINE WITH EPINEPHRINE
- 5.9 Risk of Systemic Toxicities with Unintended Intravascular or Intrathecal Injection
- 5.10 Risk of Toxicity in Patients with Hepatic Impairment
- 5.11 Risk of Use in Patients with Impaired Cardiovascular Function
- 5.12 Risk of Ischemic Injury or Necrosis in Body Areas with Limited Blood Supply
- 5.13 Risk of Cardiac Arrhythmias with Concomitant Use of Potent Inhalation Anesthetics
- 5.14 Risk of Adverse Reactions with Use in Head and Neck Area
- 5.15 Risk of Respiratory Arrest with Use in Ophthalmic Surgery
- 5.16 Risk of Inadvertent Trauma to Tongue, Lips, and Buccal Mucosa in Dental Applications

#### **6 ADVERSE REACTIONS**

#### 7 DRUG INTERACTIONS

- 7.1 Local Anesthetics
- 7.2 Monoamine Oxidase Inhibitors and Tricyclic Antidepressants
- 7.3 Ergot-Type Oxytocic Drugs
- 7.4 Nonselective Beta-Adrenergic Antagonists
- 7.5 Drugs Associated with Methemoglobinemia
- 7.6 Potent Inhalation Anesthetics
- 7.7 Phenothiazines and Butyrophenones

## **8 USE IN SPECIFIC POPULATIONS**

- 8.1 Pregnancy
- 8.2 Lactation
- 8.4 Pediatric Use
- 8.5 Geriatric Use
- 8.6 Hepatic Impairment
- 8.7 Renal Impairment

#### 10 OVERDOSAGE

## 11 DESCRIPTION

#### 12 CLINICAL PHARMACOLOGY

- 12.1 Mechanism of Action
- 12.2 Pharmacodynamics
- 12.3 Pharmacokinetics

#### 13 NONCLINICAL TOXICOLOGY

13.1 Carcinogenesis, Mutagenesis, Impairment of Fertility

### 16 HOW SUPPLIED/STORAGE AND HANDLING

#### 17 PATIENT COUNSELING INFORMATION

\* Sections or subsections omitted from the full prescribing information are not listed.

#### **FULL PRESCRIBING INFORMATION**

# WARNING: RISK OF CARDIAC ARREST WITH USE OF SENSORCAINE IN OBSTETRICAL ANESTHESIA

There have been reports of cardiac arrest with difficult resuscitation or death during use of SENSORCAINE for epidural anesthesia in obstetrical patients. In most cases, this has followed use of the 0.75% (7.5 mg/mL) concentration. Resuscitation has been difficult or impossible despite apparently adequate preparation and appropriate management.

Cardiac arrest has occurred after convulsions resulting from systemic toxicity, presumably following unintentional intravascular injection. The 0.75% (7.5 mg/mL) concentration of SENSORCAINE is not recommended for obstetrical anesthesia and should be reserved for surgical procedures where a high degree of muscle relaxation and prolonged effect are necessary [see Warnings and Precautions (5.1)].

#### 1 INDICATIONS AND USAGE

SENSORCAINE / SENSORCAINE WITH EPINEPHRINE is indicated in adults for the production of local or regional anesthesia or analgesia for surgery, dental and oral surgery procedures, diagnostic and therapeutic procedures, and for obstetrical procedures. Specific concentrations and presentations of SENSORCAINE / SENSORCAINE WITH EPINEPHRINE are recommended for each type of block indicated to produce local or regional anesthesia or analgesia [see Dosage and Administration (2.2)].

#### Limitations of Use

Not all blocks are indicated for use with SENSORCAINE / SENSORCAINE WITH EPINEPHRINE given clinically significant risks associated with use [see Dosage and Administration (2.2), Contraindications (4), Warnings and Precautions (5.1, 5.4, 5.5, 5.7, 5.9)].

### 2 DOSAGE AND ADMINISTRATION

#### 2.1 Important Dosage and Administration Information

- SENSORCAINE / SENSORCAINE WITH EPINEPHRINE is not for intrathecal use.
- Avoid use of SENSORCAINE / SENSORCAINE WITH EPINEPHRINE solutions containing antimicrobial preservatives (i.e., multiple dose vials) for epidural or caudal anesthesia [see Warnings and Precautions (5.4)].
- Discard unused portions of solution not containing preservatives, i.e., those supplied in single dose vials, following initial use.
- Visually inspect this product for particulate matter and discoloration prior to administration whenever solution and container permit. SENSORCAINE are clear, colorless solutions. Do not administer solutions which are discolored or contain particulate matter. SENSORCAINE WITH EPINEPHRINE are clear, colorless to slightly yellow solutions. Do not administer solutions which are pinkish or darker than slightly yellow or contain particulate matter.
- Mixing or the prior or intercurrent use of any other local anesthetic with SENSORCAINE / SENSORCAINE WITH EPINEPHRINE is not recommended because of insufficient data on the clinical use of such mixtures.

- SENSORCAINE / SENSORCAINE WITH EPINEPHRINE are to be administered in carefully adjusted dosages by or under the supervision of experienced clinicians who are well versed in the diagnosis and management of dose-related toxicity and other acute emergencies which might arise from the block to be employed.
- Use SENSORCAINE / SENSORCAINE WITH EPINEPHRINE only if the following are immediately available: oxygen, cardiopulmonary resuscitative equipment and drugs, and the personnel resources needed for proper management of toxic reactions and related emergencies [see Warnings and Precautions (5.2), Adverse Reactions (6), Overdosage (10)].
- The toxic effects of local anesthetics are additive. Monitor for neurologic and cardiovascular effects related to local anesthetic systemic toxicity when additional local anesthetics are administered with SENSORCAINE / SENSORCAINE WITH EPINEPHRINE [see Warnings and Precautions (5.2), Drug Interactions (7.1), Overdosage (10)].
- Aspirate for blood or cerebrospinal fluid (where applicable) prior to injecting SENSORCAINE / SENSORCAINE WITH EPINEPHRINE, both the initial dose and all subsequent doses, to avoid intravascular or intrathecal injection. However, a negative aspiration for blood or cerebrospinal fluid does not ensure against an intravascular or intrathecal injection [see Warnings and Precautions (5.9)].
- Avoid rapid injection of a large volume of SENSORCAINE / SENSORCAINE WITH EPINEPHRINE and use fractional (incremental) doses when feasible.
- During major regional nerve blocks, such as those of the brachial plexus or lower extremity, the patient should have an indwelling intravenous catheter to assure adequate intravenous access. The lowest dosage of SENSORCAINE / SENSORCAINE WITH EPINEPHRINE that results in effective anesthesia should be used to avoid high plasma levels and serious adverse reactions.
- Perform careful and constant monitoring of cardiovascular and respiratory (adequacy of oxygenation and ventilation) vital signs and the patient's level of consciousness after each local anesthetic injection.
- Use SENSORCAINE WITH EPINEPHRINE in carefully restricted quantities in areas of the body supplied by end arteries or having otherwise compromised blood supply such as digits, nose, external ear, or penis [see Warnings and Precautions (5.12)].

## 2.2 Recommended Concentrations and Dosages of SENSORCAINE/ SENSORCAINE WITH EPINEPHRINE

The dosage of SENSORCAINE / SENSORCAINE WITH EPINEPHRINE administered varies with the anesthetic procedure, the area to be anesthetized, the vascularity of the tissues, the number of neuronal segments to be blocked, the depth of anesthesia and degree of muscle relaxation required, the duration of anesthesia desired, individual tolerance, and the physical condition of the patient. Administer the smallest dosage and concentration required to produce the desired result.

The types of block and recommended SENSORCAINE / SENSORCAINE WITH EPINEPHRINE concentrations are shown in Table 1

Table 1. Types of Block and Recommended SENSORCAINE/ SENSORCAINE WITH EPINEPHRINE Concentrations

	SENSORCAINE-MPF		SENSORCAINE-MPF WITH EPINEPHRINE (1:200,000)				SENSORCAINE WITH EPINEPHRINE (1:200,000)			
Type of Block	0.25%	0.50%	0.75%*	0.25%	0.50%	0.75%*	0.25%	0.50%	0.25%	0.50%
	(2.5 mg/mL)	(5 mg/ml)	(7.5 mg per mL)	(2.5 mg/mL)	(5 mg/mL)	(7.5 mg /mL)	(2.5 mg/mL)	(5 mg/mL)	(2.5 mg/mL)	(5 mg/mL)
Local infiltration	/			/			/		1	

Peripheral nerve block	1	/		1	1		1	1	1	1
Retrobulbar block			/			/				
Sympathetic block	1						1			
Caudal block**	1	1		1	1					
Lumbar epidural block**	1	/	(Not for obstetrical anesthesia.)	/	1	(Not for obstetrical anesthesia.)				
Epidural test dose**					1					
Dental block					1					1

<sup>\*</sup> SENSORCAINE 0.75% (7.5 mg/mL) is not recommended for nonobstetrical surgical procedures in pregnant patients.

At recommended dosages, SENSORCAINE / SENSORCAINE WITH EPINEPHRINE produces complete sensory block, but the effect on motor function differs among the three concentrations. Table 2 provides information on the expected effect on motor function for the three concentrations.

Table 2. SENSORCAINE / SENSORCAINE WITH EPINEPHRINE Concentration vs.

Motor Function

Sensorcaine Concentration	Motor Function
0.25% (2.5 mg/mL)*	When used for caudal, epidural, or peripheral nerve block, produces incomplete motor block. Should be used for operations in which muscle relaxation is not important, or when another means of providing muscle relaxation is used concurrently. Onset of action may be slower than with the 0.5% (5 mg/mL) or 0.75% (7.5 mg/mL) solutions.
0.5% (5 mg/mL)*	Provides motor blockade for caudal, epidural, or nerve block, but muscle relaxation may be inadequate for operations in which complete muscle relaxation is essential.
0.75% (7.5 mg/mL)*	Produces complete motor block. Most useful for epidural block in abdominal operations requiring complete muscle relaxation, and for retrobulbar anesthesia. Not for obstetrical anesthesia.

<sup>\*</sup> These products include SENSORCAINE / SENSORCAINE WITH EPINEPHRINE [the epinephrine concentration (1:200,000) is not included in the table].

The duration of anesthesia with SENSORCAINE / SENSORCAINE WITH EPINEPHRINE is such that for most indications, a single dose is sufficient.

The maximum dosage limit within the recommended dosage range must be individualized in each case after evaluating the size and physical status of the patient, as well as the anticipated rate of systemic absorption from a particular injection site.

The dosages in Table 3 are recommended as a guide for use in the average adult. These doses may be repeated once every three hours. Do not exceed a total daily dosage of 400 mg in 24 hours. The duration of anesthetic effect may be prolonged by the addition of epinephrine.

<sup>\*\*</sup> Avoid use of multiple dose vials of SENSORCAINE / SENSORCAINE WITH EPINEPHRINE for caudal or epidural anesthesia [see Warnings and Precautions (5.4)].

 $<sup>\</sup>checkmark$  = indicated use [see Warnings and Precautions (5.1)].

	Concentration	Each	Dose	Motor
Type of Block	of SENSORCAINE	mL	mg of SENSORCAINE	Blocka
Local infiltration	0.25% (2.5 mg/mL) <sup>b</sup>	Up to 70 (without epinephrine) Up to 90 (with epinephrine)	Up to 175 (without epinephrine) Up to 225 (with epinephrine)	_
Derinheral perve black	0.5% (5 mg/mL) <sup>b</sup>	5-35 (without epinephrine) 5-45 (with epinephrine)	25-175 (without epinephrine) 25-225 (with epinephrine)	moderate to complete
Peripheral nerve block	0.25% (2.5 mg/mL) <sup>b</sup>	5-70 (without epinephrine) 5-90 (with epinephrine)	12.5-175 (without epinephrine) 12.5-225 (with epinephrine)	moderate to complete
Retrobulbar block [see Dosage and Administration (2.6)]	0.75% (7.5 mg/mL) <sup>b</sup>	2-4	15-30	complete
Sympathetic block	0.25% (2.5 mg/mL)	20-50	50-125	-
Caudal block [see Dosage and	0.5% (5 mg/mL) <sup>b</sup>	15-30	75-150	moderate to complete
Administration (2.4)]	0.25% (2.5 mg/mL) <sup>b</sup>	15-30	37.5-75	moderate
	0.75% (7.5 mg/mL) <sup>c</sup>	10-20	75-150	complete
Lumbar epidural block [see Dosage and Administration (2.3)]	0.5% (5 mg/mL) <sup>b</sup>	10-20	50-100	moderate to complete
	0.25% (2.5 mg/mL) <sup>b</sup>	10-20	25-50	partial to moderate
Epidural test dose [see Dosage and Administration (2.4)]	0.5% (5 mg/mL)	2-3	10-15 (10-15 micrograms epinephrine)	_
Dental [see Dosage and Administration (2.5)]	0.5% (5 mg/mL) with epinephrine	1.8-3.6 per site	9-18 per site	_

a. With continuous (intermittent) techniques, repeat doses increase the degree of motor block. The first repeat dose of 0.5% (5 mg/mL) may produce complete motor block. Intercostal nerve block with 0.25% (2.5 mg/mL) also may produce complete motor block for intra-thoracic and upper intra-abdominal surgery.

## 2.3 Use in Epidural Anesthesia

During the administration of epidural anesthesia, it is recommended that a test dose of SENSORCAINE-MPF WITH EPINEPHRINE without antimicrobial preservative (0.5%

b. Solutions with or without epinephrine. The SENSORCAINE WITH EPINEPHRINE products include epinephrine (1:200,000).

c. For single dose use; not for intermittent epidural technique. Not for obstetrical anesthesia.

bupivacaine with 1:200,000 epinephrine) be administered initially and the effects monitored before the full dose is given. When using a "continuous" catheter technique, test doses should be given prior to both the initial and all supplemental doses, because a catheter in the epidural space can migrate into a blood vessel or through the dura [see Dosage and Administration (2.4)].

During epidural administration, administer SENSORCAINE-MPF / SENSORCAINE-MPF WITH EPINEPHRINE, 0.5% (5 mg/mL) and SENSORCAINE-MPF 0.75% (7.5 mg/mL) solutions in incremental doses of 3 mL to 5 mL with sufficient time between doses to detect toxic manifestations of unintentional intravascular or intrathecal injection. Administer injections slowly, with frequent aspirations before and during the injection to avoid intravascular injection. Perform syringe aspirations before and during each supplemental injection in continuous (intermittent) catheter techniques. In obstetrics, use ONLY the 0.5% (5 mg/mL) and 0.25% (2.5 mg/mL) concentrations of SENSORCAINE-MPF / SENSORCAINE-MPF WITH EPINEPHRINE [see Warnings and Precautions (5.1)]; incremental doses of 3 mL to 5 mL of the 0.5% (5 mg/mL) solution not exceeding 50 mg to 100 mg at any dosing interval are recommended. Repeat doses should be preceded by a test dose containing epinephrine if not clinically contraindicated. Use only the single dose vials for caudal or epidural anesthesia; avoid use of the multiple dose vials for these procedures, which contain a preservative [see Dosage and Administration (2.1, 2.4), Warnings and Precautions (5.4, 5.9)].

### 2.4 Test Dose for Caudal and Lumbar Epidural Blocks

Three mL of SENSORCAINE-MPF WITH EPINEPHRINE without antimicrobial preservative (0.5% bupivacaine with 1:200,000 epinephrine) is recommended for use as a test dose prior to caudal and lumbar epidural blocks when clinical conditions permit. This test dose may serve as a warning of unintended intravascular or intrathecal injection. Closely monitor for early clinical signs of toxicity following each test dose [see Warnings and Precautions (5.9)]. Allot adequate time for onset of spinal block to detect possible intrathecal injection. An intravascular or intrathecal injection is still possible even if results of the test dose are negative. The test dose itself may produce a systemic toxic reaction, high spinal, or cardiovascular effects from the epinephrine [see Warnings and Precautions (5.2, 5.9), Overdosage (10)].

### 2.5 Use in Dentistry

SENSORCAINE WITH EPINEPHRINE 0.5% (5 mg/mL) is recommended for infiltration and block injection in the maxillary and mandibular area when a longer duration of local anesthesia is desired, such as for procedures generally associated with significant postoperative pain. The average dose of 1.8 mL (9 mg) per injection site will usually suffice; an occasional second dose of 1.8 mL (9 mg) may be used if necessary to produce adequate anesthesia after allowing 2 to 10 minutes for block onset [see Clinical Pharmacology (12.2)]. Use the lowest effective dose and allow time between injections; it is recommended that the total dose for all injection sites, spread out over a single dental sitting, not exceed 90 mg for a healthy adult patient (ten 1.8 mL injections of 0.5% (5 mg/mL) SENSORCAINE WITH EPINEPHRINE). Inject slowly and with frequent aspirations.

### 2.6 Use in Ophthalmic Surgery

When SENSORCAINE-MPF/SENSORCAINE-MPF with EPINEPHRINE 0.75% (7.5 mg/mL) is used for retrobulbar block, complete corneal anesthesia usually precedes onset of clinically acceptable external ocular muscle akinesia. Therefore, presence of akinesia rather than anesthesia alone should determine readiness of the patient for surgery [see Warnings and Precautions (5.15)].

#### **3 DOSAGE FORMS AND STRENGTHS**

SENSORCAINE®-MPF (bupivacaine hydrochloride) injection is a clear, colorless, methyl paraben free solution available as:

- 0.25% (25 mg per 10 mL) (2.5 mg/mL), in 10 mL Single Dose Vial
- 0.25% (75 mg per 30 mL) (2.5 mg/mL), in 30 mL Single Dose Vial
- 0.5% (50 mg per 10 mL) (5 mg/mL), in 10 mL Single Dose Vial
- 0.5% (150 mg per 30 mL) (5 mg/mL), in 30 mL Single Dose Vial
- 0.75% (75 mg per 10 mL) (7.5 mg/mL), in 10 mL Single Dose Vial
- 0.75% (225 mg per 30 mL) (7.5 mg/mL), in 30 mL Single Dose Vial

SENSORCAINE®-MPF WITH EPINEPHRINE 1:200,000 (bupivacaine hydrochloride and epinephrine injection, USP) is a clear, colorless to slightly yellow, methyl paraben free solution available as:

- 0.25% (75 mg per 30 mL) (2.5 mg/mL), in 30 mL Single Dose Vial
- 0.25% (25 mg per 10 mL) (2.5 mg/mL), in 10 mL Single Dose Vial
- 0.5% (50 mg per 10 mL) (5 mg/mL), in 10 mL Single Dose Vial
- 0.5% (150 mg per 30 mL) (5 mg/mL), in 30 mL Single Dose Vial
- 0.75% (225 mg per 30 mL) (7.5 mg/mL), in 30 mL Single Dose Vial

SENSORCAINE® (bupivacaine hydrochloride), injection is a clear, colorless solution available as:

- 0.25% (125 mg per 50 mL) (2.5 mg/mL), in 50 mL Multiple Dose Vial
- 0.5% (250 mg per 50 mL) (5 mg/mL), in 50 mL Multiple Dose Vial

SENSORCAINE® WITH EPINEPHRINE 1:200,000 (bupivacaine hydrochloride and epinephrine, USP) injection is a clear, colorless to slightly yellow solution available as:

- 0.25% (125 mg per 50 mL) (2.5 mg/mL), 50 mL Multiple Dose Vial
- 0.5% (250 mg per 50 mL) (5 mg/mL), 50 mL Multiple Dose Vial

#### 4 CONTRAINDICATIONS

SENSORCAINE / SENSORCAINE WITH EPINEPHRINE is contraindicated in:

- obstetrical paracervical block anesthesia. Its use in this technique has resulted in fetal bradycardia and death.
- intravenous regional anesthesia (Bier Block) [see Warnings and Precautions (5.7)].
- patients with a known hypersensitivity to bupivacaine or to any local anesthetic agent of the amide-type or to other components of SENSORCAINE / SENSORCAINE WITH EPINEPHRINE.

### **5 WARNINGS AND PRECAUTIONS**

## **5.1** Risk of Cardiac Arrest with Use of SENSORCAINE in Obstetrical Anesthesia

There have been reports of cardiac arrest with difficult resuscitation or death during use of SENSORCAINE for epidural anesthesia in obstetrical patients. In most cases, this has followed use of the 0.75% (7.5 mg/mL) concentration. Resuscitation has been difficult or impossible despite apparently adequate preparation and appropriate management. Cardiac arrest has occurred after convulsions resulting from systemic toxicity, presumably following unintentional intravascular injection. The 0.75% (7.5 mg/mL) concentration of SENSORCAINE is not recommended for obstetrical anesthesia and should be reserved for surgical procedures where a high degree of muscle relaxation and prolonged effect are necessary.

## 5.2 Dose-Related Toxicity

The safety and effectiveness of SENSORCAINE/ SENSORCAINE WITH EPINEPHRINE depend on proper dosage, correct technique, adequate precautions, and readiness for emergencies. Careful and constant monitoring of cardiovascular and respiratory (adequacy of ventilation) vital signs and the patient's state of consciousness should be performed after injection of SENSORCAINE/ SENSORCAINE WITH EPINEPHRINE

solutions.

Possible early warning signs of central nervous system (CNS) toxicity are restlessness, anxiety, incoherent speech, lightheadedness, numbness and tingling of the mouth and lips, metallic taste, tinnitus, dizziness, blurred vision, tremors, twitching, CNS depression, or drowsiness. Delay in proper management of dose-related toxicity, underventilation from any cause, and/or altered sensitivity may lead to the development of acidosis, cardiac arrest, and, possibly, death.

During major regional nerve blocks, such as those of the brachial plexus or lower extremity, the patient should have an indwelling intravenous catheter to assure adequate intravenous access. Use the lowest dosage of SENSORCAINE/ SENSORCAINE WITH EPINEPHRINE that results in effective anesthesia to avoid high plasma levels and serious adverse effects. Avoid rapid injection of a large volume of SENSORCAINE/ SENSORCAINE WITH EPINEPHRINE solution and administer fractional (incremental) doses when feasible.

Injection of repeated doses of SENSORCAINE/ SENSORCAINE WITH EPINEPHRINE may cause significant increases in plasma levels with each repeated dose due to slow accumulation of the drug or its metabolites, or to slow metabolic degradation. Tolerance to elevated blood levels varies with the status of the patient. Debilitated, elderly patients and acutely ill patients should be given reduced doses commensurate with their age and physical status.

### 5.3 Methemoglobinemia

Cases of methemoglobinemia have been reported in association with local anesthetic use. Although all patients are at risk for methemoglobinemia, patients with glucose-6-phosphate dehydrogenase deficiency, congenital or idiopathic methemoglobinemia, cardiac or pulmonary compromise, infants under 6 months of age, and concurrent exposure to oxidizing agents or their metabolites are more susceptible to developing clinical manifestations of the condition [see Drug Interactions (7.5)]. If local anesthetics must be used in these patients, close monitoring for symptoms and signs of methemoglobinemia is recommended.

Signs of methemoglobinemia may occur immediately or may be delayed some hours after exposure, and are characterized by a cyanotic skin discoloration and/or abnormal coloration of the blood. Methemoglobin levels may continue to rise; therefore, immediate treatment is required to avert more serious CNS and cardiovascular adverse effects, including seizures, coma, arrhythmias, and death. Discontinue SENSORCAINE/ SENSORCAINE WITH EPINEPHRINE and any other oxidizing agents. Depending on the severity of the signs and symptoms, patients may respond to supportive care, i.e., oxygen therapy, hydration. A more severe clinical presentation may require treatment with methylene blue, exchange transfusion, or hyperbaric oxygen.

### 5.4 Antimicrobial Preservatives in Multiple Dose Vials

Avoid use of SENSORCAINE/ SENSORCAINE WITH EPINEPHRINE solutions containing antimicrobial preservatives, i.e., those supplied in multiple dose vials, for epidural or caudal anesthesia because safety has not been established with such use.

### 5.5 Chondrolysis with Intra-Articular Infusion

Intra-articular infusions of local anesthetics including SENSORCAINE following arthroscopic and other surgical procedures is an unapproved use, and there have been post-marketing reports of chondrolysis in patients receiving such infusions. The majority of reported cases of chondrolysis have involved the shoulder joint; cases of gleno-humeral chondrolysis have been described in pediatric and adult patients following intra-articular infusions of local anesthetics with and without epinephrine for periods of 48 to 72 hours. There is insufficient information to determine whether shorter infusion periods are associated with chondrolysis. The time of onset of symptoms, such as joint pain, stiffness and loss of motion can be variable, but may begin as early as the 2<sup>nd</sup> month

after surgery. Currently, there is no effective treatment for chondrolysis; patients who experienced chondrolysis have required additional diagnostic and therapeutic procedures and some required arthroplasty or shoulder replacement.

## 5.6 Risk of Adverse Reactions Due to Drug Interactions with SENSORCAINE WITH EPINEPHRINE

Risk of Severe, Persistent Hypertension Due to Drug Interactions Between
SENSORCAINE WITH EPINEPHRINE and Monoamine Oxidase Inhibitors and Tricyclic
Antidepressants

Administration of SENSORCAINE WITH EPINEPHRINE (containing a vasoconstrictor) in patients receiving monoamine oxidase inhibitors (MAOI), or tricyclic antidepressants may result in severe, prolonged hypertension. Concurrent use of these agents should generally be avoided. In situations when concurrent therapy is necessary, careful monitoring of the patient's hemodynamic status is essential [see Drug Interactions (7.2)].

Risk of Severe, Persistent Hypertension or Cerebrovascular Accidents Due to Drug Interactions Between SENSORCAINE WITH EPINEPHRINE and Ergot-Type Oxytocic Drugs

Concurrent administration of Sensorcaine with Epinephrine and ergot-type oxytocic drugs may cause severe, persistent hypertension or cerebrovascular accidents. Avoid use of SENSORCAINE WITH EPINEPHRINE concomitantly with ergot-type oxytocic drugs [see Drug Interactions (7.3)].

Risk of Hypertension and Bradycardia Due to Drug Interactions Between SENSORCAINE WITH EPINEPHRINE and Nonselective Beta-Adrenergic Antagonists

Administration of SENSORCAINE WITH EPINEPHRINE (containing a vasoconstrictor) in patients receiving nonselective beta-adrenergic antagonists may cause severe hypertension and bradycardia. Concurrent use of these agents should generally be avoided. In situations when concurrent therapy is necessary, careful monitoring of the patient's blood pressure and heart rate is essential [see Drug Interactions (7.4)].

# 5.7 Risk of Cardiac Arrest with Intravenous Regional Anesthesia Use (Bier Block)

There have been reports of cardiac arrest and death during the use of bupivacaine for intravenous regional anesthesia (Bier Block). Information on safe dosages and techniques of administration of Sensorcaine in this procedure is lacking. Therefore, SENSORCAINE/ SENSORCAINE WITH EPINEPHRINE is contraindicated for use with this technique [see Contraindications (4)].

## 5.8 Allergic-Type Reactions to Sulfites in SENSORCAINE WITH EPINEPHRINE

SENSORCAINE WITH EPINEPHRINE contains sodium metabisulfite, a sulfite that may cause allergic-type reactions including anaphylactic symptoms and life-threatening or less severe asthmatic episodes in certain susceptible people. The overall prevalence of sulfite sensitivity in the general population is unknown and probably low. Sulfite sensitivity is seen more frequently in asthmatic than in nonasthmatic people. SENSORCAINE without epinephrine does not contain sodium metabisulfite.

# 5.9 Risk of Systemic Toxicities with Unintended Intravascular or Intrathecal Injection

Unintended intravascular or intrathecal injection of SENSORCAINE/ SENSORCAINE WITH EPINEPHRINE may be associated with systemic toxicities, including CNS or cardiorespiratory depression and coma, progressing ultimately to respiratory arrest. Unintentional intrathecal injection during the intended performance of caudal or lumbar epidural block or nerve blocks near the vertebral column has resulted in underventilation or apnea ("Total or High Spinal"). A high spinal has been characterized by paralysis of

the legs, loss of consciousness, respiratory paralysis, and bradycardia [see Adverse Reactions (6)].

Aspirate for blood or cerebrospinal fluid (where applicable) before injecting SENSORCAINE/ SENSORCAINE WITH EPINEPHRINE, both the initial dose and all subsequent doses, to avoid intravascular or intrathecal injection. However, a negative aspiration for blood or cerebrospinal fluid does not ensure against an intravascular or intrathecal injection.

#### Use of Test Dose with Epidural Anesthesia

To serve as a warning of unintended intravascular or intrathecal injection, 3 mL of SENSORCAINE-MPF WITH EPINEPHRINE without antimicrobial preservative (0.5% bupivacaine with 1:200,000 epinephrine) may be used as a test dose prior to administration of the full dose in caudal and lumbar epidural blocks [see Dosage and Administration (2.4)]. Three mL of SENSORCAINE-MPF WITH EPINEPHRINE without antimicrobial preservative (0.5% bupivacaine with 1:200,000 epinephrine) contains 15 mg bupivacaine and 15 mcg epinephrine. An intravascular or intrathecal injection is still possible even if results of the test dose are negative.

Signs/symptoms of unintended intravascular or intrathecal injection of the test dose of SENSORCAINE-MPF WITH EPINEPHRINE and monitoring recommendations are described below.

- Unintended *intravascular* injection: Likely to produce a transient "epinephrine response" within 45 seconds, consisting of an increase in heart rate and/or systolic blood pressure, circumoral pallor, palpitations, and nervousness in the unsedated patient. The sedated patient may exhibit only a pulse rate increase of 20 or more beats per minute for 15 or more seconds. Therefore, following the test dose, the heart rate should be monitored for increases. Patients on beta-blockers may not manifest changes in heart rate, but blood pressure monitoring can detect a transient rise in systolic blood pressure.
- Unintended *intrathecal* injection: Evidenced within a few minutes by signs of spinal block (e.g., decreased sensation of the buttocks, paresis of the legs, or, in the sedated patient, absent knee jerk).

The test dose itself may produce a systemic toxic reaction, high spinal or epinephrine-induced cardiovascular effects [see Overdosage (10)].

### 5.10 Risk of Toxicity in Patients with Hepatic Impairment

Because amide local anesthetics such as bupivacaine are metabolized by the liver, consider reduced dosing and increased monitoring for bupivacaine systemic toxicity in patients with moderate to severe hepatic impairment who are treated with SENSORCAINE/ SENSORCAINE WITH EPINEPHRINE, especially with repeat doses [see Use in Specific Populations (8.6)].

#### 5.11 Risk of Use in Patients with Impaired Cardiovascular Function

SENSORCAINE/ SENSORCAINE WITH EPINEPHRINE should be given in reduced doses in patients with impaired cardiovascular function (e.g., hypotension, heartblock) because they may be less able to compensate for functional changes associated with the prolongation of AV conduction produced by SENSORCAINE/ SENSORCAINE WITH EPINEPHRINE. Monitor patients closely for blood pressure, heart rate, and ECG changes.

# 5.12 Risk of Ischemic Injury or Necrosis in Body Areas with Limited Blood Supply

Use SENSORCAINE WITH EPINEPHRINE in carefully restricted quantities in areas of the body supplied by end arteries or having otherwise compromised blood supply such as digits, nose, external ear, or penis. Patients with hypertensive vascular disease may exhibit exaggerated vasoconstrictor response. Ischemic injury or necrosis may result.

## **5.13** Risk of Cardiac Arrhythmias with Concomitant Use of Potent Inhalation Anesthetics

Serious dose-related cardiac arrhythmias may occur if preparations containing a vasoconstrictor such as epinephrine (e.g., SENSORCAINE WITH EPINEPHRINE) are used in patients during or following the administration of potent inhalation anesthetics [see Drug Interactions (7.6)]. In deciding whether to concurrently use SENSORCAINE WITH EPINEPHRINE with potent inhalation anesthetics in the same patient, the combined action of both agents upon the myocardium, the concentration and volume of vasoconstrictor used, and the time since injection, when applicable, should be taken into account.

### 5.14 Risk of Adverse Reactions with Use in Head and Neck Area

Small doses of local anesthetics (e.g., SENSORCAINE) injected into the head and neck area, including retrobulbar, dental, and stellate ganglion blocks, may produce adverse reactions similar to systemic toxicity seen with unintentional intravascular injections of larger doses. The injection procedures require the utmost care.

Confusion, convulsions, respiratory depression, and/or respiratory arrest, and cardiovascular stimulation or depression have been reported. These reactions may be due to intra-arterial injection of the local anesthetic with retrograde flow to the cerebral circulation. They may also be due to puncture of the dural sheath of the optic nerve during retrobulbar block with diffusion of any local anesthetic along the subdural space to the midbrain. Monitor circulation and respiration and constantly observe patients receiving SENSORCAINE/ SENSORCAINE WITH EPINEPHRINE blocks. Resuscitative equipment and drugs, and personnel for treating adverse reactions should be immediately available. Dosage recommendations should not be exceeded [see Dosage and Administration (2.2)].

## 5.15 Risk of Respiratory Arrest with Use in Ophthalmic Surgery

Clinicians who perform retrobulbar blocks should be aware that there have been reports of respiratory arrest following local anesthetic injection. Prior to retrobulbar block (e.g., with SENSORCAINE-MPF/ SENSORCAINE-MPF WITH EPINEPHRINE), as with all other regional procedures, resuscitative equipment and drugs, and personnel to manage respiratory arrest or depression, convulsions, and cardiac stimulation or depression should be immediately available [see Warnings and Precautions (5.14)]. As with other anesthetic procedures, patients should be constantly monitored following ophthalmic blocks for signs of these adverse reactions, which may occur following relatively low total doses.

A concentration of 0.75% bupivacaine is indicated for retrobulbar block; however, this concentration is not indicated for any other peripheral nerve block, including the facial nerve, and not indicated for local infiltration, including the conjunctiva [see Indications and Usage (1)].

# **5.16 Risk of Inadvertent Trauma to Tongue, Lips, and Buccal Mucosa in Dental Applications**

Because of the long duration of anesthesia, when SENSORCAINE WITH EPINEPHRINE [0.5% (5 mg/mL) of bupivacaine] is used for dental injections, warn patients about the possibility of inadvertent trauma to tongue, lips, and buccal mucosa and advise them not to chew solid foods until sensation returns [see Patient Counseling Information (17)].

#### **6 ADVERSE REACTIONS**

The following clinically significant adverse reactions have been reported and described in the Warnings and Precautions section of the labeling:

- Cardiac Arrest in Obstetrical Anesthesia [see Warnings and Precautions (5.1)]
- Dose-Related Toxicity [see Warnings and Precautions (5.2)]

- Methemoglobinemia [see Warnings and Precautions (5.3)]
- Chondrolysis with Intra-Articular Infusion [see Warnings and Precautions (5.5)]
- Severe, Persistent Hypertension, Cerebrovascular Accidents, and Bradycardia Due to Drug Interactions [see Warnings and Precautions (5.6)]
- Cardiac Arrest with Intravenous Regional Anesthesia Use [see Contraindications (4), Warnings and Precautions (5.7)]
- Allergic-Type Reactions [see Warnings and Precautions (5.8)]
- Systemic Toxicities with Unintended Intravascular or Intrathecal Injection [see Warnings and Precautions (5.9)]
- Respiratory Arrest Following Retrobulbar Block [see Warnings and Precautions (5.15)]

The following adverse reactions from voluntary reports or clinical studies have been reported with bupivacaine or bupivacaine and epinephrine. Because many of these reactions were reported voluntarily from a population of uncertain size, it is not always possible to reliably estimate their frequency or establish a causal relationship to drug exposure.

Adverse reactions to SENSORCAINE/ SENSORCAINE WITH EPINEPHRINE are characteristic of those associated with other amide-type local anesthetics. A major cause of adverse reactions to this group of drugs is excessive plasma levels, which may be due to overdosage, unintentional intravascular injection, or slow metabolic degradation.

The most commonly encountered acute adverse reactions that demand immediate counter-measures were related to the CNS and the cardiovascular system. These adverse reactions were generally dose-related and due to high plasma levels which may have resulted from overdosage, rapid absorption from the injection site, diminished tolerance, or from unintentional intravascular injection of the local anesthetic solution. In addition to systemic dose-related toxicity, unintentional intrathecal injection of drug during the intended performance of caudal or lumbar epidural block or nerve blocks near the vertebral column (especially in the head and neck region) has resulted in underventilation or apnea ("Total or High Spinal"). Also, hypotension due to loss of sympathetic tone and respiratory paralysis or underventilation due to cephalad extension of the motor level of anesthesia have occurred. This has led to secondary cardiac arrest when untreated.

<u>Nervous System Disorders</u>: Adverse reactions were characterized by excitation and/or depression of the central nervous system and included restlessness, anxiety, dizziness, tinnitus, blurred vision, tremors, convulsions, drowsiness, unconsciousness, respiratory arrest, nausea, vomiting, chills, pupillary constriction.

In the practice of caudal or lumbar epidural block, unintentional penetration of the subarachnoid space by the catheter or needle has occurred. Subsequent adverse effects may have depended partially on the amount of drug administered intrathecally and the physiological and physical effects of a dural puncture. A high spinal has been characterized by paralysis of the legs, loss of consciousness, respiratory paralysis, and bradycardia.

Neurologic effects following epidural or caudal anesthesia have included spinal block of varying magnitude (including high or total spinal block); hypotension secondary to spinal block; urinary retention; fecal and urinary incontinence; loss of perineal sensation and sexual function; persistent anesthesia, paresthesia, weakness, paralysis of the lower extremities and loss of sphincter control, all of which had slow, incomplete, or no recovery; headache; backache; septic meningitis; meningismus; slowing of labor; increased incidence of forceps delivery; and cranial nerve palsies due to traction on nerves from loss of cerebrospinal fluid.

Neurologic effects following other procedures or routes of administration have included persistent anesthesia, paresthesia, weakness, paralysis, all with slow, incomplete, or no recovery.

Convulsions: Incidence varied with the procedure used and the total dose administered.

In a survey of studies of epidural anesthesia, overt toxicity progressing to convulsions occurred in approximately 0.1% of local anesthetic administrations. The incidences of adverse neurologic reactions associated with the use of local anesthetics may be related to the total dose of local anesthetic administered and are also dependent upon the particular drug used, the route of administration, and the physical status of the patient.

<u>Cardiac Disorders</u>: High doses or unintentional intravascular injection have led to high plasma levels and related depression of the myocardium, decreased cardiac output, heartblock, hypotension, bradycardia, ventricular arrhythmias, including ventricular tachycardia and ventricular fibrillation, and cardiac arrest [see Warnings and Precautions (5.9)].

Immune System Disorders: Allergic-type reactions have occurred as a result of sensitivity to bupivacaine or to other formulation ingredients, such as the antimicrobial preservative methylparaben contained in multiple dose vials or sulfites in epinephrine-containing solutions. These reactions were characterized by signs such as urticaria, pruritus, erythema, angioneurotic edema (including laryngeal edema), tachycardia, sneezing, nausea, vomiting, dizziness, syncope, excessive sweating, elevated temperature, and severe hypotension. Cross sensitivity among members of the amidetype local anesthetic group has been reported [see Warnings and Precautions (5.8)].

#### 7 DRUG INTERACTIONS

#### 7.1 Local Anesthetics

The toxic effects of local anesthetics are additive. If coadministration of other local anesthetics with SENSORCAINE/ SENSORCAINE WITH EPINEPHRINE cannot be avoided, monitor patients for neurologic and cardiovascular effects related to local anesthetic systemic toxicity [see Dosage and Administration (2.1), Warnings and Precautions (5.2)].

### 7.2 Monoamine Oxidase Inhibitors and Tricyclic Antidepressants

The administration of SENSORCAINE WITH EPINEPHRINE to patients receiving monoamine oxidase inhibitors, or tricyclic antidepressants may produce severe, prolonged hypertension. Concurrent use of these agents should generally be avoided. In situations when concurrent therapy is necessary, careful monitoring of the patient's hemodynamic status is essential [see Warnings and Precautions (5.6)].

## 7.3 Ergot-Type Oxytocic Drugs

Concurrent administration of SENSORCAINE WITH EPINEPHRINE and ergot-type oxytocic drugs may cause severe, persistent hypertension or cerebrovascular accidents. Avoid use of SENSORCAINE WITH EPINEPHRINE concomitantly with ergot-type oxytocic drugs [see Warnings and Precautions (5.6)].

### 7.4 Nonselective Beta-Adrenergic Antagonists

Administration of SENSORCAINE WITH EPINEPHRINE (containing a vasoconstrictor) in patients receiving nonselective beta-adrenergic antagonists may cause severe hypertension and bradycardia. Concurrent use of these agents should generally be avoided. In situations when concurrent therapy is necessary, careful monitoring of the patient's blood pressure and heart rate is essential [see Warnings and Precautions (5.6)].

### 7.5 Drugs Associated with Methemoglobinemia

Patients who are administered SENSORCAINE/ SENSORCAINE WITH EPINEPHRINE are at increased risk of developing methemoglobinemia when concurrently exposed to following drugs, which could include other local anesthetics [see Warnings and Precautions (5.3)].

## Examples of Drugs Associated with Methemoglobinemia:

Class	Examples
Nitrates/Nitrites	nitric oxide, nitroglycerin, nitroprusside, nitrous oxide
Local anesthetics	articaine, benzocaine, bupivacaine, lidocaine, mepivacaine, prilocaine, procaine, ropivacaine, tetracaine
Antineoplastic	cyclophosphamide, flutamide, hydroxyurea, ifosfamide, rasburicase
agents	
Antibiotics	dapsone, nitrofurantoin, para-aminosalicylic acid, sulfonamides
Antimalarials	chloroquine, primaquine
Anticonvulsants	phenobarbital, phenytoin, sodium valproate
Other drugs	acetaminophen, metoclopramide, quinine, sulfasalazine

#### 7.6 Potent Inhalation Anesthetics

Serious dose-related cardiac arrhythmias may occur if preparations containing a vasoconstrictor such as epinephrine (e.g., SENSORCAINE WITH EPINEPHRINE) are used in patients during or following the administration of potent inhalation anesthetics [see Warnings and Precautions (5.13)].

## 7.7 Phenothiazines and Butyrophenones

Phenothiazines and butyrophenones may reduce or reverse the pressor effect of epinephrine. Concurrent use of SENSORCAINE WITH EPINEPHRINE and these agents should generally be avoided. In situations when concurrent therapy is necessary, careful patient monitoring is essential.

#### **8 USE IN SPECIFIC POPULATIONS**

#### 8.1 Pregnancy

#### Risk Summary

SENSORCAINE/ SENSORCAINE WITH EPINEPHRINE is contraindicated for obstetrical paracervical block anesthesia. Its use in this technique has resulted in fetal bradycardia and death [see Contraindications (4), Warnings and Precautions (5.1)].

There are no available data on use of SENSORCAINE/ SENSORCAINE WITH EPINEPHRINE in pregnant women to inform a drug-associated risk of adverse developmental outcomes.

In animal studies, embryo-fetal lethality was noted when bupivacaine was administered subcutaneously to pregnant rabbits during organogenesis at clinically relevant doses. Decreased pup survival was observed in a rat pre- and post-natal developmental study (dosing from implantation through weaning) at a dose level comparable to the daily maximum recommended human dose (MRHD) on a body surface area (BSA) basis. Based on animal data, advise pregnant women of the potential risks to a fetus (see Data).

Local anesthetics rapidly cross the placenta, and when used for epidural, caudal, or pudendal block anesthesia, can cause varying degrees of maternal, fetal, and neonatal toxicity [see Clinical Pharmacology (12.3)]. The incidence and degree of toxicity depend upon the procedure performed, the type, and amount of drug used, and the technique of drug administration. Adverse reactions in the parturient, fetus, and neonate involve alterations of the CNS, peripheral vascular tone, and cardiac function.

If this drug is used during pregnancy, or if the patient becomes pregnant while taking this drug, inform the patient of the potential hazard to the fetus. The estimated background risk of major birth defects and miscarriage for the indicated populations are unknown. In the U.S. general population, the estimated background risk of major birth defects and miscarriage in clinically recognized pregnancies is 2-4% and 15-20%,

respectively.

### **Clinical Considerations**

#### Maternal Adverse Reactions

Maternal hypotension has resulted from regional anesthesia. Local anesthetics produce vasodilation by blocking sympathetic nerves. The supine position is dangerous in pregnant women at term because of aortocaval compression by the gravid uterus. Therefore, during treatment of systemic toxicity, maternal hypotension or fetal bradycardia following regional block, the parturient should be maintained in the left lateral decubitus position if possible, or manual displacement of the uterus off the great vessels be accomplished. Elevating the patient's legs will also help prevent decreases in blood pressure. The fetal heart rate also should be monitored continuously and electronic fetal monitoring is highly advisable.

## Labor or Delivery

Epidural, caudal, or pudendal anesthesia may alter the forces of parturition through changes in uterine contractility or maternal expulsive efforts. Epidural anesthesia has been reported to prolong the second stage of labor by removing the parturient's reflex urge to bear down or by interfering with motor function. The use of obstetrical anesthesia may increase the need for forceps assistance.

The use of some local anesthetic drug products during labor and delivery may be followed by diminished muscle strength and tone for the first day or two of life. This has not been reported with bupivacaine.

It is extremely important to avoid aortocaval compression by the gravid uterus during administration of regional block to parturients. To do this, the patient must be maintained in the left lateral decubitus position or a blanket roll or sandbag may be placed beneath the right hip and gravid uterus displaced to the left.

#### Data

#### Animal Data

Bupivacaine hydrochloride produced developmental toxicity when administered subcutaneously to pregnant rats and rabbits at clinically relevant doses.

Bupivacaine hydrochloride was administered subcutaneously to rats at doses of 4.4, 13.3, & 40 mg/kg and to rabbits at doses of 1.3, 5.8, & 22.2 mg/kg during the period of organogenesis (implantation to closure of the hard palate). The high doses are comparable to the daily MRHD of 400 mg/day on a mg/m² BSA basis. No embryo-fetal effects were observed in rats at the high dose which caused increased maternal lethality. An increase in embryo-fetal deaths was observed in rabbits at the high dose in the absence of maternal toxicity with the fetal No Observed Adverse Effect Level representing approximately 0.3 times the MRHD on a BSA basis.

In a rat pre- and post-natal developmental study (dosing from implantation through weaning) conducted at subcutaneous doses of 4.4, 13.3, & 40 mg/kg, decreased pup survival was observed at the high dose. The high dose is comparable to the daily MRHD of 400 mg/day on a BSA basis.

#### 8.2 Lactation

#### Risk Summary

Lactation studies have not been conducted with bupivacaine. Bupivacaine has been reported to be excreted in human milk suggesting that the nursing infant could be theoretically exposed to a dose of the drug.

SENSORCAINE/ SENSORCAINE WITH EPINEPHRINE should be administered to lactating women only if clearly indicated. Studies assessing the effects of SENSORCAINE/ SENSORCAINE WITH EPINEPHRINE in breastfed children have not been performed. Studies to assess the effect of SENSORCAINE/ SENSORCAINE WITH EPINEPHRINE on

milk production or excretion have not been performed. The developmental and health benefits of breastfeeding should be considered along with the mother's clinical need for bupivacaine and any potential adverse effects on the breastfed child from bupivacaine or from the underlying maternal condition.

#### 8.4 Pediatric Use

SENSORCAINE/ SENSORCAINE WITH EPINEPHRINE is approved for use in adults. Administration of SENSORCAINE/ SENSORCAINE WITH EPINEPHRINE in pediatric patients younger than 12 years is not recommended.

Continuous infusions of bupivacaine in pediatric patients have been reported to result in high systemic levels of bupivacaine and seizures; high plasma levels may also be associated with cardiovascular abnormalities.

#### 8.5 Geriatric Use

Patients 65 years and over, particularly those with hypertension, may be at increased risk for developing hypotension while undergoing anesthesia with SENSORCAINE/ SENSORCAINE WITH EPINEPHRINE.

In clinical studies of bupivacaine, elderly patients reached the maximal spread of analgesia and maximal motor blockade more rapidly than younger adult patients.

Differences in various pharmacokinetic parameters have been observed between elderly and younger adult patients [see Clinical Pharmacology (12.3)].

This product is known to be substantially excreted by the kidney, and the risk of adverse reactions to this drug may be greater in patients with impaired renal function. Because elderly patients are more likely to have decreased renal function, care should be taken in dose selection, and it may be useful to monitor renal function. Elderly patients may require lower doses of SENSORCAINE/ SENSORCAINE WITH EPINEPHRINE.

### 8.6 Hepatic Impairment

Amide-type local anesthetics, such as bupivacaine, are metabolized by the liver. Patients with severe hepatic impairment, because of their inability to metabolize local anesthetics normally, are at a greater risk of developing toxic plasma concentrations, and potentially local anesthetic systemic toxicity. Therefore, consider reduced dosing and increased monitoring for local anesthetic systemic toxicity in patients with moderate to severe hepatic impairment treated with SENSORCAINE/ SENSORCAINE WITH EPINEPHRINE, especially with repeat doses [see Warnings and Precautions (5.10)].

#### 8.7 Renal Impairment

Bupivacaine is known to be substantially excreted by the kidney, and the risk of adverse reactions to this drug may be greater in patients with renal impairment. This should be considered when selecting the SENSORCAINE/ SENSORCAINE WITH EPINEPHRINE dosage [see Use in Specific Populations (8.5)].

#### 10 OVERDOSAGE

## **Clinical Presentation**

Acute emergencies from use of SENSORCAINE/ SENSORCAINE WITH EPINEPHRINE are generally related to high plasma levels encountered during therapeutic use or to unintended intrathecal injection [see Warnings and Precautions (5.2, 5.9), Adverse Reactions (6)].

If not treated immediately, convulsions with simultaneous hypoxia, hypercarbia, and acidosis plus myocardial depression from the direct effects of bupivacaine may result in cardiac arrhythmias, bradycardia, asystole, ventricular fibrillation, or cardiac arrest. Respiratory abnormalities, including apnea, may occur.

Hypoventilation or apnea due to unintentional intrathecal injection of SENSORCAINE/ SENSORCAINE WITH EPINEPHRINE may produce these same signs and also lead to cardiac arrest if ventilatory support is not instituted. If cardiac arrest should occur, successful outcome may require prolonged resuscitative efforts.

### <u>Management</u>

The first step in the management of systemic toxic reactions, as well as hypoventilation or apnea due to unintentional intrathecal injection of SENSORCAINE/ SENSORCAINE WITH EPINEPHRINE, consists of <a href="immediate">immediate</a> attention to the establishment and maintenance of a patent airway and effective assisted or controlled ventilation with 100% oxygen with a delivery system capable of permitting immediate positive airway pressure by mask. Endotracheal intubation, using drugs and techniques familiar to the clinician, may be indicated after initial administration of oxygen by mask if difficulty is encountered in the maintenance of a patent airway, or if prolonged ventilatory support (assisted or controlled) is indicated.

If necessary, use drugs to manage the convulsions. A bolus intravenous dose of a benzodiazepine will counteract CNS stimulation related to SENSORCAINE. Immediately after the institution of ventilatory measures, evaluate the adequacy of the circulation. Supportive treatment of circulatory depression may require Advance Cardiac Life Support measures.

#### 11 DESCRIPTION

SENSORCAINE-MPF / SENSORCAINE-MPF WITH EPINEPHRINE injections contains bupivacaine hydrochloride, a local anesthetic agent with and without epinephrine (as bitartrate) 1:200,000. The route of administration for SENSORCAINE-MPF / SENSORCAINE-MPF WITH EPINEPHRINE is parenterally by injection, for infiltration, perineural, caudal, epidural, or retrobulbar use. SENSORCAINE-MPF / SENSORCAINE-MPF WITH EPINEPHRINE injections are Methyl Paraben Free (MPF).

SENSORCAINE/SENSORCAINE WITH EPINEPHRINE injections contains bupivacaine hydrochloride, a local anesthetic agent with and without epinephrine (as bitartrate) 1:200,000. The route of administration for SENSORCAINE / SENSORCAINE WITH EPINEPHRINE is parenterally by injection, for infiltration and perineural use.

Bupivacaine hydrochloride is a white or almost white, crystalline powder or colorless crystals, soluble in water, freely soluble in alcohol. Bupivacaine is related chemically and pharmacologically to the aminoacyl local anesthetics. It is a homologue of mepivacaine and is chemically related to lidocaine. All three of these anesthetics contain an amide linkage between the aromatic nucleus and the amino, or piperidine group. They differ in this respect from the procaine-type local anesthetics, which have an ester linkage. Bupivacaine hydrochloride chemical name is 2-piperidinecarboxamide, 1-butyl-N-(2,6-dimethylphenyl)-, monohydrochloride, monohydrate. The molecular formula is  $C_{18}H_{28}N_2O\cdot HCl\cdot H_2O$ , with a molecular weight of 342.9 g/mol. Bupivacaine hydrochloride monohydrate has the following chemical structure:

The  $pK_a$  of bupivacaine (8.1) is similar to that of lidocaine (7.86). However, bupivacaine possesses a greater degree of lipid solubility and is protein bound to a greater extent than lidocaine.

Epinephrine bitartrate is a white to greyish white or light brownish-grey, odorless, crystalline powder, freely soluble in water, slightly soluble in 96% ethanol and methanol, practically insoluble in chloroform, methylene chloride and ether. Epinephrine bitartrate

chemical name is (-)-3,4-Dihydroxy-  $\alpha$  [(methylamino)methyl] benzyl alcohol (+) tartrate (1:1) salt. The molecular formula is  $C_9H_{13}NO_3\cdot C_4H_6O_6$ , with a molecular weight of 333.29 g/mol. Epinephrine bitartrate has the following chemical structure:

<u>SENSORCAINE-MPF</u> in single dose vials is a sterile, isotonic, clear, colorless, and preservative-free solution. Each mL contains 2.64 mg, 5.27 mg, or 7.92 mg of bupivacaine hydrochloride monohydrate (equivalent to 2.22 mg, 4.44 mg or 6.66 mg of bupivacaine, and also equivalent to 2.5 mg, 5.0 mg, or 7.5 mg of bupivacaine hydrochloride anhydrous; respectively), 8.0 mg sodium chloride for isotonicity, and sodium hydroxide and/or hydrochloric acid as pH adjusters. The pH of these solutions is adjusted to between 4.0 and 6.5.

SENSORCAINE-MPF WITH EPINEPHRINE 1:200,000 (as bitartrate) in single dose vials is a sterile, isotonic, clear, colorless to slightly yellow and preservative-free solution. Each mL contains 2.64 mg, 5.27 mg, or 7.92 mg of bupivacaine hydrochloride monohydrate (equivalent to 2.22 mg, 4.44 mg or 6.66 mg of bupivacaine, and also equivalent to 2.5 mg, 5.0 mg or 7.5 mg bupivacaine hydrochloride anhydrous; respectively), 0.0091 mg or 9.09 mcg of epinephrine bitartrate (equivalent to 0.005 mg of epinephrine base), 0.5 mg sodium metabisulfite as an antioxidant, 0.2 mg citric acid (anhydrous) as a stabilizer, 8.0 mg sodium chloride for isotonicity, and sodium hydroxide and/or hydrochloric acid as pH adjusters. The pH of these solutions is adjusted to between 3.3 to 5.5.

<u>SENSORCAINE</u> in multiple dose vials is a sterile, isotonic, clear, colorless solution. Each mL contains 2.64 mg, or 5.27 mg, of bupivacaine hydrochloride monohydrate (equivalent to 2.22 mg, or 4.44 mg of bupivacaine, and also equivalent to 2.5 mg and 5.0 mg of bupivacaine hydrochloride anhydrous; respectively), 8.0 g sodium chloride for isotonicity, 1 mg of methyl paraben as an antiseptic preservative and sodium hydroxide and/or hydrochloric acid as pH adjusters. The pH of these solutions is adjusted to between 4.0 and 6.5.

SENSORCAINE WITH EPINEPHRINE 1:200,000 (as bitartrate) in multiple dose vials is a sterile, isotonic, clear, colorless to slightly yellow solution. Each mL contains 2.64 mg, or 5.27 mg, of bupivacaine hydrochloride monohydrate (equivalent to 2.22 mg, or 4.44 mg of bupivacaine, and also equivalent to 2.5 mg and 5.0 mg of bupivacaine hydrochloride anhydrous; respectively), 8.0 mg sodium chloride for isotonicity, 0.0091 mg or 9.09 mcg of epinephrine bitartrate (equivalent to 0.005 mg of epinephrine base), 1 mg methylparaben as an antiseptic preservative, 0.5 mg sodium metabisulfite as an antioxidant, 0.2 mg citric acid (anhydrous) as a stabilizer, and sodium hydroxide and/or hydrochloric acid as pH adjusters. The pH of these solutions is adjusted to between 3.3 to 5.5.

#### 12 CLINICAL PHARMACOLOGY

## 12.1 Mechanism of Action

Bupivacaine blocks the generation and the conduction of nerve impulses, presumably by increasing the threshold for electrical excitation in the nerve, by slowing the propagation of the nerve impulse, and by reducing the rate of rise of the action potential. In general, the progression of anesthesia is related to the diameter, myelination, and conduction velocity of affected nerve fibers. Clinically, the order of loss of nerve function is as follows: (1) pain, (2) temperature, (3) touch, (4) proprioception, and (5) skeletal muscle tone.

Epinephrine is a vasoconstrictor added to bupivacaine to slow absorption into the general circulation and thus prolong maintenance of an active tissue concentration.

## 12.2 Pharmacodynamics

Systemic absorption of bupivacaine produces effects on the cardiovascular system and CNS. At blood concentrations achieved with normal therapeutic doses, changes in cardiac conduction, excitability, refractoriness, contractility, and peripheral vascular resistance are minimal. However, toxic blood concentrations depress cardiac conduction and excitability, which may lead to atrioventricular block, ventricular arrhythmias, and cardiac arrest, sometimes resulting in fatalities. In addition, myocardial contractility is depressed and peripheral vasodilation occurs, leading to decreased cardiac output and arterial blood pressure. These cardiovascular changes are more likely to occur after unintended intravascular injection of bupivacaine [see Warnings and Precautions (5.9)].

Following systemic absorption, bupivacaine can produce CNS stimulation, CNS depression, or both. Apparent central stimulation is manifested as restlessness, tremors, and shivering, progressing to convulsions, followed by CNS depression and coma progressing ultimately to respiratory arrest. However, bupivacaine has a primary depressant effect on the medulla and on higher centers. The depressed stage may occur without a prior excited state.

The duration of local anesthesia after administration of SENSORCAINE is longer than that observed after administration of other commonly used short-acting local anesthetics. There appears to be period of analgesia that persists after the resolution of the block and return of sensation.

The onset of action following dental injections is usually 2 to 10 minutes and may last up to 7 hours. The duration of anesthetic effect is prolonged by the addition of epinephrine 1:200,000.

#### 12.3 Pharmacokinetics

Systemic plasma levels of bupivacaine following administration of SENSORCAINE do not correlate with local efficacy.

## <u>Absorption</u>

The rate of systemic absorption of bupivacaine is dependent upon the total dose and concentration of drug administered, the route of administration, the vascularity of the administration site, and the presence or absence of epinephrine in the anesthetic solution. A dilute concentration of epinephrine (1:200,000) usually reduces the rate of absorption and peak plasma concentration of bupivacaine, permitting the use of moderately larger total doses and sometimes prolonging the duration of action [see Dosage and Administration (2)].

After injection of SENSORCAINE for caudal, epidural, or peripheral nerve block, peak levels of bupivacaine in the blood are reached in 30 to 45 minutes, followed by a decline to insignificant levels during the next three to six hours.

#### **Distribution**

Bupivacaine appears to cross the placenta by passive diffusion. The rate and degree of diffusion is governed by (1) the degree of plasma protein binding, (2) the degree of ionization, and (3) the degree of lipid solubility. Fetal/ maternal ratios of bupivacaine appear to be inversely related to the degree of plasma protein binding, because only the free, unbound drug is available for placental transfer. Bupivacaine with a high protein binding capacity (95%) has a low fetal/maternal ratio (0.2 to 0.4). The extent of placental transfer is also determined by the degree of ionization and lipid solubility of the drug. Lipid soluble, nonionized drugs readily enter the fetal blood from the maternal circulation.

Depending upon the route of administration, bupivacaine is distributed to some extent to all body tissues, with high concentrations found in highly perfused organs such as the liver, lungs, heart, and brain.

Pharmacokinetic studies on the plasma profile of bupivacaine after direct intravenous injection (SENSORCAINE is not approved for intravenous use) suggest a three-

compartment open model. The first compartment is represented by the rapid intravascular distribution of the drug. The second compartment represents the equilibration of the drug throughout the highly perfused organs such as the brain, myocardium, lungs, kidneys, and liver. The third compartment represents an equilibration of the drug with poorly perfused tissues, such as muscle and fat.

#### Elimination

The half-life of bupivacaine in adults is 2.7 hours.

#### Metabolism

Amide-type local anesthetics such as bupivacaine are metabolized primarily in the liver via conjugation with glucuronic acid. Pipecoloxylidine is the major metabolite of bupivacaine. The elimination of drug from tissue distribution depends largely upon the availability of binding sites in the circulation to carry it to the liver where it is metabolized.

#### Excretion

The kidney is the main excretory organ for most local anesthetics and their metabolites. Urinary excretion is affected by urinary perfusion and factors affecting urinary pH. Only 6% of bupivacaine is excreted unchanged in the urine.

## **Specific Populations**

#### Geriatric Patients

Elderly patients exhibited higher peak plasma concentrations than younger patients following administration of SENSORCAINE. The total plasma clearance was decreased in these patients [see Use in Specific Populations (8.5)].

## Patients with Hepatic Impairment

Various pharmacokinetic parameters of the local anesthetics can be significantly altered by the presence of hepatic disease. Patients with hepatic disease, especially those with severe hepatic disease, may be more susceptible to the potential toxicities of the amidetype local anesthetics [see Use in Specific Populations (8.6)].

### Patients with Renal Impairment

Various pharmacokinetic parameters of the local anesthetics can be significantly altered by the presence of renal disease, factors affecting urinary pH, and renal blood flow [see Use in Specific Populations (8.5, 8.7)].

#### 13 NONCLINICAL TOXICOLOGY

## 13.1 Carcinogenesis, Mutagenesis, Impairment of Fertility

#### Carcinogenesis

Long-term studies in animals to evaluate the carcinogenic potential of bupivacaine hydrochloride have not been conducted.

#### <u>Mutagenesis</u>

The mutagenic potential of bupivacaine hydrochloride has not been determined.

#### Impairment of Fertility

The effect of bupivacaine on fertility has not been determined.

#### 16 HOW SUPPLIED/STORAGE AND HANDLING

Solutions should be stored at 20° to 25°C (68° to 77°F); excursion permitted between 15 ° C to 30 °C (59 ° F to 86 ° F) [see USP Controlled Room Temperature].

These solutions are not for spinal anesthesia.

SENSORCAINE®-MPF (methylparaben free) does not contain epinephrine and is clear and colorless. Do not use the solution if it is discolored or if it contains a precipitate. SENSORCAINE®-MPF is available in the following forms:

Product	<b>:</b>		
Code	Unit of Sale	Strength	Each
460417	NDC 63323-464-	0.25%	NDC 63323-464-01
	17	25 mg per 10 mL	10 mL Single Dose Vial
	Trays of 25	(2.5 mg per mL)	
460437	NDC 63323-464-	0.25%	NDC 63323-464-02
	37	75 mg per 30 mL	30 mL Single Dose Vial
	Trays of 25	(2.5 mg per mL)	
460617	NDC 63323-466-	0.5%	NDC 63323-466-03
	17	50 mg per 10 mL	10 mL Single Dose Vial
	Trays of 25	(5 mg per mL)	
460637	NDC 63323-466-	0.5%	NDC 63323-466-01
	37	150 mg per 30 mL	30 mL Single Dose Vial
	Trays of 25	(5 mg per mL)	
470217	NDC 63323-472-	0.75%	NDC 63323-472-03
	17	75 mg per 10 mL	10 mL Single Dose Vial
	Trays of 25	(7.5 mg per mL)	
470237	NDC 63323-472-	0.75%	NDC 63323-472-01
	37	225 mg per 30 mL	30 mL Single Dose Vial
	Trays of 25	(7.5 mg per mL)	

SENSORCAINE®- MPF WITH EPINEPHRINE (1:200,000) should be protected from light. This product is clear, colorless to slightly yellow. Do not use the solution if it is pinkish or darker than slightly yellow or if it contains a precipitate. SENSORCAINE®-MPF WITH EPINEPHRINE is available in the following forms:

Product			
Code	Unit of Sale	Strength	Each
460837	NDC 63323-468-37	0.25%	NDC 63323-468-02
	Trays of 25	75 mg per 30 mL (2.5 mg per mL)	30 mL Single Dose Vial
460817	NDC 63323-468-17	0.25%	NDC 63323-468-01
	Trays of 25	25 mg per 10 mL (2.5 mg per mL)	10 mL Single Dose Vial
460217	NDC 63323-462-17	0.5%	NDC 63323-462-04
	Trays of 25	50 mg per 10 mL (5 mg per mL)	10 mL Single Dose Vial
460237	NDC 63323-462-37	0.5%	NDC 63323-462-01
	Trays of 25	150 mg per 30 mL (5 mg per mL)	30 mL Single Dose Vial
461037	NDC 63323-460-37	0.75%	NDC 63323-460-01
	Trays of 25	225 mg per 30 mL (7.5 mg per mL)	30 mL Single Dose Vial

For Single Dose Vials: Discard unused portion.

SENSORCAINE® (preserved with methylparaben) does not contain epinephrine and is clear and colorless. Do not use the solution if it is discolored or if it contains a precipitate. SENSORCAINE® is available in the following forms:

Product	

Code	Unit of Sale	Strength	Each
460557	NDC 63323-465-57	0.25%	NDC 63323-465-01
	Trays of 25		50 mL Multiple Dose Vial
		125 mg per 50 mL	-
		(2.5 mg per mL)	
460757	NDC 63323-467-57	0.5%	NDC 63323-467-01
	Trays of 25	250 mg per 50 mL	50 mL Multiple Dose Vial
		(5 mg per mL)	

SENSORCAINE® WITH EPINEPHRINE (1:200,000) should be protected from light. This product is clear, colorless to slightly yellow. Do not use the solution if it is pinkish or darker than slightly yellow or if it contains a precipitate. SENSORCAINE® WITH EPINEPHRINE is available in the following forms:

<b>Product</b>			
Code	Unit of Sale	Strength	Each
460157	NDC 63323-461-57	0.25%	NDC 63323-461-01
			50 mL Multiple Dose Vial
		(2.5 mg per mL)	
460357	NDC 63323-463-57	0.5%	NDC 63323-463-01
	Trays of 25	250 mg per 50 mL	50 mL Multiple Dose Vial
		(5 mg per mL)	

#### 17 PATIENT COUNSELING INFORMATION

### Allergic-Type Reactions

Assess if the patient has had allergic-type reactions to amide-type local anesthetics or to other formulation ingredients, such as the antimicrobial preservative methylparaben contained in multiple dose vials or sulfites in epinephrine-containing solutions [see Contraindications (4), Warnings and Precautions (5.8), Adverse Reactions (6)].

## Temporary Loss of Sensation and Motor Activity After Caudal or Epidural Anesthesia

When appropriate, patients should be informed in advance that they may experience temporary loss of sensation and motor activity, usually in the lower half of the body, following proper administration of caudal or epidural anesthesia.

### Instructions After Dental Injection of Sensorcaine

Advise patients receiving dental injections of SENSORCAINE not to chew solid foods or to test the anesthetized area by biting or probing until anesthesia has worn off (up to 7 hours) [see Warnings and Precautions (5.16)].

## <u>Methemoglobinemia</u>

Inform patients that use of local anesthetics may cause methemoglobinemia, a serious condition that must be treated promptly. Advise patients or caregivers to seek immediate medical attention if they or someone in their care experience the following signs or symptoms: pale, gray, or blue colored skin (cyanosis); headache; rapid heart rate; shortness of breath; lightheadedness; or fatigue [see Warnings and Precautions (5.3)].

All trademarks are the property of Fresenius Kabi.



Lake Zurich, IL 60047 www.fresenius-kabi.com/us 451106J

## PACKAGE LABEL - PRINCIPAL DISPLAY - Sensorcaine 50 mL Multiple Dose Vial Label

NDC 63323-**461**-01 460157

**SENSOR**caine®

(Bupivacaine HCl and

Epinephrine Injection, USP)

with Epinephrine 1:200,000 (as bitartrate)

0.25%

125 mg per 50 mL

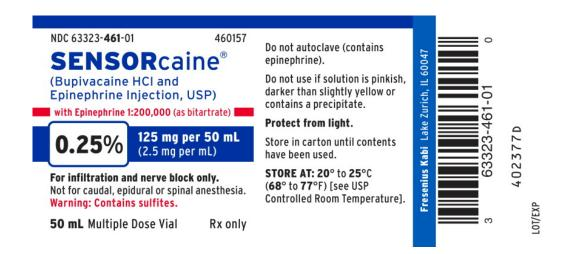
(2.5 mg per mL)

For infiltration and nerve block only.

Not for caudal, epidural or spinal anesthesia.

Warning: Contains sulfites.

**50 mL** Multiple Dose Vial Rx only



# PACKAGE LABEL - PRINCIPAL DISPLAY - Sensorcaine 50 mL Multiple Dose Vial Tray Label

NDC 63323-**461**-57 460157

**SENSOR**caine®

(Bupivacaine HCl and

Epinephrine Injection, USP)

with Epinephrine 1:200,000 (as bitartrate)

0.25%

125 mg per 50 mL

(2.5 mg per mL)

For infiltration and nerve block only.

Not for caudal, epidural or spinal anesthesia.

Warning: Contains sulfites.

25 Multiple Dose Vials, 50 mL Rx only



## PACKAGE LABEL - PRINCIPAL DISPLAY - Sensorcaine 50 mL Multiple Dose Vial Label

NDC 63323-**463**-01 460357

**SENSOR**caine®

(Bupivacaine HCl and

Epinephrine Injection, USP)

with Epinephrine 1:200,000 (as bitartrate)

0.5%

250 mg per 50 mL

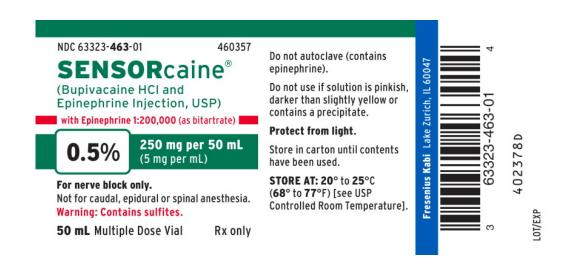
(5 mg per mL)

For nerve block only.

Not for caudal, epidural or spinal anesthesia.

Warning: Contains sulfites.

**50 mL** Multiple Dose Vial Rx only



**Tray Label** 

NDC 63323-**463**-57 460357

**SENSOR**caine®

(Bupivacaine HCI and

Epinephrine Injection, USP)

with Epinephrine 1:200,000 (as bitartrate)

0.5%

250 mg per 50 mL

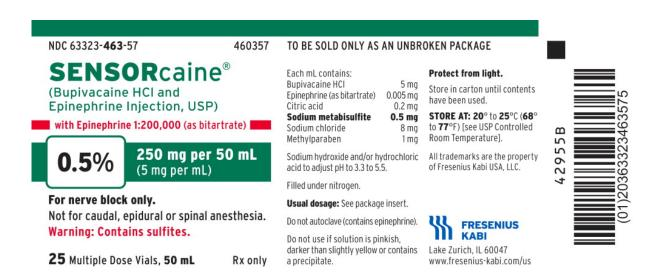
(5 mg per mL)

For nerve block only.

Not for caudal, epidural or spinal anesthesia.

Warning: Contains sulfites.

**25** Multiple Dose Vials, **50 mL** Rx only



# PACKAGE LABEL - PRINCIPAL DISPLAY - Sensorcaine 30 mL Single Dose Vial Label

NDC 63323-**468**-02 460837

SENSORcaine®-MPF

(Bupivacaine HCI and

Epinephrine Injection, USP)

with Epinephrine 1:200,000 (as bitartrate)

0.25%

75 mg per 30 mL

(2.5 mg per mL)

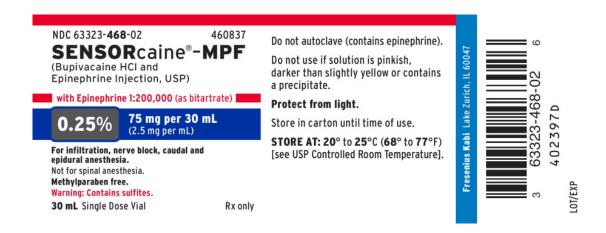
For infiltration, nerve block, caudal and epidural anesthesia.

Not for spinal anesthesia.

## Methylparaben free.

Warning: Contains sulfites.

**30 mL** Single Dose Vial Rx only



# PACKAGE LABEL - PRINCIPAL DISPLAY - Sensorcaine 30 mL Single Dose Vial Tray Label

NDC 63323-**468**-37 460837

SENSORcaine®-MPF

(Bupivacaine HCI and

Epinephrine Injection, USP)

with Epinephrine 1:200,000 (as bitartrate)

0.25%

75 mg per 30 mL

(2.5 mg per mL)

For infiltration, nerve block, caudal and epidural anesthesia.

Not for spinal anesthesia.

Methylparaben free.

Warning: Contains sulfites.

**25** Single Dose Vials, **30 mL** Rx only

NDC 63323-468-37

460837

## SENSOR caine®-MPF

(Bupivacaine HCI and Epinephrine Injection, USP)

with Epinephrine 1:200,000 (as bitartrate)

0.25%

**75 mg per 30 mL** (2.5 mg per mL)

For infiltration, nerve block, caudal and epidural anesthesia.

Not for spinal anesthesia.

Methylparaben free.

Warning: Contains sulfites.

25 Single Dose Vials, 30 mL Rx only

TO BE SOLD ONLY AS AN UNBROKEN PACKAGE

Each mL contains:
Bupivacaine HCI 2.5 mg
Epinephrine (as bitartrate) 0.005 mg
Citric acid 0.2 mg

Sodium metabisulfite
Sodium chloride

0.5 mg
8 mg

Sodium hydroxide and/or hydrochloric acid to adjust pH to 3.3 to 5.5.

Filled under nitrogen.

**Usual dosage:** See package insert.

Do not autoclave (contains epinephrine).

Do not use if solution is pinkish, darker than slightly yellow or contains a precipitate. Protect from light.

Store in carton until time of use.

store At: 20° to 25°C (68° to 77°F) [see USP Controlled Room Temperature].

All trademarks are the property of Fresenius Kabi USA, LLC.

FRESENIUS KABI

Lake Zurich, IL 60047 www.fresenius-kabi.com/us



## PACKAGE LABEL - PRINCIPAL DISPLAY - Sensorcaine 10 mL Single Dose Vial Label

NDC 63323-**472**-03 470217

SENSORcaine®-MPF

(Bupivacaine HCI Injection, USP)

0.75%

75 mg per 10 mL

(7.5 mg per mL)

For epidural and retrobulbar anesthesia.

Not for obstetric anesthesia.

Not for spinal anesthesia.

Methylparaben free.

**10 mL** Single Dose Vial Rx only

NDC 63323-**472**-03 470217

## SENSOR caine®-MPF

(Bupivacaine HCI Injection, USP)

0.75%

**75 mg per 10 mL** (7.5 mg per mL)

For epidural and retrobulbar anesthesia.

Not for obstetric anesthesia. Not for spinal anesthesia.

Methylparaben free.

10 mL Single Dose Vial Rx only

Can be resterilized by autoclaving.

Do not use if solution is discolored or contains a precipitate.

**STORE AT: 20°** to **25°**C (**68°** to **77°**F) [see USP Controlled Room Temperature].



.01/E)

## **Tray Label**

NDC 63323-**472**-17 470217

SENSORcaine®-MPF

(Bupivacaine HCI Injection, USP)

0.75%

75 mg per 10 mL

(7.5 mg per mL)

## For epidural and retrobulbar anesthesia.

Not for obstetric anesthesia.

Not for spinal anesthesia.

## Methylparaben free.

25 Single Dose Vials, 10 mL

NDC 63323-472-17

470217

## SENSOR caine 8-MPF

(Bupivacaine HCI Injection, USP)

0.75%

75 mg per 10 mL (7.5 mg per mL)

### For epidural and retrobulbar anesthesia.

Not for obstetric anesthesia.

Not for spinal anesthesia.

Methylparaben free.

25 Single Dose Vials, 10 mL

Rx only

#### TO BE SOLD ONLY AS AN UNBROKEN PACKAGE

Each mL contains: Bupivacaine HCI Sodium chloride

to 4.0 to 6.5.

7.5 mg 8 mg

hydrochloric acid to adjust pH

Usual dosage: See package insert.

Sodium hydroxide and/or

Can be resterilized by autoclaving.

Do not use if solution is discolored or contains a precipitate.

Single dose vial. Discard unused portion.

STORE AT: 20° to 25°C (68° to 77°F) [see USP Controlled Room Temperature].

All trademarks are the property of Fresenius Kabi USA, LLC.



## **FRESENIUS KABI**

Lake Zurich, IL 60047 www.fresenius-kabi.com/us

## PACKAGE LABEL - PRINCIPAL DISPLAY - Sensorcaine 30 mL Single Dose Vial Label

NDC 63323-**472**-01 470237

SENSOR caine®-MPF

(Bupivacaine HCI Injection, USP)

0.75%

### 225 mg per 30 mL

(7.5 mg per mL)

#### For epidural and retrobulbar anesthesia.

Not for obstetric anesthesia.

Not for spinal anesthesia.

### Methylparaben free.

**30 mL** Single Dose Vial Rx only NDC 63323-472-01

470237

## **SENSOR**caine®-**MPF**

(Bupivacaine HCI Injection, USP)

0.75%

**225 mg per 30 mL** (7.5 mg per mL)

For epidural and retrobulbar anesthesia.

Not for obstetric anesthesia. Not for spinal anesthesia. **Methylparaben free.** 

30 mL Single Dose Vial

Rx only

Can be resterilized by autoclaving.

Do not use if solution is discolored or contains a precipitate.

**STORE AT: 20°** to **25°**C (**68°** to **77°**F) [see USP Controlled Room Temperature].



# PACKAGE LABEL - PRINCIPAL DISPLAY - Sensorcaine 30 mL Single Dose Vial Tray Label

NDC 63323-**472**-37 470237

SENSORcaine®-MPF

(Bupivacaine HCI Injection, USP)

0.75%

225 mg per 30 mL

(7.5 mg per mL)

## For epidural and retrobulbar anesthesia.

Not for obstetric anesthesia.

Not for spinal anesthesia.

## Methylparaben free.

25 Single Dose Vials, 30 mL Rx only

NDC 63323-472-37

470237

TO BE SOLD ONLY AS AN UNBROKEN PACKAGE

SENSOR caine \*- MPF

(Bupivacaine HCI Injection, USP)

0.75%

**225 mg per 30 mL** (7.5 mg per mL)

For epidural and retrobulbar anesthesia.

Not for obstetric anesthesia. Not for spinal anesthesia.

Methylparaben free.

25 Single Dose Vials, 30 mL

Rx only

Each mL contains:

Bupivacaine HCl 7.5 mg
Sodium chloride 8 mg

Sodium hydroxide and/or hydrochloric acid to adjust pH to 4.0 to 6.5.

**Usual dosage:** See package insert.

Can be resterilized by autoclaving.

Do not use if solution is discolored or contains a precipitate.

Single dose vial. Discard unused portion.

**STORE AT: 20°** to **25°**C (**68°** to **77°**F) [see USP Controlled Room Temperature].

All trademarks are the property of Fresenius Kabi USA, LLC.

S FRESENIUS KABI

Lake Zurich, IL 60047 www.fresenius-kabi.com/us



# PACKAGE LABEL - PRINCIPAL DISPLAY - Sensorcaine 10 mL Single Dose Vial Label

NDC 63323-**468**-01 460817

**SENSOR**caine®-MPF

(Bupivacaine HCl and Epinephrine Injection, USP)

with Epinephrine 1:200,000 (as bitartrate)

0.25%

25 mg per 10 mL

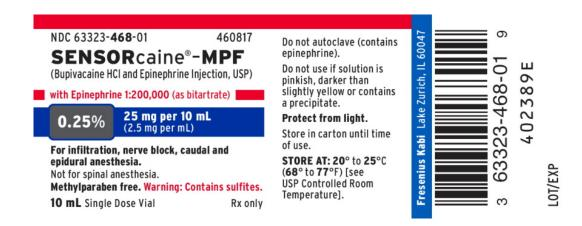
(2.5 mg per mL)

For infiltration, nerve block, caudal and epidural anesthesia.

Not for spinal anesthesia.

Methylparaben free. Warning: Contains sulfites.

**10 mL** Single Dose Vial Rx only



# PACKAGE LABEL - PRINCIPAL DISPLAY - Sensorcaine 10 mL Single Dose Vial Tray Label

NDC 63323-**468**-17 460817

SENSORcaine®-MPF

(Bupivacaine HCl and

Epinephrine Injection, USP)

with Epinephrine 1:200,000 (as bitartrate)

0.25%

25 mg per 10 mL

(2.5 mg per mL)

For infiltration, nerve block, caudal and epidural anesthesia.

Not for spinal anesthesia.

Methylparaben free.

Warning: Contains sulfites.

**25** Single Dose Vials, **10 mL** Rx only

NDC 63323-468-17

460817

## SENSOR caine - MPF

(Bupivacaine HCI and Epinephrine Injection, USP)

with Epinephrine 1:200,000 (as bitartrate)

0.25%

25 mg per 10 mL (2.5 mg per mL)

For infiltration, nerve block, caudal and epidural anesthesia.

Not for spinal anesthesia.

Methylparaben free.

Warning: Contains sulfites.

25 Single Dose Vials, 10 mL

Rx only

#### TO BE SOLD ONLY AS AN UNBROKEN PACKAGE

Each mL contains:
Bupivacaine HCI 2.5 mg
Epinephrine (as bitartrate) 0.005 mg
Citric acid 0.2 mg
Sodium metabisulfite 0.5 mg
Sodium chloride 8 mg

Sodium hydroxide and/or hydrochloric acid to adjust pH to 3.3 to 5.5.

Filled under nitrogen.

 $\textbf{Usual dosage:} \ \mathsf{See} \ \mathsf{package} \ \mathsf{insert}.$ 

Do not autoclave (contains epinephrine).

Do not use if solution is pinkish, darker than slightly yellow or contains a precipitate.

#### Protect from light.

Store in carton until time of use.

**STORE AT: 20°** to **25°**C (**68°** to **77°**F) [see USP Controlled Room Temperature].

All trademarks are the property of Fresenius Kabi USA, LLC.



## S FRESENIUS KABI

Lake Zurich, IL 60047 www.fresenius-kabi.com/us

### SENSORCAINE MPF

bupivacaine hydrochloride injection, solution

Product	Information

Product Type	HUMAN PRESCRIPTION DRUG	Item Code (Source)	NDC:63323-472
Route of Administration	EPIDURAL, RETROBULBAR		

## **Active Ingredient/Active Moiety**

9	•				
	Ingredien	t Name		Basis of Strength	Strength
BUPIVACAINE HYDRO - UNII:Y8335394RO)	CHLORIDE (U	JNII: 7TQO7W3VT8) (BUPIVACA	INE	BUPIVACAINE HYDROCHLORIDE ANHYDROUS	7.5 mg in 1 mL

## Inactive Ingredients

<b>g</b> . cc		
Ingredient Name	Strength	
SODIUM CHLORIDE (UNII: 451W47IQ8X)	8 mg in 1 mL	
SODIUM HYDROXIDE (UNII: 55X04QC32I)		
HYDROCHLORIC ACID (UNII: QTT17582CB)		

## **Packaging**

#	Item Code	Package Description	Marketing Start Date	Marketing End Date
1	NDC:63323- 472-17	25 in 1 TRAY	11/19/2010	
1	NDC:63323- 472-03	10 mL in 1 VIAL, SINGLE-DOSE; Type 0: Not a Combination Product		
2	NDC:63323- 472-37	25 in 1 TRAY	11/19/2010	
2	NDC:63323- 472-01	30 mL in 1 VIAL, SINGLE-DOSE; Type 0: Not a Combination Product		

## **Marketing Information**

Marketing	Application Number or Monograph	Marketing Start	Marketing End
Category	Citation	Date	Date
ANDA	ANDA070554	11/19/2010	

## SENSORCAINE

bupivacaine hydrochloride and epinephrine bitartrate injection, solution

Product	Inform	ation
FIUUUCC		ativii

Product Type	HUMAN PRESCRIPTION DRUG	Item Code (Source)	NDC:63323-463

Route of Administration PERINEURAL

## **Active Ingredient/Active Moiety**

Active ingredient/Active Plotety			
Ingredient Name	Basis of Strength	Strength	
BUPIVACAINE HYDROCHLORIDE (UNII: 7TQO7W3VT8) (BUPIVACAINE - UNII:Y8335394RO)	BUPIVACAINE HYDROCHLORIDE ANHYDROUS	5 mg in 1 mL	
EPINEPHRINE BITARTRATE (UNII: 30Q7KI53AK) (EPINEPHRINE - UNII: YKH834O4BH)	EPINEPHRINE	0.005 mg in 1 mL	

## **Inactive Ingredients**

mactive myredients			
Ingredient Name	Strength		
CITRIC ACID MONOHYDRATE (UNII: 2968PHW8QP)	0.2 mg in 1 mL		
SODIUM METABISULFITE (UNII: 4VON5FNS3C)	0.5 mg in 1 mL		
SODIUM CHLORIDE (UNII: 451W47IQ8X)	8 mg in 1 mL		
SODIUM HYDROXIDE (UNII: 55X04QC32I)			
HYDROCHLORIC ACID (UNII: QTT17582CB)			
METHYLPARABEN (UNII: A2I8C7HI9T)	1 mg in 1 mL		

## **Packaging**

4	# Item Code	Package Description	Marketing Start Date	Marketing End Date
]	NDC:63323- 463-57	25 in 1 TRAY	11/19/2010	
1	NDC:63323- 463-01	50 mL in 1 VIAL, MULTI-DOSE; Type 0: Not a Combination Product		

## **Marketing Information**

Marketing	Application Number or Monograph	Marketing Start	Marketing End
Category	Citation	Date	Date
ANDA	ANDA070968	11/19/2010	

## **SENSORCAINE**

bupivacaine hydrochloride and epinephrine bitartrate injection, solution

## **Product Information**

1 Todace III official				
Product Type	HUMAN PRESCRIPTION DRUG	Item Code (Source)	NDC:63323-461	
Route of Administration	INFILTRATION, PERINEURAL			

## **Active Ingredient/Active Moiety**

Ingredient Name	Basis of Strength	Strength
BUPIVACAINE HYDROCHLORIDE (UNII: 7TQO7W3VT8) (BUPIVACAINE - UNII:Y8335394RO)	BUPIVACAINE HYDROCHLORIDE ANHYDROUS	2.5 mg in 1 mL
EPINEPHRINE BITARTRATE (UNII: 30Q7KI53AK) (EPINEPHRINE - UNII: YKH834O4BH)	EPINEPHRINE	0.005 mg in 1 mL

Inactive Ingredients			
Ingredient Name	Strength		
CITRIC ACID MONOHYDRATE (UNII: 2968PHW8QP)	0.2 mg in 1 mL		
SODIUM METABISULFITE (UNII: 4VON5FNS3C)	0.5 mg in 1 mL		
SODIUM CHLORIDE (UNII: 451W47IQ8X)	8 mg in 1 mL		
METHYLPARABEN (UNII: A2I8C7HI9T)	1 mg in 1 mL		
SODIUM HYDROXIDE (UNII: 55X04QC32I)			
HYDROCHLORIC ACID (UNII: QTT17582CB)			

I	Packaging			
1	# Item Code	Package Description	Marketing Start Date	Marketing End Date
	NDC:63323- 461-57	25 in 1 TRAY	11/19/2010	
	NDC:63323- 461-01	50 mL in 1 VIAL, MULTI-DOSE; Type 0: Not a Combination Product		

Marketing Information			
Marketing Category	Application Number or Monograph Citation	Marketing Start Date	Marketing End Date
ANDA	ANDA070967	11/19/2010	

## SENSORCAINE MPF

bupivacaine hydrochloride and epinephrine bitartrate injection, solution

Product Information			
Product Type	HUMAN PRESCRIPTION DRUG	Item Code (Source)	NDC:63323- 468
Route of Administration	INFILTRATION, EPIDURAL, INTRACAUDAL, PERINEURAL		

Active Ingredient/Active Moiety			
Ingredient Name	Basis of Strength	Strength	
BUPIVACAINE HYDROCHLORIDE (UNII: 7TQO7W3VT8) (BUPIVACAINE - UNII:Y8335394RO)	BUPIVACAINE HYDROCHLORIDE ANHYDROUS	2.5 mg in 1 mL	
<b>EPINEPHRINE BITARTRATE</b> (UNII: 30Q7KI53AK) (EPINEPHRINE - UNII:YKH834O4BH)	EPINEPHRINE	0.005 mg in 1 mL	

Inactive Ingredients		
Ingredient Name	Strength	
CITRIC ACID MONOHYDRATE (UNII: 2968PHW8QP)	0.2 mg in 1 mL	
SODIUM METABISULFITE (UNII: 4VON5FNS3C)	0.5 mg in 1 mL	
SODIUM CHLORIDE (UNII: 451W47IQ8X)	8 mg in 1 mL	
SODIUM HYDROXIDE (UNII: 55X04QC32I)		
HYDROCHLORIC ACID (UNII: QTT17582CB)		

Packaging			
# Hom Code	Dackage Description	Marketing Start	Marketing End

#	item Code	Fackage Description	Date	Date
1	NDC:63323- 468-37	25 in 1 TRAY	11/19/2010	
1	NDC:63323- 468-02	30 mL in 1 VIAL, SINGLE-DOSE; Type 0: Not a Combination Product		
2	NDC:63323- 468-17	25 in 1 TRAY	11/19/2010	
2	NDC:63323- 468-01	10 mL in 1 VIAL, SINGLE-DOSE; Type 0: Not a Combination Product		

Marketing Information			
Marketing Category	Application Number or Monograph Citation	Marketing Start Date	Marketing End Date
ANDA	ANDA070966	11/19/2010	

## Labeler - Fresenius Kabi USA, LLC (608775388)

Establishment			
Name	Address	ID/FEI	Business Operations
Fresenius Kabi USA, LLC		023648251	manufacture(63323-472, 63323-463, 63323-461, 63323-468) , analysis(63323-472, 63323-463, 63323-461, 63323-468)

Revised: 4/2023 Fresenius Kabi USA, LLC