FENOFIBRIC ACID- fenofibric acid capsule, delayed release Slate Run Pharmaceuticals, LLC

HIGHLIGHTS OF PRESCRIBING INFORMATION These highlights do not include all the information needed to use FENOFIBRIC ACID DELAYED-RELEASE CAPSULES safely and effectively. See full prescribing information for FENOFIBRIC ACID DELAYED-RELEASE CAPSULES.

FENOFIBRIC ACID delayed-release capsules, for oral use

Initial U.S. Approval: 2008

RECENT MAJOR CHANGES	
Warnings and Precautions, Hepatotoxicity (5.2)	03/2021
INDICATIONS AND USAGE	
 Fenofibric Acid Delayed-Release Capsules are a peroxisome proliferator-activated receptor (PPAR) a agonist indicated as adjunctive therapy to diet to: Reduce TG in patients with severe hypertriglyceridemia (1.1). Reduce elevated LDL-C, Total-C, TG and Apo B, and to increase HDL-C in patients with primary hypercholesterolemia or mixed dyslipidemia (1.2). Limitations of Use: Fenofibrate at a dose equivalent to 135 mg of Fenofibric Acid Delayed-Release Capsules did not reduce coronary heart disease morbidity and mortality in patients with type 2 diate mellitus (5.1). 	
DOSAGE AND ADMINISTRATION	
 Hypertriglyceridemia: 45 to 135 mg once daily (2.2). Primary hypercholesterolemia or mixed dyslipidemia: 135 mg once daily (2.3). Renally impaired patients: 45 mg once daily (2.4). Maximum dose: 135 mg once daily (2.1). May be taken without regard to food (2.1). 	
DOSAGE FORMS AND STRENGTHS	
Oral Delayed Release Capsules: 45 mg and 135 mg (3).	
CONTRAINDICATIONS	
 Severe renal dysfunction, including patients receiving dialysis (4, 12.3). Active liver disease (4, 5.2). Gallbladder disease (4, 5.5). Nursing mothers (4, 8.2). Known hypersensitivity to fenofibric acid or fenofibrate (4, 5.9). 	
WARNINGS AND PRECAUTIONS	
 Hepatotoxicity: Serious drug-induced liver injury, including liver transplantation and death, has be reported with fenofibric acid delayed-release capsules. Monitor patient's liver function, including ALT, AST, and total bilirubin, at baseline and periodically for the duration of therapy. Discontinue or symptoms of liver injury develop or if elevated enzyme levels persist (5.2). Myopathy and rhabdomyolysis: Have been reported in patients taking fenofibrate. Risks are incrine elderly patients and patients with diabetes, renal failure, hypothyroidism, or statin co-administ 5.3). 	serum if signs reased

- *Serum creatinine*: Fenofibric acid delayed-release capsules can reversibly increase serum creatinine levels (5.4). Monitor renal function periodically in patients with renal insufficiency (8.6).
- Cholelithiasis: Fenofibric acid delayed-release capsules increases cholesterol excretion into the bile,

leading to risk of cholelithiasis. If suspected, gallbladder studies are indicated (5.5).

- *Coumarin anticoagulants*: Use caution in concomitant treatment with oral coumarin anticoagulants. Adjust the dosage of coumarin anticoagulant to maintain the prothrombin time/INR at the desired level to prevent bleeding complications (5.6).
- *Hypersensitivity reactions*: Acute hypersensitivity reactions, including anaphylaxis and angioedema, and delayed hypersensitivity reactions, including severe cutaneous adverse drug reactions have been reported postmarketing. Some cases were life-threatening and required emergency treatment. Discontinue fenofibrate and treat patients appropriately if reactions occur (5.9).

ADVERSE REACTIONS The most common adverse events reported during clinical trials with fenofibrate ($\geq 2\%$ and at least 1% greater than placebo) were abnormal liver tests, increased AST, increased ALT, increased CPK, and rhinitis (6.1).

To report SUSPECTED ADVERSE REACTIONS, contact Slate Run Pharmaceuticals, LLC at 1-888-341-9214 or FDA at 1-800-FDA-1088 or www.fda.gov/medwatch.

- DRUG INTERACTIONS
- Coumarin Anticoagulants: (7.1).
- Bile Acid Binding Resins: (7.2).
- Immunosuppressants: (7.3).
- Geriatric Use: Dose selection should be made based on renal function (8.5).
- Renal Impairment: Avoid use in severe renal impairment patients. Dose adjustment is required in mild to moderate renal impairment patients (8.6).

See 17 for PATIENT COUNSELING INFORMATION.

Revised: 3/2022

FULL PRESCRIBING INFORMATION: CONTENTS*

1 INDICATIONS AND USAGE

- 1.1 Treatment of Severe Hypertriglyceridemia
- 1.2 Treatment of Primary Hypercholesterolemia or Mixed Dyslipidemia
- 1.3 Limitations of Use
- 1.4 General Considerations for Treatment

2 DOSAGE AND ADMINISTRATION

- 2.1 General Considerations
- 2.2 Severe Hypertriglyceridemia
- 2.3 Primary Hypercholesterolemia or Mixed Dyslipidemia
- 2.4 Impaired Renal Function
- 2.5 Geriatric Patients

3 DOSAGE FORMS AND STRENGTHS

4 CONTRAINDICATIONS

5 WARNINGS AND PRECAUTIONS

- 5.1 Mortality and Coronary Heart Disease Morbidity
- 5.2 Hepatotoxicity
- 5.3 Myopathy and Rhabdomyolysis
- 5.4 Serum Creatinine
- 5.5 Cholelithiasis
- 5.6 Coumarin Anticoagulants
- 5.7 Pancreatitis
- 5.8 Hematological Changes

- 5.9 Hypersensitivity Reactions
- 5.10 Venothromboembolic Disease
- 5.11 Paradoxical Decreases in HDL Cholesterol Levels

6 ADVERSE REACTIONS

- 6.1 Clinical Trials Experience
- 6.2 Postmarketing Experience

7 DRUG INTERACTIONS

- 7.1 Coumarin Anticoagulants
- 7.2 Bile Acid Binding Resins
- 7.3 Immunosuppressants
- 7.4 Colchicine

8 USE IN SPECIFIC POPULATIONS

- 8.1 Pregnancy
- 8.2 Lactation
- 8.4 Pediatric Use
- 8.5 Geriatric Use
- 8.6 Renal Impairment
- 8.7 Hepatic Impairment

10 OVERDOSAGE

11 DESCRIPTION

12 CLINICAL PHARMACOLOGY

- 12.1 Mechanism of Action
- 12.3 Pharmacokinetics

13 NONCLINICAL TOXICOLOGY

13.1 Carcinogenesis, Mutagenesis, Impairment of Fertility

14 CLINICAL STUDIES

14.1 Severe Hypertriglyceridemia

14.2 Primary Hypercholesterolemia (Heterozygous Familial and Nonfamilial) and Mixed Dyslipidemia

16 HOW SUPPLIED/STORAGE AND HANDLING

17 PATIENT COUNSELING INFORMATION

* Sections or subsections omitted from the full prescribing information are not listed.

FULL PRESCRIBING INFORMATION

1 INDICATIONS AND USAGE

1.1 Treatment of Severe Hypertriglyceridemia

Fenofibric Acid Delayed-Release Capsules are indicated as adjunctive therapy to diet to reduce triglycerides (TG) in patients with severe hypertriglyceridemia. Improving glycemic control in diabetic patients showing fasting chylomicronemia will usually obviate the need for pharmacological intervention. Markedly elevated levels of serum triglycerides (e.g. >2,000 mg/dL) may increase the risk of developing pancreatitis. The effect of Fenofibric Acid Delayed-Release Capsules therapy on reducing this risk has not been adequately studied.

1.2 Treatment of Primary Hypercholesterolemia or Mixed Dyslipidemia

Fenofibric Acid Delayed-Release Capsules are indicated as adjunctive therapy to diet to reduce elevated low-density lipoprotein cholesterol (LDL-C), total cholesterol (Total-C), triglycerides (TG), and apolipoprotein B (Apo B), and to increase high-density lipoprotein cholesterol (HDL-C) in patients with primary hypercholesterolemia or mixed dyslipidemia.

1.3 Limitations of Use

Fenofibrate at a dose equivalent to 135 mg of Fenofibric Acid Delayed-Release Capsules did not reduce coronary heart disease morbidity and mortality in 2 large, randomized controlled trials of patients with type 2 diabetes mellitus [see Warnings and Precautions (5.1)].

1.4 General Considerations for Treatment

Laboratory studies should be performed to establish that lipid levels are abnormal before instituting Fenofibric Acid Delayed-Release Capsules therapy.

Every reasonable attempt should be made to control serum lipids with non-drug methods including appropriate diet, exercise, weight loss in obese patients, and control of any medical problems such as diabetes mellitus and hypothyroidism that may be contributing to the lipid abnormalities. Medications known to exacerbate hypertriglyceridemia (beta-blockers, thiazides, estrogens) should be discontinued or changed if possible, and excessive alcohol intake should be addressed before triglyceride-lowering drug therapy is considered. If the decision is made to use lipidaltering drugs, the patient should be instructed that this does not reduce the importance of adhering to diet.

Drug therapy is not indicated for patients who have elevations of chylomicrons and plasma triglycerides, but who have normal levels of VLDL.

2 DOSAGE AND ADMINISTRATION

2.1 General Considerations

Patients should be placed on an appropriate lipid-lowering diet before receiving fenofibric acid delayed-release capsules and should continue this diet during treatment. Fenofibric acid delayed-release capsules can be taken without regard to meals. Patients should be advised to swallow fenofibric acid delayed-release capsules whole. Do not open, crush, dissolve, or chew capsules. Serum lipids should be monitored periodically.

2.2 Severe Hypertriglyceridemia

The initial dose of fenofibric acid delayed-release capsules is 45 to 135 mg once daily. Dosage should be individualized according to patient response, and should be adjusted if necessary following repeat lipid determinations at 4 to 8 week intervals. The maximum dose is 135 mg once daily.

2.3 Primary Hypercholesterolemia or Mixed Dyslipidemia

The dose of fenofibric acid delayed-release capsules is 135 mg once daily.

2.4 Impaired Renal Function

Treatment with fenofibric acid delayed-release capsules should be initiated at a dose of 45 mg once daily in patients with mild to moderate renal impairment and should only be increased after evaluation of the effects on renal function and lipid levels at this dose. The use of fenofibric acid delayed-release capsules should be avoided in patients with severely impaired renal function [see Use in Specific Populations (8.6) and Clinical Pharmacology (12.3)].

2.5 Geriatric Patients

Dose selection for the elderly should be made on the basis of renal function [see Use in Specific Populations (8.5)].

3 DOSAGE FORMS AND STRENGTHS

Fenofibric Acid Delayed-Release Capsules are supplied as:

- 45 mg capsules with opaque caramel cap and opaque rich yellow body, imprinted with "YH" on cap and "120" on body in black ink.
- 135 mg capsules with opaque standard blue cap and opaque standard yellow body, imprinted with "YH" on cap and "121" on body in black ink.

4 CONTRAINDICATIONS

Fenofibric Acid Delayed-Release Capsules are contraindicated in:

- patients with severe renal impairment, including those receiving dialysis [see Clinical Pharmacology (12.3)].
- patients with active liver disease, including those with primary biliary cirrhosis and unexplained persistent liver function abnormalities [see Warnings and Precautions (5.2)].
- patients with preexisting gallbladder disease [see Warnings and Precautions (5.5)].
- nursing mothers [see Use in Specific Populations (8.2)].
- patients with hypersensitivity to fenofibric acid or fenofibrate [see Warnings and Precautions (5.9)].

5 WARNINGS AND PRECAUTIONS

5.1 Mortality and Coronary Heart Disease Morbidity

The effect of fenofibric acid delayed-release capsules on coronary heart disease morbidity and mortality and non-cardiovascular mortality has not been established. Because of similarities between fenofibric acid delayed-release capsules and fenofibrate, clofibrate, and gemfibrozil, the findings in the following large randomized, placebocontrolled clinical studies with these fibrate drugs may also apply to fenofibric acid delayed-release capsules.

The Action to Control Cardiovascular Risk in Diabetes Lipid (ACCORD Lipid) trial was a randomized placebo-controlled study of 5,518 patients with type 2 diabetes mellitus on background statin therapy treated with fenofibrate. The mean duration of follow-up was

4.7 years. Fenofibrate plus statin combination therapy showed a non-significant 8% relative risk reduction in the primary outcome of major adverse cardiovascular events (MACE), a composite of non-fatal myocardial infarction, non-fatal stroke, and cardiovascular disease death (hazard ratio [HR] 0.92, 95% CI 0.79 to 1.08) (p=0.32) as compared to statin monotherapy. In a gender subgroup analysis, the hazard ratio for MACE in men receiving combination therapy versus statin monotherapy was 0.82 (95% CI 0.69 to 0.99), and the hazard ratio for MACE in women receiving combination therapy versus statin monotherapy was 1.38 (95% CI 0.98 to 1.94) (interaction p=0.01). The clinical significance of this subgroup finding is unclear.

The Fenofibrate Intervention and Event Lowering in Diabetes (FIELD) study was a 5-year randomized, placebo-controlled study of 9,795 patients with type 2 diabetes mellitus treated with fenofibrate. Fenofibrate demonstrated a non-significant 11% relative reduction in the primary outcome of coronary heart disease events (hazard ratio [HR] 0.89, 95% CI 0.75 to 1.05, p=0.16) and a significant 11% reduction in the secondary outcome of total cardiovascular disease events (HR 0.89 [0.80 to 0.99], p=0.04). There was a non-significant 11% (HR 1.11 [0.95, 1.29], p=0.18) and 19% (HR 1.19 [0.90, 1.57], p=0.22) increase in total and coronary heart disease mortality, respectively, with fenofibrate as compared to placebo.

In the Coronary Drug Project, a large study of post-myocardial infarction patients treated for 5 years with clofibrate, there was no difference in mortality seen between the clofibrate group and the placebo group. There was, however, a difference in the rate of cholelithiasis and cholecystitis requiring surgery between the two groups (3.0% vs. 1.8%).

In a study conducted by the World Health Organization (WHO), 5,000 subjects without known coronary artery disease were treated with placebo or clofibrate for 5 years and followed for an additional one year. There was a statistically significant, higher ageadjusted all-cause mortality in the clofibrate group compared with the placebo group (5.70% vs. 3.96%, p=<0.01). Excess mortality was due to a 33% increase in noncardiovascular causes, including malignancy, postcholecystectomy complications, and pancreatitis. This appeared to confirm the higher risk of gallbladder disease seen in clofibrate-treated patients studied in the Coronary Drug Project.

The Helsinki Heart Study was a large (N=4,081) study of middle-aged men without a history of coronary artery disease. Subjects received either placebo or gemfibrozil for 5 years, with a 3.5 year open extension afterward. Total mortality was numerically higher in the gemfibrozil randomization group but did not achieve statistical significance (p=0.19, 95% confidence interval for relative risk G:P=0.91 to 1.64). Although cancer deaths trended higher in the gemfibrozil group (p=0.11), cancers (excluding basal cell carcinoma) were diagnosed with equal frequency in both study groups. Due to the limited size of the study, the relative risk of death from any cause was not shown to be different than that seen in the 9 year follow-up data from WHO study (RR=1.29). A secondary prevention component of the Helsinki Heart Study enrolled middle-aged men excluded from the primary prevention study because of known or suspected coronary heart disease. Subjects received gemfibrozil or placebo for 5 years. Although cardiac deaths trended higher in the gemfibrozil group, this was not statistically significant (hazard ratio 2.2, 95% confidence interval: 0.94 to 5.05).

5.2 Hepatotoxicity

Serious drug-induced liver injury (DILI), including liver transplantation and death, have been reported postmarketing with fenofibric acid delayed-release capsules. DILI has been reported within the first few weeks of treatment or after several months of therapy and in some cases has reversed with discontinuation of fenofibric acid delayedrelease capsules treatment. Patients with DILI have experienced signs and symptoms including dark urine, abnormal stool, jaundice, malaise, abdominal pain, myalgia, weight loss, pruritus, and nausea. Many patients had concurrent elevations of total bilirubin, serum alanine transaminase (ALT), and aspartate transaminase (AST). DILI has been characterized as hepatocellular, chronic active, and cholestatic hepatitis, and cirrhosis has occurred in association with chronic active hepatitis.

In clinical trials, fenofibric acid delayed-release capsules at a dose of 135 mg daily have been associated with increases in serum AST or ALT. The incidence of increases in transaminases observed with fenofibrate therapy may be dose related [see Adverse Reactions (6.1)].

Fenofibric acid delayed-release capsules are contraindicated in patients with active liver disease, including those with primary biliary cirrhosis and unexplained persistent liver function abnormalities [see Contraindications (4)]. Monitor patient's liver function, including serum ALT, AST, and total bilirubin, at baseline and periodically for the duration of therapy with fenofibric acid delayed-release capsules. Discontinue fenofibric acid delayed-release capsules if signs or symptoms of liver injury develop or if elevated enzyme levels persist (ALT or AST >3 times the upper limit of normal, or if accompanied by elevation of bilirubin). Do not restart fenofibric acid delayed-release capsules in these patients if there is no alternative explanation for the liver injury.

5.3 Myopathy and Rhabdomyolysis

Fibrates increase the risk of myositis or myopathy and have been associated with rhabdomyolysis. The risk for serious muscle toxicity appears to be increased in elderly patients and in patients with diabetes, renal failure, or hypothyroidism.

Myopathy should be considered in any patient with diffuse myalgias, muscle tenderness or weakness, and/or marked elevations of CPK levels. Patients should promptly report unexplained muscle pain, tenderness or weakness, particularly if accompanied by malaise or fever. CPK levels should be assessed in patients reporting these symptoms, and fenofibric acid delayed-release capsules should be discontinued if markedly elevated CPK levels occur or myopathy or myositis is suspected or diagnosed.

Data from observational studies suggest that the risk for rhabdomyolysis is increased when fibrates are co-administered with a statin.

Cases of myopathy, including rhabdomyolysis, have been reported with fenofibrates coadministered with colchicine, and caution should be exercised when prescribing fenofibrate with colchicine [see Drug Interactions (7.4)].

5.4 Serum Creatinine

Reversible elevations in serum creatinine have been reported in patients receiving fenofibric acid delayed-release capsules as well as patients receiving fenofibrate. In the pooled analysis of three 12-week, double-blind, controlled studies of fenofibric acid delayed-release capsules, increases in creatinine to >2 mg/dL occurred in 0.8% of patients treated with fenofibric acid delayed-release capsules without other lipid-altering

drugs. Elevations in serum creatinine were generally stable over time with no evidence for continued increases in serum creatinine with long-term therapy and tended to return to baseline following discontinuation of treatment. The clinical significance of these observations is unknown. Monitoring renal function in patients with renal impairment taking fenofibric acid delayed-release capsules is suggested. Renal monitoring should be considered for patients at risk for renal insufficiency, such as the elderly and those with diabetes.

5.5 Cholelithiasis

Fenofibric acid delayed-release capsules, like fenofibrate, clofibrate, and gemfibrozil, may increase cholesterol excretion into the bile, potentially leading to cholelithiasis. If cholelithiasis is suspected, gallbladder studies are indicated. Fenofibric acid delayedrelease capsules therapy should be discontinued if gallstones are found.

5.6 Coumarin Anticoagulants

Caution should be exercised when fenofibric acid delayed-release capsules are given in conjunction with oral coumarin anticoagulants. Fenofibric acid delayed-release capsules may potentiate the anticoagulant effects of these agents resulting in prolongation of the prothrombin time/International Normalized Ratio (PT/INR). Frequent monitoring of PT/INR and dose adjustment of the oral anticoagulant are recommended until the PT/INR has stabilized in order to prevent bleeding complications [see Drug Interactions (7.1)].

5.7 Pancreatitis

Pancreatitis has been reported in patients taking drugs of the fibrate class, including fenofibric acid delayed-release capsules. This occurrence may represent a failure of efficacy in patients with severe hypertriglyceridemia, a direct drug effect, or a secondary phenomenon mediated through biliary tract stone or sludge formation with obstruction of the common bile duct.

5.8 Hematological Changes

Mild to moderate hemoglobin, hematocrit, and white blood cell decreases have been observed in patients following initiation of fenofibric acid delayed-release capsules and fenofibrate therapy. However, these levels stabilize during long-term administration. Thrombocytopenia and agranulocytosis have been reported in individuals treated with fenofibrates. Periodic monitoring of red and white blood cell counts are recommended during the first 12 months of fenofibric acid delayed-release capsules administration.

5.9 Hypersensitivity Reactions

Acute Hypersensitivity

Anaphylaxis and angioedema have been reported postmarketing with fenofibrate. In some cases, reactions were life-threatening and required emergency treatment. If a patient develops signs or symptoms of an acute hypersensitivity reaction, advise them to seek immediate medical attention and discontinue fenofibrate.

Delayed Hypersensitivity

Severe cutaneous adverse drug reactions (SCAR), including Stevens-Johnson syndrome, toxic epidermal necrolysis, and Drug Reaction with Eosinophilia and Systemic Symptoms (DRESS), have been reported postmarketing, occurring days to weeks after initiation of fenofibrate. The cases of DRESS were associated with cutaneous reactions (such as rash or exfoliative dermatitis) and a combination of eosinophilia, fever, systemic organ involvement (renal, hepatic, or respiratory). Discontinue fenofibrate and treat patients appropriately if SCAR is suspected.

5.10 Venothromboembolic Disease

In the FIELD trial, pulmonary embolus (PE) and deep vein thrombosis (DVT) were observed at higher rates in the fenofibrate- than the placebo-treated group. Of 9,795 patients enrolled in FIELD, there were 4,900 in the placebo group and 4,895 in the fenofibrate group. For DVT, there were 48 events (1%) in the placebo group and 67 (1%) in the fenofibrate group (p=0.074); and for PE, there were 32 (0.7%) events in the placebo group and 53 (1%) in the fenofibrate group (p=0.022).

In the Coronary Drug Project, a higher proportion of the clofibrate group experienced definite or suspected fatal or nonfatal PE or thrombophlebitis than the placebo group (5.2% vs. 3.3% at five years; p<0.01).

5.11 Paradoxical Decreases in HDL Cholesterol Levels

There have been postmarketing and clinical trial reports of severe decreases in HDL cholesterol levels (as low as 2 mg/dL) occurring in diabetic and non-diabetic patients initiated on fibrate therapy. The decrease in HDL-C is mirrored by a decrease in apolipoprotein A1. This decrease has been reported to occur within 2 weeks to years after initiation of fibrate therapy. The HDL-C levels remain depressed until fibrate therapy has been withdrawn; the response to withdrawal of fibrate therapy is rapid and sustained. The clinical significance of this decrease in HDL-C is unknown. It is recommended that HDL-C levels be checked within the first few months after initiation of fibrate therapy should be withdrawn, and the HDL-C level monitored until it has returned to baseline, and fibrate therapy should not be re-initiated.

6 ADVERSE REACTIONS

The following serious adverse reactions are described below and elsewhere in the labeling:

- Mortality and coronary heart disease morbidity [see Warnings and Precautions (5.1)]
- Hepatoxicity [see Warnings and Precautions (5.2)]
- Pancreatitis [see Warnings and Precautions (5.7)]
- Hypersensitivity reactions [see Warnings and Precautions (5.9)]
- Venothromboembolic disease [see Warnings and Precautions (5.10)]

6.1 Clinical Trials Experience

Because clinical studies are conducted under widely varying conditions, adverse reaction rates observed in the clinical studies of a drug cannot be directly compared to rates in the clinical studies of another drug and may not reflect the rates observed in practice.

Fenofibric acid is the active metabolite of fenofibrate. Adverse events reported by 2% or more of patients treated with fenofibrate and greater than placebo during double-blind, placebo-controlled trials are listed in Table 1. Adverse events led to discontinuation of treatment in 5.0% of patients treated with fenofibrate and in 3.0% treated with placebo. Increases in liver tests were the most frequent events, causing discontinuation of fenofibrate treatment in 1.6% of patients in double-blind trials.

	. ,	the Double-Blind, Placebo-				
BODY SYSTEM Fenofibrate* Placebo						

BODY SYSTEM Adverse Event	Fenofibrate* (N=439)	Placebo (N=365)
BODY AS A WHOLE		
Abdominal Pain	4.6%	4.4%
Back Pain	3.4%	2.5%
Headache	3.2%	2.7%
DIGESTIVE		
Nausea	2.3%	1.9%
Constipation	2.1%	1.4%
INVESTIGATIONS		
Abnormal Liver Tests	7.5%	1.4%
Increased AST	3.4%	0.5%
Increased ALT	3.0%	1.6%
Increased Creatine Phosphokinase	3.0%	1.4%
RESPIRATORY		
Respiratory Disorder	6.2%	5.5%
Rhinitis	2.3%	1.1%
* Dosage equivalent to 135	mg fenofibric acid delayed-re	elease capsules

Urticaria was seen in 1.1% vs. 0%, and rash in 1.4% vs. 0.8% of fenofibrate and placebo patients respectively in controlled trials.

Clinical trials with fenofibric acid delayed-release capsules did not include a placebocontrol arm. However, the adverse event profile of fenofibric acid delayed-release capsules was generally consistent with that of fenofibrate. The following adverse events not listed above were reported in \geq 3% of patients taking fenofibric acid delayed-release capsules alone:

Gastrointestinal Disorders: Diarrhea, dyspepsia

General Disorders and Administration Site Conditions: Pain

Infections and Infestations: Nasopharyngitis, sinusitis, upper respiratory tract infection

Musculoskeletal and Connective Tissue Disorders: Arthralgia, myalgia, pain in extremity

Nervous System Disorders: Dizziness

Increases in Liver Enzymes

In a pooled analysis of three 12-week, double-blind, controlled studies of fenofibric acid delayed-release capsules, increases in ALT and AST >3 times the upper limit of normal on two consecutive occasions occurred in 1.9% and 0.2%, respectively, of patients receiving fenofibric acid delayed-release capsules 135 mg daily and placebo, without other lipid-altering drugs. In a pooled analysis of 10 placebo-controlled trials, increases to >3 times the upper limit of normal in ALT occurred in 5.3% of patients taking fenofibrate versus 1.1% of patients treated with placebo. In an 8-week study, the incidence of ALT or AST elevations \geq 3 times the upper limit of normal was 13% in patients receiving dosages equivalent to 90 mg to 135 mg fenofibric acid delayed-release capsules daily and was 0% in those receiving dosages equivalent to 45 mg or less fenofibric acid delayed-release capsules daily or placebo.

6.2 Postmarketing Experience

The following adverse reactions have been identified during postapproval use of fenofibrate. Because these reactions are reported voluntarily from a population of uncertain size, it is not always possible to reliably estimate their frequency or establish a causal relationship to drug exposure: rhabdomyolysis, pancreatitis, renal failure, muscle spasms, acute renal failure, hepatitis, cirrhosis, increased total bilirubin, anemia, asthenia, severely depressed HDL-cholesterol levels, and interstitial lung disease. Photosensitivity reactions to fenofibrate have occurred days to months after initiation; in some of these cases, patients reported a prior photosensitivity reaction to ketoprofen.

7 DRUG INTERACTIONS

7.1 Coumarin Anticoagulants

Potentiation of coumarin-type anticoagulant effect has been observed with prolongation of the PT/INR.

Caution should be exercised when oral coumarin anticoagulants are given in conjunction with fenofibric acid delayed-release capsules. The dosage of the anticoagulant should be reduced to maintain the PT/INR at the desired level to prevent bleeding complications. Frequent PT/INR determinations are advisable until it has been definitely determined that the PT/INR has stabilized [see Warnings and Precautions (5.6)].

7.2 Bile Acid Binding Resins

Since bile acid binding resins may bind other drugs given concurrently, patients should take fenofibric acid delayed-release capsules at least 1 hour before or 4 to 6 hours after a bile acid resin to avoid impeding its absorption.

7.3 Immunosuppressants

Immunosuppressants such as cyclosporine and tacrolimus can produce nephrotoxicity with decreases in creatinine clearance and rises in serum creatinine, and because renal excretion is the primary elimination route of drugs of the fibrate class including fenofibric acid delayed-release capsules, there is a risk that an interaction will lead to deterioration of renal function. The benefits and risks of using fenofibric acid delayed-release capsules with immunosuppressants and other potentially nephrotoxic agents should be carefully considered, and the lowest effective dose employed.

7.4 Colchicine

Cases of myopathy, including rhabdomyolysis, have been reported with fenofibrates coadministered with colchicine, and caution should be exercised when prescribing fenofibrate with colchicine.

8 USE IN SPECIFIC POPULATIONS

8.1 Pregnancy

Risk Summary

Limited available data with fenofibrate use in pregnant women are insufficient to determine a drug associated risk of major birth defects, miscarriage or adverse maternal or fetal outcomes. In animal reproduction studies, no evidence of embryo-fetal toxicity was observed with oral administration of fenofibrate in rats and rabbits during organogenesis at doses less than or equivalent to the maximum recommended clinical dose of 135 mg daily, based on body surface area (mg/m²). Adverse reproductive outcomes occurred at higher doses in the presence of maternal toxicity (see Data). Fenofibric acid delayed-release capsules should be used during pregnancy only if the potential benefit justifies the potential risk to the fetus.

The estimated background risk of major birth defects and miscarriage for the indicated population is unknown. In the U.S. general population, the estimated background risk of major birth defects and miscarriage in clinically recognized pregnancies is 2 to 4% and 15 to 20%, respectively.

Data

<u>Animal Data</u>

In pregnant rats given oral dietary doses of 14, 127, and 361 mg/kg/day from gestation day 6 to 15 during the period of organogenesis, no adverse developmental findings were observed at 14 mg/kg/day (less than the clinical exposure at the maximum recommended human dose [MRHD] of 300 mg fenofibrate daily, equivalent to 135 mg fenofibric acid delayed-release capsules daily, based on body surface area comparisons). Increased fetal skeletal malformations were observed at maternally toxic doses (361 mg/kg/day, corresponding to 12 times the clinical exposure at the MRHD) that significantly suppressed maternal body weight gain.

In pregnant rabbits given oral gavage doses of 15, 150, and 300 mg/kg/day from gestation day 6 to 18 during the period of organogenesis and allowed to deliver, no adverse developmental findings were observed at 15 mg/kg/day (a dose that approximates the clinical exposure at the MRHD, based on body surface area comparisons). Aborted litters were observed at maternally toxic doses (\geq 150 mg/kg/day, corresponding to \geq 10 times the clinical exposure at the MRHD) that suppressed maternal body weight gain.

In pregnant rats given oral dietary doses of 15, 75, and 300 mg/kg/day from gestation day 15 through lactation day 21 (weaning), no adverse developmental effects were observed at 15 mg/kg/day (less than the clinical exposure at the MRHD, based on body surface area comparisons), despite maternal toxicity (decreased weight gain). Postimplantation loss was observed at \geq 75 mg/kg/day (\geq 2 times the clinical exposure at the MRHD) in the presence of maternal toxicity (decreased weight gain). Decreased pup survival was noted at 300 mg/kg/day (10 times the clinical exposure at the MRHD), which was associated with decreased maternal body weight gain/maternal neglect.

8.2 Lactation

Risk Summary

There is no available information on the presence of fenofibrate in human milk, effects of the drug on the breastfed infant, or the effects on milk production. Fenofibrate is present in the milk of rats, and is therefore likely to be present in human milk. Because of the potential for serious adverse reactions in breastfed infants, such as disruption of infant lipid metabolism, women should not breastfeed during treatment with fenofibric acid delayed-release capsules and for 5 days after the final dose [see Contraindications (4)].

8.4 Pediatric Use

The safety and effectiveness of fenofibric acid delayed-release capsules in pediatric patients have not been established.

8.5 Geriatric Use

Fenofibric acid delayed-release capsules are substantially excreted by the kidney as fenofibric acid and fenofibric acid glucuronide, and the risk of adverse reactions to this drug may be greater in patients with impaired renal function. Fenofibric acid exposure is not influenced by age. Since elderly patients have a higher incidence of renal impairment, dose selection for the elderly should be made on the basis of renal function [see Dosage and Administration (2.5) and Clinical Pharmacology (12.3)]. Elderly patients with normal renal function should require no dose modifications. Consider monitoring renal function in elderly patients taking fenofibric acid delayed-release capsules.

8.6 Renal Impairment

The use of fenofibric acid delayed-release capsules should be avoided in patients who have severe renal impairment [see Contraindications (4)]. Dose reduction is required in patients with mild to moderate renal impairment [see Dosage and Administration (2.4) and Clinical Pharmacology (12.3)]. Monitoring renal function in patients with renal impairment is recommended.

8.7 Hepatic Impairment

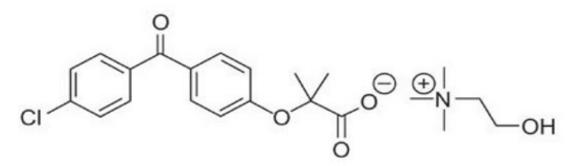
The use of fenofibric acid delayed-release capsules has not been evaluated in subjects with hepatic impairment [see Contraindications (4) and Clinical Pharmacology (12.3)].

10 OVERDOSAGE

There is no specific treatment for overdose with fenofibric acid delayed-release capsules. General supportive care of the patient is indicated, including monitoring of vital signs and observation of clinical status, should an overdose occur. If indicated, elimination of unabsorbed drug should be achieved by emesis or gastric lavage; usual precautions should be observed to maintain the airway. Because fenofibric acid delayed-release capsules are highly bound to plasma proteins, hemodialysis should not be considered.

11 DESCRIPTION

Fenofibric Acid Delayed-Release Capsules are a lipid regulating agent available as delayedrelease capsules for oral administration. Each delayed-release capsule contains choline fenofibrate, equivalent to 45 mg or 135 mg of fenofibric acid. The chemical name for choline fenofibrate is ethanaminium, 2hydroxy-N,N,N-trimethyl, 2-[4-(4chlorobenzoyl)phenoxy]-2-methylpropanoate (1:1) with the following structural formula:



The empirical formula is C $_{22}$ H $_{28}$ ClNO $_5$ and the molecular weight is 421.91. Choline fenofibrate is freely soluble in water. The melting point is approximately 210°C. Choline fenofibrate is a white to yellow powder, which is stable under ordinary conditions.

Each delayed-release capsule contains enteric coated pellets comprised of choline fenofibrate and the following inactive ingredients: ethylcellulose, hypromellose, methacrylic acid and ethyl acrylate copolymer, polysorbate 80, povidone, sodium chloride, sodium lauryl sulfate, sugar spheres, talc, and triethyl citrate.

The capsule shell contains FD&C blue no. 1 (135 mg), ferric oxide red (45 mg), ferric oxide yellow, gelatin, and titanium dioxide.

The capsules are printed with black ink containing ferrosoferric oxide, potassium hydroxide, and shellac.

12 CLINICAL PHARMACOLOGY

12.1 Mechanism of Action

The active moiety of fenofibric acid delayed-release capsules is fenofibric acid. The pharmacological effects of fenofibric acid in both animals and humans have been extensively studied through oral administration of fenofibrate.

The lipid-modifying effects of fenofibric acid seen in clinical practice have been explained in vivo in transgenic mice and in vitro in human hepatocyte cultures by the activation of peroxisome proliferator activated receptor α (PPAR α). Through this mechanism, fenofibric acid increases lipolysis and elimination of triglyceride-rich particles from plasma by activating lipoprotein lipase and reducing production of Apo CIII (an inhibitor of lipoprotein lipase activity).

Activation of PPAR α also induces an increase in the synthesis of HDL-C and Apo AI and AII.

12.3 Pharmacokinetics

Fenofibric acid delayed-release capsules contain fenofibric acid, which is the only circulating pharmacologically active moiety in plasma after oral administration of fenofibric acid delayed-release capsules. Fenofibric acid is also the circulating pharmacologically active moiety in plasma after oral administration of fenofibrate, the ester of fenofibric acid.

Plasma concentrations of fenofibric acid after administration of one 135 mg fenofibric acid delayed-release capsules are equivalent to those after one 200 mg capsule of micronized fenofibrate administered under fed conditions.

Absorption

Fenofibric acid is well absorbed throughout the gastrointestinal tract. The absolute bioavailability of fenofibric acid is approximately 81%.

Peak plasma levels of fenofibric acid occur within 4 to 5 hours after a single dose administration of fenofibric acid delayed-release capsules under fasting conditions.

Fenofibric acid exposure in plasma, as measured by C $_{max}$ and AUC, is not significantly different when a single 135 mg dose of fenofibric acid delayed-release capsules is administered under fasting or nonfasting conditions.

Distribution

Upon multiple dosing of fenofibric acid delayed-release capsules, fenofibric acid levels reach steady state within 8 days. Plasma concentrations of fenofibric acid at steady state are approximately slightly more than double those following a single dose. Serum protein binding is approximately 99% in normal and dyslipidemic subjects.

Metabolism

Fenofibric acid is primarily conjugated with glucuronic acid and then excreted in urine. A small amount of fenofibric acid is reduced at the carbonyl moiety to a benzhydrol metabolite which is, in turn, conjugated with glucuronic acid and excreted in urine.

In vivo metabolism data after fenofibrate administration indicate that fenofibric acid does not undergo oxidative metabolism (e.g., cytochrome P450) to a significant extent.

Elimination

After absorption, fenofibric acid delayed-release capsules are primarily excreted in the urine in the form of fenofibric acid and fenofibric acid glucuronide.

Fenofibric acid is eliminated with a half-life of approximately 20 hours, allowing once daily administration of fenofibric acid delayed-release capsules.

Specific Populations

Geriatrics

In five elderly volunteers 77 to 87 years of age, the oral clearance of fenofibric acid following a single oral dose of fenofibrate was 1.2 L/h, which compares to 1.1 L/h in young adults. This indicates that an equivalent dose of fenofibric acid delayed-release capsules can be used in elderly subjects with normal renal function, without increasing accumulation of the drug or metabolites [see Use in Specific Populations (8.5)].

Pediatrics

The pharmacokinetics of fenofibric acid delayed-release capsules has not been studied in pediatric populations.

<u>Gender</u>

No pharmacokinetic difference between males and females has been observed for fenofibric acid delayed-release capsules.

<u>Race</u>

The influence of race on the pharmacokinetics of fenofibric acid delayed-release capsules has not been studied; however, fenofibric acid is not metabolized by enzymes known for exhibiting inter-ethnic variability.

Renal Impairment

The pharmacokinetics of fenofibric acid was examined in patients with mild, moderate, and severe renal impairment. Patients with severe renal impairment (estimated glomerular filtration rate [eGFR] <30 mL/min/1.73m²) showed a 2.7-fold increase in exposure for fenofibric acid and increased accumulation of fenofibric acid during chronic dosing compared to that of healthy subjects. Patients with mild to moderate renal impairment (eGFR 30 to 59 mL/min/1.73m²) had similar exposure but an increase in the half-life for fenofibric acid compared to that of healthy subjects. Based on these findings, the use of fenofibric acid delayed-release capsules should be avoided in patients who have severe renal impairment and dose reduction is required in patients having mild to moderate renal impairment [*see Dosage and Administration (2.4)*].

Hepatic Impairment

No pharmacokinetic studies have been conducted in patients with hepatic impairment.

Drug-drug Interactions

In vitro studies using human liver microsomes indicate that fenofibric acid is not an inhibitor of cytochrome (CYP) P450 isoforms CYP3A4, CYP2D6, CYP2E1, or CYP1A2. It is a weak inhibitor of CYP2C8, CYP2C19, and CYP2A6, and mild-to-moderate inhibitor of CYP2C9 at therapeutic concentrations.

Comparison of atorvastatin exposures when atorvastatin (80 mg once daily for 10 days) is given in combination with fenofibric acid (fenofibric acid delayed-release capsules 135 mg once daily for 10 days) and ezetimibe (10 mg once daily for 10 days) versus when atorvastatin is given in combination with ezetimibe only (ezetimibe 10 mg once daily and atorvastatin, 80 mg once daily for 10 days): The C _{max} decreased by 1% for atorvastatin and ortho-hydroxy-atorvastatin and increased by 2% for parahydroxyatorvastatin. The AUC decreased 6% and 9% for atorvastatin and orthohydroxy-atorvastatin, respectively, and did not change for para-hydroxy-atorvastatin.

Comparison of ezetimibe exposures when ezetimibe (10 mg once daily for 10 days) is given in combination with fenofibric acid (fenofibric acid delayed-release capsules 135 mg once daily for 10 days) and atorvastatin (80 mg once daily for 10 days) versus when ezetimibe is given in combination with atorvastatin only (ezetimibe 10 mg once daily and atorvastatin, 80 mg once daily for 10 days): The C _{max} increased by 26% and 7% for total and free ezetimibe, respectively. The AUC increased by 27% and 12% for total and free ezetimibe, respectively.

Table 2 describes the effects of co-administered drugs on fenofibric acid systemic

Table 2. Effects of Co-Administered Drugs on Fenofibric Acid SystemicExposure from Fenofibric Acid Delayed-Release Capsules or FenofibrateAdministration

Co- Administered Drug	Dosage Regimen of Co-Administered Drug	Dosage Regimen of Fenofibric Acid Delayed- Release Capsules or Fenofibrate		-
			AUC	С
Lipid-lowering a	lants			max
Rosuvastatin	40 mg once daily for 10 days	Fenofibric acid delayed-release capsules 135 mg once daily for 10 days	↓2%	↓2%
Atorvastatin	20 mg once daily for 10 days	Fenofibrate 160 mg ¹ once daily for 10 days	↓2%	↓4%
Atorvastatin + ezetimibe	Atorvastatin, 80 mg once daily and ezetimibe, 10 mg once daily for 10 days	Fenofibric acid delayed-release capsules 135 mg once daily for 10 days	15%	15%
Pravastatin	40 mg as a single dose	Fenofibrate 3 x 67 mg ² as a single dose	↓1%	↓2%
Fluvastatin	40 mg as a single dose	Fenofibrate 160 mg ¹ as a single dose	↓2%	↓10%
Simvastatin	80 mg once daily for 7 days	Fenofibrate 160 mg ¹ once daily for 7 days	↓5%	↓11%
Anti-diabetic ag	ents			
Glimepiride	1 mg as a single dose	Fenofibrate 145 mg ¹ once daily for 10 days	1%	↓1%
Metformin	850 mg 3 times daily for 10 days	Fenofibrate 54 mg ¹ 3 times daily for 10 days	↓9%	↓6%
Rosiglitazone	8 mg once daily for 5 days	Fenofibrate 145 mg ¹ once daily for 14 days	10%	13%
Gastrointestinal	agents			
Omeprazole	40 mg once daily for 5 days	Fenofibric acid delayed-release capsules 135 mg as a single dose fasting	16%	17%
Omeprazole	40 mg once daily for 5 days	Fenofibric acid delayed-release capsules 135 mg as a single dose with food	↑4%	↓2%
	brate) oral tablet brate) oral micronized capsu	lle		

Table 3. Effects of Fenofibric Acid Delayed-Release Capsules or FenofibrateCo-Administration on Systemic Exposure of Other Drugs

Dosage Regimen of Fenofibric Acid Delayed-Release Capsules or Fenofibrate	Dosage Regimen of Co-Administered Drug	Change in Co-Administered Drug Exposure		
		Analyte	AUC	C max
Lipid-lowering agents				
Fenofibric acid delayed- release capsules 135 mg once daily for 10 days	Rosuvastatin, 40 mg once daily for 10 days	Rosuvastatin	16%	120%
Fenofibrate 160 mg ¹ once daily for 10 days	Atorvastatin, 20 mg once daily for 10 days	Atorvastatin	↓17%	0%
Fenofibrate 3 x 67 mg ² as a single dose	Pravastatin, 40 mg as a single dose	Pravastatin	13%	13%
		3α-Hydroxyl-iso- pravastatin	126%	129%
Fenofibrate 160 mg ¹ as a single dose	Fluvastatin, 40 mg as a single dose	(+)-3R, 5S- Fluvastatin	15%	16%
Fenofibrate 160 mg ¹ once daily for 7 days	Simvastatin, 80 mg once daily for 7 days	Simvastatin acid	↓36%	↓11%
		Simvastatin	↓11%	↓17%
		Active HMG-CoA Inhibitors	↓12%	↓1%
		Total HMG-CoA Inhibitors	↓8%	↓10%
Anti-diabetic agents		· ·		
Fenofibrate 145 mg ¹ once daily for 10 days	Glimepiride, 1 mg as a single dose	Glimepiride	135%	18%
Fenofibrate 54 mg ¹ 3 times daily for 10 days	Metformin, 850 mg 3 times daily for 10 days	Metformin	13%	16%
Fenofibrate 145 mg ¹ once daily for 14 days	Rosiglitazone, 8 mg once daily for 5 days	Rosiglitazone	16%	↓1%
 ¹ TriCor (fenofibrate) oral ² TriCor (fenofibrate) oral 		·		·

13 NONCLINICAL TOXICOLOGY

13.1 Carcinogenesis, Mutagenesis, Impairment of Fertility

Fenofibric acid

No carcinogenicity and fertility studies have been conducted with choline fenofibrate or fenofibric acid. However, because fenofibrate is rapidly converted to its active metabolite, fenofibric acid, either during or immediately following absorption both in animals and humans, studies conducted with fenofibrate are relevant for the assessment of the toxicity profile of fenofibric acid. A similar toxicity spectrum is expected after treatment with either fenofibric acid delayed-release capsules or fenofibrate.

Fenofibrate

Two dietary carcinogenicity studies have been conducted in rats with fenofibrate. In the first 24month study, Wistar rats were dosed with fenofibrate at 10, 45, and 200 mg/kg/day, approximately 0.3, 1, and 6 times the maximum recommended human dose (MRHD) of 300 mg fenofibrate daily, equivalent to 135 mg fenofibric acid delayed-release capsules daily, based on body surface area comparisons. At a dose of 200 mg/kg/day (at 6 times the MRHD), the incidence of liver carcinomas was significantly increased in both sexes. A statistically significant increase in pancreatic carcinomas was observed in males at 1 and 6 times the MRHD; an increase in pancreatic adenomas and benign testicular interstitial cell tumors was observed at 6 times the MRHD in males. In a second 24-month rat carcinogenicity study in a different strain of rats (Sprague-Dawley), doses of 10 and 60 mg/kg/day (0.3 and 2 times the MRHD) produced significant increases in the incidence of pancreatic acinar adenomas in both sexes and increases in testicular interstitial cell tumors in males at 2 times the MRHD.

A 117-week carcinogenicity study was conducted in rats comparing three drugs: fenofibrate 10 and 60 mg/kg/day (0.3 and 2 times the MRHD, based on body surface area comparisons), clofibrate (400 mg/kg/day; 2 times the human dose), and gemfibrozil (250 mg/kg/day; 2 times the human dose, based on mg/m² surface area). Fenofibrate increased pancreatic acinar adenomas in both sexes. Clofibrate increased hepatocellular carcinoma and pancreatic acinar adenomas in males and hepatic neoplastic nodules in females. Gemfibrozil increased hepatic neoplastic nodules in males and females, while all three drugs increased testicular interstitial cell tumors in males.

In a 21-month study in CF-1 mice, fenofibrate 10, 45, and 200 mg/kg/day (approximately 0.2, 1, and 3 times the MRHD, based on body surface area comparisons) significantly increased the liver carcinomas in both sexes at 3 times the MRHD. In a second 18-month study at 10, 60, and 200 mg/kg/day, fenofibrate significantly increased the liver carcinomas in male mice and liver adenomas in female mice at 3 times the MRHD.

Electron microscopy studies have demonstrated peroxisomal proliferation following fenofibrate administration to the rat. An adequate study to test for peroxisome proliferation in humans has not been done, but changes in peroxisome morphology and numbers have been observed in humans after treatment with other members of the fibrate class when liver biopsies were compared before and after treatment in the same individual.

Fenofibrate has been demonstrated to be devoid of mutagenic potential in the following tests: Ames, mouse lymphoma, chromosomal aberration and unscheduled DNA synthesis in primary rat hepatocytes.

In fertility studies rats were given oral dietary doses of fenofibrate, males received 61 days prior to mating and females 15 days prior to mating through weaning which resulted in no adverse effect on fertility at doses up to 300 mg/kg/day (10 times the MRHD, based on body surface area comparisons).

14 CLINICAL STUDIES

14.1 Severe Hypertriglyceridemia

The effects of fenofibrate on serum triglycerides were studied in two randomized, double-blind, placebo-controlled clinical trials of 147 hypertriglyceridemic patients. Patients were treated for eight weeks under protocols that differed only in that one entered patients with baseline TG levels of 500 to 1,500 mg/dL, and the other TG levels of 350 to 500 mg/dL. In patients with hypertriglyceridemia and normal cholesterolemia with or without hyperchylomicronemia, treatment with fenofibrate at dosages equivalent to 135 mg once daily of fenofibric acid delayed-release capsules decreased primarily VLDL-TG and VLDL-C. Treatment of patients with elevated TG often results in an increase of LDL-C (Table 4).

Study 1		Pl	acebo			Fen	ofibrate	
Baseline TG levels	Ν	Baseline Mean	Endpoint Mean	Mean %	Ν	Baseline Mean	Endpoint Mean	Mean % Change
350 to 499 mg/dL		(mg/dL)	(mg/dL)	Change		(mg/dL)	(mg/dL)	
Triglycerides	28	449	450	-0.5	27	432	223	-46.2*
VLDL Triglycerides	19	367	350	2.7	19	350	178	-44.1*
Total Cholesterol	28	255	261	2.8	27	252	227	-9.1*
HDL Cholesterol	28	35	36	4	27	34	40	19.6*
LDL Cholesterol	28	120	129	12	27	128	137	14.5
VLDL Cholesterol	27	99	99	5.8	27	92	46	-44.7*
Study 2		Pl	acebo		Fenofibrate			
Baseline TG	Ν	Baseline	Endpoint	Mean	Ν	Baseline	Endpoint	Mean %
levels 500 to		Mean	Mean	%		Mean	Mean	Change
1500 mg/dL		(mg/dL)	(mg/dL)	Change		(mg/dL)	(mg/dL)	
Triglycerides	44	710	750	7.2	48	726	308	-54.5*
VLDL Triglycerides	29	537	571	18.7	33	543	205	-50.6*
Total Cholesterol	44	272	271	0.4	48	261	223	-13.8*
HDL Cholesterol	44	27	28	5.0	48	30	36	22.9*
LDL Cholesterol	42	100	90	-4.2	45	103	131	45.0*
VLDL Cholesterol	42	137	142	11.0	45	126	54	-49.4*
* = p<0.05 vs. Pla	cebo							

Table 4. Effects of	f Fenofibrate in	Patients With	Severe Hyper	trialvceridemia

14.2 Primary Hypercholesterolemia (Heterozygous Familial and Nonfamilial) and Mixed Dyslipidemia

The effects of fenofibrate at a dose equivalent to fenofibric acid delayed-release capsules 135 mg once daily were assessed from four randomized, placebo-controlled, doubleblind, parallel-group studies including patients with the following mean baseline lipid values: Total-C 306.9 mg/dL; LDL-C 213.8 mg/dL; HDL-C 52.3 mg/dL; and triglycerides 191.0 mg/dL. Fenofibrate therapy lowered LDL-C, Total-C, and the LDL-C/HDL-C ratio. Fenofibrate therapy also lowered triglycerides and raised HDL-C (Table 5).

Table 5. Mean Percent Change in Lipid Parameters at End of Treatment[†]

Treatment Group	Total-C (mg/dL)	LDL-C (mg/dL)	HDL-C (mg/dL)	TG (mg/dL)
Pooled Cohort				
Mean baseline lipid values (n=646)	306.9	213.8	52.3	191.0
All Fenofibrate (n=361)	-18.7%*	-20.6%*	+11.0%*	-28.9%*
Placebo (n=285)	-0.4%	-2.2%	+0.7%	+7.7%
Baseline LDL-C>160 mg/dL and				
TG<150 mg/dL				
Mean baseline lipid values (n=334)	307.7	227.7	58.1	101.7
All Fenofibrate (n=193)	-22.4%*	-31.4%*	+9.8%*	-23.5%*
Placebo (n=141)	+0.2%	-2.2%	+2.6%	+11.7%
Baseline LDL-C>160 mg/dL and				
TG≥150 mg/dL				
Mean baseline lipid values (n=242)	312.8	219.8	46.7	231.9
All Fenofibrate (n=126)	-16.8%*	-20.1%*	+14.6%*	-35.9%*
Placebo (n=116)	-3.0%	-6.6%	+2.3%	+0.9%
 Duration of study treatment p =<0.05 vs. Placebo 			10 /0	

In a subset of the subjects, measurements of Apo B were conducted. Fenofibrate treatment significantly reduced Apo B from baseline to endpoint as compared with placebo (-25.1% vs. 2.4%, p<0.0001, n=213 and 143, respectively).

16 HOW SUPPLIED/STORAGE AND HANDLING

Fenofibric Acid Delayed-Release Capsules 45 mg:

Opaque caramel cap and opaque rich yellow body, imprinted with "YH" on cap and "120" on body in black ink.

NDC 70436-168-06, bottle of 90 capsules with child-resistant closure NDC 70436-168-03, bottle of 1,000 capsules

Fenofibric Acid Delayed-Release Capsules 135 mg:

Opaque standard blue cap and opaque standard yellow body, imprinted with "YH" on cap and "121" on body in black ink.

NDC 70436-169-06, bottle of 90 capsules with child-resistant closure NDC 70436-169-02, bottle of 500 capsules

Store at 25°C (77°F); excursions permitted to 15° to 30°C (59° to 86°F) [See USP controlled room temperature]. Keep out of the reach of children. Protect from moisture.

17 PATIENT COUNSELING INFORMATION

Patient Counseling

Patients should be advised:

- of the potential benefits and risks of fenofibric acid delayed-release capsules.
- not to use fenofibric acid delayed-release capsules if there is a known hypersensitivity to fenofibrate or fenofibric acid.
- of medications that should not be taken in combination with fenofibric acid delayedrelease capsules.
- that if they are taking coumarin anticoagulants, fenofibric acid delayed-release capsules may increase their anti-coagulant effect, and increased monitoring may be necessary.
- to continue to follow an appropriate lipid-modifying diet while taking fenofibric acid delayed-release capsules.
- to take fenofibric acid delayed-release capsules once daily, without regard to food, at the prescribed dose, swallowing each capsule whole.
- to return to their physician's office for routine monitoring.
- to inform their physician of all medications, supplements, and herbal preparations they are taking and any change to their medical condition. Patients should also be advised to inform their physicians prescribing a new medication that they are taking fenofibric acid delayed-release capsules.
- to inform their physician of symptoms of liver injury (e.g., jaundice, abdominal pain, nausea, malaise, dark urine, abnormal stool, pruritus); any muscle pain, tenderness, or weakness; or any other new symptoms.
- not to breastfeed during treatment with fenofibric acid delayed-release capsules and for 5 days after the final dose.

Manufactured by:

Yichang Humanwell Oral Solid Dosage Plant Yichang, Hubei, China 443112

Distributed by:

Slate Run Pharmaceuticals, LLC Columbus, Ohio 43215

Rev. 01/2022

NDC 70436-168-06 Fenofibric Acid Delayed-Release Capsules 45 mg*

Dispense Medication Guide (see package insert) with product.

90 Capsules

Rx only



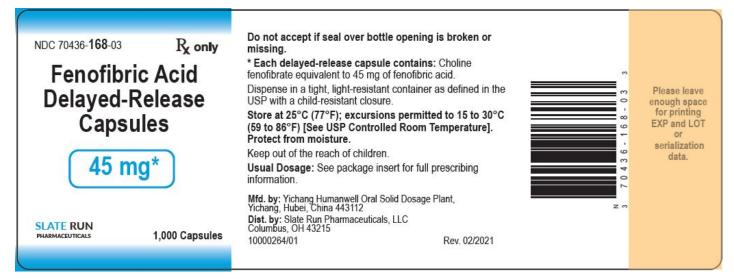
NDC 70436-168-03

Fenofibric Acid Delayed-Release Capsules 45 mg*

Dispense Medication Guide (see package insert) with product.

1,000 Capsules

Rx only



NDC 70436-169-06

Fenofibric Acid Delayed-Release Capsules 135 mg*

Dispense Medication Guide (see package insert) with product.

90 Capsules

Rx only



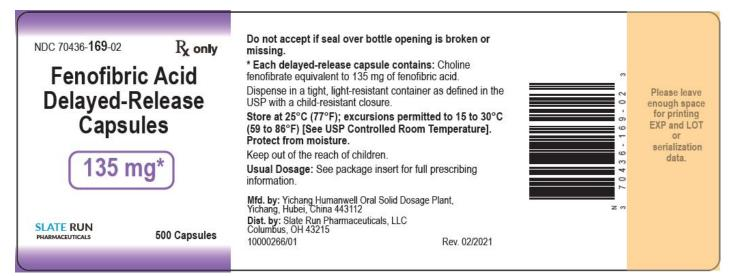
NDC 70436-169-02

Fenofibric Acid Delayed-Release Capsules 135 mg*

Dispense Medication Guide (see package insert) with product.

500 Capsules

Rx only



FENOFIBRIC ACID fenofibric acid capsule, delayed release						
Product Information						
Product Type	HUMAN PRESCRIPTION DRUG	Item Code (Source)	NDC:70436-168			
Route of Administration	ORAL					
Active Ingredient/Active	Moiety					

	Ingredient Name	Basi	is of Strength	Strength
FENOFIBRIC A	CID (UNII: BGF9MN2HU1) (FENOFIBRIC ACID - UNII:BGF9MN2H	HU1) FENO	FIBRIC ACID	45 mg
nactive In	gredients			
	Ingredient Name			Strength
-	III: FZ989GH94E)			
	RIDE (UNII: 451W47IQ8X) OSES (UNII: 7Z8S9VYZ4B)			
	SES (UNII: 30XW29V3WO)			
TALC (UNII: 75				
	RATE (UNII: 8Z96QXD6UM)			
	ACID - ETHYL ACRYLATE COPOLYMER (1:1) TYPE A (UI	NII: NX76LV5T	⁻ 8J)	
OLYSORBATI	80 (UNII: 60ZP39ZG8H)			
ODIUM LAUR	YL SULFATE (UNII: 368GB5141J)			
GELATIN (UNII:	2G86QN327L)			
TITANIUM DIO	XIDE (UNII: 15FIX9V2JP)			
	YELLOW (UNII: EX43802MRT)			
ERRIC OXIDE	RED (UNII: 1K09F3G675)			
POTASSIUM H	YDROXIDE (UNII: WZH3C48M4T)			
POTASSIUM H				
POTASSIUM H FERROSOFERI	YDROXIDE (UNII: WZH3C48M4T) RIC OXIDE (UNII: XM0M87F357)			
POTASSIUM H FERROSOFERI Product C h	YDROXIDE (UNII: WZH3C48M4T) RIC OXIDE (UNII: XM0M87F357) aracteristics		Score	no score
POTASSIUM H FERROSOFERI Product Ch Color r	YDROXIDE (UNII: WZH3C48M4T) RIC OXIDE (UNII: XM0M87F357) Haracteristics ed (Opaque caramel cap) , yellow (opaque rich yellow body)		Score	no score 16mm
POTASSIUM H FERROSOFERI Product Ch Color r Shape C	YDROXIDE (UNII: WZH3C48M4T) RIC OXIDE (UNII: XM0M87F357) aracteristics	5	Size	16mm
POTASSIUM H FERROSOFERI Product Ch Color r Shape C Flavor	YDROXIDE (UNII: WZH3C48M4T) RIC OXIDE (UNII: XM0M87F357) Haracteristics ed (Opaque caramel cap) , yellow (opaque rich yellow body)	5		
POTASSIUM H FERROSOFERI Product Ch Color r Shape C Flavor	YDROXIDE (UNII: WZH3C48M4T) RIC OXIDE (UNII: XM0M87F357) Haracteristics ed (Opaque caramel cap) , yellow (opaque rich yellow body)	5	Size	16mm
POTASSIUM H ERROSOFERI Product Ch Color r Shape C Flavor	YDROXIDE (UNII: WZH3C48M4T) RIC OXIDE (UNII: XM0M87F357) Haracteristics ed (Opaque caramel cap) , yellow (opaque rich yellow body)	5	Size	16mm
POTASSIUM H ERROSOFERI Product Ch Color r Shape C Flavor Contains	YDROXIDE (UNII: WZH3C48M4T) RIC OXIDE (UNII: XM0M87F357) Haracteristics ed (Opaque caramel cap) , yellow (opaque rich yellow body)	5	Size	16mm
POTASSIUM H FERROSOFERI Product Ch Color r Shape C Flavor Contains Packaging	YDROXIDE (UNII: WZH3C48M4T) RIC OXIDE (UNII: XM0M87F357) Aaracteristics ed (Opaque caramel cap) , yellow (opaque rich yellow body) APSULE	5	Size Imprint Code cart Market	16mm
POTASSIUM H ERROSOFERI Product Ch Color r Shape C Flavor Contains Packaging Htem Coo	YDROXIDE (UNII: WZ H3C48M4T) RIC OXIDE (UNII: XM0M87F357) maracteristics ed (Opaque caramel cap) , yellow (opaque rich yellow body) CAPSULE de Package Description Ma 68 90 in 1 BOTTLE: Type 0: Not a Combination	s rketing St	Size Imprint Code cart Market	16mm YH;120
Potassium H ERROSOFERI Color r Shape C Flavor Contains Packaging Item Coo NDC: 70436-1 06	YDROXIDE (UNII: WZ H3C48M4T) RIC OXIDE (UNII: XM0M87F357) haracteristics ed (Opaque caramel cap) , yellow (opaque rich yellow body) CAPSULE de Package Description Ma 168- 90 in 1 BOTTLE; Type 0: Not a Combination Product 04/11	arketing St Date	Size Imprint Code cart Market	16mm YH;120
POTASSIUM H FERROSOFERI Color r Shape C Flavor Contains Packaging I tem Cod 06 NDC:70436-3	YDROXIDE (UNII: WZ H3C48M4T) RIC OXIDE (UNII: XM0M87F357) haracteristics ed (Opaque caramel cap) , yellow (opaque rich yellow body) CAPSULE de Package Description L68- 90 in 1 BOTTLE; Type 0: Not a Combination Product 04/11 L68- 1000 in 1 BOTTLE; Type 0: Not a Combination 04/11	arketing St Date	Size Imprint Code cart Market	16mm YH;120
Potassium H Ferrosoferi Color r Shape C Flavor Contains Peckaging I ltem Coo 1 NDC:70436-3 03	YDROXIDE (UNII: WZ H3C48M4T) RIC OXIDE (UNII: XM0M87F357) haracteristics ed (Opaque caramel cap) , yellow (opaque rich yellow body) CAPSULE de Package Description L68- 90 in 1 BOTTLE; Type 0: Not a Combination Product 04/11 L68- 1000 in 1 BOTTLE; Type 0: Not a Combination 04/11	arketing St Date	Size Imprint Code cart Market	16mm YH;120
FERROSOFERI	YDROXIDE (UNII: WZ H3C48M4T) RIC OXIDE (UNII: XM0M87F357) Maracteristics ed (Opaque caramel cap) , yellow (opaque rich yellow body) CAPSULE Maracteristics Maracteristics ed (Opaque caramel cap) , yellow (opaque rich yellow body) CAPSULE Maracteristics	arketing St Date	Size Imprint Code Cart Market D	16mm YH;120
Potassium H Ferrosoferi Color r Shape C Flavor Contains Packaging I ltem Coo 1 NDC:70436-3 06 2 NDC:70436-3 03	YDROXIDE (UNII: WZ H3C48M4T) RIC OXIDE (UNII: XM0M87F357) maracteristics ed (Opaque caramel cap) , yellow (opaque rich yellow body) CAPSULE de Package Description Ma l68- 90 in 1 BOTTLE; Type 0: Not a Combination Product 04/11 l68- 1000 in 1 BOTTLE; Type 0: Not a Combination Product 04/11 l68- 1000 in 1 BOTTLE; Type 0: Not a Combination Product 04/11 Mark Mark Mark Mark Mark Mark L68- 90 in 1 BOTTLE; Type 0: Not a Combination Product 04/11 Mark Mark Mark Mark Mark Mark Mark Mark L68- 1000 in 1 BOTTLE; Type 0: Not a Combination Product 04/11 Mark Mark Mark Mark Mark Mark Mark Mark Mark Mark Mark Mark Mark	arketing St Date 1/2022 1/2022	Size Imprint Code Cart Market D	16mm YH;120

FENOFIBRIC ACID

fenofibric acid capsule, delayed release

Produe	t Infor	mation					
Product	туре		HUMAN PRESCRIPTION DRUG	ltem Cod	e (Source)	NDC:70	436-169
Route o	of Admini	stration	ORAL				
Active	Ingredi	ent/Active	Moiety				
	-	Ing	redient Name		Basis of S	trength	Strengt
FENOFIB	RIC ACID	(UNII: BGF9MI	V2HU1) (FENOFIBRIC ACID - UNII:B	GF9MN2HU1)	FENOFIBRIC A	ACID 1	.35 mg
Inactiv	e Ingre	dients					
			Ingredient Name			S	trengt
		Z989GH94E)					
		E (UNII: 451₩	· · ·				
		S (UNII: 7Z8S					
		(UNII: 3NXW29	V3WO)				
-	III: 7SEV7J4						
		E (UNII: 8Z96C					
			CRYLATE COPOLYMER (1:1) TY		/6LV518J)		
	(UNII: 2G8		: 368GB5141J)				
		E (UNII: 15FIX9	(/2IP)				
		LOW (UNII: E					
		(UNII: H3R47k					
		(0100000000000000000000000000000000000					
			NZH3C48M4T)				
		OXIDE (UNII: X					
Produc	t Chara	acteristics					
Color	blue (O	paque standa	rd blue cap) , yellow (Opaque sta	ndard yellow b	ody) Sco	re	no scor
Shape	CAPSU	LE			Size	3	22mm
Flavor					Imp	rint Code	YH;121
Contain	s						
Packa	ging						
# Iten	n Code	Pa	ckage Description	Marketi Da	-	Marketi Da	-
• 06		Product	LE; Type 0: Not a Combination	04/11/2022			
2 NDC:7	0436-169-	500 in 1 BOT Product	TLE; Type 0: Not a Combination	04/11/2022			
Mark	eting	Informa	tion				
			ation Number or Monograp		ting Start	Market	

Category	Citation	Date	Date
ANDA	ANDA212562	04/11/2022	

Labeler - Slate Run Pharmaceuticals, LLC (039452765)

Registrant - Yichang Humanwell Pharmaceutical Co., Ltd (527225336)

Establishment			
Name	Address	ID/FEI	Busines

Name	Address	ΙΔ/ΓΕΙ	business operations
Yichang Humanwell Oral Solid Dosage Plant		421371958	manufacture(70436-168, 70436-169)

Revised: 12/2023

Slate Run Pharmaceuticals, LLC