LEUCOVORIN CALCIUM- leucovorin calcium injection, powder, lyophilized, for solution

Hikma Pharmaceuticals USA Inc.

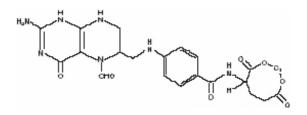
Leucovorin Calcium For Injection, USP

Rx Only

DESCRIPTION

Leucovorin is one of several active, chemically reduced derivatives of folic acid. It is useful as an antidote to drugs which act as folic acid antagonists.

Also known as folinic acid, Citrovorum factor, or 5-formyl-5,6,7,8-tetrahydrofolic acid, this compound has the chemical designation of Calcium *N*-[p-[[[(6*RS*)-2-amino-5-formyl-5,6,7,8-tetrahydro-4-hydroxy-6-pteridinyl]methyl]amino]benzoyl]-L-glutamate (1:1). The structural formula of leucovorin calcium is:



C₂₀H₂₁CaN₇O₇

M.W.=511.51

Leucovorin Calcium for Injection, USP is a sterile product indicated for intramuscular (IM) or intravenous (IV) administration and is supplied in 50 mg, 100 mg, 200 mg, and 350 mg vials.

Each 50 mg vial of Leucovorin Calcium for Injection, USP, when reconstituted with 5 mL of sterile diluent, contains leucovorin (as the calcium salt) 10 mg/mL.

Each 100 mg vial of Leucovorin Calcium for Injection, USP, when reconstituted with 10 mL of sterile diluent, contains leucovorin (as the calcium salt) 10 mg/mL.

Each 200 mg vial of Leucovorin Calcium for Injection, USP, when reconstituted with 20 mL of sterile diluent, contains leucovorin (as the calcium salt) 10 mg/mL.

Each 350 mg vial of Leucovorin Calcium for Injection, USP, when reconstituted with 17.5 mL of sterile diluent, contains leucovorin (as the calcium salt) 20 mg/mL.

In each dosage form, one milligram of leucovorin calcium, USP contains 0.002 mmol of leucovorin and 0.002 mmol of calcium.

These lyophilized products contain no preservative. The inactive ingredient is Sodium Chloride, added to adjust tonicity. Sodium hydroxide and/or hydrochloric acid may be added for pH adjustment. pH adjusted to 7.0 to 8.5. Reconstitute with Bacteriostatic Water for Injection, which contains benzyl alcohol (see WARNINGS section), or with

CLINICAL PHARMACOLOGY

Leucovorin is a mixture of the diastereoisomers of the 5-formyl derivative of tetrahydrofolic acid (THF). The biologically active compound of the mixture is the (-)-*l*-isomer, known as Citrovorum factor or (-)-folinic acid. Leucovorin does not require reduction by the enzyme dihydrofolate reductase in order to participate in reactions utilizing folates as a source of "one-carbon" moieties. *l*-Leucovorin (*l*-5-formyltetrahydrofolate) is rapidly metabolized (via 5, 10-methenyltetrahydrofolate then 5, 10-methylenetetrahydrofolate) to *l*,5-methyltetrahydrofolate. *l*,5-Methyltetrahydrofolate can in turn be metabolized via other pathways back to 5,10-methylenetetrahydrofolate, which is converted to 5-methyltetrahydrofolate by an irreversible, enzyme catalyzed reduction using the cofactors FADH₂ and NADPH.

Administration of leucovorin can counteract the therapeutic and toxic effects of folic acid antagonists such as methotrexate, which act by inhibiting dihydrofolate reductase.

In contrast, leucovorin can enhance the therapeutic and toxic effects of fluoropyrimidines used in cancer therapy, such as 5-fluorouracil. Concurrent administration of leucovorin does not appear to alter the plasma pharmacokinetics of 5-fluorouracil. 5-Fluorouracil is metabolized to fluorodeoxyuridylic acid, which binds to and inhibits the enzyme thymidylate synthase (an enzyme important in DNA repair and replication).

Leucovorin is readily converted to another reduced folate, 5,10methylenetetrahydrofolate, which acts to stabilize the binding of fluorodeoxyridylic acid to thymidylate synthase and thereby enhances the inhibition of this enzyme.

The pharmacokinetics after intravenous, intramuscular and oral administration of a 25 mg dose of leucovorin were studied in male volunteers. After intravenous administration, serum total reduced folates (as measured by *Lactobacillus casei* assay) reached a mean peak of 1259 ng/mL (range 897 to 1625). The mean time to peak was 10 minutes. This initial rise in total reduced folates was primarily due to the parent compound 5-formyl-THF (measured by *Streptococcus faecalis* assay) which rose to 1206 ng/mL at 10 minutes. A sharp drop in parent compound followed and coincided with the appearance of the active metabolite 5-methyl-THF which became the predominant circulating form of the drug.

The mean peak of 5-methyl-THF was 258 ng/mL and occurred at 1.3 hours. The terminal half-life for total reduced folates was 6.2 hours. The area under the concentration versus time curves (AUCs) for *l*-leucovorin, *d*-leucovorin and 5-methyltetrahydrofolate were 28.4 \pm 3.5, 956 \pm 97 and 129 \pm 12 (mg/min/L \pm S.E.). When a higher dose of *d*,*l*-leucovorin (200 mg/m²) was used, similar results were obtained. The d-isomer persisted in plasma at concentrations greatly exceeding those of the *l*-isomer.

After intramuscular injection, the mean peak of serum total reduced folates was 436 ng/mL (range 240 to 725) and occurred at 52 minutes. Similar to IV administration, the initial sharp rise was due to the parent compound. The mean peak of 5-formyl-THF was 360 ng/mL and occurred at 28 minutes. The level of the metabolite 5-methyl-THF increased subsequently over time until at 1.5 hours it represented 50% of the circulating total folates. The mean peak of 5-methyl-THF was 226 ng/mL at 2.8 hours. The terminal

half-life of total reduced folates was 6.2 hours. There was no difference of statistical significance between IM and IV administration in the AUC for total reduced folates, 5-formyl-THF, or 5-methyl-THF.

After oral administration of leucovorin reconstituted with aromatic elixir, the mean peak concentration of serum total reduced folates was 393 ng/mL (range 160 to 550). The mean time to peak was 2.3 hours and the terminal half-life was 5.7 hours. The major component was the metabolite 5-methyltetrahydrofolate to which leucovorin is primarily converted in the intestinal mucosa. The mean peak of 5-methyl-THF was 367 ng/mL at 2.4 hours. The peak level of the parent compound was 51 ng/mL at 1.2 hours. The AUC of total reduced folates after oral administration of the 25 mg dose was 92% of the AUC after intravenous administration.

Following oral administration, leucovorin is rapidly absorbed and expands the serum pool of reduced folates. At a dose of 25 mg, almost 100% of the *l*-isomer but only 20% of the *d*-isomer is absorbed. Oral absorption of leucovorin is saturable at doses above 25 mg. The apparent bioavailability of leucovorin was 97% for 25 mg, 75% for 50 mg, and 37% for 100 mg.

In a randomized clinical study conducted by the Mayo Clinic and the North Central Cancer Treatment Group (Mayo/NCCTG) in patients with advanced metastatic colorectal cancer three treatment regimens were compared: Leucovorin (LV) 200 mg/m² and 5-fluorouracil (5-FU) 370 mg/m² versus LV 20 mg/m² and 5-FU 425 mg/m² versus 5-FU 500 mg/m². All drugs were administered by slow intravenous infusion daily for 5 days repeated every 28 to 35 days. Response rates were 26% (p=0.04 versus 5-FU alone), 43% (p=0.001 versus 5-FU alone) and 10% for the high dose leucovorin, low dose leucovorin and 5-FU alone groups respectively. Respective median survival times were 12.2 months (p=0.037), 12 months (p=0.050), and 7.7 months. The low dose LV regimen gave a statistically significant improvement in weight gain of more than 5%, relief of symptoms, and improvement in performance status. The high dose LV regimen gave a statistically significant improvement in performance status and trended toward improvement in weight gain and in relief of symptoms but these were not statistically significant.

In a second Mayo/NCCTG randomized clinical study the 5-FU alone arm was replaced by a regimen of sequentially administered methotrexate (MTX), 5-FU, and LV. Response rates with LV 200 mg/m² and 5-FU 370 mg/m² versus LV 20 mg/m² and 5-FU 425 mg/m² versus sequential MTX and 5-FU and LV were respectively 31% (p=<0.01), 42% (p=<0.01), and 14%. Respective median survival times were 12.7 months (p=<0.04), 12.7 months (p=<0.01), and 8.4 months. No statistically significant difference in weight gain of more than 5% or in improvement in performance status was seen between the treatment arms.

The pharmacokinetics of 200 mg doses of leucovorin administered intravenously and orally (reconstituted powder, not tablets) have been evaluated in healthy male subjects. The serum clearance corrected for bioavailability, terminal half-life, and apparent volume of distribution of total folate were not significantly different between routes of administration. The oral bioavailability of the 200 mg dose was 31%. Eighty-three percent of the biologically active IV dose was recovered in the urine within 24 hours, 31% as 5-methyltetrahydrofolate. Twenty percent of the same oral dose was excreted in 24 hours, 16% as 5-methyltetrahydrofolate.

INDICATIONS AND USAGE

Leucovorin Calcium, USP rescue is indicated after high dose methotrexate therapy in osteosarcoma. Leucovorin Calcium, USP is also indicated to diminish the toxicity and counteract the effects of impaired methotrexate elimination and of inadvertent overdosages of folic acid antagonists.

Leucovorin Calcium, USP is indicated in the treatment of megaloblastic anemias due to folic acid deficiency when oral therapy is not feasible.

Leucovorin Calcium, USP is also indicated for use in combination with 5-fluorouracil to prolong survival in the palliative treatment of patients with advanced colorectal cancer. Leucovorin should not be mixed in the same infusion as 5-fluorouracil because a precipitate may form.

CONTRAINDICATIONS

Leucovorin is improper therapy for pernicious anemia and other megaloblastic anemias secondary to the lack of vitamin B_{12} . A hematologic remission may occur while neurologic manifestations continue to progress.

WARNINGS

In the treatment of accidental overdosages of folic acid antagonists, intravenous leucovorin should be administered as promptly as possible. As the time interval between antifolate administration (e.g., methotrexate) and leucovorin rescue increases, leucovorin's effectiveness in counteracting toxicity decreases. In the treatment of accidental overdosages of intrathecally administered folic acid antagonists, do not adminster leucovorin intrathecally. LEUCOVORIN MAY BE HARMFUL OR FATAL IF GIVEN INTRATHECALLY.

Monitoring of the serum methotrexate concentration is essential in determining the optimal dose and duration of treatment with leucovorin.

Delayed methotrexate excretion may be caused by a third space fluid accumulation (i.e., ascites, pleural effusion), renal insufficiency, or inadequate hydration. Under such circumstances, higher doses of leucovorin or prolonged administration may be indicated. Doses higher than those recommended for oral use must be given intravenously.

Because of the benzyl alcohol contained in certain diluents used for reconstituting Leucovorin Calcium for Injection, when doses greater than 10 mg/m² are administered, Leucovorin Calcium for Injection should be reconstituted with Sterile Water for Injection, USP, and used immediately (see DOSAGE AND ADMINISTRATION).

Because of the calcium content of the leucovorin solution, no more than 160 mg of leucovorin should be injected intravenously per minute (16 mL of a 10 mg/mL, or 8 mL of a 20 mg/mL solution per minute).

Leucovorin enhances the toxicity of 5-fluorouracil. When these drugs are administered concurrently in the palliative therapy of advanced colorectal cancer, the dosage of 5-fluorouracil must be lower than usually administered. Although the toxicities observed in patients treated with the combination of leucovorin plus 5-fluorouracil are qualitatively

similar to those observed in patients treated with 5-fluorouracil alone, gastrointestinal toxicities (particularly stomatitis and diarrhea) are observed more commonly and may be more severe and of prolonged duration in patients treated with the combination.

In the first Mayo/NCCTG controlled trial, toxicity, primarily gastrointestinal, resulted in 7% of patients requiring hospitalization when treated with 5-fluorouracil alone or 5-fluorouracil in combination with 200 mg/m² of leucovorin and 20% when treated with 5-fluorouracil in combination with 20 mg/m² of leucovorin. In the second Mayo/NCCTG trial, hospitalizations related to treatment toxicity also appeared to occur more often in patients treated with the low dose leucovorin/5-fluorouracil combination than in patients treated with the high dose combination — 11% versus 3%. Therapy with leucovorin and 5-fluorouracil must not be initiated or continued in patients who have symptoms of gastrointestinal toxicity of any severity, until those symptoms have completely resolved. Patients with diarrhea must be monitored with particular care until the diarrhea has resolved, as rapid clinical deterioration leading to death can occur. In an additional study utilizing higher weekly doses of 5-fluorouracil and leucovorin, elderly and/or debilitated patients were found to be at greater risk for severe gastrointestinal toxicity.

Seizures and/or syncope have been reported rarely in cancer patients receiving leucovorin, usually in association with fluoropyrimidine administration, and most commonly in those with CNS metastases or other predisposing factors, however, a causal relationship has not been established.

The concomitant use of leucovorin with trimethoprim-sulfamethoxazole for the acute treatment of Pneumocystis carinii pneumonia in patients with HIV infection was associated with increased rates of treatment failure and morbidity in a placebo-controlled study.

PRECAUTIONS

General

Parenteral administration is preferable to oral dosing if there is a possibility that the patient may vomit and not absorb the leucovorin. Leucovorin has no effect on non-hematologic toxicities of methotrexate such as the nephrotoxicity resulting from drug and/or metabolite precipitation in the kidney.

Since leucovorin enhances the toxicity of fluorouracil, leucovorin/5fluorouracil combination therapy for advanced colorectal cancer should be administered under the supervision of a physician experienced in the use of antimetabolite cancer chemotherapy. Particular care should be taken in the treatment of elderly or debilitated colorectal cancer patients, as these patients may be at increased risk of severe toxicity.

Laboratory Tests

Patients being treated with the leucovorin/5-fluorouracil combination should have a CBC with differential and platelets prior to each treatment. During the first two courses a CBC with differential and platelets has to be repeated weekly and thereafter once each cycle at the time of anticipated WBC nadir. Electrolytes and liver function tests should be performed prior to each treatment for the first three cycles then prior to every other cycle. Dosage modifications of fluorouracil should be instituted as follows, based on the

most severe toxicities:

Diarrhea and/or Stomatitis	WBC/mm ³ Nadir	Platelets/mm ³ Nadir	5-FU Dose
Moderate	1,000 to 1,900	25 to 75,000	decrease 20%
Severe	<1,000	<25,000	decrease 30%

If no toxicity occurs, the 5-fluorouracil dose may increase 10%. Treatment should be deferred until WBCs are 4,000/mm³ and platelets 130,000/mm³. If blood counts do not reach these levels within two weeks, treatment should be discontinued. Patients should be followed up with physical examination prior to each treatment course and appropriate radiological examination as needed. Treatment should be discontinued when there is clear evidence of tumor progression.

Drug Interactions

Folic acid in large amounts may counteract the antiepileptic effect of phenobarbital, phenytoin and primidone, and increase the frequency of seizures in susceptible pediatric patients.

Preliminary animal and human studies have shown that small quantities of systemically administered leucovorin enter the CSF primarily as 5-methyltetrahydrofolate and, in humans, remain 1 to 3 orders of magnitude lower than the usual methotrexate concentrations following intrathecal administration. However, high doses of leucovorin may reduce the efficacy of intrathecally administered methotrexate.

Leucovorin may enhance the toxicity of 5-fluorouracil (see WARNINGS).

Pregnancy

Teratogenic Effects:

Adequate animal reproduction studies have not been conducted with leucovorin. It is also not known whether leucovorin can cause fetal harm when administered to a pregnant woman or can affect reproduction capacity. Leucovorin should be given to a pregnant woman only if clearly needed.

Nursing Mothers:

It is not known whether this drug is excreted in human milk. Because many drugs are excreted in human milk, caution should be exercised when leucovorin is administered to a nursing mother.

Pediatric Use:

See PRECAUTIONS, Drug Interactions.

Geriatric Use:

Clinical studies of leucovorin calcium did not show differences in safety or effectiveness

between subjects over 65 and younger subjects. Other clinical experience has not identified differences in responses between the elderly and younger patients, but greater sensitivity of some older patients cannot be ruled out. This drug is known to be excreted by the kidney and the risk of toxic reactions to the drug may be greater in patients with impaired renal function. Because elder patients are more likely to have decreased renal function, care should be taken in dose selection, and it may be useful to monitor renal function.

ADVERSE REACTIONS

Allergic sensitization, including anaphylactoid reactions and urticaria, has been reported following the administration of both oral and parenteral leucovorin. No other adverse reactions have been attributed to the use of leucovorin *per se*.

The following table summarizes significant adverse events occurring in 316 patients treated with the leucovorin/5-fluorouracil combinations compared against 70 patients treated with 5-fluorouracil alone for advanced colorectal carcinoma. These data are taken from the Mayo/NCCTG large multicenter prospective trial evaluating the efficacy and safety of the combination regimen.

PERCENTAGE OF PATIENTS TREATED WITH LEUCOVORIN/FLUOROURACIL FOR ADVANCED COLORECTAL CARCINOMA REPORTING ADVERSE EXPERIENCES OR HOSPITALIZED FOR TOXICITY

	(High	1 LV [*]) /5-FU	(Low	LV [†])/5-FU	5-1	FU Alone
	(N=155)	1)	N=161)	(N=70)
	Any [‡]	Grade 3+ §	Any [‡]	Grade 3+§	Any [‡]	Grade 3+ §
	<u>(%)</u>	<u>(%)</u>	<u>(%)</u>	<u>(%)</u>	<u>(%)</u>	<u>(%)</u>
Leukopenia	69	14	83	23	93	48
Thrombocytopenia	8	2	8	1	18	3
Infection	8	1	3	1	7	2
Nausea	74	10	80	9	60	6
Vomiting	46	8	44	9	40	7
Diarrhea	66	18	67	14	43	11
Stomatitis	75	27	84	29	59	16
Constipation	3	0	4	0	1	-

Hospitalization for Toxicity		5%	1	5%		7%	
Anorexia	14	1	22	4	14	-	
Dermatitis	21	2	25	1	13	-	
Alopecia	42	5	43	6	37	7	
Lethargy/Malaise/Fatigue	13	3	12	2	6	3	

* High LV = Leucovorin 200 mg/m²
 † Low LV = Leucovorin 20 mg/m²

F Any = percentage of patients reporting toxicity of any severity

§ Grade 3 + = percentage of patients reporting toxicity of Grade 3 or higher

OVERDOSAGE

Excessive amounts of leucovorin may nullify the chemotherapeutic effect of folic acid antagonists.

DOSAGE AND ADMINISTRATION

Advanced Colorectal Cancer

Either of the following two regimens is recommended:

- 1.Leucovorin is administered at 200 mg/m² by slow intravenous injection over a minimum of 3 minutes, followed by 5-fluorouracil at 370 mg/m² by intravenous injection.
- 2.Leucovorin is administered at 20 mg/m² by intravenous injection followed by 5fluorouracil at 425 mg/m² by intravenous injection.

5-Fluorouracil and leucovorin should be administered separately to avoid the formation of a precipitate.

Treatment is repeated daily for five days. This five-day treatment course may be repeated at 4 week (28-day) intervals, for 2 courses and then repeated at 4 to 5 week (28 to 35 day) intervals provided that the patient has completely recovered from the toxic effects of the prior treatment course.

In subsequent treatment course, the dosage of 5-fluorouracil should be adjusted based on patient tolerance of the prior treatment course. The daily dosage of 5-fluorouracil should be reduced by 20% for patients who experienced moderate hematologic or gastrointestinal toxicity in the prior treatment course, and by 30% for patients who experienced severe toxicity (see PRECAUTIONS: Laboratory Tests). For patients who experienced no toxicity in the prior treatment course, 5-fluorouracil dosages may be increased by 10%. Leucovorin dosages are not adjusted for toxicity.

Leucovorin Rescue After High-Dose Methotrexate Therapy

The recommendations for leucovorin rescue are based on a methotrexate dose of 12 to 15 grams/m² administered by intravenous infusion over 4 hours (see methotrexate package insert for full prescribing information).

Leucovorin rescue at a dose of 15 mg (approximately 10 mg/m²) every 6 hours for 10 doses starts 24 hours after the beginning of the methotrexate infusion. In the presence of gastrointestinal toxicity, nausea or vomiting, leucovorin should be administered parenterally. Do not administer leucovorin intrathecally.

Serum creatinine and methotrexate levels should be determined at least once daily. Leucovorin administration, hydration, and urinary alkalization (pH of 7.0 or greater) should be continued until the methotrexate level is below 5×10^{-8} M (0.05 micromolar). The leucovorin dose should be adjusted or leucovorin rescue extended based on the following guidelines:

GUIDELINES FOR LEUCOVORIN DOSAGE AND ADMINISTRATION DO NOT
ADMINISTER LEUCOVORIN INTRATHECALLY

Clinical Situation	Laboratory Findings	Leucovorin Dosage and Duration
Normal Methotrexat Elimination	Serum methotrexate level approximately 10 micromolar at 24 hours after administration, 1 ^e micromolar at 48 hours, and less than 0.2 micromolar at 72 hours.	15 mg PO, IM, or IV q 6 hours for 60 hours (10 doses starting at 24 hours after start of methotrexate infusion).
	e Serum methotrexate level remaining above 0.2 emicromolar at 72 hours, and more than 0.05 micromolar at 96 hours after administration.	Continue 15 mg PO, IM, or IV q 6 hours, until methotrexate level is less than 0.05 micromolar.
Methotrexate Elimination and/or	ySerum methotrexate level of 50 micromolar or emore at 24 hours, or 5 micromolar or more at 48 hours after administration, OR; a 100% or greater increase in serum creatinine level at 24 hours after methotrexate administration (e.g., ar increase from 0.5 mg/dL to a level of 1 mg/dL or more).	•

Patients who experience delayed early methotrexate elimination are likely to develop reversible renal failure. In addition to appropriate leucovorin therapy, these patients require continuing hydration and urinary alkalization, and close monitoring of fluid and electrolyte status, until the serum methotrexate level has fallen to below 0.05 micromolar and the renal failure has resolved.

Some patients will have abnormalities in methotrexate elimination or renal function following methotrexate administration, which are significant but less severe than abnormalities described in the table above. These abnormalities may or may not be associated with significant clinical toxicity. If significant clinical toxicity is observed, leucovorin rescue should be extended for an additional 24 hours (total of 14 doses over 84 hours) in subsequent courses of therapy. The possibility that the patient is taking other medications which interact with methotrexate (e.g., medications which may interfere with methotrexate elimination or binding to serum albumin) should always be reconsidered when laboratory abnormalities or clinical toxicities are observed.

Impaired Methotrexate Elimination or Inadvertent Overdosage

Leucovorin rescue should begin as soon as possible after an inadvertent overdosage and within 24 hours of methotrexate administration when there is delayed excretion (see WARNINGS). Leucovorin 10 mg/m² should be administered IV, IM, or PO every 6 hours until the serum methotrexate level is less than 10⁻⁸ M. In the presence of gastrointestinal toxicity, nausea, or vomiting, leucovorin should be administered parenterally. Do not administer leucovorin intrathecally.

Serum creatinine and methotrexate levels should be determined at 24 hour intervals. If the 24 hour serum creatinine has increased 50% over baseline or if the 24 hour methotrexate level is greater than 5 x 10^{-6} M or the 48 hour level is greater than 9 x 10^{-7} M, the dose of leucovorin should be increased to 100 mg/m² IV every 3 hours until the methotrexate level is less than 10^{-8} M.

Hydration (3 L/d) and urinary alkalinization with sodium bicarbonate solution should be employed concomitantly. The bicarbonate dose should be adjusted to maintain the urine pH at 7.0 or greater.

Megaloblastic Anemia Due to Folic Acid Deficiency

Up to 1 mg daily. There is no evidence that doses greater than 1 mg/day have greater efficacy than those of 1 mg; additionally, loss of folate in urine becomes roughly logarithmic as the amount administered exceeds 1 mg.

Each 50, 100, and 200 mg vial of Leucovorin Calcium for Injection when reconstituted with 5, 10, and 20 mL, respectively, of sterile diluent yields a leucovorin concentration of 10 mg per mL. Each 350 mg vial of Leucovorin Calcium for Injection when reconstituted with 17.5 mL of sterile diluent yields a leucovorin concentration of 20 mg per mL. Leucovorin Calcium for Injection contains no preservative. Reconstitute the lyophilized vial products with Bacteriostatic Water for Injection (benzyl alcohol preserved), or Sterile Water for Injection. When reconstituted with Bacteriostatic Water for Injection, the resulting solution must be used within 7 days. If the product is reconstituted with Sterile Water for Injection, use immediately and discard any unused portion.

Because of the benzyl alcohol contained in Bacteriostatic Water for Injection, when doses greater than 10 mg/m² are administered, Leucovorin Calcium for Injection should be reconstituted with Sterile Water for Injection, and used immediately. (See WARNINGS.) Because of the calcium content of the leucovorin solution, no more than 160 mg of leucovorin should be injected intravenously per minute (16 mL of a 10 mg/mL, or 8 mL of a 20 mg/mL solution per minute).

Parenteral products should be inspected visually for particulate matter and discoloration prior to administration, whenever solution and container permit.

Leucovorin should not be mixed in the same infusion as 5-fluorouracil, since this may lead to the formation of a precipitate.

HOW SUPPLIED

Leucovorin Calcium for Injection, USP is supplied in sterile, single use vials as follows:

NDC 0143-9555-01	50 mg individually boxed vial.
NDC 0143-9554-01	100 mg individually boxed vial.
NDC 0143-9553-01	200 mg individually boxed vial.
NDC 0143-9552-01	350 mg individually boxed vial.

Store at 20° to 25°C (68° to 77°F) [See USP Controlled Room Temperature]. **Protect** from light. Retain in carton until time of use.

To report SUSPECTED ADVERSE REACTIONS, contact Hikma Pharmaceuticals USA, Inc. at 1-877-845-0689, or the FDA at 1-800-FDA-1088 or www.fda.gov/medwatch.

For Product Inquiry call 1-877-845-0689.

Manufactured by:

HIKMA FARMACÊUTICA (PORTUGAL), S.A.

Estrada do Rio da Mó, 8, 8A e 8B - Fervença - 2705-906 Terrugem SNT, PORTUGAL

Distributed by:

Hikma Pharmaceuticals USA Inc.

Berkeley Heights, NJ 07922

Revised October 2021

PIN404-WES/2

VIAL LABEL 50 mg

NDC 0143-9555-01 Rx only

Leucovorin Calcium for Injection, USP

50 mg per vial

For Intravenous or Intramuscular use

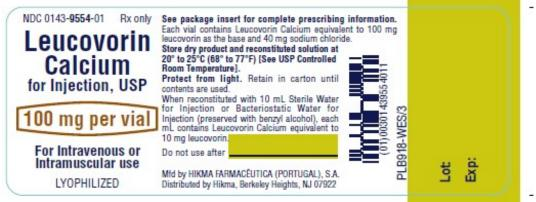
LYOPHILIZED



VIAL LABEL 100 mg

NDC 0143-9554-01 Rx only

Leucovorin Calcium for Injection, USP 100 mg per vial For Intravenous or Intramuscular use LYOPHILIZED



VIAL LABEL 200 mg

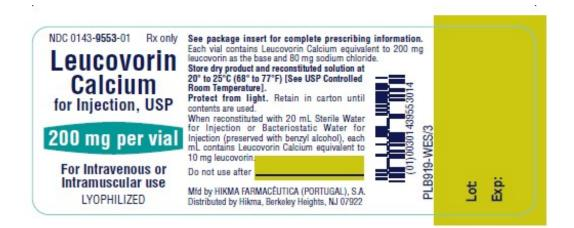
NDC 0143-9553-01 Rx only

Leucovorin Calcium for Injection, USP

200 mg per vial

For Intravenous or Intramuscular use

LYOPHILIZED



VIAL LABEL 350 mg

NDC 0143-9552-01 Rx only

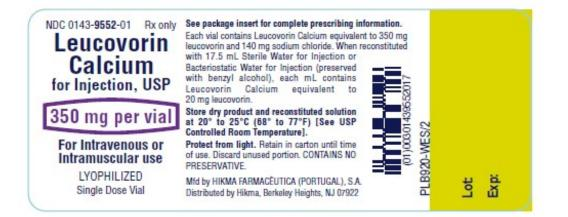
Leucovorin Calcium for Injection, USP

350 mg per vial

For Intravenous or Intramuscular use

LYOPHILIZED

Single Dose Vial



CARTON LABEL 50 mg

NDC 0143-9555-01 Rx only

Leucovorin Calcium for Injection, USP

50 mg per vial

For Intravenous or Intramuscular use

LYOPHILIZED



CARTON LABEL 100 mg

NDC 0143-**9554**-01 Rx only

Leucovorin Calcium for Injection, USP

100 mg per vial

For Intravenous or Intramuscular use

LYOPHILIZED



CARTON LABEL 200 mg

NDC 0143-9553-01 Rx only

Leucovorin Calcium for Injection, USP

200 mg per vial

For Intravenous or Intramuscular use

LYOPHILIZED



CARTON LABEL 350 mg

NDC 0143-9552-01 Rx only

Leucovorin Calcium for Injection, USP

350 mg per vial

For Intravenous or Intramuscular use

Preservative-Free

LYOPHILIZED

Single Dose Vial



SERIALIZATION IMAGE



Representative Carton Serialization Image

Pı	oduct Infor	mation				
Pr	oduct Type		HUMAN PRESCRIPTION DRUG	ltem	Code (Source	NDC:0143-9555
Ro	ute of Admini	stration	INTRAMUSCULAR, INTRAVENOU	5		
•						
Ac	tive Ingredi		•			
		•	dient Name		Basis of Stre	-
LE	JCOVORIN CAL	CIUM (UNII: RPF	R1R4C0P4) (LEUCOVORIN - UNII:C	(573l9DVLP)	LEUCOVORIN	50 mg in 5 m
In	active Ingre	dients				
			Ingredient Name			Strength
so	DIUM CHLORIDI		-			Strength
so	DIUM CHLORIDI		-			Strength
			-			Strength
Pa	DIUM CHLORIDI Ackaging Item Code	E (UNII: 451W47	-		ting Start	Marketing End
Pa #	nckaging	E (UNII: 451W47	IQ8X)		Date	
Pa #	ickaging Item Code NDC:0143-9555-	E (UNII: 451W47 Pac 1 in 1 BOX	IQ8X)	C	Date	Marketing End
Pa #	ickaging Item Code NDC:0143-9555-	E (UNII: 451W47 Pac 1 in 1 BOX 5 mL in 1 VIAL	NQ8X)	C	Date	Marketing End
Pa # 1	Item Code NDC:0143-9555-01	E (UNII: 451W47 Pac 1 in 1 BOX 5 mL in 1 VIAL Product	RAGE Description	C	Date	Marketing End
Pa # 1	ickaging Item Code NDC:0143-9555-	E (UNII: 451W47 Pac 1 in 1 BOX 5 mL in 1 VIAL Product	RAGE Description	09/14/198	Date	Marketing End

LEUCOVORIN CALCIUM leucovorin calcium injection, powder, lyophilized, for solution				
Product Information				
Product Type	HUMAN PRESCRIPTION DRUG	Item Code (Source)	NDC:0143-9554	
Route of Administration	INTRAMUSCULAR, INTRAVENOUS			

	ine ingreat	ent/Active Moiety		De ele f	
		Ingredient Name		Basis of Strength	Strength
	COVORIN CALO Q573I9DVLP)	CIUM (UNII: RPR1R4C0P4) (LEUCOVORIN -		LEUCOVORIN	100 mg in 10 mL
Ina	ctive Ingre	dients			
		Ingredient Name			Strength
SOD	IUM CHLORIDI	E (UNII: 451W47IQ8X)			
	ckaging Item Code	Package Description	Mark	eting Start Date	Marketing End Date
	DC:0143-9554-	1 in 1 BOX	03/28/19		Date
1 0		I IN I BOX	00,20,11		
		10 mL in 1 VIAL; Type 0: Not a Combination Product	00,20,1		
1 ₀	1	10 mL in 1 VIAL; Type 0: Not a Combination Product	00/20/21		
1 ₀	1	10 mL in 1 VIAL; Type 0: Not a Combination			
1 ₀	1	10 mL in 1 VIAL; Type 0: Not a Combination Product		rketing Start Date	Marketing Enc Date
1 ₀	arketing Marketing Category	10 mL in 1 VIAL; Type 0: Not a Combination Product Information Application Number or Monograph	Ma	rketing Start	-

Product Information			
Product Type	HUMAN PRESCRIPTION DRUG	Item Code (Sou	NDC:0143-9553
Route of Administration	INTRAMUSCULAR, INTRAVENOUS		
Active Ingredient/Active	Mojety		
Active mgredient/Active	Molecy		
Ingre	dient Name	Basis Streng	Strength
LEUCOVORIN CALCIUM (UNII: RP UNII:Q573I9DVLP)	R1R4C0P4) (LEUCOVORIN -	LEUCOVORIN	200 mg
			in 20 mL
			in 20 mL
			in 20 mL
Inactive Ingredients			in 20 mL
-	Ingredient Name		Strength
-	-		

Pa	ackaging				
#	ltem Code	Pac	kage Description	Marketing Start Date	Marketing End Date
1	NDC:0143-9553- 01	1 in 1 BOX, UN	NIT-DOSE	05/23/1995	
1		20 mL in 1 VIA Product	L; Type 0: Not a Combination		
Μ	arketing	nformat	ion		
	Marketing Category	Applicat	tion Number or Monograph Citation	Marketing Start Date	Marketing End Date
AN	DA	ANDA04005	6	05/23/1995	
I F	UCOVORI	N CALCIU	IM		
			7 1 1		
		n injection, p	oowder, lyophilized, for solut	ion	
		n injection, p		ion	
eu				ion	

Informat	ion			
17.5 mL in 1 V Product	IAL; Type 0: Not a Combination			
		04/20/2	2000	
Pa	kage Description	Mar	keting Start Date	Marketing End Date
DE (UNII: 451W47	IQ8X)			
	•			Strength
edients				
LCIUM (UNII: RPI	R1R4C0P4) (LEUCOVORIN -		LEUCOVORIN	350 mg in 17.5 mL
Ingred	ient Name		Basis of Strength	Strength
lient/Active	Moiety			
istration	INTRAMUSCULAR, INTRAVENOUS			
	Ingred LCIUM (UNII: RPF edients DE (UNII: 451W47 Pac 1 in 1 BOX, UN 17.5 mL in 1 V	Ingredient Name DE (UNII: 451W47IQ8X) Package Description 1 in 1 BOX, UNIT-DOSE 17.5 mL in 1 VIAL; Type 0: Not a Combination	Ingredient Name LCIUM (UNII: RPR1R4C0P4) (LEUCOVORIN - edients Ingredient Name DE (UNII: 451W47IQ8X) Package Description 1 in 1 BOX, UNIT-DOSE 04/20/2 17.5 mL in 1 VIAL; Type 0: Not a Combination	Basis of Strength LCIUM (UNII: RPR1R4COP4) (LEUCOVORIN - LEUCOVORIN LEUCOVORIN LEUCOVORIN edients Ingredient Name DE (UNII: 451W47IQ8X) Marketing Start Date O4/20/2000 1 in 1 BOX, UNIT-DOSE 04/20/2000

04/20/2000

Labeler - Hikma Pharmaceuticals USA Inc. (001230762)

Revised: 10/2021

Hikma Pharmaceuticals USA Inc.