#### DELAQUIN - marbofloxacin tablet, chewable ASPEN VETERINARY RESOURCES®, LTD

-----

Delaquin TM (marbofloxacin) Chewable Tablets For oral use in dogs and cats only

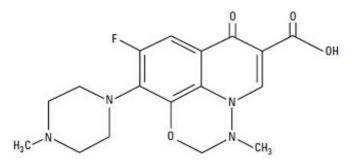
CAUTION: Federal law restricts this drug to use by or on the order of a licensed veterinarian.

Federal law prohibits the extralabel use of this drug in food-producing animals.

## DESCRIPTION

Marbofloxacin is a synthetic broad-spectrum antibacterial agent from the fluoroquinolone class of chemotherapeutic agents. Marbofloxacin is the non-proprietary designation for 9-fluoro-2,3-dihydro-3-methyl-10-(4-methyl-1-piperazinyl)-7-oxo-7H-pyrido[3,2,1-ij][4,1,2] benzoxadiazine-6-carboxylic acid. The empirical formula is  $C_{17}H_{19}FN_4O_4$  and the molecular weight is 362.36. The compound is soluble in water; however, solubility decreases in alkaline conditions. The N-octanol/water partition coefficient (Kow) is 0.835 measured at pH 7 and 25°C.

Figure 1: Chemical structure of marbofloxacin



## **CLINICAL PHARMACOLOGY**

Marbofloxacin is rapidly and almost completely absorbed from the gastrointestinal tract following oral administration to fasted animals. Divalent cations are generally known to diminish the absorption of fluoroquinolones. The effects of concomitant feeding on the absorption of marbofloxacin have not been determined. (See **Drug Interactions**.) In the dog, approximately 40% of an oral dose of marbofloxacin is excreted unchanged in the urine<sup>1</sup>. Excretion in the feces, also as unchanged drug, is the other major route of elimination in dogs. Ten to 15% of marbofloxacin is metabolized by the liver in dogs. *In vitro* plasma protein binding of marbofloxacin in dogs was 9.1% and in cats was 7.3%. In the cat, approximately 70% of an oral dose is excreted in the urine as marbofloxacin and metabolites with approximately 85% of the excreted material as unchanged drug. Pharmacokinetic parameters related to intravenous dosing were

estimated in a study of 6 healthy adult beagle dogs, and are summarized in Table 1. The absolute bioavailability following dosing of oral tablets to the same animals was 94%. Marbofloxacin plasma concentrations were determined over time in healthy adult beagle dogs (6 dogs per dosage group) following single oral doses of 1.25 mg/lb or 2.5 mg/lb. Absorption of orally administered marbofloxacin increases proportionally over the dose range of 1.25 to 2.5 mg/lb. Marbofloxacin plasma concentrations were determined over time in 7 healthy adult male cats following a single oral dose of 2.5 mg/lb. Plasma pharmacokinetic parameters following oral dosing of dogs and cats are summarized in Figures 2 and 3 and in Table 2. Based on the terminal elimination half-life and the dosing interval, steady-state levels are reached after the third dose and are expected to be approximately 25% greater in dogs and 35% greater in cats than those achieved after a single dose. Marbofloxacin is widely distributed in canine tissues. Tissue concentrations of marbofloxacin were determined in healthy male beagle dogs (4 dogs per time period) at 2, 18 and 24 hours after a single oral dose (1.25 or 2.5 mg/lb) and are summarized in Tables 3a and 3b.

**Table 1**: Mean pharmacokinetic parameters following intravenous administration of marbofloxacin to 6 adult beagle dogs at a dosage of 2.5 mg/lb.

Parameter	Estimate ± SD* n=6
Total body clearance, (mL/h•kg)	94 ± 8
Volume of distribution at steady state, V <sub>ss</sub> , (L/kg)	$1.19 \pm 0.08$
AUC <sub>0-inf</sub> (µg•h/mL)	59 ± 5
Terminal plasma elimination half-life, t <sub>1/2</sub> (h)	$9.5 \pm 0.7$

\* SD = standard deviation

**Table 2**: Mean pharmacokinetic parameters following oral administration ofmarbofloxacin tablets to adult beagle dogs at a nominal dosage of 1.25 mg/lb or 2.5mg/lb and to cats at 2.5 mg/lb.†

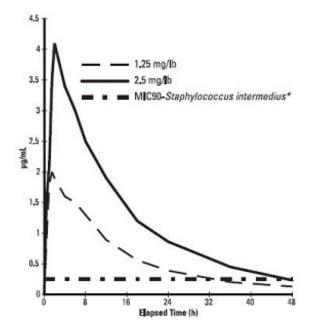
Parameters	Dog Estimate ± SD* (1.25 mg/lb) n=6	Dog Estimate ± SD* (2.5 mg/lb) n=6	Cat Estimate ± SD* (2.5 mg/lb) n=7
Time of maximum concentration, T <sub>max</sub> (h)	1.5 ± 0.3	$1.8 \pm 0.3$	1.2 ± 0.6
Maximum concentration, C <sub>max</sub> , (µg/mL)	2.0 ± 0.2	4.2 ± 0.5	4.8 ± 0.7
AUC <sub>0-</sub> <sub>inf</sub> (μg∙h/mL)	31.2 ± 1.6	64 ± 8	70 ± 6
Terminal plasma elimination half-life, t <sub>1/2</sub> (h)	10.7 ± 1.6	$10.9 \pm 0.6$	$12.7 \pm 1.1$

† mean actual dosages administered to dogs were 1.22 mg/lb and 2.56 mg/lb, respectively, and the mean actual dosage administered to cats was 2.82 mg/lb.

\* SD = standard deviation

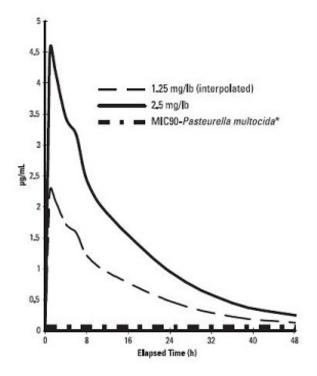
**Figure 2**: Mean plasma concentrations ( $\mu$ g/mL) following single oral administration of marbofloxacin to adult beagle dogs at dosages of 1.25 mg/lb or 2.5 mg/lb.

\* See Table 4 in **Microbiology** section for MIC data.



**Figure 3:** Mean plasma concentrations ( $\mu$ g/mL) following single oral administration of marbofloxacin to adult cats at a dosage of 2.5 mg/lb.

\* See Table 5 in **Microbiology** section for MIC data.



**Table 3a**: Tissue distribution following a single oral administration of marbofloxacin tablets to adult beagle dogs at a dosage of 1.25 mg/lb\*.

Tissue	Marbofloxacin 2 hours	Concentrations 18 hours	(µg/g ± SD) 24 hours
	(n=4)	(n=4)	(n=4)
bladder	$4.8 \pm 1.1$	$2.6 \pm 1.5$	$1.11 \pm 0.19$
bone marrow	$3.1 \pm 0.5$	$1.5 \pm 1.5$	$0.7 \pm 0.2$
feces	15 ± 9	$48 \pm 40$	26 ± 11
jejunum	3.6 ± 0.5	$1.3 \pm 1.0$	0.7 ± 0.3
kidney	7.1 ±1.7	$1.4 \pm 0.5$	$0.9 \pm 0.3$
lung	$3.0 \pm 0.5$	$0.8 \pm 0.2$	$0.57 \pm 0.19$
lymph node	$5.5 \pm 1.1$	$1.3 \pm 0.3$	$1.0 \pm 0.3$
muscle	$4.1 \pm 0.3$	$1.0 \pm 0.3$	$0.7 \pm 0.2$
prostate	$5.6 \pm 1.4$	$1.8 \pm 0.6$	$1.1 \pm 0.4$
skin	$1.9 \pm 0.6$	$0.41 \pm 0.13$	0.32 ± 0.08

\* SD = standard deviation

**Table 3b**: Tissue distribution following a single oral administration of marbofloxacin tablets to adult beagle dogs at a dosage of 2.5 mg/lb.

Tissue	Marbofloxacin 2 hours (n=4)	Concentrations 18 hours (n=4)	(µg/g ± SD*) 24 hours (n=4)
bladder	12 ± 4	6 ± 7	$1.8 \pm 0.4$
bone	16+15	1 78 + 0 13	00+03

marrow	4.U ± 1.J	1.20 ± 0.13	U.J T U.J
feces	18 ± 3	52 ± 17	47 ± 28
jejunum	$7.8 \pm 1.1$	$2.0 \pm 0.3$	$1.1 \pm 0.3$
kidney	12.7 ±1.7	$2.7 \pm 0.3$	$1.6 \pm 0.2$
lung	$5.48 \pm 0.17$	$1.45 \pm 0.19$	$1.0 \pm 0.2$
lymph node	$8.3 \pm 0.7$	$2.3 \pm 0.5$	$2.03 \pm 0.06$
muscle	7.5 ± 0.5	$1.8 \pm 0.3$	$1.20 \pm 0.12$
prostate	11 ± 3	$2.7 \pm 1.0$	$2.0 \pm 0.5$
skin	$3.20 \pm 0.33$	$0.705 \pm 0.013$	$0.46 \pm 0.09$

\* SD = standard deviation

## Microbiology

The primary action of fluoroquinolones is to inhibit the bacterial enzyme, DNA gyrase. In susceptible organisms, fluoroquinolones are rapidly bactericidal at relatively low concentrations. Marbofloxacin is bactericidal against a broad range of gram-negative and gram-positive organisms. The minimum inhibitory concentrations (MICs) of pathogens isolated in clinical field studies performed in the United States were determined using National Committee for Clinical Laboratory Standards (NCCLS) standards, and are shown in Tables 4 and 5.

**Table 4**. MIC Values\* ( $\mu$ g/mL) of marbofloxacin against pathogens isolated from skin, soft tissue and urinary tract infections in dogs enrolled in clinical studies conducted during 1994–1996.

Organism	No. of Isolates	MIC <sub>50</sub>	MIC <sub>90</sub>	MIC Range
Staphylococcus intermedius	135	0.25	0.25	0.125-2
Escherichia coli	61	0.03	0.06	0.015-2
Proteus mirabilis	35	0.06	0.125	0.03-0.25
Beta-hemolytic Streptococcus	25	1	2	0.5-16
(not Group A or Group B)	25	Ŧ	2	0.5-10
Streptococcus,	16	1	4	0.008-4
Group D <i>enterococcus</i>	10	Ŧ	4	0.000-4
Pasteurella multocida	13	0.015	0.06	≤0.008-0.5
Staphylococcus aureus	12	0.25	0.25	0.25-0.5
Enterococcus faecalis	11	2	2	1-4
Klebsiella pneumonia	11	0.06	0.06	0.01-0.06
Pseudomonas spp.	9	**	**	0.06-1
Pseudomonas aeruginosa	7	**	**	0.25-1

\* The correlation between *in vitro* susceptibility data (MIC) and clinical response has not been determined.

\*\* MIC<sub>50</sub> and MIC<sub>90</sub> not calculated due to insufficient number of isolates.

**Table 5**: MIC Values\* (µg/mL) of marbofloxacin against pathogens isolated from skin and soft tissue infections in cats enrolled in clinical studies conducted in 1995 and 1998.

Organism	No. of Isolates	MIC <sub>50</sub>	MIC <sub>90</sub>	MIC Range
Pasteurella multocida	135	0.03	0.06	≤0.008-0.25
Beta-hemolytic Streptococcus	22	1	1	0.06-1
Staphylococcus aureus	21	0.25	0.5	0.125-1
Corynebacterium spp.	14	0.5	1	0.25-2
Staphylococcus intermedius	11	0.25	0.5	0.03-0.5
Enterococcus faecalis	10	2.0	2.0	1.0-2.0
Escherichia coli	10	0.03	0.03	0.015-0.03
<i>Bacillus</i> spp.	10	0.25	0.25	0.125-0.25

\* The correlation between *in vitro* susceptibility data (MIC) and clinical response has not been determined.

## **INDICATIONS & USAGE**

Delaquin<sup>™</sup> Chewable Tablets are indicated for the treatment of infections in dogs and cats associated with bacteria susceptible to marbofloxacin.

## CONTRAINDICATIONS

Marbofloxacin and other quinolones have been shown to cause arthropathy in immature animals of most species tested, the dog being particularly sensitive to this side effect. Marbofloxacin is contraindicated in immature dogs during the rapid growth phase (small and medium breeds up to 8 months of age, large breeds up to 12 months of age and giant breeds up to 18 months of age). Marbofloxacin is contraindicated in cats under 12 months of age. Marbofloxacin is contraindicated in dogs and cats known to be hypersensitive to quinolones.

## WARNINGS

**For use in animals only. Keep out of reach of children.** Avoid contact with eyes. In case of contact, immediately flush eyes with copious amounts of water for 15 minutes. In case of dermal contact, wash skin with soap and water. Consult a physician if irritation persists following ocular or dermal exposure. Individuals with a history of hypersensitivity to fluoroquinolones should avoid this product. In humans, there is a risk of user photosensitization within a few hours after excessive exposure to quinolones. If excessive accidental exposure occurs, avoid direct sunlight.

Keep marbofloxacin in a secure location out of reach of dogs, cats, and other animals to prevent accidental ingestion or overdose.

## PRECAUTIONS

Quinolones should be used with caution in animals with known or suspected central nervous system (CNS) disorders. In such animals, quinolones have, in rare instances, been associated with CNS stimulation which may lead to convulsive seizures. Quinolones have been shown to produce erosions of cartilage of weight-bearing joints and other signs of arthropathy in immature animals of various species. The use of fluoroquinolones in cats has been reported to adversely affect the retina. Such products should be used with caution in cats. The safety of marbofloxacin in animals used for breeding purposes, pregnant, or lactating has not been demonstrated.

## **ADVERSE REACTIONS**

The following clinical signs were reported during the course of clinical field studies in dogs receiving marbofloxacin at dosages up to 2.5 mg/lb daily: decreased or loss of appetite (5.4%), decreased activity (4.4%), and vomiting (2.9%). The following signs were reported in less than 1% of cases in dogs: increased thirst, soft stool/diarrhea, behavioral changes, shivering/shaking/tremors, and ataxia. One dog which had a seizure the day before study enrollment experienced a seizure while on marbofloxacin therapy.

The following clinical signs were reported during clinical field studies in cats receiving 1.25 mg/lb/day: diarrhea (2.1%) and soft stool (1.4%). Vomiting was reported in less than 1% of cases in cats.

## **DOSAGE & ADMINISTRATION**

The recommended dosage for oral administration to dogs and cats is 1.25 mg marbofloxacin per lb of body weight once daily, but the dosage may be safely increased to 2.5 mg/lb.

For the treatment of skin and soft tissue infections, Delaquin<sup>TM</sup> Chewable Tablets should be given for 2–3 days beyond the cessation of clinical signs for a maximum of 30 days. For the treatment of urinary tract infections, Delaquin<sup>TM</sup> Chewable Tablets should be administered for at least 10 days. If no improvement is noted within 5 days, the diagnosis should be re-evaluated and a different course of therapy considered.

## **Drug Interaction**

Compounds (e.g., sucralfate, antacids, and mineral supplements) containing divalent and trivalent cations (e.g., iron, aluminium, calcium, magnesium, and zinc) can interfere with the absorption of quinolones which may result in a decrease in product bioavailability. Therefore, the concomitant oral administration of quinolones with foods, supplements, or other preparations containing these compounds should be avoided.

## **EFFECTIVENESS CONFIRMATION**

Clinical effectiveness was confirmed in bacterial skin and soft tissue infections in dogs and cats and urinary tract infections (cystitis) in dogs associated with bacteria susceptible to marbofloxacin. Bacterial pathogens isolated in clinical field studies are provided in the **Microbiology** section.

## TARGET ANIMAL SAFETY

## Dogs:

The toxicity of marbofloxacin was assessed in 12- to 14-month-old beagle dogs administered marbofloxacin at 2.5, 7.5 and 12.5 mg/lb/day for 42 days. Vomiting, reddened skin (usually involving the ears) and reddened mucous membranes were occasionally observed in all groups, including controls, but were noted most frequently in the 12.5 mg/lb group. Decreased food consumption and weight loss were significant in the 7.5 mg/lb and 12.5 mg/lb groups. No clinical lameness was noted in any of the treated animals. Minimal to slight lesions in the articular cartilage were observed in 1/8 placebo-treated animals and in 3/8 animals given 12.5 mg marbofloxacin/lb. Macroscopically, these lesions were vesicles, raised areas, or depressed, light-colored areas. Microscopically, these lesions were characterized by the presence of one or more of the following: fissuring, erosion, chondrocyte proliferation, fibrillation, or vertical splitting of the articular cartilage. These cartilage lesions in treated dogs were similar to those in control dogs, and were not typical of those produced by fluoroguinolones. In addition to the above pathologic alterations, red areas of articular cartilage were noted macroscopically in 0/8 placebo-treated dogs and in 2/8 dogs from each of the three marbofloxacin-treated groups. These areas usually correlated microscopically with areas of vascularity of the articular surface, but could not be confirmed microscopically in all animals. They consisted of large blood vessels in mature fibrous connective tissue, with no indication of active vascularization due to drug-induced damage. They were considered most likely to be developmental anomalies or normal variations of the joint surface and were not considered to be related to drug treatment.

Marbofloxacin was administered to 12- to 14-month-old beagle dogs at a dosage of 25 mg/lb/day for 12 days. Decreased food consumption, vomiting, dehydration, excessive salivation, tremors, reddened skin, facial swelling, decreased activity and weight loss were seen in treated dogs. No clinical lameness was noted. As in the 42 day study, grossly visible, focal, red areas of articular cartilage were seen. These findings were noted in 2/6 placebo-treated dogs and in 4/6 marbofloxacin-treated dogs. The foci were areas of fibrocartilage with prominent vascularization or increased vascularization of subchondral bone. Due to the appearance microscopically and macroscopically, these red foci were described as likely to be developmental anomalies or normal variations in articular cartilage.

Marbofloxacin administered to 3- to 4-month-old, large breed, purpose-bred mongrel dogs at a dosage of 5 mg/lb/day for 14 days resulted in marked lameness in all dogs due to articular cartilage lesions. Lameness was accompanied by decreased appetite and activity.

## Cats:

Marbofloxacin was administered for 42 consecutive days to 24 cats approximately 8 months old (8 cats per treatment group) at the dosages of 2.5, 7.5 and 12.5 mg/lb/day (5.5, 16.5 and 27.5 mg/kg/day). Treatment with marbofloxacin did not produce adverse effects on body weights, food consumption, serum chemistry, urinalysis or organ weight parameters. Decreased segmented neutrophil counts were observed in some cats in all treatment groups, including the placebo group, but mean counts were significantly lower in the marbofloxacin-treated groups. In some cats, absolute neutrophil counts were below normal reference values (as low as 615 neutrophils/µL in a marbofloxacin-treated cat and as low as 882 neutrophils/uL in a placebo-treated cat). Other hematological observations were not adversely affected. Clinical signs were occasionally noted in cats in the highest dosage group: excessive salivation in 4/8 cats and redness of ear pinnae in 2/8 cats. Macroscopic changes in the articular cartilage of femurs were seen in one cat receiving 7.5 mg/lb and in 3 cats receiving 12.5 mg/lb. Microscopically, these gross lesions were related to a focal or multifocal chondropathy. Microscopic chondropathy not associated with macroscopic observations was also present in one cat treated with 2.5 mg/lb daily (1X the upper end of the dose range) and one additional cat treated with 7.5 mg/lb daily. There was no evidence of lameness during the course of the study. A perivascular to diffuse dermatitis was seen microscopically in one mid-dose cat and 4 high-dose cats. Funduscopic exam by a board-certified ophthalmologist and histologic examination of retina and optic nerve by ocular pathologists revealed no lesions in any of the treatment groups.

Marbofloxacin was also administered orally to 6 cats approximately 8 months of age for 14 consecutive days at a dosage of 25 mg/lb/day (55 mg/kg/day). Clinical signs associated with drug intolerance were excessive salivation in 5/6 cats and redness of ear pinnae in all cats after 8 days of treatment. Emesis was noted occasionally in several cats and diminished activity was noted in one cat. Decreased food intake was noted in some animals, primarily males, when compared to controls. Perivascular to diffuse dermatitis was seen microscopically in the pinnae of all treated animals and in the standard skin samples of several animals. There was focal or multifocal articular chondropathy in 2/6 treated animals. One treated cat had a duodenal mucosal erosion and one treated cat had a pyloric ulcer. There were no observations of lameness and no adverse effects on hematology, clinical chemistry, urinalysis, or organ weight parameters. Funduscopic examination by a board-certified ophthalmologist and histologic examination of retina and optic nerve by ocular pathologists revealed no lesions.

A study was conducted to investigate the effect of marbofloxacin on articular cartilage of skeletally mature cats 12–14 months of age. Forty cats were randomly assigned to 4 groups of 10 cats each. Groups received placebo or marbofloxacin at dosages of 1.25, 3.75 or 7.5 mg/lb/day (2.75, 8.25 or 16.5 mg/kg/day) for 42 consecutive days. There were no treatment-related pathological changes in the joints or other tissues. Emesis and soft stools was noted in all treatment groups, including placebo, and increased in frequency with increasing dose and duration of treatment. Emesis was more apparent in the high-dose males.

## **STORAGE CONDITIONS**

Store at 20° to 25°C (68° to 77°F); excursions permitted between 15° and 30°C (59° and 86°F) [see USP Controlled Room Temperature]

## HOW SUPPLIED

Delaquin<sup>TM</sup> Chewable Tablets are available in the following strengths of marbofloxacin and bottle sizes:

25 mg scored tablets supplied in bottles that contain 100 tablets (NDC No. 46066-171-32) or 250 tablets (NDC No. 46066-171-33)

50 mg scored tablets supplied in bottles that contain 100 tablets (NDC No. 46066-173-32) or 250 tablets (NDC No.46066-173-33)

100 mg scored tablets supplied in a 50 tablet bottle (NDC No. 46066-175-31) 200 mg scored tablets supplied in a 50 tablet bottle (NDC No. 46066-176-31)

#### REFERENCES

1. Schneider M, *et al*: Pharmacokinetics of marbofloxacin in dogs after oral and parenteral administration. J Vet Pharmacol Therap 19:56–61, 1996.

To report suspected adverse drug events, for technical assistance or to obtain a copy of the Safety Data Sheet, contact manufacturer at 1-833-571-1525. For additional information about adverse drug experience reporting for animal drugs, contact FDA at 1-888-FDA-VETS or http://www.fda.gov/reportanimalae.

Approved by FDA under ANADA # 200-733

Piveral.

Manufactured for:

Aspen Veterinary Resources<sup>®</sup>, LTD. Liberty, MO 64068

#### pivetalvet.com

P0109.FPH Rev.02/23

Made in India

## PRINCIPAL DISPLAY PANEL - 25 MG (100's count) BOTTLE LABEL

NDC: 46066-171-32

#### **Delaquin<sup>™</sup>**

#### (marbofloxacin)

#### **Chewable Tablets**

For oral use in dogs and cats only

#### Antibacterial

#### 25 mg

**Caution**: Federal law restricts this drug to use by or on the order of a licensed veterinarian.

## Federal law prohibits the extralabel use of this drug in food-producing animals.

Approved by FDA under ANADA # 200-733

## **100 Tablets**



## PRINCIPAL DISPLAY PANEL - 25 MG (250's count) BOTTLE LABEL

NDC:46066-171-33

#### **Delaquin<sup>™</sup>**

(marbofloxacin)

#### **Chewable Tablets**

For oral use in dogs and cats only

#### Antibacterial

## 25 mg

**Caution**: Federal law restricts this drug to use by or on the order of a licensed veterinarian.

# Federal law prohibits the extralabel use of this drug in food-producing animals.

Approved by FDA under ANADA # 200-733

## 250 Tablets



## PRINCIPAL DISPLAY PANEL - 50 MG (100's count) BOTTLE LABEL

## NDC: 46066-173-32

## Delaquin<sup>™</sup>

## (marbofloxacin)

## **Chewable Tablets**

For oral use in dogs only

## Antibacterial

## 50 mg

**Caution**: Federal law restricts this drug to use by or on the order of a licensed veterinarian.

# Federal law prohibits the extralabel use of this drug in food-producing animals.

Approved by FDA under ANADA # 200-733



## PRINCIPAL DISPLAY PANEL - 50 MG (250's count) BOTTLE LABEL

NDC: 46066-173-33

## **Delaquin**<sup>™</sup>

#### (marbofloxacin)

#### **Chewable Tablets**

For oral use in dogs only

## Antibacterial

#### 50 mg

**Caution**: Federal law restricts this drug to use by or on the order of a licensed veterinarian.

## Federal law prohibits the extralabel use of this drug in food-producing animals.

Approved by FDA under ANADA # 200-733



## PRINCIPAL DISPLAY PANEL - 100 MG (50's count) BOTTLE LABEL

NDC: 46066-175-31

## Delaquin<sup>™</sup>

## (marbofloxacin)

## **Chewable Tablets**

For oral use in dogs only

## Antibacterial

## 100 mg

**Caution**: Federal law restricts this drug to use by or on the order of a licensed veterinarian.

## Federal law prohibits the extralabel use of this drug in food-producing animals.

Approved by FDA under ANADA # 200-733



## PRINCIPAL DISPLAY PANEL - 200 MG (50's count) BOTTLE LABEL

NDC: 46066-176-31

## Delaquin<sup>™</sup>

## (marbofloxacin)

## **Chewable Tablets**

For oral use in dogs only

## Antibacterial

## 200 mg

**Caution**: Federal law restricts this drug to use by or on the order of a licensed veterinarian.

# Federal law prohibits the extralabel use of this drug in food-producing animals.

Approved by FDA under ANADA # 200-733



	Ν						
marbofloxacir	tablet, chewa	able					
Product In	formation						
Product Type		PRESCRIPTION ANIM		Itom Cod	e (Source)		6066-171
Route of Adr		ORAL		item cou	e (Source)	NDC.4	.0000-171
Route of Adr	ninistration	ORAL					
Active Ingr	edient/Activ	e Moiety					
Active mgi		gredient Name			Basis of St	renath	Strenat
MARBOFLOXA		U898T) (MARBOFLOXACI	N - UNII:8X09W	(U898T)	MARBOFLOXAC	-	25 mg
Product Ch	aracteristic	-					
		-					
Color	BROWN (Off Wh	ite to brown colored mo	ottled)		Score		2 pieces
<b>C</b> 1	DOLINID				<b>a</b> '		0
-	ROUND				Size		8mm
Flavor	ROUND MEAT ((beef))				Size Imprint Cod		8mm F;13;25
Shape Flavor Contains					0.20		
Flavor					0.20		
Flavor Contains Packaging # Item C	MEAT ((beef))	cage Description	Marketin	g Start D	Imprint Cod	e	
Flavor Contains <b>Packaging</b>	MEAT ((beef))	<b>cage Description</b> 1 BOTTLE	Marketin	g Start D	Imprint Cod	e	F;13;25
Flavor Contains Packaging # Item C	MEAT ((beef)) ode Paci 71-32 100 in 1		Marketin	g Start D	Imprint Cod	e	F;13;25
Flavor Contains Packaging # Item C 1 NDC:46066-1	MEAT ((beef)) ode Paci 71-32 100 in 1	1 BOTTLE	Marketin	g Start D	Imprint Cod	e	F;13;25
Flavor Contains Packaging # Item C 1 NDC:46066-1 2 NDC:46066-1	MEAT ((beef)) ode Paci 71-32 100 in 1	1 BOTTLE 1 BOTTLE	Marketin	g Start D	Imprint Cod	e	F;13;25
Flavor Contains Packaging # Item C 1 NDC:46066-1 2 NDC:46066-1	MEAT ((beef)) MEAT ((beef)) 71-32 100 in 1 71-33 250 in 1 9 Applie	1 BOTTLE 1 BOTTLE		Marke	Imprint Cod	e ceting E Marke	F;13;25

<b>DELAQU</b> marbofloxad		. chewabl	е					
Product I	Informa	tion						
Product Ty	/pe		PRESCRIPTION ANIM	AL DRUG	ltem Cod	le (Source)	NDC:4	46066-173
Route of A	dministra	ation	ORAL					
Active Ing	gredient	Active	Moiety					
		Ingr	edient Name			Basis of Str	ength	Strength
MARBOFLO	XACIN (UNI	I: 8X09WU8	98T) (MARBOFLOXACI	N - UNII:8X09\	MU898T)	MARBOFLOXACII	N	50 mg
Product (	Characte	eristics						
Color			to brown colored mo	ottled)		Score		2 pieces
Shape	ROUND					Size		11mm
Flavor	MEAT (	(beef))				Imprint Code	•	F;13;50
Contains								
Packagin	a							
# Item 1 NDC:46066	<b>Code</b> 6-173-32	<b>Packa</b> 100 in 1 B 250 in 1 B		Marketin	ig Start D	Date Mark	eting E	End Date
# Item 1 NDC:46066 2 NDC:46066 Marketi Market	Code 6-173-32 6-173-33 ing Inf ting	100 in 1 B 250 in 1 B	OTTLE OTTLE		Marke	Date Marke	Marke	End Date
<ul> <li># Item</li> <li>1 NDC:46066</li> <li>2 NDC:46066</li> <li>Marketi</li> <li>Market</li> <li>Catego</li> </ul>	Code 6-173-32 6-173-33 ing Inf ting ory	100 in 1 B 250 in 1 B	OTTLE OTTLE ion tion Number or M Citation		Marke	eting Start Date	Marke	eting End
<ol> <li>NDC:46060</li> <li>NDC:46060</li> <li>Marketi Market Catego</li> <li>ANADA</li> <li>DELAQU</li> <li>marbofloxad</li> </ol>	Code 6-173-32 6-173-33 ing Inf ting ory A JIN cin tablet,	100 in 1 B 250 in 1 B <b>ormat</b> Applicat	OTTLE OTTLE ion Lion Number or M Citation 33		Marke	eting Start Date	Marke	eting End
<ul> <li># Item</li> <li>NDC:46066</li> <li>NDC:46066</li> <li>Marketi</li> <li>Marketi</li> <li>Catego</li> <li>ANADA</li> <li>DELAQU</li> <li>narbofloxac</li> <li>Product I</li> </ul>	Code 6-173-32 6-173-33 ing Inf ting ory A JIN cin tablet, Informa	100 in 1 B 250 in 1 B <b>ormat</b> Applicat	OTTLE OTTLE ion tion Number or M Citation 33	onograph	Marke 1 04/11/202	eting Start Date 23	Marke	eting End Date
# Item 1 NDC:46066 2 NDC:46066 2 NDC:46066 Marketi Catego ANADA DELAQU narbofloxac Product I Product Ty	Code 6-173-32 6-173-33 ing Inf ting ory A JIN cin tablet, Informa ype	100 in 1 B 250 in 1 B <b>ormat</b> Applicat	OTTLE OTTLE ion tion Number or M Citation 33 e PRESCRIPTION ANIMA	onograph	Marke 1 04/11/202	eting Start Date	Marke	eting End
# Item 1 NDC:46066 2 NDC:46066 2 NDC:46066 Marketi Catego ANADA DELAQU narbofloxac Product I Product Ty	Code 6-173-32 6-173-33 ing Inf ting ory A JIN cin tablet, Informa ype	100 in 1 B 250 in 1 B <b>ormat</b> Applicat	OTTLE OTTLE ion tion Number or M Citation 33	onograph	Marke 1 04/11/202	eting Start Date 23	Marke	eting End Date
<ul> <li># Item</li> <li>NDC:46066</li> <li>NDC:46066</li> <li>Marketi</li> <li>Marketi</li> <li>Catego</li> <li>ANADA</li> </ul> DELAQU narbofloxad Product I Product Ty Route of A	Code 6-173-32 6-173-33 ing Inf ting ory A JIN cin tablet, Informa ype Administra	100 in 1 B 250 in 1 B <b>Format</b> Applicat ANADA2007 , chewabl tion	OTTLE OTTLE ion tion Number or M Citation 33 e PRESCRIPTION ANIM. ORAL	onograph	Marke 1 04/11/202	eting Start Date 23	Marke	eting End Date
<ul> <li># Item</li> <li>1 NDC:46066</li> <li>2 NDC:46066</li> <li>Marketi</li> <li>Marketi</li> <li>Catego</li> <li>ANADA</li> </ul>	Code 6-173-32 6-173-33 ing Inf ting ory A JIN cin tablet, Informa ype Administra	100 in 1 B 250 in 1 B cormat Applicat ANADA2007 , chewabl tion ation	OTTLE OTTLE ion tion Number or M Citation 33 e PRESCRIPTION ANIM. ORAL	onograph	Marke 1 04/11/202	eting Start Date 23	Marke D NDC:4	eting End Date

Product Cha	aract	eristics						
Color	BROW	V (Off white	to brown colored mo	ttled)		Score		2 pieces
Shape	ROUNE	)				Size		13mm
Flavor	MEAT (	(beef))				Imprint Cod	de	F;13;100
Contains								
Packaging								
# Item Co	de	Packa	ge Description	Marketin	g Start D	Date Mai	rketing	End Date
<b>1</b> NDC:46066-17	75-31	50 in 1 BC	DTTLE					
Marketin	g Inf	format	ion					
Marketing Category		Applica	tion Number or M Citation	onograph		eting Start Date		eting End Date
ANADA	1	ANADA2007	33		04/11/20	23		
	-							
DELAQUIN								
marbofloxacin	tablet	, chewabl	e					
Product Inf	orma	tion						
Product Type			PRESCRIPTION ANIM	AL DRUG	Item Coo	le (Source)	NDC:	46066-176
Route of Adm	inistra	ation	ORAL					
Active Ingre	diam		Maiaty					
Active Ingre	alen		-					Charles and the
MARROELOXAC	<b>INI</b> (LINI	_	<b>edient Name</b> 98T) (MARBOFLOXACI		11000T)	MARBOFLOXA	-	200 mg
MARBOFLOAAC		1. 67097006	961) (MARDUFLUAACI		100901)	MARDUFLUXA		200 mg
<b>Product Cha</b>	aract	eristics						
Color	BROW	N (Off white	to brown coored mo	ttled)		Score		2 pieces
Shape	ROUNE	)				Size		19mm
Flavor	MEAT	((beef))				Imprint Cod	le	F;13;200
Contains								
Packaging								
# Item Co	de	Packa	ge Description	Marketin	g Start D	Date Mai	rketing	End Date
<b>1</b> NDC:46066-17	76-31	50 in 1 BC						
Marketin	g Inf	format	ion					

Marketing	Application Number or Monograph	Marketing Start	Marketing End
Category	Citation	Date	Date
ANADA	ANADA200733	04/11/2023	

## Labeler - ASPEN VETERINARY RESOURCES®, LTD (627265361)

## **Registrant -** FELIX PHARMACEUTICALS PRIVATE LIMITED (985612369)

Revised: 3/2023

ASPEN VETERINARY RESOURCES®, LTD