ISOPROTERENOL HYDROCHLORIDE- isoproterenol hydrochloride injection, solution Heritage Pharmaceuticals Inc. d/b/a Avet Pharmaceuticals Inc. HIGHLIGHTS OF PRESCRIBING INFORMATION These highlights do not include all the information needed to use ISOPROTERENOL HYDROCHLORIDE INJECTION safely and effectively. See full prescribing information for ISOPROTERENOL HYDROCHLORIDE INJECTION. ISOPROTERENOL HYDROCHLORIDE injection, for intravenous use Initial U.S. Approval: 1956 ----- INDICATIONS AND USAGE Isoproterenol hydrochloride injection is a beta-adrenergic agonist indicated: • To improve hemodynamic status in patients in distributive shock and shock due to reduced cardiac output (1) For treatment of bronchospasm occurring during anesthesia (1) ------DOSAGE AND ADMINISTRATION ------ Initiate isoproterenol hydrochloride injection at the lowest recommended dose and increase gradually based on patient response (2.2) Recommended initial dosage: • Shock: 0.5 mcg to 5 mcg per minute as an intravenous infusion (2.2) • Bronchospasm: 10 mcg to 20 mcg intravenous injection (2.2) ------DOSAGE FORMS AND STRENGTHS ------Injection: 0.2 mg/mL and 1 mg/5 mL (0.2 mg/mL) single dose vial (3) ------ CONTRAINDICATIONS ------Isoproterenol hydrochloride injection is contraindicated in patients with: • Tachycardia (4) Ventricular arrhythmias (4) Angina pectoris (4) ------WARNINGS AND PRECAUTIONS ------• Cardiac arrhythmias and ischemia may be induced by isoproterenol hydrochloride injection (5.1) • Sulfite: Isoproterenol hydrochloride injection contains metabisulfite, which may cause allergic reaction (5.2)----- ADVERSE REACTIONS

Common adverse reactions with isoproterenol include tachycardia and palpitations (6)

To report SUSPECTED ADVERSE REACTIONS, contact Avet Pharmaceuticals Inc. at 1-866-901-DRUG (3784) or FDA at 1-800-FDA-1088 or www.fda.gov/medwatch.

------DRUG INTERACTIONS -------

- Do not administer isoproterenol hydrochloride injection and epinephrine simultaneously due to combined effects may induce serious arrhythmias (7)
- Concomitant use of tricyclic antidepressants, monoamine oxidase inhibitors, levothyroxine sodium and certain antihistamines; hemodynamic parameters may potentiate a clinical response of isoproterenol (7)
- Beta-adrenergic blocking drugs may reduce cardiostimulating and bronchodilating effects of isoproterenol (7)

Revised: 1/2024

FULL PRESCRIBING INFORMATION: CONTENTS*

1 INDICATIONS AND USAGE

2 DOSAGE AND ADMINISTRATION

- 2.1 General Considerations
- 2.2 Recommended Dosage
- **3 DOSAGE FORMS AND STRENGTHS**
- **4 CONTRAINDICATIONS**
- 5 WARNINGS AND PRECAUTIONS
 - 5.1 Cardiac Arrhythmias and Ischemia
 - 5.2 Allergic Reactions associated with Sulfite
- **6 ADVERSE REACTIONS**
- 7 DRUG INTERACTIONS

8 USE IN SPECIFIC POPULATIONS

- 8.1 Pregnancy
- 8.2 Lactation
- 8.4 Pediatric Use
- 8.5 Geriatric Use
- 10 OVERDOSAGE
- 11 DESCRIPTION

12 CLINICAL PHARMACOLOGY

- 12.1 Mechanism of Action
- 12.2 Pharmacodynamics
- 12.3 Pharmacokinetics

13 NONCLINICAL TOXICOLOGY

13.1 Carcinogenesis, Mutagenesis, Impairment of Fertility

16 HOW SUPPLIED/STORAGE AND HANDLING

* Sections or subsections omitted from the full prescribing information are not listed.

FULL PRESCRIBING INFORMATION

1 INDICATIONS AND USAGE

Isoproterenol hydrochloride injection is indicated:

- To improve hemodynamic status in patients in distributive shock and shock due to reduced cardiac output
- For bronchospasm occurring during anesthesia

2 DOSAGE AND ADMINISTRATION

2.1 General Considerations

Inspect visually for particulate matter and discoloration prior to administration, whenever solution and container permit. Do not use if the injection is pinkish or darker than slightly yellow or contains a precipitate. Discard any unused portion.

Diluted solution should be used immediately. Unused material should be discarded.

2.2 Recommended Dosage

Dosage should generally be started at the lowest recommended dose and increased gradually based on patient response.

Recommended dosage for adults with shock and hypoperfusion states:

Route of Administration	Preparation of Dilution†	Infusion Rate††
	Dilute 5 mL (1 mg) in 500 mL	
	of 5% Dextrose Injection, USP	(0.25 mL to 2.5 mL of diluted
	_	solution)

†Concentrations up to 10 times greater have been used when limitation of volume is essential.

††Rates over 30 mcg per minute have been used in advanced stages of shock. Adjust the rate of infusion based on heart rate, central venous pressure, systemic blood pressure, and urine flow. If the heart rate exceeds 110 beats per minute, consider decreasing or temporarily discontinuing the infusion.

Recommended dosage for adults with bronchospasm occurring during anesthesia:

Route of			Subsequent Dose
Administration	Preparation of Dilution	Initial Dose	
Bolus	Dilute 1 mL (0.2 mg) to 10	10 mcg to 20 mcg	The initial dose may be
	mL with	(0.5	
intravenous	Sodium Chloride Injection,	mL to 1 mL of	repeated when
injection	USP, or	diluted	necessary
	5% Dextrose Injection, USP	solution)	

There are no well-controlled studies in children to establish appropriate dosing; however, the American Heart Association recommends an initial infusion rate of 0.1 mcg/kg/min, with the usual range being

0.1 mcg/kg/min to 1 mcg/kg/min.

3 DOSAGE FORMS AND STRENGTHS

Injection solution: single dose, clear glass vials containing isoproterenol hydrochloride injection, USP is clear colorless to slightly yellow colored solution, free from visible particles.

- 1 mL containing 0.2 mg/1 mL (0.2 mg/mL)
- 5 mL containing 1 mg/5 mL (0.2 mg/mL)

4 CONTRAINDICATIONS

Isoproterenol hydrochloride injection is contraindicated in patients with:

• tachycardia

- ventricular arrhythmias
- angina pectoris

5 WARNINGS AND PRECAUTIONS

5.1 Cardiac Arrhythmias and Ischemia

Isoproterenol may induce cardiac arrhythmias and myocardial ischemia in patients, especially patients with coronary artery disease, or cardiomyopathy.

5.2 Allergic Reactions associated with Sulfite

Isoproterenol hydrochloride injection contains sodium metabisulfite, which may cause mild to severe allergic reactions including anaphylaxis or asthmatic episodes, particularly in patients with a history of allergies. However, the presence of metabisulfite in this product should not preclude its use for treatment in emergency situations, even if the patient is sulfite-sensitive, as the alternatives to using isoproterenol in a life-threatening situation may not be satisfactory.

6 ADVERSE REACTIONS

The following adverse reactions have been associated with use of isoproterenol. Because these reactions are reported voluntarily from a population of uncertain size, it is not always possible to estimate their frequency reliably or to establish a causal relationship to drug exposure.

Nervous system disorders: Nervousness, headache, dizziness, visual blurring

Cardiovascular: Tachycardia, tachyarrhythmias, palpitations, angina, ventricular arrhythmias, Adams-Stokes attacks, pulmonary edema

Respiratory: Dyspnea

Other: Flushing of the skin, sweating, mild tremors, pallor, nausea

7 DRUG INTERACTIONS

Table 1. Clinically Relevant Interactions with Isoproterenol

Epinephrine			
·	Both drugs are direct cardiac stimulants, and their combined effects may induce serious arrhythmias upon simultaneous administration.		
	Isoproterenol hydrochloride injection and epinephrine should not be administered simultaneously.		
Drugs that may p	potentiate clinical response of Isoproterenol		
Clinical Impact The effects of isoproterenol may be potentiated by tricyclic antidepressants, monoamine oxidase inhibitors, levothyroxine sodium, and certain antihistamines, notable			

	chlorpheniramine, tripelennamine, and diphenhydramine.
Intervention	Monitor hemodynamic parameters in patients who
	concurrently are taking tricyclic antidepressants,
	monoamine oxidase inhibitors, levothyroxine sodium and
	certain antihistamines. Adjust doses
	appropriately.
Drugs that may	reduce clinical response of Isoproterenol
Clinical Impact	The cardiostimulating and bronchodilating effects of
	isoproterenol are antagonized by beta-adrenergic blocking
	drugs, such as propranolol.
Intervention	Monitor for hemodynamic response and relief of
	bronchospasm and
	adjust dose appropriately.

8 USE IN SPECIFIC POPULATIONS

8.1 Pregnancy

Risk Summary

Prolonged experience with isoproterenol use in pregnant women over several decades, based on published literature, do not identify a drug associated risk of major birth defects, miscarriage or adverse maternal or fetal outcomes. However, there are risks to the mother and fetus associated with isoproterenol use during labor or delivery (see Clinical Considerations).

The estimated background risk of major birth defects and miscarriage for the indicated population is unknown. All pregnancies have a background risk of birth defect, loss, or other adverse outcomes. In the United States general population, the estimated background risk of major birth defects and miscarriage in clinically recognized pregnancies is 2 to 4% and 15 to 20%, respectively.

Clinical Considerations

Hypotension associated with shock is a medical emergency in pregnancy which can be fatal if left untreated. Delaying treatment in pregnant women with hypotension associated with shock may increase the risk of maternal and fetal morbidity and mortality. Life-sustaining therapy for the pregnant woman should not be withheld due to potential concerns regarding the effects of isoproterenol on the fetus.

Labor and Delivery

Isoproterenol usually inhibits spontaneous or oxytocin induced contractions of the pregnant human uterus and may delay the second stage of labor. Avoid isoproterenol during the second stage of labor. Avoid isoproterenol in obstetrics when maternal blood pressure exceeds 130/80 mmHg.

Although isoproterenol may improve maternal hypotension associated with shock, it may result in uterine vasoconstriction, decreased uterine blood flow, uterine atony with hemorrhage, and fetal anoxia.

8.2 Lactation

Risk Summary

There is no information regarding the presence of isoproterenol in milk or the effects of isoproterenol on the breastfed infant or on milk production. However, due to its short half-life, isoproterenol exposure is expected to be very low in the breastfed infant.

8.4 Pediatric Use

Safety and efficacy of isoproterenol in pediatric patients have not been established.

Intravenous infusions of isoproterenol in refractory asthmatic children at rates of 0.05 to 2.7 μ g/kg/min have caused clinical deterioration, myocardial necrosis, congestive heart failure and death. The risks of cardiac toxicity appear to be increased by some factors [acidosis, hypoxemia, coadministration of corticosteroids, coadministration of methylxanthines (theophylline, theobromine) or aminophylline] that are especially likely to be present in these patients. If I.V. isoproterenol is used in children with refractory asthma, patient monitoring must include continuous assessment of vital signs, frequent electrocardiography, and daily measurements of cardiac enzymes, including CPK-MB.

8.5 Geriatric Use

Clinical studies of isoproterenol hydrochloride injection did not include sufficient numbers of subjects aged 65 and over to determine whether they respond differently from younger subjects in clinical circumstances. There are, however, some data that suggest that elderly healthy or hypertensive patients are less responsive to beta-adrenergic stimulation than are younger subjects. In general, dose selection for elderly patients should be cautious, usually starting at the low end of the dosing range, reflecting the greater frequency of decreased hepatic, renal or cardiac function and of concomitant diseases or other drug therapy.

10 OVERDOSAGE

Overdosage of isoproterenol can cause tachycardia or other arrhythmias, palpitations, angina, hypotension, or hypertension. In case of overdosage, reduce the rate of administration or discontinue isoproterenol hydrochloride injection until patient's condition stabilizes. Monitor blood pressure, pulse, respiration, and EKG.

It is not known whether isoproterenol hydrochloride is dialyzable.

11 DESCRIPTION

Isoproterenol hydrochloride, USP is 3,4-Dihydroxy- α -[(isopropylamino)methyl] benzyl alcohol hydrochloride, a beta-adrenergic agonist and a synthetic sympathomimetic amine that is structurally related to epinephrine. The molecular formula is $C_{11}H_{17}NO_3 \cdot HCl$. It has a molecular weight of 247.72 and the following structural formula:

Isoproterenol hydrochloride is a racemic compound.

Each milliliter of the sterile solution contains:		
Isoproterenol hydrochloride, USP		0.2 mg
Edetate Disodium (EDTA)		0.2 mg
Sodium Citrate Dihydrate		2.07 mg
Citric Acid, Anhydrous		2.5 mg
Sodium Chloride		7.0 mg
Water for Injection	qs	1.0 mL

The pH is adjusted between 2.5 and 3.5 with hydrochloric acid and/or sodium hydroxide. The sterile solution is nonpyrogenic and can be administered by the intravenous route.

12 CLINICAL PHARMACOLOGY

12.1 Mechanism of Action

Isoproterenol is a potent nonselective beta-adrenergic agonist with very low affinity for alpha-adrenergic receptors.

12.2 Pharmacodynamics

Intravenous infusion of isoproterenol in man lowers peripheral vascular resistance, primarily in skeletal muscle but also in renal and mesenteric vascular beds. Diastolic pressure falls. Renal blood flow is decreased in normotensive subjects but is increased markedly in shock. Systolic blood pressure may remain unchanged or rise, although mean arterial pressure typically falls. Cardiac output is increased because of the positive inotropic and chronotropic effects of the drug in the face of diminished peripheral vascular resistance.

Isoproterenol relaxes almost all varieties of smooth muscle when the tone is high, but this action is most pronounced on bronchial and gastrointestinal smooth muscle. It prevents or relieves bronchoconstriction, but tolerance to this effect develops with overuse of the drug.

In man, isoproterenol causes less hyperglycemia than does epinephrine. Isoproterenol and epinephrine are equally effective in stimulating the release of free fatty acids and energy production.

12.3 Pharmacokinetics

<u>Absorption</u>

Isoproterenol is readily absorbed when given parenterally or as an aerosol.

Elimination

Isoproterenol is metabolized primarily in the liver and other tissues by COMT. Isoproterenol is a relatively poor substrate for MAO and is not taken up by sympathetic neurons to the same extent as are epinephrine and norepinephrine. The duration of action of isoproterenol may therefore be longer than that of epinephrine but is still brief.

13 NONCLINICAL TOXICOLOGY

13.1 Carcinogenesis, Mutagenesis, Impairment of Fertility

Long-term studies in animals to evaluate the carcinogenic potential of isoproterenol hydrochloride have not been done. Mutagenic potential and effect on fertility have not been determined. There is no evidence from human experience that isoproterenol hydrochloride injection may be carcinogenic or mutagenic or that it impairs fertility.

16 HOW SUPPLIED/STORAGE AND HANDLING

NDC	Fill	Concentration	Quantity/Container
23155-660-41		0.2 mg/mL	10 Single-dose vials (1 mL) in
			carton
23155-660-42	1 mL		25 Single-dose vials (1 mL) in
	T 1111		carton
23155-660-43			5 Single-dose vials (1 mL) in
			carton
23155-661-41		1 mg/5 mL	10 Single-dose vials (5 mL) in
	5 mL	(0.2 mg/mL)	carton
23155-661-42	JIIL		5 Single-dose vials (5 mL) in
			carton

Protect from light. Keep in opaque container until used.

Store at 20° to 25°C (68° to 77°F); excursions permitted between 15° to 30°C (59° to 86°F) [See USP Controlled Room Temperature].

Do not use if the injection is pinkish or darker than slightly yellow or contains a precipitate. Discard unused portion.

Manufactured by:

Emcure Pharmaceuticals Ltd.,

Sanand, Ahmedabad-382110, India.

Manufactured for:

Avet Pharmaceuticals Inc.

East Brunswick, NJ 08816

1.866.901.DRUG (3784)



Revised: 02/2023

PACKAGE LABEL.PRINCIPAL DISPLAY PANEL

NDC 23155-660-31

Rx only

Isoproterenol

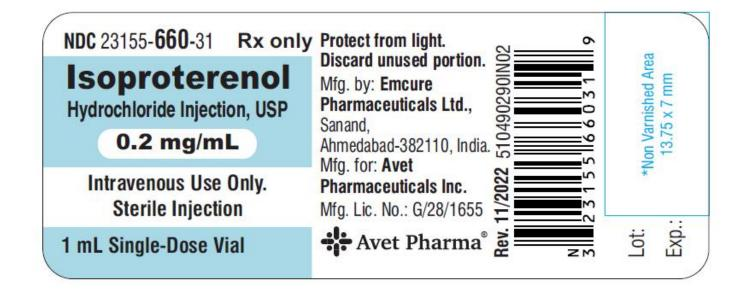
Hydrochloride Injection, USP

0.2 mg/mL

Intravenous Use Only.

Sterile Injection

1 mL Single Dose Vial



NDC 23155-660-41

Rx only

Isoproterenol


Hydrochloride Injection, USP

0.2 mg/mL

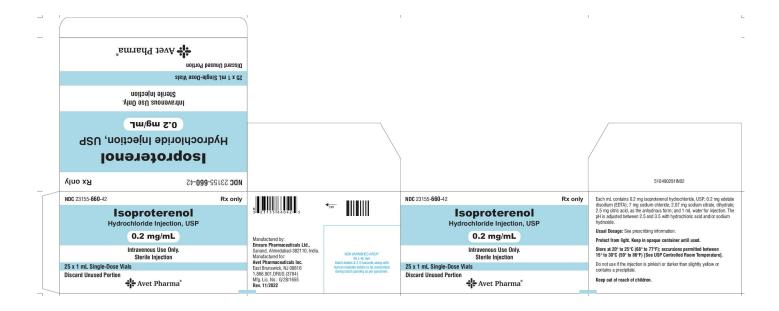
Intravenous Use Only.

10 x 1 mL Single Dose Vials

Sterile Injection Discard Unused Portion



NDC 23155-660-42
Rx only
Isoproterenol
Hydrochloride Injection, USP
0.2 mg/mL
Intravenous Use Only.
Sterile Injection
25 x 1 mL Single Dose Vials
Discard unused portion.



NDC 23155-660-43

Rx only

Isoproterenol

Hydrochloride Injection, USP

0.2 mg/mL

Intravenous Use Only.

Sterile Injection

5 x 1 mL Single Dose Vials

Discard unused portion.



NDC 23155-661-31

Rx only

Isoproterenol

Hydrochloride Injection, USP

1 mg/5 mL

0.2 mg/mL

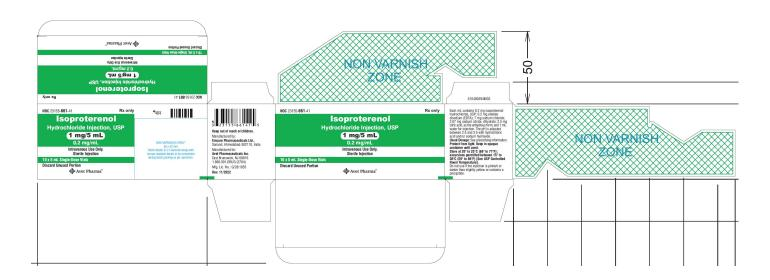
Intravenous Use Only.

Sterile Injection

5 mL Single Dose Vial



NDC 23155-661-41
Rx only
Isoproterenol
Hydrochloride Injection, USP
1 mg/5 mL
0.2 mg/mL
Intravenous Use Only.
Sterile Injection
10 x 5 mL Single Dose Vials
Discard unused portion.



Rx only

Isoproterenol

Hydrochloride Injection, USP

1 mg/5 mL

0.2 mg/mL

Intravenous Use Only.

Sterile Injection

5 x 5 mL Single Dose Vials

Discard unused portion.



ISOPROTERENOL HYDROCHLORIDE

isoproterenol hydrochloride injection, solution

Product Information					
Product Type	HUMAN PRESCRIPTION DRUG	Item Code (Source)	NDC:23155-660		
Route of Administration	INTRAVENOUS				

Active Ingredient/Active Moiety				
Ingredient Name	Basis of Strength	Strength		
ISOPROTERENOL HYDROCHLORIDE (UNII: DIA2A74855) (ISOPROTERENO - UNII:L628TT009W)	L ISOPROTERENOL HYDROCHLORIDE	0.2 mg in 1 mL		

Inactive Ingredients

Ingredient Name	Strength
EDETATE DISODIUM (UNII: 7FLD91C86K)	0.2 mg in 1 mL
SODIUM CHLORIDE (UNII: 451W47IQ8X)	7 mg in 1 mL
TRISODIUM CITRATE DIHYDRATE (UNII: B22547B95K)	2.07 mg in 1 mL
ANHYDROUS CITRIC ACID (UNII: XF417D3PSL)	2.5 mg in 1 mL
WATER (UNII: 059QF0KO0R)	
HYDROCHLORIC ACID (UNII: QTT17582CB)	
SODIUM HYDROXIDE (UNII: 55X04QC32I)	

P	Packaging				
#	Item Code	Package Description	Marketing Start Date	Marketing End Date	
1	NDC:23155-660- 41	10 in 1 CARTON	11/19/2021		
1	NDC:23155-660- 31	1 mL in 1 VIAL; Type 0: Not a Combination Product			
2	NDC:23155-660- 42	25 in 1 CARTON	11/19/2021		
2	NDC:23155-660- 31	1 mL in 1 VIAL; Type 0: Not a Combination Product			
3	NDC:23155-660- 43	5 in 1 CARTON	11/19/2021		
3	NDC:23155-660- 31	1 mL in 1 VIAL; Type 0: Not a Combination Product			

Marketing Information				
Marketing Application Number or Monograph Marketing Start Marketing End Category Citation Date Date				
ANDA	ANDA212189	11/19/2021		

ISOPROTERENOL HYDROCHLORIDE

isoproterenol hydrochloride injection, solution

Product Information				
Product Type	HUMAN PRESCRIPTION DRUG	Item Code (Source)	NDC:23155-661	
Route of Administration	INTRAVENOUS			

Active Ingredient/Active Moiety			
Ingredient Name	Basis of Strength	Strength	
ISOPROTERENOL HYDROCHLORIDE (UNII: DIA2A74855) (ISOPROTERENOL - UNII:L628TT009W)	ISOPROTERENOL HYDROCHLORIDE	0.2 mg in 1 mL	

Inactive Ingredients	
Ingredient Name	Strength

EDETATE DISODIUM (UNII: 7FLD91C86K)	0.2 mg in 1 mL
SODIUM CHLORIDE (UNII: 451W47IQ8X)	7 mg in 1 mL
TRISODIUM CITRATE DIHYDRATE (UNII: B22547B95K)	2.07 mg in 1 mL
ANHYDROUS CITRIC ACID (UNII: XF417D3PSL)	2.5 mg in 1 mL
WATER (UNII: 059QF0KO0R)	
HYDROCHLORIC ACID (UNII: QTT17582CB)	
SODIUM HYDROXIDE (UNII: 55X04QC32I)	

Packaging				
#	Item Code	Package Description	Marketing Start Date	Marketing End Date
1	NDC:23155-661- 41	10 in 1 CARTON	11/19/2021	
1	NDC:23155-661- 31	5 mL in 1 VIAL; Type 0: Not a Combination Product		
2	NDC:23155-661- 42	5 in 1 CARTON	11/19/2021	
2	NDC:23155-661- 31	5 mL in 1 VIAL; Type 0: Not a Combination Product		

Marketing Information			
Marketing Category	Application Number or Monograph Citation	Marketing Start Date	Marketing End Date
ANDA	ANDA212189	11/19/2021	

Labeler - Heritage Pharmaceuticals Inc. d/b/a Avet Pharmaceuticals Inc. (780779901)

Registrant - AVET LIFESCIENCES PRIVATE LIMITED (853181664)

Establishment			
Name	Address	ID/FEI	Business Operations
Emcure Pharmaceuticals Limited		675467924	ANALYSIS(23155-660, 23155-661), MANUFACTURE(23155-660, 23155-661), PACK(23155-660, 23155-661), LABEL(23155-660, 23155-661)

Revised: 1/2024 Heritage Pharmaceuticals Inc. d/b/a Avet Pharmaceuticals Inc.