VISILAGE RX SILICONE GEL-PAD- elastomer, silicone, for scar management Vivera Pharmaceuticals, Inc.

VISILAGE R_X SILICONE GEL-PAD

VISILAGE R_X[®] SILICONE GEL-PAD

BY PRESCRIPTION ONLY

USES:

Visilage RX Silicone Gel-Pad[®] is intended for use in management and prevention of hypertrophic, keloid, and hyperpigmented scars from burns, surgeries, or traumatic injury of the skin.

CONTRAINDICATIONS:

Do not use on open wounds, sutured wounds, or when any dermatological conditions disrupt the skin (such as a rash or burn).

HOW SUPPLIED:

Non-sterile product is labeled as such and supplied in protective packaging and container.

WARNINGS, PRECAUTIONS, ADVERSE REACTIONS:

Possible complications include:

- Superficial maceration of the skin
- Skin discoloration
- Sheeting tack and thickness vary
- Rash
- Pruritus (itching skin)

Rashes may occur on skin under gel sheet due to poor or insufficient hygiene. Rashes may also result from wrapping gel sheet too tightly around skin. Should a rash or irritation of skin occur, stop use for a minimum 12 hours or until irritation subsides. If rash persists, discontinue use and contact a physician.

Discoloration of skin covered by gel sheeting may temporarily occur in patients with darker complexions.

Do not use creams, lotions, sun block, or other silicone products on your skin when wearing silicone gel sheeting. Only apply gel sheeting to clean, bare skin.

In case of consumption seek professional assistance or contact a Poison Control Center immediately at 1-800-222-1222.

DIRECTIONS FOR USE:

- 1) Wash your hands and the scar area with soap and water. Dry thoroughly.
- 2) Measure the **Visilage Rx Silicone Gel-Pad**[®] to fit the scar area so that the edges of the gel-pad extend at least 1/4" beyond the scar on all sides. Cut as needed.
- 3) Gently peel the gel-pad from the mylar release strip (it is normal for small bits of the gel to remain on the mylar release strip). Do not discard the mylar release strip.
- 4) Place the sticky side of the gel-pad directly onto the scar. For best results, wear the pad 8-12 hours per treatment. Wait 8-12 hours without use before next treatment.

- 5) When not wearing the gel-pad, place the gel-pad (sticky side) back onto the mylar release strip. Place the gel-pad back into the original pouch for protection.
- 6) When the sticky side of the gel-pad appears dirty or worn, use your fingers to gently wash the gel-pad with anti-bacterial soap and water as needed. Rinse with water and allow to air dry. The stickiness will return once dry. Do not fold while washing or drying.
- * Gel-Pad will last eight (8) days with proper use and gentle care.

PRECAUTIONS:

Do not apply to an open wound or second/third degree burns. Never use on a sutured wound until sutures have been removed. In rare instances, silicone sheets may cause a rash on the skin. This condition may result from improper cleansing of the scar area where the silicone pad has been applied. If this product is applied properly and skin irritation still occurs, discontinue use and consult your physician. Persons with dermatological disorders should contact their physician prior to using this product.

Principal Display Panel

VIVERA® PHARMACEUTICALS

VISILAGE R_X® SILICONE GEL-PAD

BY PRESCRIPTION ONLY

VIVERA® [] PHARMACEUTICALS

NDC# 72380-101-10

VISILAGE R_X®
SILICONE GEL-PAD

LOT NO.:

EXPIRATION:

MEDICAL-GRADE SILICONE GEL MATRIX

US PATENT # 6,572,878

15 DAY SUPPLY - TWO (2) GEL-PADS - 2" x 5.5" (NON-STERILE)

6 16728 00067 5

IDIRECTIONS FOR USE:

- 1) Wash your hands and the scar area with soap and water. Dry thoroughly.
- 2) Measure the Visilage Rx Silicone Gel-Pad® to fit the scar area so that the edges of the gel-pad extend at least 1/4" beyond the scar on all sides. Cut as needed.
- 3) Gently peel the gel-pad from the mylar release strip (it is normal for small bits of the gel to remain on the mylar release strip). Do not discard the mylar release strip.
- 4) Place the sticky side of the gel-pad directly onto the scar. For best results, wear the pad 8-12 hours per treatment. Wait 8-12 hours without use before next treatment.
- 5) When not wearing the gel-pad, place the gel-pad (sticky side) back onto

the mylar release strip. Place the gel-pad back into the original pouch for protection.

- 6) When the sticky side of the gel-pad appears dirty or worn, use your fingers to gently wash the gel-pad with anti-bacterial soap and water as needed. Rinse with water and allow to air dry. The stickiness will return once dry. Do not fold while washing or drying.
- * Gel-Pad will last eight (8) days with proper use and gentle care.

PRECAUTIONS:

Do not apply to an open wound or third degree burn. Never use on a sutured wound until sutures have been removed. In rare instances, silicone sheets may cause a rash on the skin. This condition may result from improper cleansing of the scar area where the silicone pad has been applied. If this product is applied properly and skin irritation still occurs, discontinue use and consult your physician. Persons with dermatological disorders should contact their physician prior to using this product.

KEEP OUT OF THE REACH OF CHILDREN. FOR EXTERNAL USE ONLY.

STORE AT 20°-25°C (68° TO 77°F); KEEP AWAY FROM HEAT AND PROTECT FROM FREEZING.

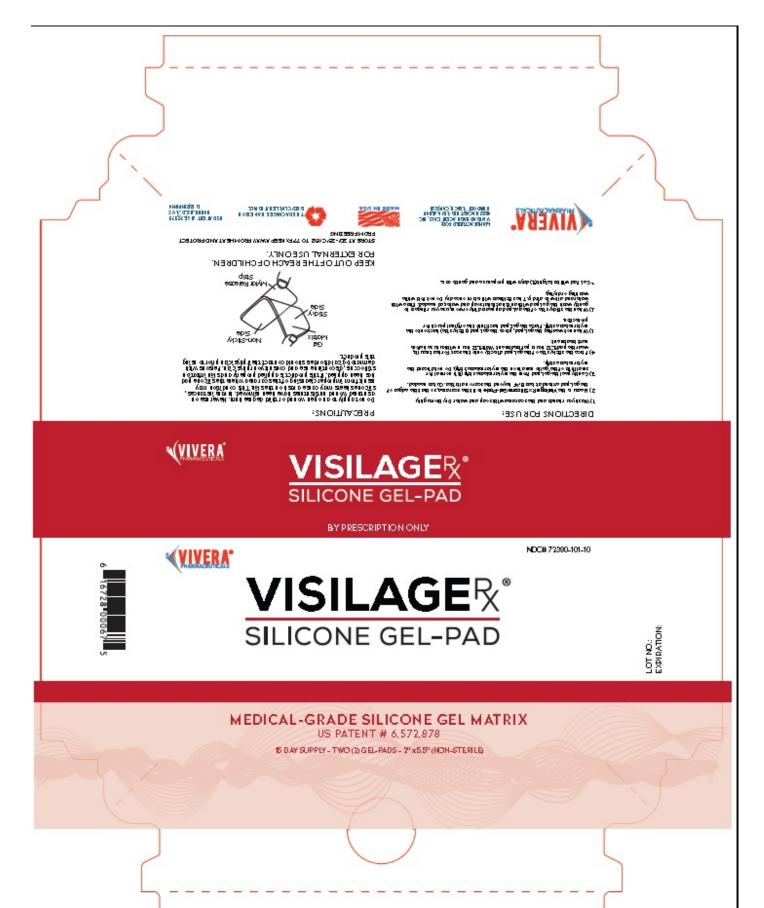
VIVERA® PHARMACEUTICALS


MANUFACTURED FOR: VIVERA PHARMACEUTICALS, INC. 4533 MACARTHUR BLVD. #5049 NEWPORT BEACH, CA 92660

MADE IN USA

THIS PACKAGE IS MADE FROM RECYCLABLE MATERIALS.

US PATENT # 6,572,878 04000-03-P-BOX REV20190114





04000-02-F-FO IL 8 EV 20190114

STOREOUT 201-2010 A PTO 7710; KEEP AWAY FROM HEAT AND PROTECT FROM FREEZING.

LOT NO.: EXPIRATION:

UNPRINTED

LOT# EXP DATE STAMPED





NDC# 72380-101-10 US PATENT # 6,572,878

USES:

Visilage Rx Silicone Gel-Pad° is intended for use in management and prevention of hypertrophic, keloid, and hyperpigmented scars from burns, surgeries, or traumatic injury of the skin.

CONTRAINDICATIONS:

Do not use on open wounds, sutured wounds, or when any dermatological conditions disrupt the skin (such as a rash or burn).

HOW SUPPLIED:

Non-sterile product is labeled as such and supplied in protective packaging and container.

WARNINGS, PRECAUTIONS, ADVERSE REACTIONS:

Possible complications include:

- Superficial maceration of the skin
- Sheeting tack and thickness vary
- · Pruritus (itching skin)

- Skin discoloration
- Rash

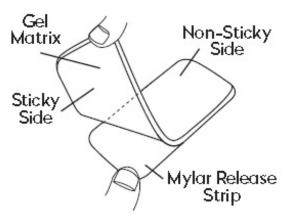
Rashes may occur on skin under gel sheet due to poor or insufficient hygiene. Rashes may also result from wrapping gel sheet too tightly around skin. Should a rash or irritation of skin occur, stop use for a minimum 12 hours or until irritation subsides. If rash persists, discontinue use and contact a physician.

Discoloration of skin covered by gel sheeting may temporarily occur in patients with darker complexions.

Do not use creams, lotions, sun block, or other silicone products on the scar area when wearing silicone gel sheeting. Only apply gel sheeting to clean, bare skin.

In case of consumption seek professional assistance or contact a Poison Control Center immediately at 1-800-222-1222.

DIRECTIONS FOR USE:



- 1) Wash your hands and the scar area with soap and water. Dry thoroughly,
- 2) Measure the **Visilage Rx Silicone Gel-Pad**[®] to fit the scar area so that the edges of the gel-pad extend at least 1/4" be**y**ond the scar on all sides. Cut as needed.
- 3) Gently peel the gel-pad from the mylar release strip (it is normal for small bits of the gel to remain on the mylar release strip). Do not discard the mylar release strip.
- 4) Place the sticky side of the gel-pad directly onto the scar. For best results, wear the pad 8-12 hours per treatment. Wait 8-12 hours without use before next treatment.
- 5) When not wearing the gel-pad, place the gel-pad (sticky side) back onto the mylar release strip. Place the gel-pad back into the original pouch for protection.
- 6) When the sticky side of the gel-pad appears dirty or worn, use your fingers to gently wash the gel-pad with anti-bacterial soap and water as needed. Rinse with water and allow to air dry. The stickiness will return once dry. Do not fold while washing or drying.
- * Gel-Pad will last eight (8) days with proper use and gentle care.

PRECAUTIONS:

Do not apply to an open wound or second/third degree burns. Never use on a sutured wound until sutures have been removed. In rare instances, silicone sheets may cause a rash on the skin. This condition may result from improper cleansing of the scar area where the silicone pad has been applied. If this product is applied properly and skin irritation still occurs, discontinue use and consult your physician. Persons with dermatological disorders should contact their physician prior to using this product.

MANUFACTURED FOR:

VIVERA PHARMACEUTICALS, INC. 4533 MACARTHUR BLVD. #5049 NEWPORT BEACH, CA 926601-844-4VIVERA

STORE AT 20°-25°C (68° TO 77°F); KEEP AWAY FROM HEAT AND PROTECT FROM FREEZING.

VIV-IN-04 REV20190114

VISILAGE RX SILICONE GEL-PAD

elastomer, silicone, for scar management

Product Information

Product Type MEDICAL DEVICE **Item Code (Source)** NHRIC:72380-101

| I dekug mg | | | | |
|----------------------|---|-----------------------------|---------------------------|--|
| # Item Code | Package Description | Marketing Start Date | Marketing End Date | |
| 1 NHRIC:72380-101-10 | 2 in 1 BOX | | | |
| 1 | 1 in 1 POUCH; Type 0: Not a Combination Product | | | |

Marketing Information

| Marketing Category | Application Number or Monograph Citation | Marketing Start Date | Marketing End Date | |
|------------------------|--|----------------------|--------------------|--|
| premarket notification | K001608 | 12/0 1/20 18 | | |

Labeler - Vivera Pharmaceuticals, Inc. (081244342)

$\pmb{Registrant - \text{Vivera Pharmaceuticals, Inc. (081244342)}}$

Revised: 12/2018 Vivera Pharmaceuticals, Inc.