LAMOTRIGINE- lamotrigine tablet, chewable Dr.Reddy's Laboratories Limited

HIGHLIGHTS OF PRESCRIBING INFORMATION

These highlights do not include all the information needed to use lamotrigine safely and effectively. See full prescribing information for lamotrigine.

LAMOTRIGINE tablets (chewable, dispersible), for oral use Initial U.S. Approval: 1994

WARNING: SERIOUS SKIN RASHES

See full prescribing information for complete boxed warning.

Cases of life-threatening serious rashes, including Stevens-Johnson syndrome and toxic epidermal necrolysis, and/or rash-related death, havebeen caused by lamotrigine. The rate of serious rash is greater in pediatric patients than in adults. Additional factors that may increase the risk of rash include.

- coadministration with valproate
- exceeding recommended initial dose of lamotrigine
- exceeding recommended dose escalation of lamotrigine. (5.1)
- Benign rashes are also caused by lamotrigine; however, it is not possible to predict which rashes will prove to be serious or life threatening. Lamotrigine should be discontinued at the first sign of rash, unless the rash is clearly not drug related. (5.1)

------ RECENT MAJOR CHANGES

Boxed Warning 5/2015 Indications and Usage, Bipolar Disorder (1.2) 5/2015 Warnings and Precautions, Serious Skin Rashes (5.1) 5/2015 Warnings and Precautions, Laboratory Tests (5.13) 3/2015

------ INDICATIONS AND USAGE

Lamotrigine tablet (chewable, dispersible) is indicated for:

<u>Epilepsy—adjunctive therapy in patients aged 2 years and older</u>

- partial-onset seizures.
- primary generalized tonic-clonic seizures.
- generalized seizures of Lennox-Gastaut syndrome.

Epilepsy—monotherapy in patients aged 16 years and older:

Conversion to monotherapy in patients with partial-onset seizures who are receiving treatment with carbamazepine,

phenytoin, phenobarbital, primidone, or valproate as the single AED. (1.1)

<u>Bipolar Disorder</u>: Maintenance treatment of bipolar I disorder to delay the time to occurrence of mood episodes in patients treated for acute mood episodes with standard therapy. (1.2)

Limitations of Use: Treatment of acute manic or mixed episodes is not recommended. Effectiveness of lamotrigine in the acute treatment of mood episodes has not been established.

- ----- DOSAGE AND ADMINISTRATION ------
- Dosing is based on concomitant medications, indication, and patient age. (2.1, 2.2, 2.3, 2.4)
- To avoid an increased risk of rash, the recommended initial dose and subsequent dose escalations should not be exceeded.
- Do not restart lamotrigine tablets (chewable, dispersible)in patients who discontinued due to rash unless the potential benefits clearly outweigh the risks. (2.1, 5.1)
- Adjustments to maintenance doses will be necessary in most patients starting or stopping estrogencontaining oral contraceptives. (2.1, 5.7)
- Discontinuation: Taper over a period of at least 2 weeks (approximately 50% dose reduction per week). (2.1, 5.8) <u>Epilepsy</u>
- Adjunctive therapy—See Table 1 for patients older than 12 years and Tables 2 and 3 for patients aged 2 to 12 years. (2.2)
- Conversion to monotherapy—See Table 4.(2.3)

<u>Bipolar Disorder:</u> See Tables 5 and 6(2.4)
DOSAGE FORMS AND STRENGTHS
Lamotrigine tablets (chewable, dispersible): 5 mg and 25 mg . (3.1,16)
CONTRAINDICATIONS
Hypersensitivity to the drug or its ingredients. (Boxed Warning, 4)
WARNINGS AND PRECAUTIONS
• Life-threatening serious rash and/or rash-related death: Discontinue at the first sign of rash, unless the rash is clearly not drug related. (Boxed Warning, 5.1)
• Fatal or life-threatening hypersensitivity reaction: Multiorgan hypersensitivity reactions, also known as drug reaction with eosinophilia and systemic symptoms, may be fatal or life threatening. Early signs may include rash, fever, and lymphadenopathy. These reactions may be associated with other organ involvement, such as hepatitis, hepatic failure, blood dyscrasias, or acute multiorgan failure. Lamotrigine should be discontinued if alternate etiology for this reaction is not found. (5.2)
• Blood dyscrasias (e.g., neutropenia, thrombocytopenia, pancytopenia): May occur, either with or without an associated hypersensitivity syndrome. Monitor for signs of anemia, unexpected infection, or bleeding. (5.3)
 Suicidal behavior and ideation: Monitor for suicidal thoughts or behaviors. (5.4) Aseptic meningitis: Monitor for signs of meningitis. (5.5)
• Medication errors due to product name confusion: Strongly advise patients to visually inspect tablets to verify the received drug is correct. (5.6, 16, 17)
ADVERSE REACTIONS
• Epilepsy:
Most common adverse reactions (incidence ≥10%) in adults were dizziness, headache, diplopia, ataxia, nausea, blurred vision, somnolence, rhinitis, pharyngitis, and rash. Additional adverse reactions (incidence ≥10%) reported in children included vomiting, infection, fever, accidental injury, diarrhea, abdominal pain, and tremor. (6.1)
• <u>Bipolar disorder:</u>
Most common adverse reactions (incidence >5%) in adults were nausea, insomnia, somnolence, back pain, fatigue, rash, rhinitis, abdominal pain, and xerostomia. (6.1)
To report SUSPECTED ADVERSE REACTIONS, contact Dr. Reddy's Laboratories Inc., at 1-888-375-3784 or FDA at 1-800-FDA-1088 or www.fda.gov/medwatch.
DRUG INTERACTIONS
• Valproate increases lamotrigine concentrations more than 2-fold. (7, 12.3)
• Carbamazepine, phenytoin, phenobarbital, primidone, and rifampin decrease lamotrigine concentrations by approximately 40%. (7, 12.3)
 Estrogen containing oral contraceptives decrease lamotrigine concentrations by approximately 50%. (7, 12.3) Protease inhibitors lopinavir/ritonavir and atazanavir/lopinavir decrease lamotrigine exposure by approximately 50% and 32%, respectively. (7, 12.3)
• Coadministration with organic cationic transporter 2 substrates with narrow therapeutic index is not recommended (7, 12.3)
• Pregnancy: Based on animal data may cause fetal harm. (8.1)
• Hepatic impairment: Dosage adjustments required in patients with moderate and severe liver impairment. (2.1, 8.6)
• Renal impairment: Reduced maintenance doses may be effective for patients with significant renal impairment. (2.1, 8.7)

See 17 for PATIENT COUNSELING INFORMATION and Medication Guide.

Revised: 11/2015

1.2 Bipolar Disorder

- **2 DOSAGE AND ADMINISTRATION**
 - 2.1 General Dosing Considerations
 - 2.2 Epilepsy Adjunctive Therapy
 - 2.3 Epilepsy Conversion from Adjunctive Therapy to Monotherapy
 - 2.4 Bipolar Disorder
 - 2.5 Administration of Lamotrigine Tablets (chewable, dispersible)
- **3 DOSAGE FORMS AND STRENGTHS**
 - 3.2 Lamotrigine Tablets (chewable, dispersible)
- 4 CONTRAINDICATIONS
- **5 WARNINGS AND PRECAUTIONS**
 - 5.1 Serious Skin Rashes [seeBoxed Warning]
 - 5.2 Multiorgan Hypersensitivity Reactions and Organ Failure
 - 5.3 Blood Dyscrasias
 - 5.4 Suicidal Behavior and Ideation
 - 5.5 Aseptic Meningitis
 - **5.6 Potential Medication Errors**
 - 5.7 Concomitant Use with Oral Contraceptives
 - 5.8 Withdrawal Seizures
 - 5.9 Status Epilepticus
 - 5.10 Sudden Unexplained Death in Epilepsy (SUDEP)
 - 5.11 Addition of Lamotrigine to a Multidrug Regimen that Includes Valproate
 - 5.12 Binding in the Eye and Other Melanin-Containing Tissues
 - 5.13 Laboratory Tests

6 ADVERSE REACTIONS

- 6.1 Clinical Trial Experience
- 6.2 Other Adverse Reactions Observed in All Clinical Trials
- 6.3 Postmarketing Experience

7 DRUG INTERACTIONS

- **8 USE IN SPECIFIC POPULATIONS**
 - 8.1 Pregnancy
 - 8.2 Labor and Delivery
 - 8.3 Nursing Mothers
 - 8.4 Pediatric Use
 - 8.5 Geriatric Use
 - 8.6 Hepatic Impairment
 - 8.7 Renal Impairment

10 OVERDOSAGE

- 10.1 Human Overdose Experience
- 10.2 Management of Overdose

11 DESCRIPTION

12 CLINICAL PHARMACOLOGY

- 12.1 Mechanism of Action
- 12.2 Pharmacodynamics
- 12.3 Pharmacokinetics

13 NONCLINICAL TOXICOLOGY

13.1 Carcinogenesis, Mutagenesis, Impairment Of Fertility

14 CLINICAL STUDIES

14.1 Epilepsy

14.2 Bipolar Disorder

16 HOW SUPPLIED/STORAGE AND HANDLING

17 PATIENT COUNSELING INFORMATION

* Sections or subsections omitted from the full prescribing information are not listed.

FULL PRESCRIBING INFORMATION

WARNING: SERIOUS SKIN RASHES

Lamotrigine can cause serious rashes requiring hospitalization and discontinuation of treatment. The incidence of these rashes, which have included Stevens-Johnson syndrome, is approximately 0.3% to 0.8% in pediatric patients (aged 2 to 17 years) and 0.08% to 0.3% in adults receiving lamotrigine. One rash-related death was reported in a prospectively followed cohort of 1,983 pediatric patients (aged 2 to 16 years) with epilepsy taking lamotrigine as adjunctive therapy. In worldwide postmarketing experience, rare cases of toxic epidermal necrolysis and/or rash-related death have been reported in adult and pediatric patients, but their numbers are too few to permit a precise estimate of the rate.

Other than age, there are as yet no factors identified that are known to predict the risk of occurrence or the severity of rash caused by lamotrigine. There are suggestions, yet to be proven, that the risk of rash may also be increased by (1) coadministration of lamotrigine with valproate (includes valproic acid and divalproex sodium), (2) exceeding the recommended initial dose of lamotrigine, or (3) exceeding the recommended dose escalation for lamotrigine. However, cases have occurred in the absence of these factors.

Nearly all cases of life-threatening rashes caused by lamotrigine have occurred within 2 to 8 weeks of treatment initiation. However, isolated cases have occurred after prolonged treatment (e.g., 6 months). Accordingly, duration of therapy cannot be relied upon as means to predict the potential risk heralded by the first appearance of a rash.

Although benign rashes are also caused by lamotrigine, it is not possible to predict reliably which rashes will prove to be serious or life threatening. Accordingly, lamotrigine should ordinarily be discontinued at the first sign of rash, unless the rash is clearly not drug related. Discontinuation of treatment may not prevent a rash from becoming life threatening or permanently disabling or disfiguring [see Warnings and Precautions (5.1)].

1 INDICATIONS AND USAGE

1.1 Epilepsy

Adjunctive Therapy

Lamotrigine tablets (chewable, dispersible) are indicated as adjunctive therapy for the following seizure types in patients aged 2 years and older:

- partial seizures
- primary generalized tonic-clonic (PGTC) seizures
- generalized seizures of Lennox-Gastaut syndrome

Monotherapy

Lamotrigine tablets (chewable, dispersible) are indicated for conversion to monotherapy in adults (\geq 16 years of age) with partial-onset seizures who are receiving treatment with carbamazepine, phenytoin, phenobarbital, primidone, or valproate as the single antiepileptic drug (AED).

Safety and effectiveness of lamotrigine tablets (chewable, dispersible) are have not been established (1) as initial monotherapy; (2) for conversion to monotherapy from AEDs other than carbamazepine, phenytoin, phenobarbital, primidone, or valproate; or (3) for simultaneous conversion to monotherapy

from 2 or more concomitant AEDs.

1.2 Bipolar Disorder

Lamotrigine tablets (chewable, dispersible) are indicated for the maintenance treatment of bipolar I disorder to delay the time to occurrence of mood episodes (depression, mania, hypomania, mixed episodes) in patients treated for acute mood episodes with standard therapy [see **Clinical Studies** (14.1)].

Limitations of Use

Treatment of acute manic or mixed episodes is not recommended. Effectiveness of lamotrigine in the acute treatment of mood episodes has not been established.

2 DOSAGE AND ADMINISTRATION

2.1 General Dosing Considerations

Rash

There are suggestions, yet to be proven, that the risk of severe, potentially life-threatening rash may be increased by (1) coadministration of lamotrigine tablets (chewable, dispersible) with valproate, (2) exceeding the recommended initial dose of lamotrigine tablets (chewable, dispersible), or (3) exceeding the recommended dose escalation for lamotrigine tablets (chewable, dispersible). However, cases have occurred in the absence of these factors [see **Boxed Warning**]. Therefore, it is important that the dosing recommendations be followed closely.

The risk of nonserious rash may be increased when the recommended initial dose and/or the rate of dose escalation for lamotrigine tablets (chewable, dispersible) is exceeded and in patients with a history of allergy or rash to other AEDs.

It is recommended that lamotrigine tablets (chewable, dispersible) not be restarted in patients who discontinued due to rash associated with prior treatment with lamotrigine unless the potential benefits clearly outweigh the risks. If the decision is made to restart a patient who has discontinued lamotrigine, the need to restart with the initial dosing recommendations should be assessed. The greater the interval of time since the previous dose, the greater consideration should be given to restarting with the initial dosing recommendations and guidelines be followed. The half-lives, it is recommended that initial dosing recommendations and guidelines be followed. The half-life of lamotrigine is affected by other concomitant medications [see **Clinical Pharmacology (12.3)**].

Lamotrigine Added to Drugs Known to Induce or Inhibit Glucuronidation

Because lamotrigine is metabolized predominantly by glucuronic acid conjugation, drugs that are known to induce or inhibit glucuronidation may affect the apparent clearance of lamotrigine. Drugs that induce glucuronidation include carbamazepine, phenytoin, phenobarbital, primidone, rifampin, estrogen-containing oral contraceptives, and the protease inhibitors lopinavir/ritonavir and atazanavir/ritonavir. Valproate inhibits glucuronidation. For dosing considerations for lamotrigine in patients on estrogen-containing contraceptives and atazanavir/ritonavir, see below and Table 13. For dosing considerations for lamotrigine in patients on other drugs known to induce or inhibit glucuronidation, see Tables 1, 2, 5-6, and 13.

Target Plasma Levels for Patients with Epilepsy or Bipolar Disorder

A therapeutic plasma concentration range has not been established for lamotrigine. Dosing of lamotrigine tablets (chewable, dispersible) should be based on therapeutic response [see **Clinical Pharmacology (12.3)**].

Women Taking Estrogen-Containing Oral Contraceptives

Starting Lamotrigine in Women Taking Estrogen-Containing Oral Contraceptives: Although estrogen-

containing oral contraceptives have been shown to increase the clearance of lamotrigine [see **Clinical Pharmacology (12.3)**], no adjustments to the recommended dose-escalation guidelines for lamotrigine tablets (chewable, dispersible) should be necessary solely based on the use of estrogen-containing oral contraceptives. Therefore, dose escalation should follow the recommended guidelines for initiating adjunctive therapy with lamotrigine tablets (chewable, dispersible) based on the concomitant AED or other concomitant medications (see **Table 1** or **Table 5**). See below for adjustments to maintenance doses of lamotrigine tablets (chewable, dispersible) in women taking estrogen-containing oral contraceptives.

Adjustments to the Maintenance Dose of Lamotrigine in Women Taking Estrogen-Containing Oral Contraceptives:(1) Taking Estrogen-Containing Oral Contraceptives: For women not taking carbamazepine, phenytoin, phenobarbital, primidone, or other drugs such as rifampin that induce lamotrigine glucuronidation [see **Drug Interactions (7), Clinical Pharmacology (12.3)**], the maintenance dose of lamotrigine tablets (chewable, dispersible) will in most cases need to be increased, by as much as 2-fold over the recommended target maintenance dose, in order to maintain a consistent lamotrigine plasma level [see **Clinical Pharmacology (12.3)**].

(2) Starting Estrogen-Containing Oral Contraceptives: In women taking a stable dose of lamotrigine tablets (chewable, dispersible) and not taking carbamazepine, phenytoin, phenobarbital, primidone, or other drugs such as rifampin and the protease inhibitors lopinavir/ritonavir and atazanavir/ritonavir that induce lamotrigine glucuronidation [see Drug Interactions (7), Clinical Pharmacology (12.3)], the maintenance dose will in most cases need to be increased by as much as 2-fold to maintain a consistent lamotrigine plasma level. The dose increases should begin at the same time that the oral contraceptive is introduced and continue, based on clinical response, no more rapidly than 50 to 100 mg/day every week. Dose increases should not exceed the recommended rate (see Tables 1 and 5) unless lamotrigine plasma levels or clinical response support larger increases. Gradual transient increases in lamotrigine plasma levels may occur during the week of inactive hormonal preparation (pill-free week), and these increases will be greater if dose increases are made in the days before or during the week of inactive hormonal preparation. Increased lamotrigine plasma levels could result in additional adverse reactions, such as dizziness, ataxia, and diplopia. If adverse reactions attributable to lamotrigine tablets (chewable, dispersible) consistently occur during the pill-free week, dose adjustments to the overall maintenance dose may be necessary. Dose adjustments limited to the pill-free week are not recommended. For women taking lamotrigine tablets (chewable, dispersible) in addition to carbamazepine, phenytoin, phenobarbital, primidone, or other drugs such as rifampin and the protease inhibitors lopinavir/ritonavir and atazanavir/ritonavir that induce lamotrigine glucuronidation [see **Drug Interactions (7), Clinical Pharmacology (12.3)**, no adjustment to the dose of lamotrigine tablets (chewable, dispersible) should be necessary.

(3) Stopping Estrogen-Containing Oral Contraceptives: In women not taking carbamazepine, phenytoin, phenobarbital, primidone, or other drugs such as rifampin and the protease inhibitors lopinavir/ritonavir and atazanavir/ritonavir that induce lamotrigine glucuronidation [see **Drug Interactions (7), Clinical Pharmacology (12.3)**], the maintenance dose of lamotrigine tablets (chewable, dispersible) will in most cases need to be decreased by as much as 50% in order to maintain a consistent lamotrigine plasma level. The decrease in dose of lamotrigine tablets (chewable, dispersible) should not exceed 25% of the total daily dose per week over a 2-week period, unless clinical response or lamotrigine tablets (chewable, dispersible) in addition to carbamazepine, phenytoin, phenobarbital, primidone, or other drugs such as rifampin and the protease inhibitors lopinavir/ritonavir and atazanavir/ritonavir that induce lamotrigine glucuronidation [see **Drug Interactions (7), Clinical Pharmacology (12.3)**], no adjustment to the dose of lamotrigine tablets (chewable, dispersible) should be necessary.

Women and Other Hormonal Contraceptive Preparations or Hormone Replacement Therapy

The effect of other hormonal contraceptive preparations or hormone replacement therapy on the pharmacokinetics of lamotrigine has not been systematically evaluated. It has been reported that ethinylestradiol, not progestogens, increased the clearance of lamotrigine up to 2-fold, and the

progestin-only pills had no effect on lamotrigine plasma levels. Therefore, adjustments to the dosage of lamotrigine tablets (chewable, dispersible) in the presence of progestogens alone will likely not be needed.

Patients Taking Atazanavir/Ritonavir

While atazanavir/ritonavir does reduce the lamotrigine plasma concentration, no adjustments to the recommended dose-escalation guidelines for lamotrigine should be necessary solely based on the use of atazanavir/ritonavir. Dose escalation should follow the recommended guidelines for initiating adjunctive therapy with lamotrigine based on concomitant AED or other concomitant medications (see Tables 1, 2, and 5). In patients already taking maintenance doses of lamotrigine and not taking glucuronidation inducers, the dose of lamotrigine may need to be increased if atazanavir/ritonavir is added, or decreased if atazanavir/ritonavir is discontinued [see **Clinical Pharmacology (12.3)**].

Patients with Hepatic Impairment

Experience in patients with hepatic impairment is limited. Based on a clinical pharmacology study in 24 subjects with mild, moderate, and severe liver impairment [see **Use in Specific Populations (8.6)**, **Clinical Pharmacology (12.3)**], the following general recommendations can be made. No dosage adjustment is needed in patients with mild liver impairment. Initial, escalation, and maintenance doses should generally be reduced by approximately 25% in patients with moderate and severe liver impairment without ascites and 50% in patients with severe liver impairment with ascites. Escalation and maintenance doses may be adjusted according to clinical response.

Patients with Renal Impairment

Initial doses of lamotrigine tablets (chewable, dispersible) should be based on patients' concomitant medications (see Tables 1-3 andTable 5); reduced maintenance doses may be effective for patients with significant renal impairment [see **Use in Specific Populations (8.7), Clinical Pharmacology(12.3)**]. Few patients with severe renal impairment have been evaluated during chronic treatment with lamotrigine tablets (chewable, dispersible). Because there is inadequate experience in this population, lamotrigine tablets (chewable, dispersible) should be used with caution in these patients.

Discontinuation Strategy

Epilepsy: For patients receiving lamotrigine tablets (chewable, dispersible) in combination with other AEDs, a re-evaluation of all AEDs in the regimen should be considered if a change in seizure control or an appearance or worsening of adverse reactions is observed.

If a decision is made to discontinue therapy with lamotrigine tablets (chewable, dispersible), a stepwise reduction of dose over at least 2 weeks (approximately 50% per week) is recommended unless safety concerns require a more rapid withdrawal [see **Warnings and Precautions (5.8)**].

Discontinuing carbamazepine, phenytoin, phenobarbital, primidone or other drugs such as rifampin that induce lamotrigine glucuronidation should prolong the half-life of lamotrigine; discontinuing valproate should shorten the half-life of lamotrigine.

Bipolar Disorder: In the controlled clinical trials, there was no increase in the incidence, type, or severity of adverse reactions following abrupt termination of lamotrigine tablets (chewable, dispersible). In the clinical development program in adults with bipolar disorder, 2 patients experienced seizures shortly after abrupt withdrawal of lamotrigine tablets (chewable, dispersible). Discontinuation of lamotrigine tablets (chewable, dispersible)should involve a step-wise reduction of dose over at least 2 weeks (approximately 50% per week) unless safety concerns require a more rapid withdrawal [see **Warnings and Precautions (5.8**)].

2.2 Epilepsy - Adjunctive Therapy

This section provides specific dosing recommendations for patients older than 12 years and patients aged 2 to 12 years. Within each of these age-groups, specific dosing recommendations are provided depending upon concomitant AEDs or other concomitant medications (see Table 1 for patients older

than 12 years and Table 2 for patients aged 2 to 12 years). A weight-based dosing guide for patients aged 2 to 12 years on concomitant valproate is provided in Table 3.

Patients Older than 12 Years

Recommended dosing guidelines are summarized in Table 1.

Table 1. Escalation Regimen for Lamotrigine in Patients Older than 12 Years with Epilepsy

	In Patients TAKING Valproate ^a	In Patients NOT TAKING Carbamazepine, Phenytoin, Phenobarbital, Primidone ^b , or Valproate ^a	In Patients TAKING Carbamazepine, Phenytoin, Phenobarbital, or Primidone ^b and NOT TAKING Valproate ^a
Weeks 1 and 2	25 mg every other day	25 mg every day	50 mg/day
Weeks 3 and 4	25 mg every day	50 mg/day	100 mg/day (in 2 divided doses)
Week 5 onward to maintenance	Increase by 25 to 50 mg/day every 1 to 2 weeks	Increase by 50 mg/day every 1 to 2 weeks	Increase by 100 mg/day every 1 to 2 weeks.
Usual maintenance dose	100 to 200 mg/day with valproate alone 100 to 400 mg/day with valproate and other drugs that induceglucuronidation (in 1 or 2 divided doses)	225 to 375 mg/day (in 2 divided doses)	300 to 500 mg/day (in 2 divided doses)

^a Valproate has been shown to inhibit glucuronidation and decrease the apparent clearance of lamotrigine [see **Drug Interactions (7)**, **Clinical Pharmacology (12.3)]**.

^b Drugs that induce lamotrigine glucuronidation and increase clearance, other than the specified antiepileptic drugs, include estrogen-containing oral contraceptives, rifampin, and the protease inhibitors lopinavir/ritonavir and atazanavir/ritonavir. Dosing recommendations for oral contraceptives and the protease inhibitor atazanavir/ritonavir can be found in General Dosing Considerations [see **Dosage and Administration (2.1)**]. Patients on rifampin and the protease inhibitor lopinavir/ritonavir should follow the same dosing titration/maintenance regimen used with antiepileptic drugs that induce glucuronidation and increase clearance [see **Dosage and Administration (2.1)**]. **Drug Interactions (7), and Clinical Pharmacology (12.3)**].

Patients Aged 2 to 12 Years

Recommended dosing guidelines are summarized in Table 2.

Lower starting doses and slower dose escalations than those used in clinical trials are recommended because of the suggestion that the risk of rash may be decreased by lower starting doses and slower dose escalations. Therefore, maintenance doses will take longer to reach in clinical practice than in clinical trials. It may take several weeks to months to achieve an individualized maintenance dose. Maintenance doses in patients weighing less than 30 kg, regardless of age or concomitant AED, may need to be increased as much as 50%, based on clinical response.

The smallest available strength of lamotrigine tablets (chewable, dispersible) is 2 mg, and only whole tablets should be administered. If the calculated dose cannot be achieved using whole tablets, the dose

should be rounded down to the nearest whole tablet [see How Supplied/Storage and Handling (16) and Medication Guide].

	In Patients TAKING	In Patients NOT TAKING	In Patients TAKING
	Valproate ^a	Carbamazepine, P h enytoin,	Carbamazepine, Phenytoin,
		Phenobarbital, Primidone ^b , or	
		Valproate ^a	and NOT TAKING
			Valproate ^a
Weeks 1	0.15 mg/kg/day	0.3 mg/kg/day	0.6 mg/kg/day
and 2	in 1 or 2 divided doses,	in 1 or 2 divided doses,	in 2 divided doses, rounded
	rounded down to the nearest	rounded down to the nearest	down to the nearest whole
	whole tablet (see Table 3 for	whole tablet	tablet
	weight-based dosing guide)		
Weeks 3	0.3 mg/kg/day	0.6 mg/kg/day	1.2 mg/kg/day
and 4	in 1 or 2 divided doses,	in 2 divided doses, rounded	in 2 divided doses, rounded
	rounded down to the nearest	down to the nearest whole	down to the nearest whole
	whole tablet (see Table 3 for	tablet	tablet
	weight-based dosing guide)		
Week 5	The dose should be increased	The dose should be increased	The dose should be increased
onward to	every 1 to 2 weeks as	every 1 to 2 weeks as	every 1 to 2 weeks as
maintenance	follows: calculate 0.3	follows: calculate 0.6	follows: calculate 1.2
	mg/kg/day, round this amount	mg/kg/day, round this amount	mg/kg/day, round this amount
	down to the nearest whole	down to the nearest whole	down to the nearest whole
	tablet, and add this amount to	tablet, and add this amount to	tablet, and add this amount to
	the previously administered	the previously administered	the previously administered
	daily dose	daily dose	daily dose
Usual	1 to 5 mg/kg/day	4.5 to 7.5 mg/kg/day	5 to 15 mg/kg/day
maintenance	(maximum 200 mg/day in 1 or	(maximum 300 mg/day in 2	(maximum 400 mg/day in 2
dose	2 divided doses).	divided doses)	divided doses)
	1 to 3 mg/kg/day with		
	valproate alone		
Maintenance	5	May need to be increased by	May need to be increased by
dose in	as such much as 50%, based	as much as 50%, based on	as much as 50%, based on
patients less	on clinical response	clinical response	clinical response
than 30 kg			

Table 2. Escalation Regimen for Lamotrigine in Patients Aged 2 to 12 Years with Epilepsy

Note: Only whole tablets should be used for dosing.

^a Valproate has been shown to inhibit glucuronidation and decrease the apparent clearance of lamotrigine [see **Drug Interactions (7), Clinical Pharmacology (12.3)**].

^b Drugs that induce lamotrigine glucuronidation and increase clearance, other than the specified antiepileptic drugs, include estrogen-containing oral contraceptives, rifampin, and the protease inhibitors lopinavir/ritonavir and atazanavir/ritonavir. Dosing recommendations for oral contraceptives and the protease inhibitor atazanavir/ritonavir can be found in General Dosing Considerations [see **Dosage and Administration (2.1)**]. Patients on rifampin and the protease inhibitor lopinavir/ritonavir should follow the same dosing titration/maintenance regimen used with antiepileptic drugs that induce glucuronidation and increase clearance [see **Dosage and Administration (2.1)**, **Drug Interactions (7), and Clinical Pharmacology (12.3)**].

Table 3. The Initial Weight-Based Dosing Guide for Patients Aged 2 to 12 Years TakingValproate (Weeks 1 to 4) with Epilepsy

If the patie	ent's weight	Give this daily dose, using the most appropria	ate combination of lamotrigine 2 and
is		5 mg tablets	
Greater	And less	Weeks 1 and 2	Weeks 3 and 4
than	than		
6.7 kg	14 kg	2 mg every other day	2 mg every day
14.1 kg	27 kg	2 mg every day	4 mg every day
27.1 kg	34 kg	4 mg every day	8 mg every day
34.1 kg	40 kg	5 mg every day	10 mg every day

Usual Adjunctive Maintenance Dose for Epilepsy: The usual maintenance doses identified in Tables 1 and 2 are derived from dosing regimens employed in the placebo-controlled adjunctive trials in which the efficacy of lamotrigine tablets (chewable, dispersible) was established. In patients receiving multidrug regimens employing carbamazepine, phenytoin, phenobarbital, or primidone **without valproate**, maintenance doses of adjunctive lamotrigine tablets (chewable, dispersible) as high as 700 mg/day have been used. In patients receiving **valproate alone**, maintenance doses of adjunctive lamotrigine tablets (chewable, dispersible) as high as 200 mg/day have been used. The advantage of using doses above those recommended in Tables 1-4 has not been established in controlled trials.

2.3 Epilepsy - Conversion from Adjunctive Therapy to Monotherapy

The goal of the transition regimen is to attempt to maintain seizure control while mitigating the risk of serious rash associated with the rapid titration of lamotrigine tablets (chewable, dispersible).

The recommended maintenance dose of lamotrigine tablets (chewable, dispersible) as monotherapy is 500 mg/day given in 2 divided doses.

To avoid an increased risk of rash, the recommended initial dose and subsequent dose escalations of lamotrigine tablets (chewable, dispersible) should not be exceeded [see **Boxed Warning**].

Conversion from Adjunctive Therapy with Carbamazepine, Phenytoin, Phenobarbital, or Primidone to Monotherapy with Lamotrigine

After achieving a dose of 500 mg/day of lamotrigine tablets (chewable, dispersible) using the guidelines in Table 1, the concomitant enzyme-inducing AED should be withdrawn by 20% decrements each week over a 4-week period. The regimen for the withdrawal of the concomitant AED is based on experience gained in the controlled monotherapy clinical trial.

Conversion from Adjunctive Therapy with Valproate to Monotherapy with Lamotrigine: The conversion regimen involves the 4 steps outlined in Table 4.

Table 4. Conversion from Adjunctive Therapy with Valproate to Monotherapy with Lamotriginein Patients Aged 16 Years and Older with Epilepsy

	Lamotrigine	Valproate
Step	Achieve a dose of 200 mg/day	Maintain established stable dose.
1	according to guidelines in Table 1	
Step	Maintain at 200 mg/day.	Decrease dose by decrements no greater than 500
2		mg/day/week to 500 mg/day and then maintain for 1 week
Step	Increase to 300 mg/day and maintain	Simultaneously decrease to 250 mg/day and maintain for 1
3	for 1 week.	week.
Step	Increase by 100 mg/day every week to	Discontinue.
4	achieve maintenance dose of	
	500 mg/day.	

Conversion from Adjunctive Therapy with Antiepileptic Drugs other than Carbamazepine, Phenytoin,

Phenobarbital, Primidone, or Valproate to Monotherapy with Lamotrigine

No specific dosing guidelines can be provided for conversion to monotherapy with lamotrigine tablets (chewable, dispersible) with AEDs other than carbamazepine, phenytoin, phenobarbital, primidone, or valproate.

2.4 Bipolar Disorder

The goal of maintenance treatment with lamotrigine tablets (chewable, dispersible) is to delay the time to occurrence of mood episodes (depression, mania, hypomania, mixed episodes) in patients treated for acute mood episodes with standard therapy. [see **Indications and Usage (1)**].

Patients taking lamotrigine for more than 16 weeks should be periodically reassessed to determine the need for maintenance treatment.

Adults

The target dose of lamotrigine tablets (chewable, dispersible) is 200 mg/day (100 mg/day in patients taking valproate, which decreases the apparent clearance of lamotrigine, and 400 mg/day in patients not taking valproate and taking either carbamazepine, phenytoin, phenobarbital, primidone, or other drugs such as rifampin and the protease inhibitor lopinavir/ritonavir that increase the apparent clearance of lamotrigine). In the clinical trials, doses up to 400 mg/day as monotherapy were evaluated; however, no additional benefit was seen at 400 mg/day compared with 200 mg/day [see **Clinical Studies (14.2)**]. Accordingly, doses above 200 mg/day are not recommended.

Treatment with lamotrigine tablets (chewable, dispersible) is introduced, based on concurrent medications, according to the regimen outlined in Table 5. If other psychotropic medications are withdrawn following stabilization, the dose of lamotrigine tablets (chewable, dispersible) should be adjusted. In patients discontinuing valproate, the dose of lamotrigine tablets (chewable, dispersible) should be doubled over a 2-week period in equal weekly increments (see Table 6). In patients discontinuing carbamazepine, phenytoin, phenobarbital, primidone, or other drugs such as rifampin and the protease inhibitors lopinavir/ritonavir and atazanavir/ritonavir that induce lamotrigine glucuronidation, the dose of lamotrigine tablets should remain constant for the first week and then should be decreased by half over a 2-week period in equal weekly decrements (see Table 6). The dose of lamotrigine tablets (chewable, dispersible) may then be further adjusted to the target dose (200 mg) as clinically indicated.

If other drugs are subsequently introduced, the dose of lamotrigine tablets (chewable, dispersible) may need to be adjusted. In particular, the introduction of valproate requires reduction in the dose of lamotrigine tablets (chewable, dispersible) [see **Drug Interactions (7), Clinical Pharmacology (12.3)**].

To avoid an increased risk of rash, the recommended initial dose and subsequent dose escalations of lamotrigine tablets (chewable, dispersible) should not be exceeded [see **Boxed Warning**].

		In Patients NOT TAKING	
	In Patients	Carbamazepine, Phenytoin,	For Patients TAKING Carbamazepine,
	TAKING	Phenobarbital, Primidone ^b ,	Phenytoin, Phenobarbital, or Primidone ^b ,
	Valproate ^a	Valproate ^a	and NOT TAKING Valproate ^a
Weeks	25 mg		
1 and	every other	25 mg daily	50 mg daily
2	day		
Weeks	25 mg daily	50 mg daily	100 mg daily, in divided doses
3 and			
4			
Week	50 mg daily	100 mg daily	200 mg daily, in divided doses

Table 5. Escalation Regimen for Lamotrigine in Adults with Bipolar Disorder

5			
Week 6	100 mg daily	200 mg daily	300 mg daily, in divided doses
Week 7	100 mg daily	200 mg daily	up to 400 mg daily, in divided doses

^a Valproate has been shown to inhibit glucuronidation and decrease the apparent clearance of lamotrigine [see **Drug Interactions (7), Clinical Pharmacology (12.3)].**

^b Drugs that induce lamotrigine glucuronidation and increase clearance, other than the specified antiepileptic drugs, include estrogen-containing oral contraceptives, rifampin, and the protease inhibitors lopinavir/ritonavir and atazanavir/ritonavir. Dosing recommendations for oral contraceptives and the protease inhibitor atazanavir/ritonavir can be found in General Dosing Considerations [see **Dosage and Administration (2.1)].** Patients on rifampin and the protease inhibitor lopinavir/ritonavir should follow the same dosing titration/maintenance regimen used with antiepileptic drugs that induce glucuronidation and increase clearance [see **Dosage and** Administration (2.1), Drug Interactions (7), and Clinical Pharmacology (12.3)].

Table 6. Dosage Adjustments to Lamotrigine in Adults with Bipolar Disorder FollowingDiscontinuation of Psychotropic Medications

	Discontinuation of Psychotropic Drugs (excluding	After	After
		Discontinuation of	Discontinuation of
	or Primidone ^b)	Valproate ^a	Valproate ^a
		Current Dose of	Current Dose of
		lamotrigine	lamotrigine
		(mg/day) 100	(mg/day) 400
Week 1	Maintain current dose of lamotrigine	150	400
Week 2	Maintain current dose of lamotrigine	200	300
Week	Maintain current dose of lamotrigine	200	200
3			
onward			

^a Valproate has been shown to inhibit glucuronidation and decrease the apparent clearance of lamotrigine [see **Drug Interactions** (7), Clinical Pharmacology (12.3)].

^b Drugs that induce lamotrigine glucuronidation and increase clearance, other than the specified antiepileptic drugs, include estrogen-containing oral contraceptives, rifampin, and the protease inhibitors lopinavir/ritonavir and atazanavir/ritonavir. Dosing recommendations for oral contraceptives and the protease inhibitor atazanavir/ritonavir can be found in General Dosing Considerations [see **Dosage and Administration (2.1)**]. Patients on rifampin and the protease inhibitor lopinavir/ritonavir should follow the same dosing titration/maintenance regimen used with antiepileptic drugs that induce glucuronidation and increase clearance [see **Dosage and Administration (2.1)**, **Drug Interactions (7)**, **and Clinical Pharmacology (12.3)**].

2.5 Administration of Lamotrigine Tablets (chewable, dispersible)

Lamotrigine tablets (chewable, dispersible) may be swallowed whole, chewed, or dispersed in water or diluted fruit juice. If the tablets are chewed, consume a small amount of water or diluted fruit juice to aid in swallowing.

To disperse lamotrigine tablets (chewable, dispersible), add the tablets to a small amount of liquid (1 teaspoon, or enough to cover the medication). Approximately 1 minute later, when the tablets are

completely dispersed, swirl the solution and consume the entire quantity immediately. No attempt should be made to administer partial quantities of the dispersed tablets.

3 DOSAGE FORMS AND STRENGTHS

3.2 Lamotrigine Tablets (chewable, dispersible)

Lamotrigine tablets (chewable, dispersible), 5 mg are white to off-white, round shaped, flat beveled edged uncoated tablets, embossed "RDY" on one side and "225" on other side. The tablets are pleasantly flavored.

Lamotrigine tablets (chewable, dispersible), 25 mg are white to off-white, modified capsule shaped, flat beveled edged uncoated tablets, embossed "RDY" on one side and "226" on other side. The tablets are pleasantly flavored.

4 CONTRAINDICATIONS

Lamotrigine tablets (chewable, dispersible) are contraindicated in patients who have demonstrated hypersensitivity to the drug or its ingredients [see **Boxed Warning, Warnings and Precautions (5.1), (5.2)].**

5 WARNINGS AND PRECAUTIONS

5.1 Serious Skin Rashes [seeBoxed Warning]

Pediatric Population

The incidence of serious rash associated with hospitalization and discontinuation of lamotrigine in a prospectively followed cohort of pediatric patients (aged 2 to 17 years) is approximately 0.3% to 0.8%. One rash-related death was reported in a prospectively followed cohort of 1,983 pediatric patients (aged 2 to 16 years) with epilepsy taking lamotrigine as adjunctive therapy. Additionally, there have been rare cases of toxic epidermal necrolysis with and without permanent sequelae and/or death in US and foreign postmarketing experience.

There is evidence that the inclusion of valproate in a multidrug regimen increases the risk of serious, potentially life-threatening rash in pediatric patients. In pediatric patients who used valproate concomitantly for epilepsy, 1.2% (6 of 482) experienced a serious rash compared with 0.6% (6 of 952) patients not taking valproate.

Adult Population

Serious rash associated with hospitalization and discontinuation of lamotrigine occurred in 0.3% (11 of 3,348) of adult patients who received lamotrigine in premarketing clinical trials of epilepsy. In the bipolar and other mood disorders clinical trials, the rate of serious rash was 0.08% (1 of 1,233) of adult patients who received lamotrigine as initial monotherapy and 0.13% (2 of 1,538) of adult patients who received lamotrigine as adjunctive therapy. No fatalities occurred among these individuals. However, in worldwide postmarketing experience, rare cases of rash-related death have been reported, but their numbers are too few to permit a precise estimate of the rate.

Among the rashes leading to hospitalization were Stevens-Johnson syndrome, toxic epidermal necrolysis, angioedema, and those associated with multiorgan hypersensitivity [see **Warnings and Precautions (5.2)].**

There is evidence that the inclusion of valproate in a multidrug regimen increases the risk of serious, potentially life-threatening rash in adults. Specifically, of 584 patients administered lamotrigine with valproate in epilepsy clinical trials, 6 (1%) were hospitalized in association with rash; in contrast, 4 (0.16%) of 2,398 clinical trial patients and volunteers administered lamotrigine in the absence of

valproate were hospitalized.

Patients with History of Allergy or Rash to Other Antiepileptic Drugs

The risk of nonserious rash may be increased when the recommended initial dose and/or the rate of dose escalation for lamotrigine is exceeded and in patients with a history of allergy or rash to other AEDs.

5.2 Multiorgan Hypersensitivity Reactions and Organ Failure

Multiorgan hypersensitivity reactions, also known as drug reaction with eosinophilia and systemic symptoms (DRESS) have occurred with lamotrigine. Some have been fatal or life-threatening. DRESS typically, although not exclusively, presents with fever, rash, and/or lymphadenopathy in association with other organ system involvement, such as hepatitis, nephritis, hematologic abnormalities, myocarditis, or myositis, sometimes resembling an acute viral infection. Eosinophilia is often present. This disorder is variable in its expression, and other organ systems not noted here may be involved.

Fatalities associated with acute multiorgan failure and various degrees of hepatic failure have been reported in 2 of 3,796 adult patients and 4 of 2,435 pediatric patients who received lamotrigine in epilepsy clinical trials. Rare fatalities from multiorgan failure have also been reported in postmarketing use.

Isolated liver failure without rash or involvement of other organs has also been reported with lamotrigine.

It is important to note that early manifestations of hypersensitivity (e.g., fever, lymphadenopathy) may be present even though a rash is not evident. If such signs or symptoms are present, the patient should be evaluated immediately. Lamotrigine should be discontinued if an alternative etiology for the signs or symptoms cannot be established.

Prior to initiation of treatment with lamotrigine, the patient should be instructed that a rash or other signs or symptoms of hypersensitivity (e.g., fever, lymphadenopathy) may herald a serious medical event and that the patient should report any such occurrence to a healthcare provider immediately.

5.3 Blood Dyscrasias

There have been reports of blood dyscrasias that may or may not be associated with multiorgan hypersensitivity (also known as DRESS) [see **Warnings and Precautions (5.2)].** These have included neutropenia, leukopenia, anemia, thrombocytopenia, pancytopenia, and, rarely, aplastic anemia and pure red cell aplasia.

5.4 Suicidal Behavior and Ideation

AEDs, including lamotrigine, increase the risk of suicidal thoughts or behavior in patients taking these drugs for any indication. Patients treated with any AED for any indication should be monitored for the emergence or worsening of depression, suicidal thoughts or behavior, and/or any unusual changes in mood or behavior.

Pooled analyses of 199 placebo-controlled clinical trials (monotherapy and adjunctive therapy) of 11 different AEDs showed that patients randomized to 1 of the AEDs had approximately twice the risk (adjusted Relative Risk 1.8, 95% CI:1.2, 2.7) of suicidal thinking or behavior compared with patients randomized to placebo. In these trials, which had a median treatment duration of 12 weeks, the estimated incidence of suicidal behavior or ideation among 27,863 AED-treated patients was 0.43%, compared with 0.24% among 16,029 placebo-treated patients, representing an increase of approximately 1 case of suicidal thinking or behavior for every 530 patients treated. There were 4 suicides in drug-treated patients in the trials and none in placebo-treated patients, but the number of events is too small to allow any conclusion about drug effect on suicide.

The increased risk of suicidal thoughts or behavior with AEDs was observed as early as 1 week after

starting treatment with AEDs and persisted for the duration of treatment assessed. Because most trials included in the analysis did not extend beyond 24 weeks, the risk of suicidal thoughts or behavior beyond 24 weeks could not be assessed.

The risk of suicidal thoughts or behavior was generally consistent among drugs in the data analyzed. The finding of increased risk with AEDs of varying mechanism of action and across a range of indications suggests that the risk applies to all AEDs used for any indication. The risk did not vary substantially by age (5 to 100 years) in the clinical trials analyzed.

Table 7 shows absolute and relative risk by indication for all evaluated AEDs.

Indication	Placebo Patients with Events per1,000 Patients	Drug Patients with Events per1,000 Patients	Relative Risk: Incidence of Events in Drug Patients/Incidence in Placebo Patients	Risk Difference: Additional Drug Patients with Events per 1,000 Patients
Epilepsy	1	3.4	3.5	2.4
Psychiatric	5.7	8.5	1.5	2.9
Other	1	1.8	1.9	0.9
Total	2.4	4.3	1.8	1.9

The relative risk for suicidal thoughts or behavior was higher in clinical trials for epilepsy than in clinical trials for psychiatric or other conditions, but the absolute risk differences were similar for the epilepsy and psychiatric indications.

Anyone considering prescribing lamotrigine or any other AED must balance the risk of suicidal thoughts or behavior with the risk of untreated illness. Epilepsy and many other illnesses for which AEDs are prescribed are themselves associated with morbidity and mortality and an increased risk of suicidal thoughts and behavior. Should suicidal thoughts and behavior emerge during treatment, the prescriber needs to consider whether the emergence of these symptoms in any given patient may be related to the illness being treated.

Patients, their caregivers, and families should be informed that AEDs increase the risk of suicidal thoughts and behavior and should be advised of the need to be alert for the emergence or worsening of the signs and symptoms of depression, any unusual changes in mood or behavior, the emergence of suicidal thoughts or suicidal behavior, or thoughts about self-harm. Behaviors of concern should be reported immediately to healthcare providers.

5.5 Aseptic Meningitis

=

Therapy with lamotrigine increases the risk of developing aseptic meningitis. Because of the potential for serious outcomes of untreated meningitis due to other causes, patients should also be evaluated for other causes of meningitis and treated as appropriate.

Postmarketing cases of aseptic meningitis have been reported in pediatric and adult patients taking lamotrigine for various indications. Symptoms upon presentation have included headache, fever, nausea, vomiting, and nuchal rigidity. Rash, photophobia, myalgia, chills, altered consciousness, and somnolence were also noted in some cases. Symptoms have been reported to occur within 1 day to one and a half months following the initiation of treatment. In most cases, symptoms were reported to resolve after discontinuation of lamotrigine. Re-exposure resulted in a rapid return of symptoms (from within 30 minutes to 1 day following reinitiation of treatment) that were frequently more severe. Some of the patients treated with lamotrigine who developed aseptic meningitis had underlying diagnoses of systemic lupus erythematosus or other autoimmune diseases.

Cerebrospinal fluid (CSF) analyzed at the time of clinical presentation in reported cases was characterized by a mild to moderate pleocytosis, normal glucose levels, and mild to moderate increase in protein. CSF white blood cell count differentials showed a predominance of neutrophils in a majority of the cases, although a predominance of lymphocytes was reported in approximately one third of the cases. Some patients also had new onset of signs and symptoms of involvement of other organs (predominantly hepatic and renal involvement), which may suggest that in these cases the aseptic meningitis observed was part of a hypersensitivity reaction [see **Warnings and Precautions (5.2)].**

5.6 Potential Medication Errors

Medication errors involving lamotrigine have occurred. In particular, the name lamotrigine or lamotrigine can be confused with the names of other commonly used medications. Medication errors may also occur between the different formulations of lamotrigine. To reduce the potential of medication errors, write and say lamotrigine clearly. Depictions of the lamotrigine tablets (chewable, dispersible) can be found in the Medication Guide that accompanies the product to highlight the distinctive markings, colors, and shapes that serve to identify the different presentations of the drug and thus may help reduce the risk of medication errors. To avoid the medication error of using the wrong drug or formulation, patients should be strongly advised to visually inspect their tablets to verify that they are lamotrigine, as well as the correct formulation of lamotrigine, each time they fill their prescription.

5.7 Concomitant Use with Oral Contraceptives

Some estrogen-containing oral contraceptives have been shown to decrease serum concentrations of lamotrigine [see **Clinical Pharmacology (12.3)**]. **Dosage adjustments will be necessary in most patients who start or stop estrogen-containing oral contraceptives while taking lamotrigine** [see **Dosage and Administration (2.1)**]. During the week of inactive hormone preparation ("pill-free" week) of oral contraceptive therapy, plasma lamotrigine levels are expected to rise, as much as doubling at the end of the week. Adverse reactions consistent with elevated levels of lamotrigine, such as dizziness, ataxia, and diplopia, could occur.

5.8 Withdrawal Seizures

As with other AEDs, lamotrigine should not be abruptly discontinued. In patients with epilepsy there is a possibility of increasing seizure frequency. In clinical trials in adults with bipolar disorder, 2 patients experienced seizures shortly after abrupt withdrawal of lamotrigine. Unless safety concerns require a more rapid withdrawal, the dose of lamotrigine should be tapered over a period of at least 2 weeks (approximately 50% reduction per week) [see **Dosage and Administration (2.1)**].

5.9 Status Epilepticus

Valid estimates of the incidence of treatment-emergent status epilepticus among patients treated with lamotrigine are difficult to obtain because reporters participating in clinical trials did not all employ identical rules for identifying cases. At a minimum, 7 of 2,343 adult patients had episodes that could unequivocally be described as status epilepticus. In addition, a number of reports of variably defined episodes of seizure exacerbation (e.g., seizure clusters, seizure flurries, etc.) were made.

5.10 Sudden Unexplained Death in Epilepsy (SUDEP)

During the premarketing development of lamotrigine, 20 sudden and unexplained deaths were recorded among a cohort of 4,700 patients with epilepsy (5,747 patient-years of exposure).

Some of these could represent seizure-related deaths in which the seizure was not observed, e.g., at night. This represents an incidence of 0.0035 deaths per patient-year. Although this rate exceeds that expected in a healthy population matched for age and sex, it is within the range of estimates for the incidence of sudden unexplained death in epilepsy (SUDEP) in patients not receiving lamotrigine (ranging from 0.0005 for the general population of patients with epilepsy, to 0.004 for a recently

studied clinical trial population similar to that in the clinical development program for lamotrigine, to 0.005 for patients with refractory epilepsy). Consequently, whether these figures are reassuring or suggest concern depends on the comparability of the populations reported upon with the cohort receiving lamotrigine and the accuracy of the estimates provided. Probably most reassuring is the similarity of estimated SUDEP rates in patients receiving lamotrigine and those receiving other AEDs, chemically unrelated to each other, that underwent clinical testing in similar populations. Importantly, that drug is chemically unrelated to lamotrigine. This evidence suggests, although it certainly does not prove, that the high SUDEP rates reflect population rates, not a drug effect.

5.11 Addition of Lamotrigine to a Multidrug Regimen that Includes Valproate

Because valproate reduces the clearance of lamotrigine, the dosage of lamotrigine in the presence of valproate is less than half of that required in its absence. . [see **Dosage and Administration (2.2, 2.3, 2.4), Drug Interactions (7)**].

5.12 Binding in the Eye and Other Melanin-Containing Tissues

Because lamotrigine binds to melanin, it could accumulate in melanin-rich tissues over time. This raises the possibility that lamotrigine may cause toxicity in these tissues after extended use. Although ophthalmological testing was performed in 1 controlled clinical trial, the testing was inadequate to exclude subtle effects or injury occurring after long-term exposure. Moreover, the capacity of available tests to detect potentially adverse consequences, if any, of lamotrigine's binding to melanin is unknown [see **Clinical Pharmacology (12.2)**].

Accordingly, although there are no specific recommendations for periodic ophthalmological monitoring, prescribers should be aware of the possibility of long-term ophthalmologic effects.

5.13 Laboratory Tests

False-Positive Drug Test ResultsLamotrigine has been reported to interfere with the assay used in some rapid urine drug screens, which can result in false-positive readings, particularly for phencyclidine (PCP). A more specific analytical method should be used to confirm a positive result.

Plasma Concentrations of Lamotrigine

The value of monitoring plasma concentrations of lamotrigine in patients treated with lamotrigine has not been established. Because of the possible pharmacokinetic interactions between lamotrigine and other drugs, including AEDs (see Table 13), monitoring of the plasma levels of lamotrigine and concomitant drugs may be indicated, particularly during dosage adjustments. In general, clinical judgment should be exercised regarding monitoring of plasma levels of lamotrigine and other drugs and whether or not dosage adjustments are necessary.

6 ADVERSE REACTIONS

The following adverse reactions are described in more detail in the Warnings and Precautions section of the label:

- Serious skin rashes [see Warnings and Precautions (5.1)]
- Multiorgan hypersensitivity reactions and organ failure [see **Warnings and Precautions (5.2)**]
- Blood dyscrasias [see **Warnings and Precautions (5.3)**]
- Suicidal behavior and ideation [see **Warnings and Precautions (5.4)**]
- Aseptic meningitis [see Warnings and Precautions (5.5)]
- Withdrawal seizures [see Warnings and Precautions (5.8)]
- Status epilepticus [see Warnings and Precautions (5.9)]

• Sudden unexplained death in epilepsy [see Warnings and Precautions (5.10)]

6.1 Clinical Trial Experience

Because clinical trials are conducted under widely varying conditions, adverse reaction rates observed in the clinical trials of a drug cannot be directly compared with rates in the clinical trials of another drug and may not reflect the rates observed in practice.

Epilepsy

Most Common Adverse Reactions in All Clinical Trials: Adjunctive Therapy in Adults with Epilepsy: The most commonly observed (≥5% for lamotrigine and more common on drug than placebo) adverse reactions seen in association with lamotrigine during adjunctive therapy in adults and not seen at an equivalent frequency among placebo-treated patients were: dizziness, ataxia, sommolence, headache, diplopia, blurred vision, nausea, vomiting, and rash. Dizziness, diplopia, ataxia, blurred vision, nausea, and vomiting were dose related. Dizziness, diplopia, ataxia, and blurred vision occurred more commonly in patients receiving carbamazepine with lamotrigine than in patients receiving other AEDs with lamotrigine. Clinical data suggest a higher incidence of rash, including serious rash, in patients receiving concomitant valproate than in patients not receiving valproate [see **Warnings and Precautions (5.1)**].

Approximately 11% of the 3,378 adult patients who received lamotrigine as adjunctive therapy in premarketing clinical trials discontinued treatment because of an adverse reaction. The adverse reactions most commonly associated with discontinuation were rash (3.0%), dizziness (2.8%), and headache (2.5%).

In a dose-response trial in adults, the rate of discontinuation of lamotrigine for dizziness, ataxia, diplopia, blurred vision, nausea, and vomiting was dose related.

Monotherapy in Adults with Epilepsy: The most commonly observed (\geq 5% for lamotrigine and more common on drug than placebo) adverse reactions seen in association with the use of lamotrigine during the monotherapy phase of the controlled trial in adults not seen at an equivalent rate in the control group were vomiting, coordination abnormality, dyspepsia, nausea, dizziness, rhinitis, anxiety, insomnia, infection, pain, weight decrease, chest pain, and dysmenorrhea. The most commonly observed (\geq 5% for lamotrigine and more common on drug than placebo) adverse reactions associated with the use of lamotrigine during the conversion to monotherapy (add-on) period, not seen at an equivalent frequency among low-dose valproate-treated patients, were dizziness, headache, nausea, asthenia, coordination abnormality, vomiting, rash, somnolence, diplopia, ataxia, accidental injury, tremor, blurred vision, insomnia, nystagmus, diarrhea, lymphadenopathy, pruritus, and sinusitis.

Approximately 10% of the 420 adult patients who received lamotrigine as monotherapy in premarketing clinical trials discontinued treatment because of an adverse reaction. The adverse reactions most commonly associated with discontinuation were rash (4.5%), headache (3.1%), and asthenia (2.4%).

Adjunctive Therapy in Pediatric Patients with Epilepsy: The most commonly observed (\geq 5% for lamotrigine and more common on drug than placebo) adverse reactions seen in association with the use of lamotrigine as adjunctive treatment in pediatric patients aged 2 to 16 years and not seen at an equivalent rate in the control group were infection, vomiting, rash, fever, somnolence, accidental injury, dizziness, diarrhea, abdominal pain, nausea, ataxia, tremor, asthenia, bronchitis, flu syndrome, and diplopia.

In 339 patients aged 2 to 16 years with partial-onset seizures or generalized seizures of Lennox-Gastaut syndrome, 4.2% of patients on lamotrigine and 2.9% of patients on placebo discontinued due to adverse reactions. The most commonly reported adverse reaction that led to discontinuation of lamotrigine was rash.

Approximately 11.5% of the 1,081 pediatric patients aged 2 to 16 years who received lamotrigine as adjunctive therapy in premarketing clinical trials discontinued treatment because of an adverse experience. The adverse reactions most commonly associated with discontinuation were rash (4.4%),

reaction aggravated (1.7%), and ataxia (0.6%).

Controlled Adjunctive Clinical Trials in Adults with Epilepsy: Table 8 lists adverse reactions that occurred in adult patients with epilepsy treated with lamotrigine in placebo-controlled trials. In these trials, either lamotrigine or placebo was added to the patient's current AED therapy.

Table 8. Adverse Reactions in Pooled, Placebo-Controlled Adjunctive Trials in Adult Patients with ${\rm Epileps}\,y^{a,b}$

Reaction Adjunctive Lamotrigine (n = 711) Adjunctive Placebo (n = 419) Body as a whole (n = 711) (n = 419) Headache 29 19 Flu syndrome 7 6 Fever 6 4 Abdominal pain 5 4 Neck pain 2 1 Reaction aggravated(seizure 2 1 exacerbation) 0 10 Vomiting 9 4 Diarrhea 6 4 Dyspepsia 5 2 Constipation 4 3 Anorexia 2 1 MusculoskeletalArthralgia 2 0 Nervous 1 1 Dizziness 38 13 Ataxia 22 6 Somnolence 14 7 Incoordination 6 2 Insonmia 6 2 Depression 4 3 Amity 1 1 Depression 4 3 Amity 3 1 Incoordination 6 2 Insomnia 6 2 Conculsion 3 1 <td< th=""><th>Body System/ Adverse</th><th>Percent of Patients Receiving</th><th>Percent of Patients Receiving</th></td<>	Body System/ Adverse	Percent of Patients Receiving	Percent of Patients Receiving
(n = 711) (n = 419) Body as a whole 19 Headache 29 19 Flu syndrome 7 6 Fever 6 4 Abdominal pain 5 4 Neck pain 2 1 Reaction aggravated(seizure 2 1 exacerbation)			
Body as a whole19Headache2919Flu syndrome76Fever64Abdominal pain54Neck pain21Reaction aggravated(seizure21Pigestive110Nausea1910Vomiting94Digestive21Nausea1910Vomiting94Dyspepsia52Constipation43Anorexia21MusculoskeletalArthralgia20Nervous1313Dizziness3813Ataxia226Somnolence147Incoordination62Insomnia62Insomnia62Speech disorder32Speech disorder32Speech disorder32Speech disorder36Skin and appendages86Skan ad appendages86Skin and appendages57Blurred vision165	Redetion	5	5
Headache2919Flu syndrome76Fever64Abdominal pain54Neck pain21Reaction aggravated(seizure1exacerbation)DigestiveNausea1910Vomiting94Diarthea64Dyspepsia52Constipation43Anorexia21MusculoskeletalArthralgia20NervousDizrness3813Ataxia226Sommolence147Incoordination62Insomnia62Convulsion31Irritability32Speech disorder30Speech disorder30Speech disorder30Speech disorder36Skin and appendages6Skin and appendages6Skin and appendages7Burred vision165	Body as a whole		
Flu syndrome76Fever64Abdominal pain54Neck pain21Reaction aggravated(seizure21exacerbation)DigestiveNausea1910Vomiting94Diarrhea64Dyspepsia52Constipation43Anorexia21MusculoskeletalArthralgia20NervousDizziness3813Ataxia226Somolence147Incoordination62Termor41Depression43Anxiety43Consulsion31Irritability32Speech disorder36Concentration disturbance21RespiratoryRhinitis149Pharyngtis109Concentration disturbance21RespiratoryRash105Pruritus32Special senses-Diplopia287Blurred Vision165		29	19
Fever64Abdominal pain54Neckpain21Reaction aggravated(seizure21exacerbation)10Digestive10Vomiting94Diarrhea64Dyspepsia52Constipation43Anorexia21MusculoskeletalArthralgia20Nervous13Dizziness3813Ataxia226Somnolence147Incoordination62Insormia62Incoordination62Incoordination31Irritability32Speech disorder31Irritability32Speech disorder30Concentration disturbance2Isin and appendages6Skin and appendages6Skin and appendages7Blurred Vision165		7	6
Abdominal pain54Neck pain21Reaction aggravated(seizure21exacerbation)Digestive10Nausea1910Vomiting94Diarrhea64Dyspepsia52Constipation43Anorexia21Musculoskeletal Arthralgia20NervousDizziness3813Ataxia226Somolence147Incoordination62Insomia62Termor43Anxiety43Convulsion31Irritability32Speech disorder32Speech disorder36Shinitis149Pharyngtis109Cough increased86Skand appendages-Rash105Pruritus32Special senses-Diplopia287Blurred vision165		6	4
Neck pain21Reaction aggravated(seizure21exacerbation)10Digestive10Nausea1910Vomiting94Diarrhea64Dyspepsia52Constipation43Anorexia21MusculoskeletalArthralgia20Nervous01Dizziness3813Ataxia226Sommolence147Incoordination62Insomnia62Insomnia62Speech disorder31Concentration disturbance2Speech disorder30Concentration disturbance2Respiratory1Rhinitis149Pharyngitis105Stin and appendages8Skin and appendages2Special senses0Diplopia28Blurred vision16Suration16Suration16		5	4
Reaction aggravated(seizure21exacerbation)IDigestiveINausea19Vomiting9Vomiting9Jiarrhea6Apyspepsia5Constipation4Anorexia2MusculoskeletalArthralgia0NervousIDizziness38Dizziness38Ataxia226Somolence14Convulsion6Incoordination6Convulsion3Insormia6Convulsion3Irritability3Speech disorder3Anxiety4Concentration disturbance2RespiratoryIRhinitis149Pharyngitis10510Cougle increased8Skin and appendages8Rash10Pruritus3Special sensesIDiplopia28Blurred vision16Settian5	-	2	1
exacerbation)Image: strest		2	1
Digestive10Nausea1910Vomiting94Diarrhea64Dyspepsia52Constipation43Anorexia21MusculoskeletalArthralgia20Nervous13Dizziness3813Ataxia226Somolence147Incoordination62Insonnia62Tremor43Anxiety43Convulsion31Irritability32Speech disorder3Concentration disturbance2Respiratory1Rhinitis149Pharyngitis109Cough increased8Skin and appendages8Rash105Pruritus32Special senses5Diplopia28Blurred vision16Subard Counce7			-
Nausea1910Vomiting94Diarrhea64Dyspepsia52Constipation43Anorexia21MusculoskeletalArthralgia20NervousDizziness3813Ataxia226Somnolence147Incoordination62Insomnia62Iremor43Anxiety43Convulsion31Irritability32Speech disorder30Concentration disturbance2Respiratory-Rhinitis149Pharyngitis109Cough increased86Skin and appendages8Rash105Pruritus32Special senses-Diplopia287Blurred vision165			
Vomiting94Diarthea64Dyspepsia52Constipation43Anorexia21MusculoskeletalArthralgia20NervousDizziness3813Ataxia226Somnolence147Incoordination62Insomnia62Tremor41Depression43Anxiety43Convulsion31Irritability32Speech disorder30Concentration disturbance2Respiratory-1Rhinitis149Pharyngitis109Cough increased86Skin and appendages-Rash105Pruritus32Special senses-Diplopia287Blurred vision165		19	10
Diarrhea64Dyspepsia52Constipation43Anorexia21MusculoskeletalArthralgia20NervousDizziness3813Ataxia226Somolence147Incoordination62Insormia62Tremor41Depression43Anxiety43Convulsion31Irritability32Speech disorder30Concentration disturbance2Rhinitis149Pharyngitis109Cough increased86Skin and appendages86Special senses02Special senses02Diplopia287Blurred vision165		9	4
Dyspepsia52Constipation43Anorexia21MusculoskeletalArthralgia20NervousDizziness3813Ataxia226Somolence147Incoordination62Insomia62Tremor41Depression43Anxiety43Convulsion31Irritability32Speech disorder30Concentration disturbance2Rhinitis149Pharyngitis109Cough increased86Skin and appendages86Rash105Pruritus32Special senses105Diplopia287Blurred vision165	9	6	4
Constipation43Anorexia21MusculoskeletalArthralgia20NervousDizziness3813Ataxia226Somnolence147Incoordination62Insomnia62Tremor41Depression43Anxiety43Convulsion31Irritability32Speech disorder30Concentration disturbance2Respiratory10Pharyngitis109Cough increased86Skin and appendages105Rash105Pruritus32Special senses105Diplopia287Blurred vision165		5	2
Anorexia21MusculoskeletalArthralgia20Nervous0Dizziness38Jita13Ataxia226Somnolence147Incoordination62Insomnia62Tremor41Depression43Anxiety43Convulsion31Irritability32Speech disorder30Concentration disturbance2Rhinitis149Pharyngitis105Cough increased86Skin and appendages105Rash105Pruritus32Special senses0Diplopia287Blurred vision165		4	3
MusculoskeletalArthralgia20Nervous-Dizziness38Ataxia226Somnolence14Incoordination6Insomnia62Tremor4Depression4Anxiety3Convulsion3Irritability3Speech disorder3Concentration disturbance2Respiratory1Rhinitis14Pharyngitis9Cough increased8Skin and appendages6Skin and appendages2Rash105Pruritus32Special senses2Diplopia28Blurred vision165		2	1
NervousJackDizziness38Ataxia22Somnolence14Incoordination6Sommia6Convolution2Insomnia6Depression4Anxiety3Convulsion3Irritability3Speech disorder3Question0Concentration disturbance2Respiratory1Rhinitis14Pharyngitis10Skin and appendages6Skin and appendages2Special senses2Diplopia28Blurred vision16		2	0
Dizziness3813Ataxia226Somnolence147Incoordination62Insomnia62Tremor41Depression43Anxiety43Convulsion31Irritability32Speech disorder30Concentration disturbance21Respiratory149Pharyngitis109Cough increased86Skin and appendages105Rash105Pruritus32Special senses2Diplopia287Blurred vision165			
Ataxia226Somnolence147Incoordination62Insomnia62Tremor41Depression43Anxiety43Convulsion31Irritability32Speech disorder30Concentration disturbance2Respiratory1Rhinitis149Pharyngitis109Cough increased86Skin and appendages105Rash105Pruritus32Special senses105Diplopia287Blurred vision165		38	13
Sommolence147Incoordination62Insomnia62Insomnia62Tremor41Depression43Anxiety43Convulsion31Irritability32Speech disorder30Concentration disturbance21Respiratory149Pharyngitis109Cough increased86Skin and appendages32Special senses32Diplopia287Blurred vision165			6
Incoordination62Insomnia62Irsomnia62Tremor41Depression43Anxiety43Convulsion31Irritability32Speech disorder30Concentration disturbance21Respiratory11Rhinitis149Pharyngitis109Cough increased86Skin and appendages1Rash105Pruritus32Special senses9Diplopia287Blurred vision165			7
Insonnia62Tremor41Depression43Anxiety43Convulsion31Irritability32Speech disorder30Concentration disturbance21Respiratory11Rhinitis149Pharyngitis06Skin and appendages6Skin and appendages2Special senses9Diplopia287Blurred vision165			2
Tremor41Depression43Anxiety43Convulsion31Irritability32Speech disorder30Concentration disturbance21Respiratory149Pharyngitis109Cough increased86Skin and appendages1Rash105Pruritus32Special senses1Diplopia287Blurred vision165		0	2
Depression43Anxiety43Convulsion31Irritability32Speech disorder30Concentration disturbance21Respiratory149Pharyngitis109Cough increased86Skin and appendages1Rash105Pruritus32Special senses2Diplopia287Blurred vision165		4	1
Anxiety43Convulsion31Irritability32Speech disorder30Concentration disturbance21Respiratory11Rhinitis149Pharyngitis109Cough increased86Skin and appendages1Rash105Pruritus32Special senses1Diplopia287Blurred vision165		4	3
Convulsion31Irritability32Speech disorder30Concentration disturbance21RespiratoryI1Rhinitis149Pharyngitis109Cough increased86Skin and appendagesIRash105Pruritus32Special sensesIDiplopia28Blurred vision165	-	4	3
Irritability32Speech disorder30Concentration disturbance21Respiratory149Pharyngitis109Cough increased86Skin and appendages6Rash105Pruritus32Special senses2Diplopia287Blurred vision165		3	1
Speech disorder30Concentration disturbance21RespiratoryIIRhinitis149Pharyngitis109Cough increased86Skin and appendagesIRash105Pruritus32Special sensesIDiplopia28Blurred vision165		3	2
Concentration disturbance21RespiratoryRhinitis149Pharyngitis109Cough increased86Skin and appendagesRash105Pruritus32Special sensesDiplopia28Blurred vision165		3	0
Respiratory149Rhinitis149Pharyngitis109Cough increased86Skin and appendages6Rash105Pruritus32Special senses7Diplopia287Blurred vision165		2	1
Rhinitis149Pharyngitis109Cough increased86Skin and appendages6Rash105Pruritus32Special senses9Diplopia28Blurred vision165			
Pharyngitis109Cough increased86Skin and appendages-Rash105Pruritus32Special senses-Diplopia28Blurred vision165		14	9
Cough increased86Skin and appendagesRash10Pruritus3Special sensesDiplopia28Blurred vision16			9
Skin and appendagesIRash105Pruritus32Special senses5Diplopia287Blurred vision165			6
Rash105Pruritus32Special sensesDiplopia28Blurred vision16			
Pruritus32Special sensesDiplopia28Blurred vision16		10	5
Special sensesDiplopia287Blurred vision165			2
Diplopia287Blurred vision165			
Blurred vision 16 5		28	7
			5
	Vision abnormality	3	1
Urogenital			

Female patients only	(n=365)	(n=207)
Dysmenorrhea	7	6
Vaginitis	4	1
Amenorrhea	2	1

^a Adverse reactions that occurred in at least 2% of patients treated with lamotrigine and at a greater incidence than placebo.

b Patients in these adjunctive trials were receiving 1 to 3 of the concomitant antiepileptic drugs carbamazepine, phenytoin, phenobarbital, or primidone in addition to lamotrigine or placebo. Patients may have reported multiple adverse reactions during the trial or at discontinuation; thus, patients may be included in more than 1 category.

In a randomized, parallel trial comparing placebo with 300 and 500 mg/day of lamotrigine, some of the more common drug-related adverse reactions were dose-related (see Table 9).

Table 9. Dose-Related Adverse Reactions from a Randomized, Placebo-Controlled AdjunctiveTrial in Adults with Epilepsy

	Percent of Patients Experiencing Adverse Reactions		
Adverse ReactionPlacebo(n = 73) Lamotrigine 300 mg(n = 71)Lam			
Ataxia	10	10	28 ^{ab}
Blurredvision	10	11	25 ^{ab}
Diplopia	8	24a	49 ^{ab}
Dizziness	27	31	54 ^{ab}
Nausea	11	18	25 ^a
Vomiting	4	11	18 ^a

^a Significantly greater than placebo group (P<0.05).

^b Significantly greater than group receiving lamotrigine 300 mg (P<0.05).

The overall adverse reaction profile for lamotrigine was similar between females and males, and was independent of age. Because the largest non-Caucasian racial subgroup was only 6% of patients exposed to lamotrigine in placebo-controlled trials, there are insufficient data to support a statement regarding the distribution of adverse reaction reports by race. Generally, females receiving either lamotrigine as adjunctive therapy or placebo were more likely to report adverse reactions than males. The only adverse reaction for which the reports on lamotrigine were greater than 10% more frequent in females than males (without a corresponding difference by gender on placebo) was dizziness (difference = 16.5%). There was little difference between females and males in the rates of discontinuation of lamotrigine for individual adverse reactions.

Controlled Monotherapy Trial in Adults with Partial-Onset Seizures: Table 10 lists adverse reactions that occurred in patients with epilepsy treated with monotherapy with lamotrigine in a double-blind trial following discontinuation of either concomitant carbamazepine or phenytoin not seen at an equivalent frequency in the control group..

Table 10. Adverse Reactions in a Controlled Monotherapy Trial in Adult Patients with Partial-Onset Seizures ^{a,b}

Adverse Experience	Lamotrigine ^c as Monotherapy	Percent of Patients Receiving Low-Dose Valproate ^d Monotherapy
Body as a whole Pain	(n = 43) 5 5	$ \begin{array}{c} (n = 44) \\ 0 \\ 2 \end{array} $

nnecuon Chest pain	5	2
Digestive Vomiting Dyspepsia Nausea	9 7 7	0 2 2
Metabolic and nutritional Weight decrease	5	2
Nervous Coordination	7	0
abnormality Dizziness	7 5	0
Anxiety Insomnia	5	2
RespiratoryRhinitis	7	2
U N	(n=21)	(n=28)
patients only)	5	0
Dysmenorrhea		

a Adverse reactions that occurred in at least 5% of patients treated with lamotrigine and at a greater incidence than valproate-treated patients.

^b Patients in this trial were converted to lamotrigine or valproate monotherapy from adjunctive therapy with carbamazepine or phenytoin. Patients may have reported multiple adverse reactions during the trial; thus, patients may be included in more than 1 category

. ^c Up to 500 mg/day.

^d 1,000 mg/day.

Adverse reactions that occurred with a frequency of less than 5% and greater than 2% of patients receiving lamotrigine and numerically more frequent than placebo were:

Body as a Whole: Asthenia, fever.

Digestive: Anorexia, dry mouth, rectal hemorrhage, peptic ulcer.

Metabolic and Nutritional: Peripheral edema.

Nervous System: Amnesia, ataxia, depression, hypesthesia, libido increase, decreased reflexes, increased reflexes, nystagmus, irritability, suicidal ideation.

Respiratory: Epistaxis, bronchitis, dyspnea.

Skin and Appendages: Contact dermatitis, dry skin, sweating.

Special Senses: Vision abnormality.

Incidence in Controlled Adjunctive Trials in Pediatric Patients with Epilepsy: Table 11 lists adverse reactions that occurred in 339 pediatric patients with partial-onset seizures or generalized seizures of Lennox-Gastaut syndrome, who received lamotrigine up to 15 mg/kg/day or a maximum of 750 mg/day.

Table 11.Adverse Reactions in Pooled, Placebo-Controlled Adjunctive Trials in Pediatric Patientswith Epilepsya

Body System/ Adverse	Percent of Patients Receiving	Percent of Patients Receiving	
Experience	Lamotrigine	Placebo	
	(n = 168)	(n = 171)	
Body as a whole			

Fever Accidental injury Abdominal pain201514 10 8 7 5 2 21714 12 5 4 6 4 1 0Asthenia Plus syndrome Pain2015 14 10 8 7 5 2 21714 12 5 4 6 4 1 0Plus syndrome Pain211Cardiovascular Hemorrhage21Digestive Diarrhea19Nausea102Constipation Mausea42Dyspepsia21Hemic and lymphatic Lymphadenopathy21Vertigo Systems11Somolence1715Dizciness144Ataxia113Tremor101Emotional lability Vertigo21Gait abnormality Vertigo32Consultis Git abnormality1Segrifatory Pharyngitis1411Pharyngitis Sinsitis Pronchis1Skin Rash Lash1411Shinsitis Pronchis21Kin Rash1411String abnormality Pronchis21Skin Mash Mash1411Shinsitis Pronchis11String Pronchospasm11Shinsitis Pronchis1Shina Mash11Special senses Diplopia1Divation Mash1Shina Hamilia1Markan1Markan1Markan1 <td< th=""><th>Infection</th><th></th><th></th></td<>	Infection		
Accidental injury Abdominal pain Asthenia 20 15 14 10 8 7 5 2 2 17 14 12 5 4 6 4 1 0 Flu syndrome Pain Facial edema Photosensitivity Cardiovascular Cardiovascular Digestive Vomiting 20 16 Unigestive Vomiting 20 16 Diarrhea 11 9 Nausea 10 2 Constipation 4 2 Constipation 4 Constipation 4 2 2 Dyspepsia 2 Lumphadenopathy Metabolic and nutritional Edema 11 Metabolic and nutritional Edema 11 Somolence 17 Somolence 17 Somolenc			
Abdominal pain20 15 14 10 8 7 5 2 217 14 12 5 4 6 4 1 0Asthenia20 15 14 10 8 7 5 2 217 14 12 5 4 6 4 1 0PainFacial edema1Pain21Carditovascular21Hemornhage11Digestive11Vonting2016Diarrhea102Constipation42Dyspepsia21Hemic and lymphatic21Lymphadenopathy1Metabolic and nutritional2Edema20Narises144Atxia113Tremor15Dizziness144Atxia113Consultiyu42Consultiyu42Diving abnormality42Convulsions21Nervous ess21Pairony11Pharyngitis1411Bronchuis75Increased cough76Simatis21Porchospasm21Skin1412Eczema21Prurius21Special senses1Dipopia51Dipopia51Dipopia51Dipopia51Dipopia51Dipopia51Dipopiati5 <td></td> <td></td> <td></td>			
Asthenia2015141087522171412546410Flu syndromePainPai			
Flu syndrome Pain Facial edema PhotosensitivityICardiovascular Hemorrhage21Unastrikity16Digestive16Digestive2Vomiting20Diarrhea11920Constipation4Dyspepsia211Hemic and lymphatic Lymphadenopathy211Mausea0Constipation Lymphadenopathy211Bearnea0Carbia2115Dizzness1444Ataxia1133Tremor10101Ecoma2101Dizzness1442Convulsions211Somolence1101Ecomality421Premornality421Premornality321Nervousness211Premornality1Paryngitis14Paryngitis14Paryngitis14Paryngitis1Paryngitis1Paryngitis21Prochospasm221Skin41Sissinis21Pruritus22<			171412546410
PainPainFacial edemaPhotosensitivityCardiovascular21Hemorrhage1Digestive1Vomiting20Diarshea119Nausea1022Constipation4Dyspepsia2Lymphadenopathy2Vertigo1Metabolic and nutritional0Edema0Dizzhess14Ataxia11Somolence17Dizzhess14Ataxia11Somolence10Itemory10Convulsions2Gait abnormality4Q1Vertigo2Itinking abnormality3Paryngitis14Pharyngitis14Increased cough7Sinnitis2Sinsitis2Paryngitis14Increased cough7Sinsitis2Paryngitis14Sinnitis2Prurius2Sinsitis2Sinsitis2Sinsitis2Paryngitis14Sinsitis2Paryngitis1Protospasm2Sinsitis2Urogenital Abnormality2Vertigo1Special senses1Diplopia5Sinoret1Special senses1 <t< td=""><td></td><td>20 15 14 10 8 7 5 2 2</td><td>17 14 12 5 4 6 4 1 0</td></t<>		20 15 14 10 8 7 5 2 2	17 14 12 5 4 6 4 1 0
Facial edemaIPhotosensitivity1Photosensitivity1Cardiovascular2Digestive			
Photosensitivity2Cardiovascular21Hemorrhage			
Cardiovascular21Hemorrhage			
HemorrhageImageDigestiveImageVomiting20Diarrhea119Nausea102Constipation42Dyspepsia21Hemic and lymphatic21Lymphadenopathy1Metabolic and nutritional2Edema0Sommolence17Dizziness14Ataia11Sommolence17Dizziness14Ataia11Gait abnormality4Question2Convulsions2Convulsions2Respiratory1Pharyngitis14Pharyngitis14Pharyngitis14Sinusitis2Sinusitis2Sinusitis2Sinusitis2Sinusitis2Sinusitis2Sinusitis2Sinusitis2Sinusitis2Sinusitis2Sinusitis2Special senses1Diplopia5Sinusition4Visual abnormality2Output1Special senses1Diplopia5Mate ad female patients1		2	1
Digestive.Vomiting2016Diarrhea119Nausea102Constipation42Dyspepsia21Hemic and lymphatic1Lymphadenopathy21Metabolic and nutritional20Edema0Norvous system0Somolence1715Dizziness144Ataxia113Tremor101Emotional lability42Gait abnormality32Convulsions21Vertigo21Nervous system1Somolence1715Dizziness144Ataxia11Bronchalability42Vertigo21Respiratory1Pharyngitis1411Bronchospasm21Skin1412Eczema21Skin1412Eczerna21Special senses1Diplopia51Diplopia51Blurred vision41Visual abnormality20Urogenital41Mate ad fermale patients1		2	1
Vomiting2016Diarrhea119Nausea102Constipation42Dyspepsia21Hemic and lymphatic21Lymphadenopathy20Metabolic and nutritional20Edema01Sommolence1715Dizziness144Ataxia113Tremor101Emotional lability42Gait abnormality32Convulsions21Vertigo21Vertigo21Pharyngitis1411Bronchospasm21Vertigo21Skin75Increased cough76Simusitis21Skin1412Eczema21Special senses1Diplopia51Blurred vision41Visual abnormality20			
Diarrhea119Nausea102Constipation42Dyspepsia21Hemic and lymphatic21Lymphadenopathy01Metabolic and nutritional20Edema015Dizziness144Ataxia113Tremor101Emotional lability42Gait abnormality32Convulsions21Vertigo21Pharyngitis1411Bronchitis75Increased cough76Sinusitis21Skin11Rash1412Eczema21Strinustis21Strinustis21Sinustits21Strinustis21Strinustis21Strinustis21Strinustis21Strinustis21Strinustis21Special senses51Diplopia51Blurred vision41Visual abnormality20Urogenital41Male and female patients1		20	10
Nausea102Constipation42Dyspepsia21Hemic and lymphatic1Lymphadenopathy1Metabolic and nutritional20Edema20Nervous system1Somnolence1715Dizziness144Ataxia113Tremor101Emotional lability42Gait abnormality32Convulsions21Vertigo21Respiratory1Pharyngitis1411Bronchospasm21Skin11Skin11Sinustis21Special senses1Diplopia51Blurred vision41Visual abnormality20Urogenital41Male and female patients1			
Constipation42Dyspepsia21Hemic and lymphatic21Lymphadenopathy21Metabolic and nutritional20Edema20Nervous system15Somnolence1715Dizziness144Ataxia113Tremor101Emotional lability42Gait abnormality42Convulsions21Vertigo21Vertigo21Pharyngitis1411Bronchitis75Increased cough76Sinusitis21Bronchotis76Sinusitis21Pruritus21Special senses1Diplopia51Blurred vision41Visual abnormality20Urogenital41Male and female patients0			
Dyspepsia21Hemic and lymphatic Lymphadenopathy21Lymphadenopathy21Metabolic and nutritional Edema20Edema20Nervous system15Somolence1715Dizziness144Ataxia113Tremor101Emotional lability42Gait abnormality42Convulsions21Vertigo21Vertigo21Pharyngitis1411Bronchitis75Increased cough76Sinusitis21Bronchospasm21Skin1412Rash1412Special senses1Diplopia51Blurred vision41Visual abnormality20Male and female patientsMale and female patients			
DescriptionProvide and the second			
Lymphadenopathy21Metabolic and nutritional Edema20Metrous system20Nerrous system15Sonmolence1715Dizziness144Ataxia113Tremor101Emotional lability42Gait abnormality42Convulsions21Vertigo21Nervousness21Vertigo21Respiratory1411Bronchospasm21Skin1412Rash1412Eczema21Skin1412Puritus21Standard1Mash1412Corporation21Mash1412Corporation21Mash1412Corporation21Mash11Mash1Mash1Mash1Mash1Mash1Mash1Mash1Mash1Mash1Mash1Mash1Mash1Mash1Mash1Mash1Mash1Mash1Mash1Mash4Mash1Mash		2	1
Lymphadenopathy2Metabolic and nutritional 20Metabolic and nutritional 20Nervous system1Sonmolence17Dizziness14Ataxia11Tremor10I1Emotional lability4Q1Emotional lability4Q1Convulsions2Q1Nervousness2Q1Vertigo2Pharyngitis14Bronchitis7Simustis2Sinustis2Sinustis2Resh14Skin1Rash14Special senses1Diplopia5Diplopia5Special senses1Diplopia4Mate and female patients		2	1
Edema20Nervous system.Somolence17Dizziness14Ataxia11Tremor10Emotional lability4Gait abnormality2Gait abnormality3Convulsions2Nervousness1Vertigo2Respiratory1Pharyngitis14Increased cough7Sinusitis2Sinusitis2Skin14Prartus1Screma1Porchospasm2Stin14Bronchospasm121Stin14Stin1Rash141012Corease1Special senses1Diplopia5Diplopia5Mate and female patients0		2	1
PremaImage: Constraint of the systemNervous system17Sormolence17Dizziness14Ataxia11Ataxia11Bit and the system1Emotional lability4Gait abnormality2Gait abnormality321Nervousness221Vertigo21Respiratory1Pharyngitis1411Bronchitis75Increased cough7Skin1Rash1412Eczema21Pruritus21Special senses1Diplopia511Blurred vision441Visual abnormality200		2	0
Somolence1715Dizziness144Ataxia113Tremor101Emotional lability42Gait abnormality42Gait abnormality32Convulsions21Nervousness21Vertigo21Pharyngitis1411Bronchitis75Increased cough76Sinusitis21Skin1412Eczema21Pharyngitis1412Bronchospasm21Skin112Eczema21Special senses51Diplopia51Blurred vision41Visual abnormality20Varial abnormality20	Edema	2	0
Dizziness144Ataxia113Tremor101Emotional lability42Gait abnormality42Gait abnormality32Convulsions21Nervousness21Vertigo21Respiratory11Bronchitis76Sinusitis21Skin21Rash1411Skin21Strints21Special senses21Diplopia51Blurred vision41Visual abnormality20Visual abnormality20	Nervous system		
Ataxia113Tremor101Emotional lability42Gait abnormality42Gait abnormality32Convulsions21Nervousness21Vertigo21Respiratory1Pharyngitis1411Bronchitis75Increased cough76Sinusitis21Bronchospasm21Skin1412Eczema21Pruritus21Special senses1Diplopia51Blurred vision41Visual abnormality20Wisual abnormality20	Somnolence	17	15
Tremor101Emotional lability42Gait abnormality32Convulsions21Nervousness21Vertigo21Respiratory1Pharyngitis1411Bronchitis75Increased cough76Sinusitis21Skin112Resh1412Skin21Skin112Eczema21Special senses1Diplopia51Blurred vision41Visual abnormality20UrogenitalMale and female patients1	Dizziness	14	4
Emotional lability42Gait abnormality42Gait abnormality32Convulsions21Nervousness21Vertigo21Respiratory11Pharyngitis1411Bronchitis75Increased cough76Sinusitis21Bronchospasm21Skin1412Eczema21Special senses1Diplopia51Blurred vision41Visual abnormality20Urogenital Male and female patients-	Ataxia	11	3
Gait abnormality42Thinking abnormality32Convulsions21Nervousness21Vertigo21Respiratory1411Bronchitis75Increased cough76Sinusitis21Bronchospasm21Skin112Rash1412Bronchospasm21Skin112Bruritus21Special senses1Diplopia51Blurred vision41Visual abnormality20	Tremor	10	1
Thinking abnormality32Convulsions21Nervousness21Vertigo21RespiratoryPharyngitis1411Bronchitis75Increased cough76Sinusitis21Bronchospasm21SkinRash1412Eczema21Pruritus21Special senses-Diplopia51Blurred vision41Visual abnormality20UrogenitalMale and female patients-	Emotional lability	4	2
Convulsions21Nervousness21Vertigo21Respiratory11Pharyngitis1411Bronchitis75Increased cough76Sinusitis21Bronchospasm21Skin1412Eczema21Pruritus21Special senses1Diplopia51Blurred vision41Visual abnormality20Urogenital Male and female patients-		4	2
Nervousness21Vertigo21RespiratoryIIPharyngitis1411Bronchitis75Increased cough76Sinusitis21Bronchospasm21SkinIt12Eczema21Pruritus21Special sensesIDiplopia51Blurred vision41Visual abnormality20Urogenital Male and female patientsI		3	2
Vertigo21RespiratoryIPharyngitis14Bronchitis7Bronchitis7Sinusitis2Bronchospasm2SkinIRash1412Eczema221Special sensesIDiplopia5Blurred vision4Visual abnormality2Urogenital0	Convulsions	2	1
RespiratoryI4I1Pharyngitis1411Bronchitis75Increased cough76Sinusitis21Bronchospasm21Skin112Rash1412Eczema21Special senses1Diplopia51Blurred vision41Visual abnormality20UrogenitalMale and female patients	Nervousness	2	1
Pharyngitis1411Bronchitis75Increased cough76Sinusitis21Bronchospasm21Skin1412Rash1412Eczema21Pruritus21Special senses1Diplopia51Blurred vision41Visual abnormality20UrogenitalMale and female patients	Vertigo	2	1
Bronchitis75Increased cough76Sinusitis21Bronchospasm21SkinRash1412Eczema21Pruritus21Special senses-Diplopia51Blurred vision41Visual abnormality20UrogenitalMale and female patients-	Respiratory		
Increased cough76Sinusitis21Bronchospasm21Skin112Rash1412Eczema21Pruritus21Special senses1Diplopia51Blurred vision41Visual abnormality20UrogenitalMale and female patients	Pharyngitis	14	11
Sinusitis21Bronchospasm21Skin112Rash1412Eczema21Pruritus21Special senses1Diplopia51Blurred vision41Visual abnormality20UrogenitalMale and female patients1		7	5
Bronchospasm21SkinSkinIRash1412Eczema21Pruritus21Special sensesIDiplopia51Blurred vision41Visual abnormality20Urogenital Male and female patientsI	Increased cough	7	6
SkinIIRash1412Eczema21Pruritus21Special sensesIDiplopia51Blurred vision41Visual abnormality20UrogenitalMale and female patients	Sinusitis	2	1
Rash1412Eczema21Pruritus21Special senses1Diplopia51Blurred vision41Visual abnormality20UrogenitalMale and female patients		2	1
Eczema21Pruritus21Special sensesDiplopia51Blurred vision41Visual abnormality20Urogenital Male and female patients	Skin		
Pruritus21Special sensesDiplopia5Blurred vision4Visual abnormality2UrogenitalMale and female patients	Rash	14	12
Special sensesIDiplopia51Blurred vision41Visual abnormality20UrogenitalMale and female patientsI	Eczema	2	1
Diplopia51Blurred vision41Visual abnormality20UrogenitalMale and female patients—	Pruritus	2	1
Diplopia51Blurred vision41Visual abnormality20UrogenitalMale and female patients—	Special senses		
Blurred vision41Visual abnormality20UrogenitalMale and female patients—		5	1
Visual abnormality20UrogenitalImage: Constraint of the second secon		4	1
Urogenital Male and female patients		2	0
Male and female patients			
	Urinary tract infection	3	0

a Adverse reactions that occurred in at least 2% of patients treated with lamotrigine and at a greater incidence than placebo.

Bipolar Disorder in Adults

The most common adverse reactions seen in association with the use of lamotrigine as monotherapy (100 to 400 mg/day) in adult patients (aged 18 to 82 years) with bipolar disorder in the 2 double-blind, placebo-controlled trials of 18 months' duration are included in Table 12. Adverse reactions that occurred in at least 5% of patients and were numerically more frequent during the dose-escalation phase of lamotrigine in these trials (when patients may have been receiving concomitant medications) compared with the monotherapy phase were: headache (25%), rash (11%), dizziness (10%), diarrhea (8%), dream abnormality (6%), and pruritus (6%).

During the monotherapy phase of the double-blind, placebo-controlled trials of 18 months' duration, 13% of 227 patients who received lamotrigine (100 to 400 mg/day), 16% of 190 patients who received placebo, and 23% of 166 patients who received lithium discontinued therapy because of an adverse reaction. The adverse reactions that most commonly led to discontinuation of lamotrigine were rash (3%) and mania/hypomania/mixed mood adverse reactions (2%). Approximately 16% of 2,401 patients who received lamotrigine (50 to 500 mg/day) for bipolar disorder in premarketing trials discontinued therapy because of an adverse reaction; most commonly due to rash (5%) and mania/hypomania/mixed mood adverse reactions (2%).

The overall adverse reaction profile for lamotrigine was similar between females and males, between elderly and nonelderly patients, and among racial groups.

Body System/ Adverse	Percent of Patients Receiving	Percent of Patients Receiving
Reaction	Lamotrigine	Placebo
	(n = 227)	(n = 190)
General		
Back pain	8	6
Fatigue	8	5
Abdominal pain	6	3
Digestive		
Nausea	14	11
Constipation	5	2
Vomiting	5	2
Nervous System		
Insomnia	10	6
Somnolence	9	7
Xerostomia (dry mouth)	6	4
Respiratory		
Rhinitis	7	4
Exacerbation of cough	5	3
Pharyngitis	5	4
Skin		
Rash (nonserious) ^c	7	5

Table 12. Adverse Reactions in 2 Placebo-Controlled Trials in Adult Patients with Bipolar I Disorder^{a,b}

a Adverse reactions that occurred in at least 5% of patients treated with lamotrigine and at a greater incidence than placebo.

^b Patients in these trials were converted to lamotrigine (100 to 400 mg/day) or placebo monotherapy from add-on therapy with other psychotropic medications. Patients may have reported multiple adverse reactions during the trial; thus, patients may be included in more than 1 category.

^c In the overall bipolar and other mood disorders clinical trials, the rate of serious rash was 0.08% (1

of 1,233) of adult patients who received lamotrigine as initial monotherapy and 0.13% (2 of 1,538) of adult patients who received lamotrigine as adjunctive therapy [see **Warnings and Precautions (5.1)**].

These adverse reactions were usually mild to moderate in intensity. Other reactions that occurred in 5% or more patients but equally or more frequently in the placebo group included: dizziness, mania, headache, infection, influenza, pain, accidental injury, diarrhea, and dyspepsia.

Other reactions that occurred in 5% or more patients but equally or more frequently in the placebo group included: dizziness, mania, headache, infection, influenza, pain, accidental injury, diarrhea, and dyspepsia

Adverse reactions that occurred with a frequency of less than 5% and greater than 1% of patients receiving lamotrigine and numerically more frequent than placebo were:

General: Fever, neck pain.

Cardiovascular: Migraine.

Digestive: Flatulence

Metabolic and Nutritional: Weight gain, edema.

Musculoskeletal: Arthralgia, myalgia.

Nervous System: Amnesia, depression, agitation, emotional lability, dyspraxia, abnormal thoughts, dream abnormality, hypoesthesia.

Respiratory: Sinusitis.

Urogenital: Urinary frequency.

Adverse Reactions Following Abrupt Discontinuation: In the 2 controlled clinical trials, there was no increase in the incidence, severity, or type of adverse reactions in patients with bipolar disorder after abruptly terminating therapy with lamotrigine. In the clinical development program in adults with bipolar disorder, 2 patients experienced seizures shortly after abrupt withdrawal of lamotrigine [see **Warnings and Precautions (5.8)**].

Mania/Hypomania/Mixed Episodes: During the double-blind, placebo-controlled clinical trials in bipolar I disorder in which adults were converted to monotherapy with lamotrigine (100 to 400 mg/day) from other psychotropic medications and followed for up to 18 months, the rates of manic or hypomanic or mixed mood episodes reported as adverse reactions were 5% for patients treated with lamotrigine (n = 227), 4% for patients treated with lithium (n = 166), and 7% for patients treated with placebo (n = 190). In all bipolar controlled trials combined, adverse reactions of mania (including hypomania and mixed mood episodes) were reported in 5% of patients treated with lamotrigine (n = 956), 3% of patients treated with lithium (n = 280), and 4% of patients treated with placebo (n = 803).

6.2 Other Adverse Reactions Observed in All Clinical Trials

Lamotrigine has been administered to 6,694 individuals for whom complete adverse reaction data was captured during all clinical trials, only some of which were placebo controlled. During these trials, all adverse reactions were recorded by the clinical investigators using terminology of their own choosing. To provide a meaningful estimate of the proportion of individuals having adverse reactions, similar types of adverse reactions were grouped into a smaller number of standardized categories using modified COSTART dictionary terminology. The frequencies presented represent the proportion of the 6,694 individuals exposed to lamotrigine who experienced an event of the type cited on at least 1 occasion while receiving lamotrigine. All reported adverse reactions are included except those already listed in the previous tables or elsewhere in the labeling, those too general to be informative, and those not reasonably associated with the use of the drug.

Adverse reactions are further classified within body system categories and enumerated in order of decreasing frequency using the following definitions: frequent adverse reactions are defined as those

occurring in at least 1/100 patients; infrequent adverse reactions are those occurring in 1/100 to 1/1,000 patients; rare adverse reactions are those occurring in fewer than 1/1,000 patients.

Body as a Whole

Infrequent: Allergic reaction, chills, malaise.

Cardiovascular System

Infrequent: Flushing, hot flashes, hypertension, palpitations, postural hypotension, syncope, tachycardia, vasodilation.

Dermatological

Infrequent: Acne, alopecia, hirsutism, maculopapular rash, skin discoloration, urticaria.

Rare: Angioedema, erythema, exfoliative dermatitis, fungal dermatitis, herpes zoster, leukoderma, multiforme erythema, petechial rash, pustular rash, Stevens-Johnson syndrome, vesiculobullous rash.

Digestive System

Infrequent: Dysphagia, eructation, gastritis, gingivitis, increased appetite, increased salivation, liver function tests abnormal, mouth ulceration.

Rare: Gatrointestinal hemorrhage, glossitis, gum hemorrhage, gum hyperplasia, hematemesis, hemorrhagic colitis, hepatitis, melena, stomach ulcer, stomatitis, tongue edema.

Endocrine System

Rare: Goiter, hypothyroidism.

Hematologic and Lymphatic System

Infrequent: Ecchymosis, leukopenia.

Rare: Anemia, eosinophilia, fibrin decrease, fibrinogen decrease, iron deficiency anemia, leukocytosis, lymphocytosis, macrocytic anemia, petechia, thrombocytopenia.

Metabolic and Nutritional Disorders

Infrequent: Aspartate transaminase increased.

Rare: Alcohol intolerance, alkaline phosphatase increase, alanine transaminase increase, bilirubinemia, general edema, gamma glutamyl transpeptidase increase, hyperglycemia.

Musculoskeletal System

Infrequent: Arthritis, leg cramps, myasthenia, and twitching. *Rare*: Bursitis, muscle atrophy, pathological fracture, tendinous contracture.

Nervous System:

Frequent: Confusion and paresthesia.

Infrequent: Akathisia, apathy, aphasia, central nervous system depression, depersonalization, dysarthria, dyskinesia, euphoria, hallucinations, hostility, hyperkinesia, hypertonia, libido decreased, memory decrease, mind racing, movement disorder, myoclonus, panic attack, paranoid reaction, personality disorder, psychosis, sleep disorder, stupor, suicidal ideation.

Rare: Choreoathetosis, delirium, delusions, dysphoria, dystonia, extrapyramidal syndrome, faintness, grand mal convulsions, hemiplegia, hyperalgesia, hyperesthesia, hypokinesia, hypotonia, manic depression reaction, muscle spasm, neuralgia, neurosis, paralysis, peripheral neuritis.

Respiratory System

Infrequent: Yawn.

Rare: Hiccup, hyperventilation.

Special Senses

Frequent: Amblyopia.

Infrequent: Abnormality of accommodation, conjunctivitis, dry eyes, ear pain, photophobia, taste perversion, tinnitus.

Rare: Deafness, lacrimation disorder, oscillopsia, parosmia, ptosis, strabismus, taste loss, uveitis, visual fielddefect.

Urogenital System:

Infrequent: Abnormal ejaculation, hematuria, impotence, menorrhagia, polyuria, and urinary incontinence.

Rare: Acute kidney failure, anorgasmia, breast abscess, breast neoplasm, creatinine increase, cystitis, dysuria, epididymitis, female lactation, kidney failure, kidney pain, nocturia, urinary retention, urinary urgency.

6.3 Postmarketing Experience

The following adverse reactions have been identified during postapproval use of lamotrigine. Because these reactions are reported voluntarily from a population of uncertain size, it is not always possible to reliably estimate their frequency or establish a causal relationship to drug exposure.

Blood and Lymphatic

Agranulocytosis, hemolytic anemia, lymphadenopathy not associated with hypersensitivity disorder.

Gastrointestinal

Esophagitis.

Hepatobiliary Tract and Pancreas

Pancreatitis.

ImmunologicLupus-like reaction, vasculitis.

Lower Respiratory

Apnea.

Musculoskeletal

Rhabdomyolysis has been observed in patients experiencing hypersensitivity reactions.

Nervous System

Aggression, exacerbation of Parkinsonian symptoms in patients with pre-existing Parkinson's disease, tics.

Non-site Specific

Progressive immunosuppression

7 DRUG INTERACTIONS

Significant drug interactions with lamotrigine are summarized in this section. Additional details of these drug interaction studies are provided in the Clinical Pharmacology section [see **Clinical Pharmacology** (12.3)].

Table 13. Established and Other Potentially Significant Drug Interactions

Effect on Concentration

Concomitant Drug	of Lamotrigine or Concomitant Drug	Clinical Comment
Estrogen-containing oral contraceptive preparations containing 30 mcg ethinylestradiol and 150 mcg levonorgestrel	↓ lamotrigine ↓ levonorgestrel	Decreased lamotrigine concentrations approximately 50%. Decrease in levonorgestrel component by 19%.
Carbamazepine and carbamazepine epoxide	↓ lamotrigine ? carbamazepine epoxide	Addition of carbamazepine decreases lamotrigine concentration approximately 40%. May increase carbamazepine epoxide levels
Lopinavir/ritonavir	↓ lamotrigine	Decreased lamotrigine concentration approximately 50%.
Atazanavir/ritonavir	↓ lamotrigine	Decreased lamotrigine AUCapproximately 32%.
Phenobarbital/primidone	↓ lamotrigine	Decreased lamotrigine concentration approximately 40%.
Phenytoin	↓ lamotrigine	Decreased lamotrigine concentration approximately 40%.
Rifampin	↓ lamotrigine	Decreased lamotrigine AUC approximately 40%.
Valproate	↑ lamotrigine ? valproate	Increased lamotrigine concentrations slightly more than 2- fold. There are conflicting study results regarding effect of lamotrigine on valproate concentrations: 1) a mean 25% decrease in valproate concentrations inhealthy volunteers, 2) no change in valproate concentrations in controlled clinical trials in patients with epilepsy.

↓ =Decreased (induces lamotrigine glucuronidation).

↑ =Increased (inhibits lamotrigine glucuronidation).

?= Conflicting data.

Effect of Lamotrigine on Organic Cationic Transporter 2 SubstratesLamotrigine is an inhibitor of renal tubular secretion via organic cationic transporter 2 (OCT2) proteins [see **Clinical Pharmacology** (12.3)]. This may result in increased plasma levels of certain drugs that are substantially excreted via this route. Coadministration of lamotrigine with OCT2 substrates with a narrow therapeutic index (e.g., dofetilide) is not recommended

8 USE IN SPECIFIC POPULATIONS

8.1 Pregnancy

As with other AEDs, physiological changes during pregnancy may affect lamotrigine concentrations and/or therapeutic effect. There have been reports of decreased lamotrigine concentrations during pregnancy and restoration of pre-partum concentrations after delivery. Dosage adjustments may be necessary to maintain clinical response.

Pregnancy Category C

There are no adequate and well-controlled studies in pregnant women. In animal studies, lamotrigine

was developmentally toxic at doses lower than those administered clinically. lamotrigine should be used during pregnancy only if the potential benefit justifies the potential risk to the fetus. When lamotrigine was administered to pregnant mice, rats, or rabbits during the period of organogenesis (oral doses of up to 125, 25, and 30 mg/kg, respectively), reduced fetal body weight and increased incidences of fetal skeletal variations were seen in mice and rats at doses that were also maternally toxic. The no-effect doses for embryofetal developmental toxicity in mice, rats, and rabbits (75, 6.25, and 30 mg/kg, respectively) are similar to (mice and rabbits) or less than (rats) the human dose of 400 mg/day on a body surface area (mg/m²) basis.

In a study in which pregnant rats were administered lamotrigine (oral doses of 5 or 25 mg/kg) during the period of organogenesis and offspring were evaluated postnatally, behavioral abnormalities were observed in exposed offspring at both doses. The lowest effect dose for developmental neurotoxicity in rats is less than the human dose of 400 mg/day on a mg/m² basis. Maternal toxicity was observed at the higher dose tested.

When pregnant rats were administered lamotrigine (oral doses of 5, 10, or 20 mg/kg) during the latter part of gestation, increased offspring mortality (including stillbirths) was seen at all doses. The lowest effect dose for peri/postnatal developmental toxicity in rats is less than the human dose of 400 mg/day on a mg/m2 basis. Maternal toxicity was observed at the 2 highest doses tested.

Lamotrigine decreases fetal folate concentrations in rat, an effect known to be associated with adverse pregnancy outcomes in animals and humans.

Pregnancy RegistryTo provide information regarding the effects of in utero exposure to lamotrigine, physicians are advised to recommend that pregnant patients taking lamotrigine enroll in the North American Antiepileptic Drug (NAAED) Pregnancy Registry. This can be done by calling the toll free number 1-888-233-2334, and must be done by patients themselves. Information on the registry can also be found at the website http://www.aedpregnancyregistry.org.

8.2 Labor and Delivery

The effect of lamotrigine on labor and delivery in humans is unknown.

8.3 Nursing Mothers

Lamotrigine is present in milk from lactating women taking lamotrigine tablets (chewable, dispersible). Data from multiple small studies indicate that lamotrigine plasma levels in human milk-fed infants have been reported to be as high as 50% of the maternal serum levels. Neonates and young infants are at risk for high serum levels because maternal serum and milk levels can rise to high levels postpartum if lamotrigine dosage has been increased during pregnancy but not later reduced to the pre-pregnancy dosage. Lamotrigine exposure is further increased due to the immaturity of the infant glucuronidation capacity needed for drug clearance. Events including apnea, drowsiness, and poor sucking have been reported in infants who have been human milk-fed by mothers using lamotrigine; whether or not these events were caused by lamotrigine is unknown. Human milk-fed infants should be closely monitored for adverse events resulting from lamotrigine. Measurement of infant serum levels should be performed to rule out toxicity if concerns arise. Human milk-feeding should be discontinued in infants with lamotrigine toxicity. Caution should be exercised when lamotrigine is administered to a nursing woman.

8.4 Pediatric Use

Epilepsy

Lamotrigine is indicated as adjunctive therapy in patients aged 2 years and older for partial-onset seizures, the generalized seizures of Lennox-Gastaut syndrome, and PGTC seizures.

Safety and efficacy of lamotrigine, used as adjunctive treatment for partial-onset seizures were not demonstrated in a small, randomized, double-blind, placebo-controlled, withdrawal trial in very young pediatric patients (aged 1 to 24 months). Lamotrigine was associated with an increased risk for

infectious adverse reactions (lamotrigine 37%, placebo 5%), and respiratory adverse reactions (lamotrigine 26%, placebo 5%). Infectious adverse reactions included bronchiolitis, bronchitis, ear infection, eye infection, otitis externa, pharyngitis, urinary tract infection, and viral infection. Respiratory adverse reactions included nasal congestion, cough, and apnea.

Additional information describing a clinical study in which efficacy was not demonstrated in pediatric patients ages 10 to 17 years is approved for GlaxoSmithKline LLC's LAMICTAL® (lamotrigine) products. However, due to GlaxoSmithKline LLC's marketing exclusivity rights, this drug product is not labeled with that pediatric information.

Juvenile Animal Data

In a juvenile animal study in which lamotrigine (oral doses of 5, 15, or 30 mg/kg) was administered to young rats (postnatal days 7 to 62), decreased viability and growth were seen at the highest dose tested and long-term behavioral abnormalities (decreased locomotor activity, increased reactivity, and learning deficits in animals tested as adults) were observed at the 2 highest doses. The no-effect dose for adverse effects on neurobehavioral development is less than the human dose of 400 mg/day on a mg/m2 basis.

8.5 Geriatric Use

Clinical trials of lamotrigine for epilepsy and bipolar disorder did not include sufficient numbers of patients aged 65 years and older to determine whether they respond differently from younger patients or exhibit a different safety profile than that of younger patients. In general, dose selection for an elderly patient should be cautious, usually starting at the low end of the dosing range, reflecting the greater frequency of decreased hepatic, renal, or cardiac function and of concomitant disease or other drug therapy.

8.6 Hepatic Impairment

Experience in patients with hepatic impairment is limited. Based on a clinical pharmacology study in 24 subjects with mild, moderate, and severe liver impairment [see **Clinical Pharmacology(12.3)**], the following general recommendations can be made. No dosage adjustment is needed in patients with mild liver impairment. Initial, escalation, and maintenance doses should generally be reduced by approximately 25% in patients with moderate and severe liver impairment without ascites and 50% in patients with severe liver impairment with ascites. Escalation and maintenance doses may be adjusted according to clinical response [see **Dosage and Administration (2.1)**].

8.7 Renal Impairment

Lamotrigine is metabolized mainly by glucuronic acid conjugation, with the majority of the metabolites being recovered in the urine. In a small study comparing a single dose of lamotrigine in subjects with varying degrees of renal impairment with healthy volunteers, the plasma half-life of lamotrigine was approximately twice as long in the subjects with chronic renal failure [see **Clinical Pharmacology** (12.3)].

Initial doses of lamotrigine should be based on patients' AED regimen; reduced maintenance doses may be effective for patients with significant renal impairment. Few patients with severe renal impairment have been evaluated during chronic treatment with lamotrigine. Because there is inadequate experience in this population, lamotrigine should be used with caution in these patients [see **Dosage and Administration (2.1)**].

10 OVERDOSAGE

10.1 Human Overdose Experience

Overdoses involving quantities up to 15 g have been reported for lamotrigine, some of which have been

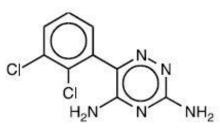
fatal. Overdose has resulted in ataxia, nystagmus, seizures (including tonic-clonic seizures), decreased level of consciousness, coma, and intraventricular conduction delay.

10.2 Management of Overdose

There are no specific antidotes for lamotrigine. Following a suspected overdose, hospitalization of the patient is advised. General supportive care is indicated, including frequent monitoring of vital signs and close observation of the patient. If indicated, emesis should be induced; usual precautions should be taken to protect the airway. It should be kept in mind that immediate-release lamotrigine is rapidly absorbed [see **Clinical Pharmacology (12.3)**]. It is uncertain whether hemodialysis is an effective means of removing lamotrigine from the blood. In 6 renal failure patients, about 20% of the amount of lamotrigine in the body was removed by hemodialysis during a 4-hour session. A Poison Control Center should be contacted for information on the management of overdosage of lamotrigine.

11 DESCRIPTION

Lamotrigine, an AED of the phenyltriazine class, is chemically unrelated to existing AEDs. lamotrigine's chemical name is 3,5-diamino-6-(2,3-dichlorophenyl)-as-triazine, its molecular formula is $C_9H_7N_5Cl_2$, and its molecular weight is 256.09. Lamotrigine USP is a white to pale cream-colored powder and has a pKa of 5.56. Lamotrigine USP is slightly soluble in methanol. The structural formula is:



Lamotrigine tablets (chewable, dispersible) are supplied for oral administration. The tablets contain 5 mg, or 25 mg of lamotrigine USP and the following inactive ingredients: black currant flavor, colloidal silicon dioxide, crospovidone, magnesium stearate, mannitol (pearlitol SD 200), microcrystalline cellulose (Avicel pH 112), microcrystalline cellulose and guar gum (Avicel CE 15), pregelatinized starch, sodium saccharin, and talc.

12 CLINICAL PHARMACOLOGY

12.1 Mechanism of Action

The precise mechanism(s) by which lamotrigine exerts its anticonvulsant action are unknown. In animal models designed to detect anticonvulsant activity, lamotrigine was effective in preventing seizure spread in the maximum electroshock (MES) and pentylenetetrazol (scMet) tests, and prevented seizures in the visually and electrically evoked after-discharge (EEAD) tests for antiepileptic activity. Lamotrigine also displayed inhibitory properties in the kindling model in rats both during kindling development and in the fully kindled state. The relevance of these models to human epilepsy, however, is not known.

One proposed mechanism of action of lamotrigine, the relevance of which remains to be established in humans, involves an effect on sodium channels. In vitro pharmacological studies suggest that lamotrigine inhibits voltage-sensitive sodium channels, thereby stabilizing neuronal membranes and consequently modulating presynaptic transmitter release of excitatory amino acids (e.g., glutamate and aspartate).

Effect of Lamotrigine on N-Methyl d-Aspartate-Receptor Mediated Activity

Lamotrigine did not inhibit N-methyl d-aspartate (NMDA)-induced depolarizations in rat cortical slices or NMDA-induced cyclic GMP formation in immature rat cerebellum, nor did lamotrigine displace compounds that are either competitive or noncompetitive ligands at this glutamate receptor complex (CNQX, CGS, TCHP). The IC50 for lamotrigine effects on NMDA-induced currents (in the presence of 3 µM of glycine) in cultured hippocampal neurons exceeded 100 µM.

The mechanisms by which lamotrigine exerts its therapeutic action in bipolar disorder have not been established.

12.2 Pharmacodynamics

Folate Metabolism

In vitro, lamotrigine inhibited dihydrofolate reductase, the enzyme that catalyzes the reduction of dihydrofolate to tetrahydrofolate. Inhibition of this enzyme may interfere with the biosynthesis of nucleic acids and proteins. When oral daily doses of lamotrigine were given to pregnant rats during organogenesis, fetal, placental, and maternal folate concentrations were reduced. Significantly reduced concentrations of folate are associated with teratogenesis [see **Use in Specific Populations (8.1)**]. Folate concentrations were also reduced in male rats given repeated oral doses of lamotrigine. Reduced concentrations were partially returned to normal when supplemented with folinic acid.

Accumulation in Kidneys: Lamotrigine accumulated in the kidney of the male rat, causing chronic progressive nephrosis, necrosis, and mineralization. These findings are attributed to α -2 microglobulin, a species- and sex-specific protein that has not been detected in humans or other animal species.

Melanin Binding

Lamotrigine binds to melanin-containing tissues, e.g., in the eye and pigmented skin. It has been found in the uveal tract up to 52 weeks after a single dose in rodents.

Cardiovascular

In dogs, lamotrigine is extensively metabolized to a 2-N-methyl metabolite. This metabolite causes dose-dependent prolongation of the PR interval, widening of the QRS complex, and, at higher doses, complete AV conduction block. Similar cardiovascular effects are not anticipated in humans because only trace amounts of the 2-N-methyl metabolite (<0.6% of lamotrigine dose) have been found in human urine [see **ClinicalPharmacology (12.3)**]. However, it is conceivable that plasma concentrations of this metabolite could be increased in patients with a reduced capacity to glucuronidate lamotrigine (e.g., in patients with liver disease, patients taking concomitant medications that inhibit glucuronidation).

12.3 Pharmacokinetics

The pharmacokinetics of lamotrigine have been studied in subjects with epilepsy, healthy young and elderly volunteers, and volunteers with chronic renal failure. Lamotrigine pharmacokinetic parameters for adult and pediatric subjects and healthy normal volunteers are summarized in Tables 14 and 16.

Table 14. Mean Pharmacokinetic Parameters^a in Healthy Volunteers and Adult Subjects with Epilepsy

Adult Study Population	of	T _{max} : Time of Maximum Plasma Concentration (h)	u_{2} :Ellineauon Half_life (b)	CL/F: Apparent Plasma Clearance(mL/min/kg)
Healthy volunteers takingno other medications: Single-dose	179	2.2 (0.25 to 12)	32.8(14 to 103)25.4(11.6	0.44 (0.12-1.10)

Lamotrigine Multiple-dose Lamotrigine	36	1.7(0.5 to 4)	to 61.6)	U.38(U.24-1.13 <i>)</i>
Healthy volunteers taking valproate: Single-dose Lamotrigi ne Multiple-dose Lamotrigine	6 18	1.8 (1 to 4) 1.9 (0.5 to 3.5)	48.3 (31.5 to 88.6) 70.3 (41.9 to 113.5)	0.18 (0.12 to 0.33)
Subjects with epilepsytaking valproate only: Single- dose Lamotrigine	4	4.8 (1.8 to 8.4)	58.8 (30.5 to 88.8)	0.28 (0.16 to 0.40)
Subjects with epilepsy taking carbamazepine, phenytoin, phenobarbital or primidone ^b plus valproate: Single-dose Lamotrigine	25	3.8 (1 to 10)	27.2 (11.2 to 51.6)	0.53 (0.27 to 1.04)
Subjects with epilepsy taking carbamazepine, phenytoin, phenobarbital or primidone ^b : Single- dose Lamotrigine Multiple- dose Lamotrigine	24 17	2.3 (0.5 to 5) 2(0.75 to 5.93)	14.4 (6.4 to 30.4) 12.6 (7.5 to 23.1)	1.10 (0.51 to 2.22) 1.21(0.66 to 1.82)

^a The majority of parameter means determined in each study had coefficients of variation between 20% and 40% for half-life and CL/F and between 30% and 70% for T_{max} . The overall mean values were calculated from individual study means that were weighted based on the number of volunteers/subjects in each study. The numbers in parentheses below each parameter mean represent the range of individual volunteer/subject values across studies.

^b Carbamazepine, phenytoin, phenobarbital, and primidone have been shown to increase the apparent clearance of lamotrigine. Estrogen-containing oral contraceptives and other drugs such as rifampin and protease inhibitors lopinavir/ritonavir and atazanavir/ritonavir, that induce lamotrigine glucuronidation have also been shown to increase the apparent clearance of lamotrigine [see **Drug Interactions (7)**].

Absorption

Lamotrigine is rapidly and completely absorbed after oral administration with negligible first-pass metabolism (absolute bioavailability is 98%). The bioavailability is not affected by food. Peak plasma concentrations occur anywhere from 1.4 to 4.8 hours following drug administration. The lamotrigine chewable/dispersible tablets were found to be equivalent, whether administered as dispersed in water, chewed and swallowed, or swallowed whole, to the lamotrigine compressed tablets in terms of rate and extent of absorption. In terms of rate and extent of absorption, lamotrigine orally disintegrating tablets, whether disintegrated in the mouth or swallowed whole with water, were equivalent to the lamotrigine compressed tablets swallowed with water.

Dose Proportionality

In healthy volunteers not receiving any other medications and given single doses, the plasma concentrations of lamotrigine increased in direct proportion to the dose administered over the range of 50 to 400 mg. In 2 small studies (n = 7 and 8) of patients with epilepsy who were maintained on other AEDs, there also was a linear relationship between dose and lamotrigine plasma concentrations at steady state following doses of 50 to 350 mg twice daily.

Distribution

Estimates of the mean apparent volume of distribution (Vd/F) of lamotrigine following oral administration ranged from 0.9 to 1.3 L/kg. Vd/F is independent of dose and is similar following single and multiple doses in both patients with epilepsy and in healthy volunteers.

Protein Binding

Data from in vitro studies indicate that lamotrigine is approximately 55% bound to human plasma proteins at plasma lamotrigine concentrations from 1 to 10 mcg/mL (10 mcg/mL is 4 to 6 times the trough plasma concentration observed in the controlled efficacy trials). Because lamotrigine is not highly bound to plasma proteins, clinically significant interactions with other drugs through competition for protein binding sites are unlikely. The binding of lamotrigine to plasma proteins did not change in the presence of therapeutic concentrations of phenytoin, phenobarbital, or valproate. Lamotrigine did not displace other AEDs (carbamazepine, phenytoin, phenobarbital) from protein-binding sites.

Metabolism

Lamotrigine is metabolized predominantly by glucuronic acid conjugation; the major metabolite is an inactive 2-N-glucuronide conjugate. After oral administration of 240 mg of ¹⁴C-lamotrigine (15 μ Ci) to 6 healthy volunteers, 94% was recovered in the urine and 2% was recovered in the feces. The radioactivity in the urine consisted of unchanged lamotrigine (10%), the 2-N-glucuronide (76%), a 5-N-glucuronide (10%), a 2-N-methyl metabolite (0.14%), and other unidentified minor metabolites (4%).

Enzyme Induction

The effects of lamotrigine on the induction of specific families of mixed-function oxidase isozymes have not been systematically evaluated.

Following multiple administrations (150 mg twice daily) to normal volunteers taking no other medications, lamotrigine induced its own metabolism, resulting in a 25% decrease in t½ and a 37% increase in CL/F at steady state compared with values obtained in the same volunteers following a single dose. Evidence gathered from other sources suggests that self-induction by lamotrigine may not occur when lamotrigine is given as adjunctive therapy in patients receiving enzyme-inducing drugs such as carbamazepine, phenytoin, phenobarbital, primidone, or other drugs such as rifampin and the protease inhibitors lopinavir/ritonavir and atazanavir/ritonavir that induce lamotrigine glucuronidation [see **Drug Interactions (7)**].

Elimination

The elimination half-life and apparent clearance of lamotrigine following oral administration of lamotrigine to adult subjects with epilepsy and healthy volunteers is summarized in Table 14. Half-life and apparent oral clearance vary depending on concomitant AEDs.

Drug Interactions

The apparent clearance of lamotrigine is affected by the coadministration of certain medications [see **Warnings and Precautions (**5.7, 5.11**)**, **Drug Interactions (**7**)**]. The net effects of drug interactions with lamotrigine are summarized in Tables 13 and 15, followed by details of the drug interaction studies below.

Table 15. Summary of Drug Interactions with Lamotrigine

Drug	Drug Plasma Concentration with Adjunctive Lamotrigine ^a	Lamotrigine Plasma Concentration with Adjunctive Drugs ^b
Oral contraceptives (e.g., ethinylestradiol/levonorgestrel) ^c	$\underset{\leftrightarrow}{}^{d}$	ţ
Aripiprazole	Not assessed	⇔ ^e
Atazanavir/ritonavir	$\leftrightarrow^{\mathrm{f}}$	\downarrow
Bupropion	Not assessed	\leftrightarrow
Carbamazepine	\leftrightarrow	Ļ
Carbamazepine epoxide ^g	?	
Felbamate	Not assessed	\leftrightarrow
Gabapentin	Not assessed	\leftrightarrow
Levetiracetam	\leftrightarrow	\leftrightarrow
Lithium	\leftrightarrow	Not assessed
Lopinavir/ritonavir	⇔ ^e	Ļ
Olanzapine	\leftrightarrow	⇔ ^e
Oxcarbazepine	\leftrightarrow	\leftrightarrow
10-Monohydroxy oxcarbazepine metabolite ^h	\leftrightarrow	
Phenobarbital/primidone	\leftrightarrow	Ļ
Phenytoin	\leftrightarrow	Ļ
Pregabalin	\leftrightarrow	\leftrightarrow
Rifampin	Not assessed	Ļ
Risperidone	\leftrightarrow	Not assessed
9-Hydroxyrisperidonei	\leftrightarrow	
Topiramate	⇔j	\leftrightarrow
Valproate	Ļ	1
Valproate + phenytoin and/orcarbamazepine	Not assessed	\leftrightarrow
Zonisamide	Not assessed	↔

^a From adjunctive clinical trials and volunteer trials.

^b Net effects were estimated by comparing the mean clearance values obtained in adjunctive clinical trials and volunteer trials.

^c The effect of other hormonal contraceptive preparations or hormone replacement therapy on the pharmacokinetics of lamotrigine has not been systematically evaluated in clinical trials, although the effect may be similar to that seen with the ethinylestradiol/levonorgestrel combinations.

^d Modest decrease in levonorgestrel.

^e Slight decrease, not expected to be clinically meaningful.

^f Compared with historical controls.

^g Not administered, but an active metabolite of carbamazepine.

^h Not administered, but an active metabolite of oxcarbazepine.

i Not administered, but an active metabolite of risperidone.

^j Slight increase, not expected to be clinically meaningful.

↔ = No significant effect.

? = Conflicting data.

Estrogen-Containing Oral Contraceptives

In 16 female volunteers, an oral contraceptive preparation containing 30 mcg ethinylestradiol and 150 mcg levonorgestrel increased the apparent clearance of lamotrigine (300 mg/day) by approximately 2-fold with a mean decreases in AUC of 52% and in Cmax of 39%. In this study, trough serum lamotrigine concentrations gradually increased and were approximately 2-fold higher on average at the end of the week of the inactive hormone preparation compared with trough lamotrigine concentrations at the end of the active hormone cycle.

Gradual transient increases in lamotrigine plasma levels (approximate 2-fold increase) occurred during the week of inactive hormone preparation (pill-free week) for women not also taking a drug that increased the clearance of lamotrigine (carbamazepine, phenytoin, phenobarbital, primidone, or other drugs such as rifampin and the protease inhibitors lopinavir/ritonavir and atazanavir/ritonavir that induce lamotrigine glucuronidation) [see**DrugInteractions (7)].** The increase in lamotrigine plasma levels will be greater if the dose of lamotrigine is increased in the few days before or during the pill-free week. Increases in lamotrigine plasma levels could result in dose-dependent adverse effects.

In the same study, coadministration of lamotrigine (300 mg/day) in 16 female volunteers did not affect the pharmacokinetics of the ethinylestradiol component of the oral contraceptive preparation. There were mean decreases in the AUC and Cmax of the levonorgestrel component of 19% and 12%, respectively. Measurement of serum progesterone indicated that there was no hormonal evidence of ovulation in any of the 16 volunteers, although measurement of serum FSH, LH, and estradiol indicated that there was some loss of suppression of the hypothalamic-pituitary-ovarian axis.

The effects of doses of lamotrigine other than 300 mg/day have not been systematically evaluated in controlled clinical trials.

The clinical significance of the observed hormonal changes on ovulatory activity is unknown. However, the possibility of decreased contraceptive efficacy in some patients cannot be excluded. Therefore, patients should be instructed to promptly report changes in their menstrual pattern (e.g., break-through bleeding). Dosage adjustments may be necessary for women receiving estrogencontaining oral contraceptive preparations [see **Dosage and Administration (2.1)**].

Other Hormonal Contraceptives or Hormone Replacement Therapy

The effect of other hormonal contraceptive preparations or hormone replacement therapy on the pharmacokinetics of lamotrigine has not been systematically evaluated. It has been reported that ethinylestradiol, not progestogens, increased the clearance of lamotrigine up to 2-fold, and the progestin-only pills had no effect on lamotrigine plasma levels. Therefore, adjustments to the dosage of lamotrigine in the presence of progestogens alone will likely not be needed.

Aripiprazole

In 18 patients with bipolar disorder on a stable regimen of 100 to 400 mg/day of lamotrigine, thelamotrigine AUC and C_{max} were reduced by approximately 10% in patients who received aripiprazole 10 to 30 mg/day for 7 days, followed by 30 mg/day for an additional 7 days. This reduction in lamotrigine exposure is not considered clinically meaningful.

Atazanavir/Ritonavir

In a study in healthy volunteers, daily doses of atazanavir/ritonavir (300 mg/100 mg) reduced theplasma AUC and C_{max} of lamotrigine (single 100-mg dose) by an average of 32% and 6%, respectively, and shortened the elimination half-lives by 27%. In the presence of atazanavir/ritonavir (300 mg/100 mg), the metabolite-to-lamotrigine ratio was increased from 0.45 to 0.71 consistent with induction of glucuronidation. The pharmacokinetics of atazanavir/ritonavir were similar in the presence of concomitant lamotrigine to the historical dataof the pharmacokinetics in the absence of lamotrigine.

Bupropion

The pharmacokinetics of a 100-mg single dose of lamotrigine in healthy volunteers (n = 12) were not

changed by coadministration of bupropion sustained-release formulation (150 mg twice daily) starting 11 days before lamotrigine.

Carbamazepine: Lamotrigine has no appreciable effect on steady-state carbamazepine plasma concentration. Limited clinical data suggest there is a higher incidence of dizziness, diplopia, ataxia, and blurred vision in patients receiving carbamazepine with lamotrigine than in patients receiving other AEDs with lamotrigine [see **Adverse Reactions (6.1)**]. The mechanism of this interaction is unclear. The effect of lamotrigine on plasma concentrations of carbamazepine-epoxide is unclear. In a small subset of patients (n = 7) studied in a placebo-controlled trial, lamotrigine had no effect on carbamazepine-epoxide plasma concentrations, but in a small, uncontrolled study (n = 9), carbamazepine-epoxide levels increased.

The addition of carbamazepine decreases lamotrigine steady-state concentrations by approximately 40%.

Felbamate

In a trial in 21 healthy volunteers, coadministration of felbamate (1,200 mg twice daily) with lamotrigine (100 mg twice daily for 10 days) appeared to have no clinically relevant effects on the pharmacokinetics of lamotrigine.

Folate Inhibitors

Lamotrigine is a weak inhibitor of dihydrofolate reductase. Prescribers should be aware of this action when prescribing other medications that inhibit folate metabolism.

Gabapentin

Based on a retrospective analysis of plasma levels in 34 subjects who received lamotrigine both with and without gabapentin, gabapentin does not appear to change the apparent clearance of lamotrigine.

Levetiracetam

Potential drug interactions between levetiracetam and lamotrigine were assessed by evaluating serum concentrations of both agents during placebo-controlled clinical trials. These data indicate that lamotrigine does not influence the pharmacokinetics of levetiracetam and that levetiracetam does not influence the pharmacokinetics of lamotrigine.

Lithium

The pharmacokinetics of lithium were not altered in healthy subjects (n = 20) by coadministration of lamotrigine (100 mg/day) for 6 days.

Lopinavir/Ritonavir

The addition of lopinavir (400 mg twice daily)/ritonavir (100 mg twice daily) decreased the AUC, Cmax, and elimination half-life of lamotrigine by approximately 50% to 55.4% in 18healthy subjects. The pharmacokinetics of lopinavir/ritonavir were similar with concomitantlamotrigine, compared with that in historical controls.

Olanzapine

The AUC and Cmax of olanzapine were similar following the addition of olanzapine (15 mg once daily) to lamotrigine (200 mg once daily) in healthy male volunteers(n = 16) compared with the AUC and Cmax in healthy male volunteers receiving olanzapine alone (n = 16).

In the same study, the AUC and Cmax of lamotrigine were reduced on average by 24% and 20%, respectively, following the addition of olanzapine to lamotrigine in healthy male volunteers compared with those receiving lamotrigine alone. This reduction in lamotrigine plasma concentrations is not expected to be clinically relevant.

Oxcarbazepine

The AUC and Cmax of oxcarbazepine and its active 10-monohydroxy oxcarbazepine metabolite were not significantly different following the addition of oxcarbazepine (600 mg twice daily) to lamotrigine (200 mg once daily) in healthy male volunteers (n = 13) compared with healthy male volunteers receiving oxcarbazepine alone (n = 13).

In the same trial, the AUC and Cmax of lamotrigine were reduced on average by 24% and 20%, respectively, following the addition of olanzapine to lamotrigine in healthy male volunteers compared with those receiving lamotrigine alone. This reduction in lamotrigine plasma concentrations is not expected to be clinically meaningful.

Phenobarbital, Primidone

The addition of phenobarbital or primidone decreases lamotrigine steady-state concentrations by approximately 40%.

Phenytoin

Lamotrigine has no appreciable effect on steady-state phenytoin plasma concentrations in patients with epilepsy. The addition of phenytoin decreases lamotrigine steady- state concentrations by approximately 40%.

Pregabalin

Steady-state trough plasma concentrations of lamotrigine were not affected by concomitant pregabalin (200 mg 3 times daily) administration. There are no pharmacokinetic interactions between lamotrigine and pregabalin.

Rifampin

In 10 male volunteers, rifampin (600 mg/day for 5 days) significantly increased the apparent clearance of a single 25-mg dose of lamotrigine by approximately 2-fold (AUC decreased by approximately 40%).

Risperidone

In a 14 healthy volunteers study, multiple oral doses of lamotrigine 400 mg daily had no clinically significant effect on the single-dose pharmacokinetics of risperidone 2 mg and its active metabolite 9-OH risperidone. Following the coadministration of risperidone 2 mg with lamotrigine, 12 of the 14 volunteers reported somnolence compared with 1 out of 20 when risperidone was given alone, and none when lamotrigine was administered alone.

Topiramate

Topiramate resulted in no change in plasma concentrations of lamotrigine. Administration of lamotrigine resulted in a 15% increase in topiramate concentrations.

Valproate

When lamotrigine was administered to healthy volunteers (n = 18) receiving valproate, the trough steady-state valproate plasma concentrations decreased by an average of 25% over a 3-week period, and then stabilized. However, adding lamotrigine to the existing therapy did not cause a change in valproate plasma concentrations in either adult or pediatric patients in controlled clinical trials.

The addition of valproate increased lamotrigine steady-state concentrations in normal volunteers by slightly more than 2-fold. In 1 trial, maximal inhibition of lamotrigine clearance was reached at valproate doses between 250 and 500 mg/day and did not increase as the valproate dose was further increased.

Zonisamide

In a study in 18 patients with epilepsy, coadministration of zonisamide (200 to 400 mg/day) with lamotrigine (150 to 500 mg/day for 35 days) had no significant effect on the pharmacokinetics of lamotrigine.

Known Inducers or Inhibitors of Glucuronidation

Drugs other than those listed above have not been systematically evaluated in combination with lamotrigine. Since lamotrigine is metabolized predominately by glucuronic acid conjugation, drugs that are known to induce or inhibit glucuronidation may affect the apparent clearance of lamotrigine and doses of lamotrigine may require adjustment based on clinical response.

Other

In vitro assessment of the inhibitory effect of lamotrigine at OCT2 demonstrate that lamotrigine, but not the N(2)-glucuronide metabolite, is an inhibitor of OCT2 at potentially clinically relevant concentrations, with IC50 value of 53.8 μ M [see **Drug Interactions (7)**].

Results of in vitro experiments suggest that clearance of lamotrigine is unlikely to be reduced by concomitant administration of amitriptyline, clonazepam, clozapine, fluoxetine, haloperidol, lorazepam, phenelzine, sertraline, or trazodone.

Results of in vitro experiments suggest that lamotrigine does not reduce the clearance of drugs eliminated predominantly by CYP2D6.

Special Populations

Patients with Renal Impairment: Twelve volunteers with chronic renal failure (mean creatinine clearance: 13 mL/min; range: 6 to 23) and another 6 individuals undergoing hemodialysis were each given a single 100-mg dose of lamotrigine. The mean plasma half-lives determined in the study were 42.9 hours (chronic renal failure), 13.0 hours (during hemodialysis), and 57.4 hours (between hemodialysis) compared with 26.2 hours in healthy volunteers. On average, approximately 20% (range: 5.6 to 35.1) of the amount of lamotrigine present in the body was eliminated by hemodialysis during a 4-hour session [see **Dosage and Administration (2.1)**].

Hepatic Disease: The pharmacokinetics of lamotrigine following a single 100-mg dose of lamotrigine were evaluated in 24 subjects with mild, moderate, and severe hepatic impairment (Child-Pugh classification system) and compared with 12 subjects without hepatic impairment. The subjects with severe hepatic impairment were without ascites (n = 2) or with ascites (n = 5). The mean apparent clearances of lamotrigine in subjects with mild (n = 12), moderate (n = 5), severe without ascites (n = 2), and severe with ascites (n = 5) liver impairment were 0.30 ± 0.09 , 0.24 ± 0.1 , 0.21 ± 0.04 , and 0.15 ± 0.09 mL/min/kg, respectively, as compared with 0.37 ± 0.1 mL/min/kg in the healthy controls. Mean half-lives of lamotrigine in subjects with mild, moderate, severe without ascites, and severe with ascites hepatic impairment were 46 ± 20 , 72 ± 44 , 67 ± 11 , and 100 ± 48 hours, respectively, as compared with 33 ± 7 hours in healthy controls [see **Dosage and Adminis tration (2.1)**].

Age:

Pediatric Patients: The pharmacokinetics of lamotrigine following a single 2-mg/kg dose were evaluated in 2 studies in pediatric subjects (n = 29 for subjects aged 10 months to 5.9 years and n = 26 for subjects aged 5 to 11 years). Forty-three subjects received concomitant therapy with other AEDs and 12 subjects received lamotrigine as monotherapy. Lamotrigine pharmacokinetic parameters for pediatric patients are summarized in Table 16.

Population pharmacokinetic analyses involving subjects aged 2 to 18 years demonstrated that lamotrigine clearance was influenced predominantly by total body weight and concurrent AED therapy. The oral clearance of lamotrigine was higher, on a body weight basis, in pediatric patients than in adults. Weight-normalized lamotrigine clearance was higher in those subjects weighing less than 30 kg compared with those weighing greater than 30 kg. Accordingly, patients weighing less than 30 kg may need an increase of as much as 50% in maintenance doses, based on clinical response, as compared with subjects weighing more than 30 kg being administered the same AEDs [see **Dosage and Administration (2.2)**]. These analyses also revealed that, after accounting for body weight, lamotrigine clearance was not significantly influenced by age. Thus, the same weight-adjusted doses should be administered to children irrespective of differences in age. Concomitant AEDs which influence

lamotrigine clearance in adults were found to have similar effects in children.

Pediatric Study Population	Number of Subjects	Tmax (h)	t½ (h)	CL/F (mL/min/kg)
Ages 10 months-5.3 years				
Subjects taking carbamazepine, phenytoin, phenobarbital, or primidone ^a	10	3 (1 to 5.9)	7.7 (5.7 to 11.4)	3.62 (2.44 to 5.28)
Subjects taking AEDs with no known effect on the apparent clearance of lamotrigine	7	5.2 (2.9 to 6.1)	19 (12.9 to 27.1)	1.2 (0.75 to 2.42)
Subjects taking valproate only	8	2.9 (1 to 6)	44.9 (29.5 to 52.5)	0.47 (0.23 to 0.77)
Ages 5 to 11 years				
Subjects taking carbamazepine, phenytoin, phenobarbital, or primidone ^a	7	1.6 (1 to 3)	7 (3.8 to 9.8)	2.54 (1.35 to 5.58)
Subjects taking carbamazepine, phenytoin, phenobarbital, or primidone ^a plus valproate	8	3.3 (1 to 6.4)	19.1 (7 to 31.2)	0.89 (0.39 to 1.93)
Subjects taking valproate only ^b	3	4.5 (3 to 6)	65.8 (50.7 to 73.7)	0.24 (0.21 to 0.26)
Ages 13 to 18 years				
Subjects taking carbamazepine, phenytoin, phenobarbital, or primidone ^a	11	С	С	1.3
Subjects taking carbamazepine, phenytoin, phenobarbital, or primidone ^a plus valproate	8	С	С	0.5
Subjects taking valproate only	4	С	С	0.3

Table 16. Mean Pharmacokinetic Parameters in Pediatric Subjects with Epilepsy

^a Carbamazepine, phenytoin, phenobarbital, and primidone have been shown to increase the apparent clearance of lamotrigine. Estrogen-containing oral contraceptives, rifampin and the protease inhibitors lopinavir/ritonavir and atazanavir/ritonavir have also been shown to increase the apparent clearance of lamotrigine [see **Drug Interactions (7)**].

 $^{\rm b}$ Two subjects were included in the calculation for mean $T_{\rm max}.$

^c Parameter not estimated.

Elderly

The pharmacokinetics of lamotrigine following a single 150-mg dose of lamotrigine were evaluated in 12 elderly volunteers between the ages of 65 and 76 years (mean creatinine clearance = 61 mL/min, range: 33 to 108 mL/min). The mean half-life of lamotrigine in these subjects was 31.2 hours (range: 24.5 to 43.4 hours), and the mean clearance was 0.40 mL/min/kg (range: 0.26 to 0.48 mL/min/kg).

Gender

The clearance of lamotrigine is not affected by gender. However, during dose escalation of lamotrigine

in one clinical trial in patients with epilepsy on a stable dose of valproate (n = 77), mean trough lamotrigine concentrations, unadjusted for weight, were 24% to 45% higher (0.3 to 1.7 mcg/mL) in females than in males.

Race

The apparent oral clearance of lamotrigine was 25% lower in non-Caucasians than Caucasians.

13 NONCLINICAL TOXICOLOGY

13.1 Carcinogenesis, Mutagenesis, Impairment Of Fertility

No evidence of carcinogenicity was seen in mouse or rat following oral administration of lamotrigine for up to 2 years at doses up to 30 mg/kg/day and 10 to 15 mg/kg/day in mouse andrat, respectively. The highest doses tested are less than the human dose of 400 mg/day on a bodysurface area (mg/m²) basis.

Lamotrigine was negative in in vitro gene mutation (Ames and mouse lymphoma tk) assays and in clastogenicity (in vitro human lymphocyte and in vivo rat bone marrow) assays.No evidence of impaired fertility was detected in rats given oral doses of lamotrigine up to 20 mg/kg/day. The highest dose tested is less than the human dose of 400 mg/day on a mg/m² basis.

14 CLINICAL STUDIES

14.1 Epilepsy

Monotherapy with Lamotrigine in Adults with Partial-Onset Seizures already Receiving Treatment with Carbamazepine, Phenytoin, Phenobarbital, or Primidone as the Single Antiepileptic Drug

The effectiveness of monotherapy with lamotrigine was established in a multicenter, double-blind clinical trial enrolling 156 adult outpatients with partial-onset seizures. The patients experienced at least 4 simple partial-onset, complex partial-onset, and/or secondarily generalized seizures during each of 2 consecutive 4-week periods while receiving carbamazepine or phenytoin monotherapy during baseline. Lamotrigine (target dose of 500 mg/day) or valproate (1,000 mg/day) was added to either carbamazepine or phenytoin monotherapy over a 4-week period. Patients were then converted to monotherapy with lamotrigine or valproate during the next 4 weeks, then continued on monotherapy for an additional 12-week period.

Trial endpoints were completion of all weeks of trial treatment or meeting an escape criterion. Criteria for escape relative to baseline were: (1) doubling of average monthly seizure count, (2) doubling of highest consecutive 2-day seizure frequency, (3) emergence of a new seizure type (defined as a seizure that did not occur during the 8-week baseline) that is more severe than seizure types that occur during study treatment, or (4) clinically significant prolongation of generalized tonic-clonic seizures. The primary efficacy variable was the proportion of patients in each treatment group who met escape criteria.

The percentages of patients who met escape criteria were 42% (32/76) in the group receiving lamotrigine and 69% (55/80) in the valproate group. The difference in the percentage of patients meeting escape criteria was statistically significant (P= 0.0012) in favor of lamotrigine. No differences in efficacy based on age, sex, or race were detected.

Patients in the control group were intentionally treated with a relatively low dose of valproate; as such, the sole objective of this trial was to demonstrate the effectiveness and safety of monotherapy with lamotrigine, and cannot be interpreted to imply the superiority of lamotrigine to an adequate dose of valproate.

Adjunctive Therapy with Lamotrigine in Adults with Partial-Onset Seizures

The effectiveness of lamotrigine as adjunctive therapy (added to other AEDs) was initially established

in 3 pivotal, multicenter, placebo-controlled, double-blind clinical trials in 355 adults with refractory partial-onset seizures. The patients had a history of at least 4 partial-onset seizures per month in spite of receiving 1 or more AEDs at therapeutic concentrations and in 2 of the trials, were observed on their established AED regimen during baselines that varied between 8 to 12 weeks. In the third trial, patients were not observed in a prospective baseline. In patients continuing to have at least 4 seizures per month during the baseline, lamotrigine or placebo was then added to the existing therapy. In all 3 trials, change from baseline in seizure frequency was the primary measure of effectiveness. The results given below are for all partial-onset seizures in the intent-to-treat population (all patients who received at least 1 dose of treatment) in each trial, unless otherwise indicated. The median seizure frequency at baseline was 3 per week while the mean at baseline was 6.6 per week for all patients enrolled in efficacy trials.

One trial (n = 216) was a double-blind, placebo-controlled, parallel trial consisting of a 24-week treatment period. Patients could not be on more than 2 other anticonvulsants and valproate was not allowed. Patients were randomized to receive placebo, a target dose of 300 mg/day of lamotrigine, or a target dose of 500 mg/day of lamotrigine. The median reductions in the frequency of all partial-onset seizures relative to baseline were 8% in patients receiving placebo, 20% in patients receiving 300 mg/day of lamotrigine, and 36% in patients receiving 500 mg/day of lamotrigine. The seizure frequency reduction was statistically significant in the 500-mg/day group compared with the placebo group, but not in the 300-mg/day group.

A second trial (n = 98) was a double-blind, placebo-controlled, randomized, crossover trial consisting of two 14-week treatment periods (the last 2 weeks of which consisted of dose tapering) separated by a 4-week washout period. Patients could not be on more than 2 other anticonvulsants and valproate was not allowed. The target dose of lamotrigine was 400 mg/day. When the first 12 weeks of the treatment periods were analyzed, the median change in seizure frequency was a 25% reduction on lamotrigine compared with placebo (P<0.001).

The third trial (n = 41) was a double-blind, placebo-controlled, crossover trial consisting of two 12week treatment periods separated by a 4-week washout period. Patients could not be on more than 2 other anticonvulsants. Thirteen patients were on concomitant valproate; these patients received 150 mg/day of lamotrigine. The 28 other patients had a target dose of 300 mg/day of lamotrigine. The median change in seizure frequency was a 26% reduction on lamotrigine compared with placebo (P<0.01).

No differences in efficacy based on age, sex, or race, as measured by change in seizure frequency, were detected.

Adjunctive Therapy with Lamotrigine in Pediatric Patients with Partial-Onset Seizures

The effectiveness of lamotrigine as adjunctive therapy in pediatric patients with partial-onset seizures was established in a multicenter, double-blind, placebo-controlled trial in 199 patients aged 2 to 16 years (n = 98 on lamotrigine, n = 101 on placebo). Following an 8-week baseline phase, patients were randomized to 18 weeks of treatment with lamotrigine or placebo added to their current AED regimen of up to 2 drugs. Patients were dosed based on body weight and valproate

use. Target doses were designed to approximate 5 mg/kg/day for patients taking valproate (maximum dose: 250 mg/day) and 15 mg/kg/day for the patients not taking valproate (maximum dose: 750 mg/day). The primary efficacy endpoint was percentage change from baseline in all partial-onset seizures. For the intent-to-treat population, the median reduction of all partial-onset seizures was 36% in patients treated with lamotrigine and 7% on placebo, a difference that was statistically significant (P<0.01).

Adjunctive Therapy with Lamotrigine in Pediatric and Adult Patients with Lennox-Gastaut Syndrome

The effectiveness of lamotrigine as adjunctive therapy in patients with Lennox-Gastaut syndrome was established in a multicenter, double-blind, placebo-controlled trial in 169 patients aged 3 to 25 years (n = 79 on lamotrigine, n = 90 on placebo). Following a 4-week single-blind, placebo phase, patients were randomized to 16 weeks of treatment with lamotrigine or placebo added to their current AED

regimen of up to 3 drugs. Patients were dosed on a fixed-dose regimen based on body weight and valproate use. Target doses were designed to approximate 5 mg/kg/day for patients taking valproate (maximum dose: 200 mg/day) and 15 mg/kg/day for patients not taking valproate (maximum dose: 400 mg/day). The primary efficacy endpoint was percentage change from baseline in major motor seizures (atonic, tonic, major myoclonic, and tonic-clonic seizures). For the intent-to-treat population, the median reduction of major motor seizures was 32% in patients treated with lamotrigine and 9% on placebo, a difference that was statistically significant (P<0.05). Drop attacks were significantly reduced by lamotrigine (34%) compared with placebo (9%), as were tonic-clonic seizures (36% reduction versus 10% increase for lamotrigine and placebo, respectively).

Adjunctive Therapy with Lamotrigine in Pediatric and Adult Patients with Primary Generalized Tonic-Clonic Seizures

The effectiveness of lamotrigine as adjunctive therapy in patients with PGTC seizures was established in a multicenter, double-blind, placebo-controlled trial in 117 pediatric and adult patients aged 2 years and older (n = 58 on lamotrigine, n = 59 on placebo). Patients with at least 3 PGTC seizures during an 8-week baseline phase were randomized to 19 to 24 weeks of treatment with lamotrigine or placebo added to their current AED regimen of up to 2 drugs. Patients were dosed on a fixed-dose regimen, with target doses ranging from 3 to 12 mg/kg/day for pediatric patients and from 200 to 400 mg/day for adult patients based on concomitant AE. The primary efficacy endpoint was percentage change from baseline in PGTC seizures. For the intent-to-treat population, the median percent reduction in PGTC seizures was 66% in patients treated with lamotrigine and 34% on placebo, a difference that was statistically significant (P = 0.006).

14.2 Bipolar Disorder

Adults

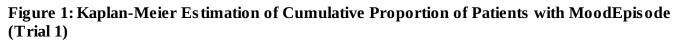
The effectiveness of lamotrigine in the maintenance treatment of bipolar I disorder was established in 2 multicenter, double-blind, placebo-controlled trials in adult patients (aged 18 to 82 years) who met DSM-IV criteria for bipolar I disorder. Trial 1 enrolled patients with a current or recent (within 60 days) depressive episode as defined by DSM-IV and Trial 2 included patients with a current or recent (within 60 days) episode of mania or hypomania as defined by DSM-IV. Both trials included a cohort of patients (30% of 404 subjects in Trial 1 and 28% of 171 patients in Trial 2) with rapid cycling bipolar disorder (4 to 6 episodes per year).

In both trials, patients were titrated to a target dose of 200 mg of lamotrigine, as add- on therapy or as monotherapy, with gradual withdrawal of any psychotropic medications during an 8- to 16-week openlabel period. Overall 81% of 1,305 patients participating in the open-label period were receiving 1 or more other psychotropic medications, including benzodiazepines, selective serotonin reuptake inhibitors (SSRIs), atypical antipsychotics (including olanzapine), valproate, or lithium, during titration of lamotrigine. Patients with a CGI-severity score of 3 or less maintained for at least 4 continuous weeks, including at least the final week on monotherapy with lamotrigine, were randomized to a placebo-controlled, double-blind treatment period for up to 18 months. The primary endpoint was TIME (time to intervention for a mood episode or one that was emerging, time to discontinuation for either an adverse event that was judged to be related to bipolar disorder, or for lack of efficacy). The mood episode could be depression, mania, hypomania, or a mixed episode.

In Trial 1, patients received double-blind monotherapy with lamotrigine 50 mg/day (n = 50), lamotrigine 200 mg/day (n = 124), lamotrigine 400 mg/day (n = 47), or placebo (n = 121). Lamotrigine (200- and 400-mg/day treatment groups combined) was superior to placebo in delaying the time to occurrence of a mood episode (Figure 1). Separate analyses of the 200- and 400-mg/day dose groups revealed no added benefit from the higher dose.

In Trial 2, patients received double-blind monotherapy with lamotrigine (100 to 400 mg/day, n = 59), or placebo (n = 70). lamotrigine was superior to placebo in delaying time to occurrence of a mood episode (Figure 2). The mean dose of lamotrigine was about 211 mg/day.

Although these trials were not designed to separately evaluate time to the occurrence of depression or mania, a combined analysis for the 2 trials revealed a statistically significant benefit for lamotrigine over placebo in delaying the time to occurrence of both depression and mania, although the finding was more robust for depression.



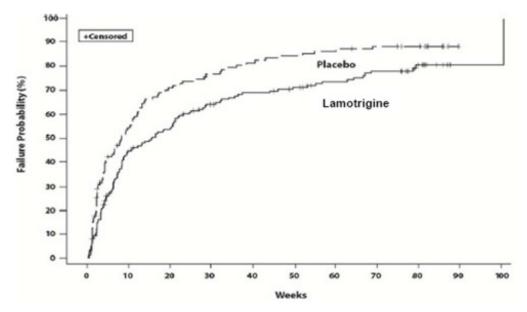
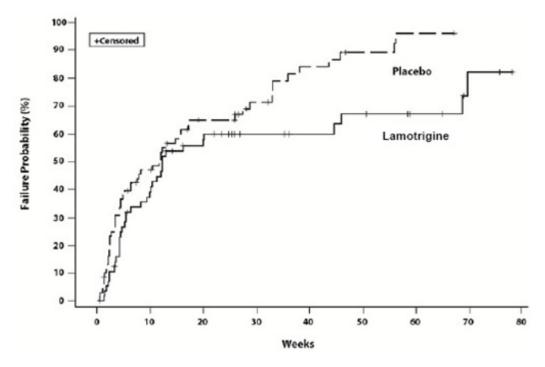


Figure 2: Kaplan-Meier Estimation of Cumulative Proportion of Patients with MoodEpisode (Trial 2)



16 HOW SUPPLIED/STORAGE AND HANDLING

Lamotrigine Tablets (chewable, dispersible)Lamotrigine tablets (chewable, dispersible), 5 mg are white to off-white, round shaped, flat beveled edged uncoated tablets, embossed "RDY" on one side and "225" on other side. The tablets are pleasantly flavored and are supplied in bottles of 30, 60, 100, 500 and unit-dose packages of 100 (10 x 10).

Bottles of 30	NDC 55111-225-30
Bottles of 60	NDC 55111-225-60
Bottles of 100	NDC 55111-225-01
Bottles of 500	NDC 55111-225-05
Unit does peolesce of $100(10 \times 10)$	NDC 55111 335 70

Unit dose package of 100 (10 x 10) NDC 55111-225-78

Lamotrigine tablets (chewable, dispersible), 25 mg are white to off-white, modified capsule shaped, flat beveled edged uncoated tablets, embossed "RDY" on one side and "226" on other side. The tablets are pleasantly flavored and are supplied in bottles of 30, 60, 100, 500 and unit-dose packages of 100 (10 x 10).

Bottles of 30	NDC 55111-226-30
Bottles of 60	NDC 55111-226-60
Bottles of 100	NDC 55111-226-01
Bottles of 500	NDC 55111-226-05
U_{1} (100 (10 - 10)	NDC 55111 000 70

Unit dose package of 100 (10 x 10) NDC 55111-226-78

Store at 25°C (77°F); excursions permitted to 15-30°C (59-86°F) [see USP Controlled Room Temperature] in a dry place.

17 PATIENT COUNSELING INFORMATION

Rash

Prior to initiation of treatment with lamotrigine, inform patients that a rash or other signs or symptoms of hypersensitivity (e.g., fever, lymphadenopathy) may herald a serious medical event and instruct them to report any such occurrence to their healthcare providers immediately.

Multiorgan Hypersensitivity Reactions, Blood Dyscrasias, and Organ Failure

Inform patients that multiorgan hypersensitivity reactions and acute multiorgan failure may occur with lamotrigine. Isolated organ failure or isolated blood dyscrasias without evidence of multiorgan hypersensitivity may also occur. Instruct patients to contact their healthcare providers immediately if they experience any signs or symptoms of these conditions [see **Warnings and Precautions (5.2, 5.3)**].

Suicidal Thinking and Behavior

Inform patients, their caregivers, and families that AEDs, including lamotrigine, may increase the risk of suicidal thoughts and behavior. Instruct them to be alert for the emergence or worsening of symptoms of depression, any unusual changes in mood or behavior, or the emergence of suicidal thoughts or behavior or thoughts about self-harm. Instruct them to immediately report behaviors of concern to their healthcare providers.

Worsening of Seizures

Instruct patients to notify their healthcare providers if worsening of seizure control occurs.

Central Nervous System Adverse Effects

Inform patients that lamotrigine may cause dizziness, somnolence, and other symptoms and signs of central nervous system depression. Accordingly, instruct them neither to drive a car nor to operate other complex machinery until they have gained sufficient experience on lamotrigine to gauge whether or not it adversely affects their mental and/or motor performance.

Pregnancy and Nursing

Instruct patients to notify their healthcare providers if they become pregnant or intend to become pregnant during therapy and if they intend to breastfeed or are breastfeeding an infant.

Encourage patients to enroll in the NAAED Pregnancy Registry if they become pregnant. This registry is collecting information about the safety of antiepileptic drugs during pregnancy. To enroll, patients can call the toll-free number 1-888-233-2334 [see **Use in Specific Populations (8.1)**].

Inform patients who intend to breastfeed that lamotrigine is present in breast milk and advise them to monitor their child for potential adverse effects of this drug. Discuss the benefits and risks of continuing breastfeeding.

Oral Contraceptive Use

Instruct women to notify their healthcare providers if they plan to start or stop use of oral contraceptives or other female hormonal preparations. Starting estrogen-containing oral contraceptives may significantly decrease lamotrigine plasma levels and stopping estrogen- containing oral contraceptives (including the pill-free week) may significantly increase lamotrigine plasma levels [see **Warnings and Precautions (5.7), Clinical Pharmacology (12.3)**]. Also instruct women to promptly notify their healthcare providers if they experience adverse reactions or changes in menstrual pattern (e.g., break-through bleeding) while receiving lamotrigine in combination with these medications.

Discontinuing Lamotrigine

Instruct patients to notify their healthcare providers if they stop taking lamotrigine for any reason and not to resume lamotrigine without consulting their healthcare providers.

Aseptic Meningitis

Inform patients that lamotrigine may cause aseptic meningitis. Instruct them to notify their healthcare providers immediately if they develop signs and symptoms of meningitis such as headache, fever, nausea, vomiting, stiff neck, rash, abnormal sensitivity to light, myalgia, chills, confusion, or drowsiness while taking lamotrigine.

Potential Medication Errors

To avoid a medication error of using the wrong drug or formulation, strongly advise patients to visually inspect their tablets to verify that they are lamotrigine, as well as the correct formulation of lamotrigine, each time they fill their prescription [see **Dosage Forms and Strengths (3.1), How Supplied/Storage and Handling (16)**]. Refer the patient to the Medication Guide that provides depictions of the lamotrigine tablets (chewable, dispersible).

The other brands listed are trademarks of their respective owners and are not trademarks of Dr. Reddy's Laboratories Limited. The makers of these brands are not affiliated with and do not endorse the Dr. Reddy's Laboratories Limited or its products.

MEDICATION GUIDE

Lamotrigine Tablets (chewable, dispersible)

(la moe' tri jeen)

What is the most important information I should know about lamotrigine?

1. Lamotrigine may cause a serious skin rash that may cause you to be hospitalized or even cause death.

any time during your treatment with lamotrigine, but is more likely to happen within the first 2 to 8 weeks of treatment. Children and teenagers aged between 2 and 17 years have a higher chance of getting this serious skin rash while taking lamotrigine.

The risk of getting a serious skin rash is higher if you:

- take lamotrigine while taking valproate [(valproic acid) or (divalproex sodium)]
- take a higher starting dose of lamotrigine than your healthcare provider prescribed
- increase your dose of lamotrigine faster than prescribed.

Call your healthcare provider right away if you have any of the following:

- a skin rash
- blistering or peeling of your skin
- hives
- painful sores in your mouth or around your eyes

These symptoms may be the first signs of a serious skin reaction. A healthcare provider should examine you to decide if you should continue taking lamotrigine.

2. Other serious reactions, including serious blood problems or liver problems.

Lamotrigine can also cause other types of allergic reactions or serious problems that may affect organs and other parts of your body like your liver or blood cells. You may or may not have a rash with these types of reactions. Call your healthcare provider right away if you have any of these symptoms:

- fever
- frequent infections
- severe muscle pain
- swelling of your face, eyes, lips, or tongue
- swollen lymph glands
- unusual bruising or bleeding
- weakness, fatigue
- yellowing of your skin or the white part of your eyes

3. Like other antiepileptic drugs, lamotrigine may cause suicidal thoughts or actions in a very small number of people, about 1 in 500.

Call a healthcare provider right away if you have any of these symptoms, especially if they are new, worse, or worry you:

- thoughts about suicide or dying
- attempt to commit suicidenew or worse depression
- new or worse anxietyfeeling agitated or restless
- panic attacks
- trouble sleeping (insomnia)
- new or worse irritability
- acting aggressive, being angry, or violent
- acting on dangerous impulses
- an extreme increase in activity and talking (mania)
- other unusual changes in behavior or mood
 Do not stop lamotrigine without first talking to a healthcare provider.
- Stopping lamotrigine suddenly can cause serious problems.
- Suicidal thoughts or actions can be caused by things other than medicines. If you have suicidal thoughts or actions, your healthcare provider may check for other causes.
 How can I watch for early symptoms of suicidal thoughts and actions in myself or a family member?
- Pay attention to any changes, especially sudden changes, in mood, behaviors, thoughts, or feelings.
- Keep all follow-up visits with your healthcare provider as scheduled.
- Call your healthcare provider between visits as needed, especially if you are worriedabout symptoms.

4. Lamotrigine can cause aseptic meningitis, a serious inflammation of the protective membrane that covers the brain and spinal cord.

Call your healthcare provider right away if you have any of the following symptoms:

- headache
- fever
- nausea
- vomiting
- stiff neck
- rash
- unusual sensitivity to light
- muscle pains
- chills
- confusion
- drowsiness

Meningitis has many causes other than lamotrigine, which your doctor would check for if you developed meningitis while taking lamotrigine.

Lamotrigine can cause other serious side effects. For more information ask your healthcare provider or pharmacist. Tell your healthcare provider if you have any side effect that bothers you. Be sure to read the section below entitled **"What are the possible side effects of lamotrigine?"**

5. People prescribed lamotrigine have sometimes been given the wrong medicine because many medicines have names similar to lamotrigine, so always check that you receive lamotrigine.

Taking the wrong medication can cause serious health problems. When your healthcare provider gives you a prescription for lamotrigine:

- Make sure you can read it clearly.
- Talk to your pharmacist to check that you are given the correct medicine.
- Each time you fill your prescription, check the tablets you receive against the description of the tablets below.

The below wording describes the color and embossing that is on each strength of lamotrigine tablets (chewable, dispersible). Before taking your medicine, it is important to compare the tablets you receive from your doctor or pharmacist with these wordings to make sure you have received the correct medicine.

Lamotrigine Tablets (chewable, dispersible)

5 mg, white to off-white, round shaped, flat	25 mg, white to off-white, modified capsule
beveled edged uncoated tablets, embossed	shaped, flat beveled edged uncoated tablets,
"RDY" on one side and "225" on other side.	embossed "RDY" on one side and "226" on other
The tablets are pleasantly flavored.	side. The tablets are pleasantly flavored.

What is lamotrigine?

Lamotrigine is a prescription medicine used:

- together with other medicines to treat certain types of seizures (partial-onset seizures, primary generalized tonic-clonic seizures, generalized seizures of Lennox-Gastaut syndrome) in people aged 2 years and older.
- alone when changing from 1 other medicine used to treat partial-onset seizures in people aged 16 years and older.
- for the long-term treatment of bipolar I disorder to lengthen the time between mood episodes in people who have been treated for mood episodes with other medicine.

It is not known if lamotrigine is safe or effective in people younger than 18 years with mood episodes such as bipolar disorder or depression.

It is not known if lamotrigine is safe or effective when used alone as the first treatment of seizures.

It is not known if lamotrigine is safe or effective for people with mood episodes who have not already been treated with other medicines.

Lamotrigine should not be used for acute treatment of manic or mixed mood episodes.

Who should not take lamotrigine?

.

You should not take lamotrigine if you have had an allergic reaction to lamotrigine or to any of the inactive ingredients in lamotrigine. See the end of this leaflet for a complete list of ingredients in lamotrigine.

What should I tell my healthcare provider before taking lamotrigine?

Before taking lamotrigine, tell your healthcare provider about all of your medical conditions, including if you:

- have had a rash or allergic reaction to another antiseizure medicine.
- have or have had depression, mood problems or suicidal thoughts or behavior.
- have had aseptic meningitis after taking lamotrigine
- are taking oral contraceptives (birth control pills) or other female hormonal medicines. Do not start or stop taking birth control pills or other female hormonal medicine until you have talked with your healthcare provider. Tell your healthcare provider if you have any changes in your menstrual pattern such as breakthrough bleeding. Stopping these medicines while you are taking lamotrigine may cause side effects (such as dizziness, lack of coordination, or double vision). Starting these medicines may lessen how well lamotrigine works.
- are pregnant or plan to become pregnant. It is not known if lamotrigine will harm your unborn baby. If you become pregnant while taking lamotrigine, talk to your healthcare provider about registering with the North American Antiepileptic Drug Pregnancy Registry. You can enroll in this registry by calling 1-888-233-2334. The purpose of this registry is to collect information about the safety of antiepileptic drugs during pregnancy.
- are breastfeeding. Lamotrigine passes into breast milk and may cause side effects in a breastfed baby. If you breastfeed while taking lamotrigine, watch your baby closely for trouble breathing, episodes of temporarily stopping breathing, sleepiness, or poor sucking. Call your baby's healthcare provider right away if you see any of these problems. Talk to your healthcare provider about the best way to feed your baby if you take lamotrigine.

Tell your healthcare provider about all the medicines you take or if you are planning to take a new medicine, including prescription and over-the-counter medicines, vitamins, and herbal supplements.

If you use lamotrigine with certain other medicines, they can affect each other, causing side effects.

How should I take lamotrigine?

- Take lamotrigine exactly as prescribed.
- Your healthcare provider may change your dose. Do not change your dose without talking toyour healthcare provider.
- Do not stop taking lamotrigine without talking to your healthcare provider. Stopping lamotrigine suddenly may cause serious problems. For example, if you have epilepsy and you stop taking lamotrigine suddenly, you may have seizures that do not stop. Talk with your healthcare provider about how to stop lamotrigine slowly.
- If you miss a dose of lamotrigine, take it as soon as you remember. If it is almost time for your next dose, just skip the missed dose. Take the next dose at your regular time. **Do nottake 2 doses at the same time.**

- If you take too much lamotrigine, call your healthcare provider or your local Poison Control Center or go to the nearest hospital emergency room right away.
- You may not feel the full effect of lamotrigine for several weeks.
- If you have epilepsy, tell your healthcare provider if your seizures get worse or if you have any new types of seizures.
- Lamotrigine tablets (chewable, dispersible) may be swallowed whole, chewed, or mixed in water or fruit juice mixed with water. If the tablets are chewed, drink a small amount of water or fruit juice mixed with water to help in swallowing. To break up lamotrigine tablets (chewable, dispersible), add the tablets to a small amount of liquid (1 teaspoon, or enough to cover the medicine) in a glass or spoon. Wait at least 1 minute or until the tablets are completely broken up, mix the solution together, and take the whole amount right away.
- If you receive lamotrigine in a blisterpack, examine the blisterpack before use. Do not use if blisters are torn, broken, or missing.

What should I avoid while taking lamotrigine?

• Do not drive, operate machinery, or do other dangerous activities until you know how lamotrigine affects you.

What are the possible side effects of lamotrigine?

See "What is the most important information I should know about lamotrigine?"

Common side effects of lamotrigine include:

- dizziness
- tremor
- headache
- rash
- blurred or double vision
- fever
- lack of coordination
- abdominal pain
- infections, including seasonal flu
- sleepiness
- back pain
- nausea, vomiting
- diarrhea
- tiredness
- insomnia
- dry mouth
- stuffy nose
- sore throat

Tell your healthcare provider about any side effect that bothers you or that does not go away.

These are not all the possible side effects of lamotrigine. For more information, ask your healthcare provider or pharmacist.

Call your doctor for medical advice about side effects. You may report side effects to FDA at 1-800-FDA-1088.

How should I store lamotrigine?

• Store lamotrigine tablets (chewable, dispersible) at 25°C (77°F); excursions permitted to 15-30°C (59-86°F) [see USP Controlled Room Temperature] in a dry place.

• Keep lamotrigine and all medicines out of the reach of children.

General information about the safe and effective use of lamotrigine

Medicines are sometimes prescribed for purposes other than those listed in a Medication Guide. Do not use lamotrigine for a condition for which it was not prescribed. Do not give lamotrigine to other people, even if they have the same symptoms you have. It may harm them.

If you take a urine drug screening test, lamotrigine may make the test result positive for another drug. If you require a urine drug screening test, tell the healthcare professional administering the test that you are taking lamotrigine.

This Medication Guide summarizes the most important information about lamotrigine. If you would like more information, talk with your healthcare provider. You can ask your healthcare provider or pharmacist for information about lamotrigine that is written for healthcare professionals.

For more information, call 1-888-375-3784.

What are the ingredients in lamotrigine?

Lamotrigine Tablets (chewable, dispersible)

Active ingredient: lamotrigine USP.

Inactive ingredients: Black currant flavor, colloidal silicon dioxide, crospovidone, magnesium stearate, mannitol (pearlitol SD 200), microcrystalline cellulose (Avicel pH 112), microcrystalline cellulose and guar gum (Avicel CE 15), pregelatinized starch, sodium saccharin, and talc.

This Medication Guide has been approved by the U.S. Food and Drug Administration.

The other brands listed are trademarks of their respective owners and are not trademarks of Dr. Reddy's Laboratories Limited. The makers of these brands are not affiliated with and do not endorse the Dr. Reddy's Laboratories Limited or its products.

To reorder additional Medication Guides, contact Dr. Reddy's Customer Service at 1-866-733-3952.

Rx Only

Manufactured by

Dr. Reddy's Laboratories Limited

Bachupally – 500 090 INDIA

Revised:1115

PACKAGE LABEL PRINCIPAL DISPLAY PANEL SECTION

5 mg container







25 mgCarton Label :



LAMOTRIGINE lamotrigine tablet, chewable			
Product Information			
Product T ype	HUMAN PRESCRIPTION DRUG	Item Code (Source)	NDC:55111-225
Route of Administration	ORAL		

	nt/Active Moiety		
	Ingredient Name	Basis of Str	ength Strengt
lamotrigine (UNII: U	ine (UNII: U3H27498KS) (lamotrigine - UNII:U3H27498KS) lamotrigine		
Inactive Ingred	ients		
	Ingredient Name		Strength
silicon dioxide (UN	II: ETJ7Z6XBU4)		
crospovidone (UNII	68401960MK)		
magnesium stearat	e (UNII: 70097M6I30)		
mannitol (UNII: 30V	VL53L36A)		
cellulose, microcry	stalline (UNII: OP1R32D61U)		
starch, corn (UNII: ()8232NY3SJ)		
Saccharin Sodium	(UNII: SB8ZUX40TY)		
talc (UNII: 7SEV7J4I	R1U)		
black currant (UNII	: 9755T40D11)		
	· • • - • • • • •		
	WHITE (white to off white)	Score	no score
Color		Score Size	no score 5mm
Color Shape	WHITE (white to off white)		
Product Charac Color Shape Flavor Contains	WHITE (white to off white)	Size	5mm
Color Shape Flavor	WHITE (white to off white)	Size	5mm
Color Shape Flavor Contains	WHITE (white to off white)	Size	5mm
Color Shape Flavor Contains Packaging	WHITE (white to off white)	Size	5mm RDY;225
Color Shape Flavor Contains Packaging # Item Code	WHITE (white to off white) ROUND	Size Imprint Code	5mm RDY;225
Color Shape Flavor Contains Packaging I tem Code 1 NDC:55111-225-30	WHITE (white to off white) ROUND Package Description	Size Imprint Code Marketing Start Date	5mm RDY;225
Color Shape Flavor Contains Packaging I tem Code NDC:55111-225-30 2 NDC:55111-225-60	WHITE (white to off white) ROUND Package Description 30 in 1 BOTTLE; Type 0: Not a Combination Product	Size Imprint Code Marketing Start Date 01/29/2009	5mm RDY;225
Color Shape Flavor Contains Exckaging I tem Code NDC:55111-225-60 NDC:55111-225-61	WHITE (white to off white) ROUND B B B B B B B B B B B B B B B B B B B	Size Imprint Code Marketing Start Date 01/29/2009 01/29/2009	5mm RDY;225
Color Shape Flavor Contains	WHITE (white to off white) ROUND Package Description 30 in 1 BOTTLE; Type 0: Not a Combination Product 60 in 1 BOTTLE; Type 0: Not a Combination Product 500 in 1 BOTTLE; Type 0: Not a Combination Product	Size Imprint Code Marketing Start Date 01/29/2009 01/29/2009 01/29/2009	5mm RDY;225
Color Shape Shape Kernet Kerne	WHITE (white to off white) ROUND Package Description 30 in 1 BOTTLE; Type 0: Not a Combination Product 60 in 1 BOTTLE; Type 0: Not a Combination Product 500 in 1 BOTTLE; Type 0: Not a Combination Product	Size Imprint Code Marketing Start Date 01/29/2009 01/29/2009 01/29/2009 01/29/2009 01/29/2009 01/29/2009 01/29/2009 01/29/2009 01/29/2009 01/29/2009 01/29/2009	5mm RDY;225
S → JP e S → JP e F → Vor C → Tains B → Zarana J MC:55111-225-60 J MC:55111-225-60 J MDC:55111-225-60 J MDC:55111-225-60 MDC:55111-225-60 MDC:55111-225-60	WHITE (white to off white) ROUND ROUND ROUND Image: Constant of the second s	Size Imprint Code Marketing Start Date 01/29/2009 01/29/2009 01/29/2009 01/29/2009 01/29/2009 01/29/2009 01/29/2009 01/29/2009 01/29/2009 01/29/2009 01/29/2009	5mm RDY;225
Color Shape Shape Contains Contains Item Code 1 NDC:55111-225-60 2 NDC:55111-225-60 3 NDC:55111-225-70 4 NDC:55111-225-78 5 NDC:55111-225-79	WHITE (white to off white) ROUND ROUND Package Description 30 in 1 BOTTLE; Type 0: Not a Combination Product 60 in 1 BOTTLE; Type 0: Not a Combination Product 100 in 1 BOTTLE; Type 0: Not a Combination Product 10 in 1 BLISTER PACK; Type 0: Not a Combination Product	Size Imprint Code Marketing Start Date 01/29/2009 01/29/2009 01/29/2009 01/29/2009 01/29/2009 01/29/2009 01/29/2009 01/29/2009 01/29/2009 01/29/2009 01/29/2009	5mm RDY;225
S → JP e S → JP e F → Vor C → Tains B → Zarana J MC:55111-225-60 J MC:55111-225-60 J MDC:55111-225-60 J MDC:55111-225-60 MDC:55111-225-60 MDC:55111-225-60	WHITE (white to off white) ROUND ROUND Package Description 30 in 1 BOTTLE; Type 0: Not a Combination Product 60 in 1 BOTTLE; Type 0: Not a Combination Product 100 in 1 BOTTLE; Type 0: Not a Combination Product 500 in 1 BOTTLE; Type 0: Not a Combination Product 10 in 1 CARTON 10 in 1 BLISTER PACK; Type 0: Not a Combination Product	Size Imprint Code Marketing Start Date 01/29/2009 01/29/2009 01/29/2009 01/29/2009 01/29/2009 01/29/2009 01/29/2009 01/29/2009 01/29/2009 01/29/2009 01/29/2009	5mm RDY;225

HUMAN PRESCRIPTION DRUG	Item Code (Source)	NDC:55111-226
ORAL		

	gredient/Active Moiety Ingredient Name Basis of St			nath	Strength
-				ngtn	25 mg
		H27498KS) lamotrigine			25 115
Inactive Ingredi	ents				
	Ingredient Name			S	trength
silicon dioxide (UNII	: ETJ7Z6XBU4)				
crospovidone (UNII:	58401960MK)				
magnesium stearate	(UNII: 70097M6I30)				
mannitol (UNII: 30W	L53L36A)				
cellulose, microcrys	talline (UNII: OP1R32D61U)				
starch, corn (UNII: O	3232NY3SJ)				
Saccharin Sodium (JNII: SB8ZUX40TY)				
talc (UNII: 7SEV7J4R	IU)				
black currant (UNII:	9755T40D11)				
Product Charact					
Color	WHITE (white to off white)	Score		no	score
Shape	CAPSULE Size			13mm	
Flavor		Imprint Code		RDY;226	
Contains					
Packaging					
# Item Code	Package Description	Marke	eting Start Date	Marke	ting End Da
# Item Code	Package Description 30 in 1 BOTTLE; Type 0: Not a Combination Product	Marke 01/29/2	0	Marke	ting End Da
 # Item Code 1 NDC:55111-226-30 2 NDC:55111-226-60 	30 in 1 BOTTLE; Type 0: Not a Combination Product 60 in 1 BOTTLE; Type 0: Not a Combination Product		2009	Marke	ting End Da
 # Item Code 1 NDC:55111-226-30 2 NDC:55111-226-60 3 NDC:55111-226-01 	30 in 1 BOTTLE; Type 0: Not a Combination Product 60 in 1 BOTTLE; Type 0: Not a Combination Product 100 in 1 BOTTLE; Type 0: Not a Combination Product	0 1/29/2	2009	Marke	ting End Da
 # Item Code 1 NDC:55111-226-30 2 NDC:55111-226-60 3 NDC:55111-226-01 4 NDC:55111-226-05 	30 in 1 BOTTLE; Type 0: Not a Combination Product60 in 1 BOTTLE; Type 0: Not a Combination Product100 in 1 BOTTLE; Type 0: Not a Combination Product500 in 1 BOTTLE; Type 0: Not a Combination Product	0 1/29/2	2009 2009 2009	Marke	ting End Da
 # Item Code 1 NDC:55111-226-30 2 NDC:55111-226-60 3 NDC:55111-226-01 4 NDC:55111-226-05 	30 in 1 BOTTLE; Type 0: Not a Combination Product60 in 1 BOTTLE; Type 0: Not a Combination Product100 in 1 BOTTLE; Type 0: Not a Combination Product500 in 1 BOTTLE; Type 0: Not a Combination Product	0 1/29/2 0 1/29/2 0 1/29/2	2009 2009 2009 2009	Marke	ting End Da
 # Item Code 1 NDC:55111-226-30 2 NDC:55111-226-00 3 NDC:55111-226-01 4 NDC:55111-226-05 5 NDC:55111-226-78 	30 in 1 BOTTLE; Type 0: Not a Combination Product60 in 1 BOTTLE; Type 0: Not a Combination Product100 in 1 BOTTLE; Type 0: Not a Combination Product500 in 1 BOTTLE; Type 0: Not a Combination Product	0 1/29/2 0 1/29/2 0 1/29/2 0 1/29/2 0 1/29/2	2009 2009 2009 2009	Marke	ting End Da
 # Item Code 1 NDC:55111-226-30 2 NDC:55111-226-00 3 NDC:55111-226-01 4 NDC:55111-226-05 5 NDC:55111-226-78 	30 in 1 BOTTLE; Type 0: Not a Combination Product 60 in 1 BOTTLE; Type 0: Not a Combination Product 100 in 1 BOTTLE; Type 0: Not a Combination Product 500 in 1 BOTTLE; Type 0: Not a Combination Product 10 in 1 CARTON	0 1/29/2 0 1/29/2 0 1/29/2 0 1/29/2 0 1/29/2	2009 2009 2009 2009	Marke	ting End Da
 # Item Code 1 NDC:55111-226-30 2 NDC:55111-226-60 3 NDC:55111-226-01 4 NDC:55111-226-05 5 NDC:55111-226-78 5 NDC:55111-226-79 	30 in 1 BOTTLE; Type 0: Not a Combination Product 60 in 1 BOTTLE; Type 0: Not a Combination Product 100 in 1 BOTTLE; Type 0: Not a Combination Product 500 in 1 BOTTLE; Type 0: Not a Combination Product 10 in 1 CARTON 10 in 1 BLISTER PACK; Type 0: Not a Combination Product	0 1/29/2 0 1/29/2 0 1/29/2 0 1/29/2 0 1/29/2	2009 2009 2009 2009	Marke	ting End Da
 NDC:55111-226-30 NDC:55111-226-01 NDC:55111-226-05 NDC:55111-226-78 	30 in 1 BOTTLE; Type 0: Not a Combination Product 60 in 1 BOTTLE; Type 0: Not a Combination Product 100 in 1 BOTTLE; Type 0: Not a Combination Product 500 in 1 BOTTLE; Type 0: Not a Combination Product 10 in 1 CARTON 10 in 1 BLISTER PACK; Type 0: Not a Combination Product	0 1/29/2 0 1/29/2 0 1/29/2 0 1/29/2 0 1/29/2	2009 2009 2009 2009		ting End Da

Labeler - Dr.Reddy's Laboratories Limited (650562841)

Establishment				
Name	Address	ID/FEI	Business Operations	
Dr.Reddy's Laboratories Limited FTO-3		918608162	analysis(55111-225, 55111-226) , manufacture(55111-225, 55111-226)	

Revised: 12/2018