URSODIOL 200 MG- usodiol capsule URSODIOL 400 MG- usodiol capsule LGM PHARMA SOLUTIONS, LLC

Ursodiol Capsule

Ursodiol Capsules, USP Rx Only

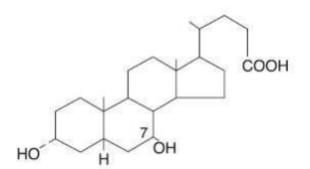
SPECIAL NOTE

Gallbladder stone dissolution with ursodiol treatment requires months of therapy. Complete dissolution does not occur in all patients and recurrence of stones within 5 years has been observed in up to 50% of patients who do dissolve their stones on bile acid therapy. Patients should be carefully selected for therapy with ursodiol, and alternative therapies should be considered.

DESCRIPTION

Ursodiol is a bile acid available as 200 mg and 400 mg capsules suitable for oral administration.

Ursodiol (ursodesoxycholic acid), is a naturally occurring bile acid found in small quantities in normal human bile and in the biles of certain other mammals. It is a bittertasting, white powder freely soluble in ethanol, methanol, and glacial acetic acid; sparingly soluble in chloroform; slightly soluble in ether; and insoluble in water. The chemical name for ursodiol is 3α , 7β -Dihydroxy- 5β -cholan-24-oic acid (C₂₄H₄₀O₄). Ursodiol has a molecular weight of 392.57. Its structure is shown below:



Inactive Ingredients: Silicon dioxide, magnesium stearate, and corn starch. Gelatin capsules contain gelatin and titanium dioxide and are printed with edible black ink; additionally, the 400 mg capsule also contains FD&C Yellow #6 and D&C Yellow #10.

CLINICAL PHARMACOLOGY

About 90% of a therapeutic dose of ursodiol is absorbed in the small bowel after oral administration. After absorption, ursodiol enters the portal vein and undergoes efficient extraction from portal blood by the liver (i.e., there is a large "first-pass" effect) where it

is conjugated with either glycine or taurine and is then secreted into the hepatic bile ducts. Ursodiol in bile is concentrated in the gallbladder and expelled into the duodenum in gallbladder bile via the cystic and common ducts by gallbladder contractions provoked by physiologic responses to eating. Only small quantities of ursodiol appear in the systemic circulation and very small amounts are excreted into urine. The sites of the drug's therapeutic actions are in the liver, bile, and gut lumen.

Beyond conjugation, ursodiol is not altered or catabolized appreciably by the liver or intestinal mucosa. A small proportion of orally administered drug undergoes bacterial degradation with each cycle of enterohepatic circulation. Ursodiol can be both oxidized and reduced at the 7-carbon, yielding either 7-keto-lithocholic acid or lithocholic acid, respectively. Further, there is some bacterially catalyzed deconjugation of glyco- and tauro-ursodeoxycholic acid in the small bowel. Free ursodiol, 7-keto-lithocholic acid, and lithocholic acid are relatively insoluble in aqueous media and larger proportions of these compounds are lost from the distal gut into the feces. Reabsorbed free ursodiol is reconjugated by the liver. Eighty percent of lithocholic acid formed in the small bowel is excreted in the feces, but the 20% that is absorbed is sulfated at the 3-hydroxyl group in the liver to relatively insoluble lithocholyl conjugates which are excreted into bile and lost in feces. Absorbed 7-keto-lithocholic acid is stereospecifically reduced in the liver to chenodiol.

Lithocholic acid causes cholestatic liver injury and can cause death from liver failure in certain species unable to form sulfate conjugates. Lithocholic acid is formed by 7dehydroxylation of the dihydroxy bile acids (ursodiol and chenodiol) in the gut lumen. The 7-dehydroxylation reaction appears to be alpha-specific, i.e., chenodiol is more efficiently 7-dehydroxylated than ursodiol and, for equimolar doses of ursodiol and chenodiol, levels of lithocholic acid appearing in bile are lower with the former. Man has the capacity to sulfate lithocholic acid. Although liver injury has not been associated with ursodiol therapy, a reduced capacity to sulfate may exist in some individuals, but such a deficiency has not yet been clearly demonstrated.

Pharmacodynamics

Ursodiol suppresses hepatic synthesis and secretion of cholesterol, and also inhibits intestinal absorption of cholesterol. It appears to have little inhibitory effect on synthesis and secretion into bile of endogenous bile acids, and does not appear to affect secretion of phospholipids into bile.

With repeated dosing, bile ursodeoxycholic acid concentrations reach a steady-state in about 3 weeks. Although insoluble in aqueous media, cholesterol can be solubilized in at least two different ways in the presence of dihydroxy bile acids. In addition to solubilizing cholesterol in micelles, ursodiol acts by an apparently unique mechanism to cause dispersion of cholesterol as liquid crystals in aqueous media. Thus, even though administration of high doses (e.g., 15-18 mg/kg/day) does not result in a concentration of ursodiol higher than 60% of the total bile acid pool, ursodiol-rich bile effectively solubilizes cholesterol. The overall effect of ursodiol is to increase the concentration level at which saturation of cholesterol occurs.

The various actions of ursodiol combine to change the bile of patients with gallstones from cholesterol-precipitating to cholesterol-solubilizing, thus resulting in bile conducive to cholesterol stone dissolution.

After ursodiol dosing is stopped, the concentration of the bile acid in bile falls

exponentially, declining to about 5% to 10% of its steady-state level in about 1 week.

Clinical Results

Gallstone Dissolution

On the basis of clinical trial results in a total of 868 patients with radiolucent gallstones treated in 8 studies (three in the U.S. involving 282 patients, one in the U.K. involving 130 patients, and four in Italy involving 456 patients) for periods ranging from 6 to 78 months with ursodiol doses ranging from about 5-20 mg/kg/day, an ursodiol dose of about 8-10 mg/kg/day appeared to be the best dose. With an ursodiol dose of about 10 mg/kg/day, complete stone dissolution can be anticipated in about 30% of unselected patients with uncalcified gallstones < 20 mm in maximal diameter treated for up to 2 years. Patients with calcified gallstones prior to treatment, or patients who develop stone calcification or gallbladder nonvisualization on treatment, and patients with stones > 20 mm in maximal diameter rarely dissolve their stones. The chance of gallstone dissolution is increased up to 50% in patients with floating or floatable stones (i.e., those with high cholesterol content), and is inversely related to stone size for those < 20 mm in maximal diameter. Complete dissolution was observed in 81% of patients with stones up to 5 mm in diameter. Age, sex, weight, degree of obesity, and serum cholesterol level are not related to the chance of stone dissolution with ursodiol.

A nonvisualizing gallbladder by oral cholecystogram prior to the initiation of therapy is not a contraindication to ursodiol therapy (the group of patients with nonvisualizing gallbladders in the ursodiol studies had complete stone dissolution rates similar to the group of patients with visualizing gallbladders). However, gallbladder nonvisualization developing during ursodiol treatment predicts failure of complete stone dissolution and in such cases therapy should be discontinued.

Partial stone dissolution occurring within 6 months of beginning therapy with ursodiol appears to be associated with a > 70% chance of eventual complete stone dissolution with further treatment; partial dissolution observed within 1 year of starting therapy indicates a 40% probability of complete dissolution.

Stone recurrence after dissolution with ursodiol therapy was seen within 2 years in 8/27 (30%) of patients in the U.K. studies. Of 16 patients in the U.K. study whose stones had previously dissolved on chenodiol but later recurred, 11 had complete dissolution on ursodiol. Stone recurrence has been observed in up to 50% of patients within 5 years of complete stone dissolution on ursodiol therapy. Serial ultrasonographic examinations should be obtained to monitor for recurrence of stones, bearing in mind that radiolucency of the stones should be established before another course of ursodiol is instituted. A prophylactic dose of ursodiol has not been established.

Gallstone Prevention

Two placebo-controlled, multicenter, double-blind, randomized, parallel group trials in a total of 1,316 obese patients were undertaken to evaluate ursodiol in the prevention of gallstone formation in obese patients undergoing rapid weight loss. The first trial consisted of 1,004 obese patients with a body mass index (BMI) \geq 38 who underwent weight loss induced by means of a very low calorie diet for a period of 16 weeks. An intent-to-treat analysis of this trial showed that gallstone formation occurred in 23% of the placebo group, while those patients on 300, 600, or 1200 mg/day of ursodiol experienced a 6%, 3%, and 2% incidence of gallstone formation, respectively. The mean weight loss for this 16-week trial was 47 lb for the placebo group, and 47, 48, and 50 lb

for the 300, 600, and 1200 mg/day ursodiol groups, respectively.

The second trial consisted of 312 obese patients (BMI \geq 40) who underwent rapid weight loss through gastric bypass surgery. The trial drug treatment period was for 6 months following this surgery. Results of this trial showed that gallstone formation occurred in 23% of the placebo group, while those patients on 300, 600, or 1200 mg/day of ursodiol experienced a 9%, 1%, and 5% incidence of gallstone formation, respectively. The mean weight loss for this 6-month trial was 64 lb for the placebo group, and 67, 74, and 72 lb for the 300, 600, and 1200 mg/day ursodiol groups, respectively.

ALTERNATIVE THERAPIES

Watchful Waiting

Watchful waiting has the advantage that no therapy may ever be required. For patients with silent or minimally symptomatic stones, the rate of development of moderate-to-severe symptoms or gallstone complications is estimated to be between 2% and 6% per year, leading to a cumulative rate of 7% to 27% in 5 years. Presumably the rate is higher for patients already having symptoms.

Cholecystectomy

For patients with symptomatic gallstones, surgery offers the advantage of immediate and permanent stone removal, but carries a high risk in some patients. About 5% of cholecystectomized patients have residual symptoms or retained common duct stones. The spectrum of surgical risk varies as a function of age and the presence of disease other than cholelithiasis.

	Age (Yrs)	Cholecystectomy	Cholecystectomy +Common Duct Exploration
Low Risk Pat	ients*		
Women	0-49	0.54	2.13
	50-69	2.80	10.10
Men	0-49	1.04	4.12
	50-69	5.41	19.23
High Risk Pat	ients**		
Women	0-49	12.66	47.62
	50-69	17.24	58.82
Men	0-49	24.39	90.91
	50-69	33.33	111.11

Mortality Rates for Cholecystectomy in the U.S. (National Halothane Study, JAMA 1966; 197:775-8) 27,600 Cholecystectomies (Smoothed Rates) Deaths/1000 Operations***

** With severe or extreme systemic disease.

*** Includes both elective and emergency surgery.

Women in good health or who have only moderate systemic disease and are under 49 years of age have the lowest surgical mortality rate (0.054); men in all categories have a surgical mortality rate twice that of women. Common duct exploration quadruples the rates in all categories. The rates rise with each decade of life and increase tenfold or more in all categories with severe or extreme systemic disease.

INDICATIONS AND USAGE

- Ursodiol is indicated for patients with radiolucent, noncalcified gallbladder stones <
 20 mm in greatest diameter in whom elective cholecystectomy would be undertaken
 except for the presence of increased surgical risk due to systemic disease, advanced
 age, idiosyncratic reaction to general anesthesia, or for those patients who refuse
 surgery. Safety of use of ursodiol beyond 24 months is not established.
- 2. Ursodiol is indicated for the prevention of gallstone formation in obese patients experiencing rapid weight loss.

CONTRAINDICATIONS

- 1. Ursodiol will not dissolve calcified cholesterol stones, radiopaque stones, or radiolucent bile pigment stones. Hence, patients with such stones are not candidates for ursodiol therapy.
- 2. Patients with compelling reasons for cholecystectomy including unremitting acute cholecystitis, cholangitis, biliary obstruction, gallstone pancreatitis, or biliary-gastrointestinal fistula are not candidates for ursodiol therapy.
- 3. Allergy to bile acids.

PRECAUTIONS

Liver Tests

Ursodiol therapy has not been associated with liver damage. Lithocholic acid, a naturally occurring bile acid, is known to be a liver-toxic metabolite. This bile acid is formed in the gut from ursodiol less efficiently and in smaller amounts than that seen from chenodiol. Lithocholic acid is detoxified in the liver by sulfation and, although man appears to be an efficient sulfater, it is possible that some patients may have a congenital or acquired deficiency in sulfation, thereby predisposing them to lithocholate-induced liver damage.

Abnormalities in liver enzymes have not been associated with ursodiol therapy and, in fact, ursodiol has been shown to decrease liver enzyme levels in liver disease. However, patients given ursodiol should have SGOT (AST) and SGPT (ALT) measured at the initiation of therapy and thereafter as indicated by the particular clinical circumstances.

Drug Interactions

Bile acid sequestering agents such as cholestyramine and colestipol may interfere with the action of ursodiol by reducing its absorption. Aluminum-based antacids have been shown to adsorb bile acids *in vitro* and may be expected to interfere with ursodiol in the same manner as the bile acid sequestering agents. Estrogens, oral contraceptives, and clofibrate (and perhaps other lipid-lowering drugs) increase hepatic cholesterol secretion, and encourage cholesterol gallstone formation and hence may counteract the effectiveness of ursodiol.

Carcinogenesis, Mutagenesis, Impairment of Fertility

Ursodeoxycholic acid was tested in 2-year oral carcinogenicity studies in CD-1 mice and Sprague-Dawley rats at daily doses of 50, 250, and 1000 mg/kg/day. It was not tumorigenic in mice. In the rat study, it produced statistically significant dose-related increased incidences of pheochromocytomas of adrenal medulla in males (p=0.014, Peto trend test) and females (p=0.004, Peto trend test). A 78-week rat study employing intrarectal instillation of lithocholic acid and tauro-deoxycholic acid, metabolites of ursodiol and chenodiol, has been conducted. These bile acids alone did not produce any tumors. A tumor-promoting effect of both metabolites was observed when they were co-administered with a carcinogenic agent. Results of epidemiologic studies suggest that bile acids might be involved in the pathogenesis of human colon cancer in patients who had undergone a cholecystectomy, but direct evidence is lacking. Ursodiol is not mutagenic in the Ames test. Dietary administration of lithocholic acid to chickens is reported to cause hepatic adenomatous hyperplasia.

Pregnancy

Reproduction studies have been performed in rats and rabbits with ursodiol doses up to 200-fold the therapeutic dose and have revealed no evidence of impaired fertility or harm to the fetus at doses of 20- to 100-fold the human dose in rats and at 5-fold the human dose (highest dose tested) in rabbits. Studies employing 100- to 200-fold the human dose in rats have shown some reduction in fertility rate and litter size. There have been no adequate and well-controlled studies of the use of ursodiol in pregnant women, but inadvertent exposure of 4 women to therapeutic doses of the drug in the first trimester of pregnancy during the ursodiol trials led to no evidence of effects on the fetus or newborn baby. Although it seems unlikely, the possibility that ursodiol can cause fetal harm cannot be ruled out; hence, the drug is not recommended for use during pregnancy.

Nursing Mothers

It is not known whether ursodiol is excreted in human milk. Because many drugs are excreted in human milk, caution should be exercised when ursodiol is administered to a nursing mother.

Pediatric Use

The safety and effectiveness of ursodiol in pediatric patients have not been established.

Geriatric Use

In worldwide clinical studies of ursodiol, approximately 14% of subjects were over 65 years of age (approximately 3% were over 75 years old). In a subgroup analysis of existing clinical trials, patients greater than 56 years of age did not exhibit statistically significantly different complete dissolution rates from the younger population. No age-related differences in safety and effectiveness were found. Other reported clinical experience has not identified differences in response in elderly and younger patients. However, small differences in efficacy and greater sensitivity of some elderly individuals taking ursodiol cannot be ruled out. Therefore, it is recommended that dosing proceed

ADVERSE REACTIONS

To report SUSPECTED ADVERSE REACTIONS, contact LGM Pharma Solutions at 1-877-288-1495 or FDA at 1-800-FDA-1088 or www.fda.gov/medwatch.

The nature and frequency of adverse experiences were similar across all groups.

The following tables provide comprehensive listings of the adverse experiences reported that occurred with a 5% incidence level:

	GALLST	DNE DISSOLUTIO	N	
	<u>Urs</u>	odiol	Pla	<u>icebo</u>
	8-10 m	ig/kg/day		
	•	155)		=159)
	N	(%)	N	(%)
Body as a				
Whole	0	(5.0)	-	
Allergy	8	(5.2)	7	(4.4)
Chest Pain	5	(3.2)	10	(6.3)
Fatigue	7	(4.5)	8	(5.0)
Infection Viral	30	(19.4)	41	(25.8)
<u>Digestive</u>				
<u>System</u>				
Abdominal Pain	67	(43.2)	70	(44.0)
Cholecystitis	8	(5.2)	7	(4.4)
Constipation	15	(9.7)	14	(8.8)
Diarrhea	42	(27.1)	34	(21.4)
Dyspepsia	26	(16.8)	18	(11.3)
Flatulence	12	(7.7)	12	(7.5)
Gastrointestinal	6	(3.9)	8	(5.0)
Disorder	0	(3.9)	0	(3.0)
Nausea	22	(14.2)	27	(17.0)
Vomiting	15	(9.7)	11	(6.9)
<u>Musculoskeletal</u>				
<u>System</u>				
Arthralgia	12	(7.7)	24	(15.1)
Arthritis	9	(5.8)	4	(2.5)
Back Pain	11	(7.1)	18	(11.3)
Myalgia	9	(5.8)	9	(5.7)
<u>Nervous System</u>				
Headache	28	(18.1)	34	(21.4)
Insomnia	3	(1.9)	8	(5.0)
<u>Respiratory</u>				
<u>System</u>				
Bronchitis	10	(6.5)	6	(3.8)

Coughing	11	(7.1)	7	(4.4)
Pharyngitis	13	(8.4)	5	(3.1)
Rhinitis	8	(5.2)	11	(6.9)
Sinusitis	17	(11.0)	18	(11.3)
Upper				
Respiratory				
Tract Infection	24	(15.5)	21	(13.2)
<u>Urogenital</u>				
<u>System</u>				
Urinary Tract Infection	10	(6.5)	7	(4.4)

	Urs	DNE PREVENTIOI adiol) mg		<u>cebo</u>
		:322)	(N=	325)
	Ν	(%)	Ν	(%)
Body as a				
Whole	<u> </u>		22	
Fatigue	25	(7.8)	33	(10.2)
Infection Viral	29	(9.0)	29	(8.9)
Influenza-like	21	(6.5)	19	(5.8)
Symptoms				
<u>Digestive</u> <u>System</u>				
Abdominal Pain	20	(6.2)	39	(12.0)
Constipation	85	(26.4)	72	(22.2)
Diarrhea	81	(25.2)	68	(20.9)
Flatulence	15	(4.7)	24	(7.4)
Nausea	56	(17.4)	43	(13.2)
Vomiting	44	(13.7)	44	(13.5)
Musculoskeletal				()
<u>System</u>				
Back Pain	38	(11.8)	21	(6.5)
Musculoskeletal	19	(5.9)	15	(4.6)
Pain	19	(3.3)	15	(4.0)
<u>Nervous System</u>				
Dizziness	53	(16.5)	42	(12.9)
Headache	80	(24.8)	78	(24.0)
<u>Respiratory</u>				
<u>System</u>	10	(2.1)	10	(5.0)
Pharyngitis	10	(3.1)	19	(5.8)
Sinusitis	17	(5.3)	18	(5.5)
Upper Respiratory				
Tract Infection	40	(12.4)	35	(10.8)
	40	(12.4)		(10.0)

<u>Skin and</u> Appendages				
Alopecia	17	(5.3)	8	(2.5)
<u>Urogenital</u> <u>System</u>				
Dysmenorrhea	18	(5.6)	19	(5.8)

OVERDOSAGE

Neither accidental nor intentional overdosing with ursodiol has been reported. Doses of ursodiol in the range of 16-20 mg/kg/day have been tolerated for 6 to 37 months without symptoms by 7 patients. The LD₅₀ for ursodiol in rats is over 5000 mg/kg given over 7 to 10 days and over 7500 mg/kg for mice. The most likely manifestation of severe overdose with ursodiol would probably be diarrhea, which should be treated symptomatically.

DOSAGE AND ADMINISTRATION

Gallstone Dissolution

The recommended dose for ursodiol treatment of radiolucent gallbladder stones is 8-10 mg/kg/day given in 2 or 3 divided doses.

Ultrasound images of the gallbladder should be obtained at 6-month intervals for the first year of ursodiol therapy to monitor gallstone response. If gallstones appear to have dissolved, ursodiol therapy should be continued and dissolution confirmed on a repeat ultrasound examination within 1 to 3 months. Most patients who eventually achieve complete stone dissolution will show partial or complete dissolution at the first on-treatment reevaluation. If partial stone dissolution is not seen by 12 months of ursodiol therapy, the likelihood of success is greatly reduced.

Gallstone Prevention

The recommended dosage of ursodiol for gallstone prevention in patients undergoing rapid weight loss is 600 mg/day.

HOW SUPPLIED

Ursodiol Capsules, USP 200 mg are supplied as opaque white body and opaque white cap, imprinted with "U-200" on half of the capsule in black. Ursodiol Capsules, USP 400 mg are supplied as opaque white body and opaque yellow cap, imprinted with "U-400" on half of the capsules in black.

Bottles of 100 are supplied with child-resistant closures.

Ursodiol Capsules, USP 200 mg (NDC 79739-7143-1)

Ursodiol Capsules, USP 400 mg (NDC 79739-7144-1)

Store at 25°C (77°F); excursions permitted to 15°-30°C (59°-86°F).

Dispense in tight container (USP).

Rx only

Keep out of reach of children.

Manufactured By: LGM Pharma Solutions, LLC Irvine, CA 92614

7143-PD

Rev 12/2020

Principal Display Panel

LGM Pharma Solutions, LLC

NDC 79739-7143-1

Ursodiol Capsules, USP

200mg

100 Capsules

Rx only

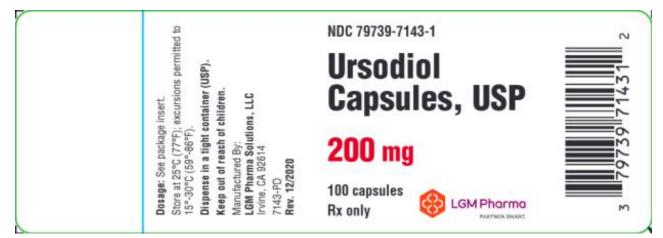
Dosage: See package insert. Store at 25°C (77°F); excursions permitted to 15° - 30°C (59° - 86°F)

Dispense in a tight container (USP).

Keep out of reach of children.

Manufactured By: **LGM Pharma Solutions, LLC** Irvine, CA 92614

7143-PD **Rev. 12/2020**



Principal Display Panel

LGM Pharma Solutions, LLC

NDC 79739-7144-1

Ursodiol Capsules, USP

400mg

100 Capsules

Rx only

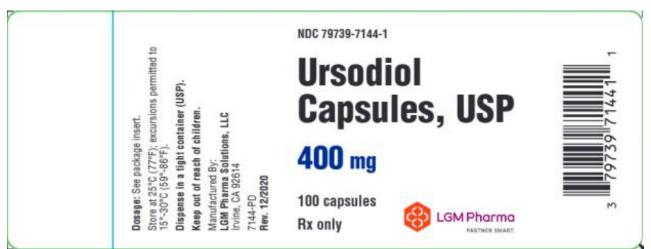
Dosage: See package insert. Store at 25°C (77°F); excursions permitted to 15° - 30°C (59° - 86°F)

Dispense in a tight container (USP).

Keep out of reach of children.

Manufactured By: LGM Pharma Solutions, LLC Irvine, CA 92614

7144-PD Rev. 12/2020



URSODIOL 200 MG					
usodiol capsule					
Product Information					
Product Type	HUMAN PRESCRIPTION DRUG	ltem	Code (Source)	NDC:	79739-7143
Route of Administration	ORAL				
Active Ingredient/Active	Malaty				
Active Ingredient/Active	•				
Ingredient Name			Basis of Streng	Jth	Strength
URSODIOL (UNII: 724L30Y2QR) (URSODIOL - UNII:724L30Y2QR)		URSODIOL		200 mg	
Inactive Ingredients					

		Ingredient Name				St	rength
STARCH, CORN (U	JNII: 08232NY3S	J)					
SILICON DIOXIDE	(UNII: ETJ7Z6XB	U4)					
MAGNESIUM STE							
TITANIUM DIOXID							
GELATIN, UNSPE	CIFIED (UNII: 2G	86QN327L)					
Product Char	acteristics						
Color	white (White C	Cap)	Score		no	score	
Shape	CAPSULE (Whi		Size			mm	
Flavor		te body,		t Code		ick;Black;I	Rar
Contains			mprm	t coue		ick, black, i	501
Packaging							
# Item Code	Par			Marketing Start Date		Mark	eting End Date
	14	ckage Description		Ľ	acc		
NDC:70730		Ckage Description LE; Type 0: Not a Combin	ation	07/01/2020			
1 NDC:79739- 7143-1 Marketing Marketing	100 in 1 BOTT Product	LE; Type 0: Not a Combin ion tion Number or Mono		07/01/2020		Mar	keting End
1 NDC:79739- 7143-1 Marketing Category	100 in 1 BOTT Product Informat Applicat	LE; Type 0: Not a Combin ion tion Number or Mono Citation		07/01/2020 Mark	eting Start Date	Mar	
1 NDC:79739- 7143-1 Marketing Category	100 in 1 BOTT Product	LE; Type 0: Not a Combin ion tion Number or Mono Citation		07/01/2020	eting Start Date	Mar	keting En
1 NDC:79739- 7143-1 Marketing Category	100 in 1 BOTT Product Informat Applicat	LE; Type 0: Not a Combin ion tion Number or Mono Citation		07/01/2020 Mark	eting Start Date	Mar	keting En
1 NDC:79739- 7143-1 Marketing Category ANDA	100 in 1 BOTT Product	LE; Type 0: Not a Combin ion tion Number or Mono Citation		07/01/2020 Mark	eting Start Date	Mar	keting En
1 NDC:79739- 7143-1 Marketing Category ANDA	100 in 1 BOTT Product	LE; Type 0: Not a Combin ion tion Number or Mono Citation		07/01/2020 Mark	eting Start Date	Mar	keting En
1 NDC:79739- 7143-1 Marketing Category ANDA	100 in 1 BOTT Product	LE; Type 0: Not a Combin ion tion Number or Mono Citation		07/01/2020 Mark	eting Start Date	Mar	keting En
1 NDC:79739- 7143-1 Marketing Category	100 in 1 BOTT Product	LE; Type 0: Not a Combin ion tion Number or Mono Citation		07/01/2020 Mark	eting Start Date	Mar	keting En
1 NDC:79739- 7143-1 Marketing Category ANDA URSODIOL usodiol capsule Product Information	100 in 1 BOTT Product	LE; Type 0: Not a Combin ion tion Number or Mono Citation	ograph	07/01/2020 Mark 07/01/20	eting Start Date		keting En Date
1 NDC: 79739- 7143-1 Marketing Category ANDA URSODIOL us odiol capsule Product Infor Product Type	100 in 1 BOTT Product Informat Applicat ANDA20578	LE; Type 0: Not a Combin ion tion Number or Mono Citation 9 HUMAN PRESCRIPTION D	ograph	07/01/2020 Mark 07/01/20	eting Start Date		keting En
1 NDC:79739- 7143-1 Marketing Category ANDA URSODIOL usodiol capsule Product Information	100 in 1 BOTT Product Informat Applicat ANDA20578	LE; Type 0: Not a Combin ion tion Number or Mono Citation 9	ograph	07/01/2020 Mark 07/01/20	eting Start Date		keting En Date
1 NDC:79739-7143-1 1 Marketing Category Marketing Category ANDA URSODIOL Jsodiol capsule Product Info Product Type Route of Admin	100 in 1 BOTT Product Informat Applicat ANDA20578	LE; Type 0: Not a Combin ion tion Number or Mono Citation 9 HUMAN PRESCRIPTION D ORAL	ograph	07/01/2020 Mark 07/01/20	eting Start Date		keting En Date
1 NDC: 79739- 7143-1 Marketing Category ANDA URSODIOL us odiol capsule Product Infor Product Type	100 in 1 BOTT Product Applicat ANDA20578 400 MG	LE; Type 0: Not a Combin ion tion Number or Mono Citation 9 HUMAN PRESCRIPTION D ORAL	ograph	07/01/2020 Mark 07/01/20	eting Start Date	NDC	keting En Date

Inactive Ingredients					
Ingredient Name	Strength				
STARCH, CORN (UNII: 08232NY3SJ)					
SILICON DIOXIDE (UNII: ETJ7Z6XBU4)					
MAGNESIUM STEARATE (UNII: 70097M6I30)					
D&C YELLOW NO. 10 (UNII: 35SW5USQ3G)					

TITANIUM DIOXIDE	. ,				
GELATIN, UNSPEC	IFIED (UNII: 2G86QN327L)				
Product Chara	octeristics				
Color	white (Yellow Cap)	Score		no score	
Shape	CAPSULE (White Body)	Size		22mm	
Flavor		Imprin	t Code	Thick;Black;Bar	
Contains					
Packaging					
# Item Code	Package Description	า	Marketing Staı Date	rt Marketing Er Date	nd
1 NDC:79739- 7144-1	100 in 1 BOTTLE; Type 0: Not a Com Product	bination	07/01/2020		
Markating	Information				
•	Information				
Marketing Category	Application Number or Mo Citation	Application Number or Monograph Citation Date		art Marketing Eı Date	nd
ANDA	ANDA205789		07/01/2020		

Labeler - LGM PHARMA SOLUTIONS, LLC (117549198)

Establishment					
Name	Address	ID/FEI	Business Operations		
LGM Pharma Solutions, LLC		117549200	analysis(79739-7143, 79739-7144) , label(79739-7143, 79739-7144) , manufacture(79739-7143, 79739-7144) , pack(79739-7143, 79739-7144)		

Revised: 4/2024

LGM PHARMA SOLUTIONS, LLC