PREDNISONE- prednisone tablet Marlex Pharmaceuticals, Inc.

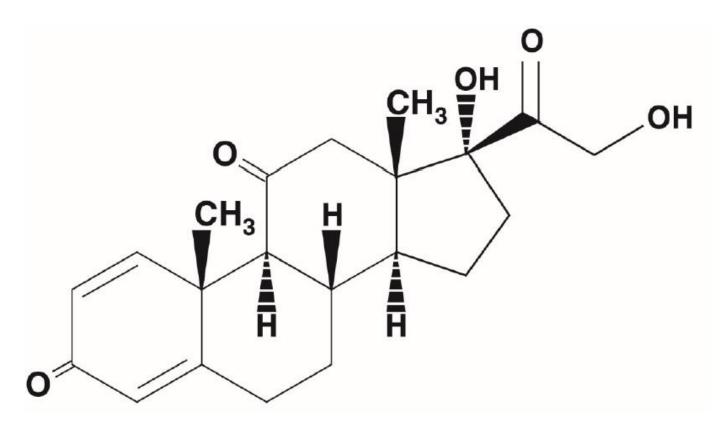
PredniSONE Tablets, USP 2.5mg, 5mg, 10mg, 20mg & 50mg

Rx only

DESCRIPTION

Prednisone Tablets, USP are available for oral administration containing 2.5 mg, 5 mg, 10 mg, 20 mg and 50 mg of prednisone, USP. Each tablet contains the following inactive ingredients: lactose monohydrate, magnesium stearate, microcrystalline cellulose, pregelatinized starch, sodium lauryl sulfate and sodium starch glycolate.

Prednisone Tablets, USP contain prednisone which is a glucocorticoid. Glucocorticoids are adrenocortical steroids, both naturally occurring and synthetic, which are readily absorbed from the gastrointestinal tract. The chemical name for prednisone is pregna-1,4-diene-3,11,20-trione, 17,21-dihydroxy-. The structural formula is represented below:



Molecular Formula: C21H26O5

Molecular Weight: 358.44

Prednisone is a white or almost white crystalline powder. It is slightly soluble in acetone, ethanol, ethylacetate and methanol.

Meets USP Dissolution Test 2.

CLINICAL PHARMACOLOGY

Naturally occurring glucocorticoids (hydrocortisone and cortisone), which also have salt-Retaining properties, are used as replacement therapy in adrenocortical deficiency states. Their synthetic analogs are primarily used for their potent anti-inflammatory effects in disorders of many organ systems.

Glucocorticoids cause profound and varied metabolic effects. In addition, they modify the body's immune responses to diverse stimuli.

INDICATIONS & USAGE

Prednisone Tablets, USP are indicated in the following conditions:

Endocrine Disorders

Primary or secondary adrenocortical insufficiency (hydrocortisone or cortisone is the first choice: synthetic analogs may be used in conjunction with mineralocorticoids where applicable, in infancy mineralocorticoid supplementation is of particular importance), Congenital adrenal hyperplasia, Hypercalcemia associated with cancer, nonsuppurative thyroiditis

Rheumatic Disorders

As adjunctive therapy for short-term administration (to tide the patient over an acute episode or exacerbation) in: psoriatic arthritis, rheumatoid arthritis, including juvenile rheumatoid arthritis (selected cases may require low-dose maintenance therapy), ankylosing spondylitis, acute and subacute bursitis, acute nonspecific tenosynovitis, acute gouty arthritis, post-traumatic osteoarthritis, synovitis of osteoarthritis, epicondylitis

Collagen Diseases

During an exacerbation or as maintenance therapy in selected cases of: systemic lupus erythematosus, systemic dermatomyositis (polymyositis), acute rheumatic carditis.

Dermatologic Diseases

Pemphigus, Bullous dermatitis herpetiformis, severe erythema multiforme (stevens-Johnson syndrome), exfoliative dermatitis, mycosis fungoides, severe psoriasis, severe seborrheic dermatitis.

Allergic States

Control of severe or incapacitating allergic conditions intractable to adequate trials of conventional treatment: seasonal or perennial allergic rhinitis, bronchial asthma, contact dermatitis, atopic dermatitis, serum sickness, drug hypersensitivity reactions.

Ophthalmic Diseases

Severe acute and chronic allergic and inflammatory processes involving the eye and its

adnexa such as: allergic corneal marginal ulcers, herpes zoster ophthalmicus, anterior segment inflammation, diffuse posterior uveitis and choroiditis, sympathetic ophthalmia, allergic conjunctivitis, keratitis, chorioretinitis, optic neuritis, iritis and iridocyclitis.

Respiratory Diseases

Symptomatic sarcoidosis, loeffler's syndrome not manageable by other means, berylliosis, fulminating or disseminated pulmonary tuberculosis when used concurrently with appropriate antituberculous chemotherapy, aspiration pneumonitis.

Hematologic Disorders

Idiopathic thrombocytopenic purpura in adults, secondary thrombocytopenia in adults, acquired (autoimmune) hemolytic anemia, erythroblastopenia (RBC anemia), congenital (erythroid) hypoplastic anemia.

Neoplastic Diseases

For palliative management of: leukemias and lymphomas in adults, acute leukemia of childhood.

Edematous States

To induce a diuresis or remission of proteinuria in the nephrotic syndrome, without uremia, of the idiopathic type or that due to lupus erythematosus

Gastrointestinal Diseases

To tide the patient over a critical period of the disease in: ulcerative colitis, regional enteritis

Nervous System

Acute exacerbations of multiple sclerosis

Miscellaneous

Tuberculous meningitis with subarachnoid block or impending block when used concurrently with appropriate antituberculous chemotherapy, trichinosis with neurologic or myocardial involvement

CONTRAINDICATIONS

Prednisone Tablets are contraindicated in systemic fungal infections and known hypersensitivity to components.

WARNINGS

WARNINGS

General

In patients on corticosteroid therapy subjected to unusual stress, increased dosage of rapidly acting corticosteroids before, during, and. after the stressful situation is indicated.

Corticosteroids may mask some signs of infection, and new infections may appear during their use. There may be decreased resistance and inability to localize infection when corticosteroids are used.

Prolonged use of corticosteroids may produce posterior subcapsular cataracts, glaucoma with possible damage to the optic nerves, and may enhance the establishment of secondary ocular infections due to fungi or viruses.

Usage in pregnancy: Since adequate human reproduction studies have not been done with corticosteroids, the use of these drugs in pregnancy, nursing mothers or women of childbearing potential requires that the possible benefits of the drug be weighed against the potential hazards to the mother and embryo or fetus. Infants born of mothers who have received substantial doses of corticosteroids during pregnancy, should be carefully observed for signs of hypoadrenalism.

Average and large doses of hydrocortisone or cortisone can cause elevation of blood pressure, salt and water retention, and increased excretion of potassium. These effects are less likely to occur with the synthetic derivatives except when used in large doses. Dietary salt restriction and potassium supplementation may be necessary. All corticosteroids increase calcium excretion.

While on corticosteroid therapy patients should not be vaccinated against smallpox. Other immunization procedures should not be undertaken in patients who are on corticosteroids, especially on high dose, because of possible hazards of neurological complications and a lack of antibody response.

The use of prednisone tablets in active tuberculosis should be restricted to those cases of fulminating or disseminated tuberculosis in which the corticosteroid is used for the management of the disease in conjunction with an appropriate anti-tuberculous regimen. If corticosteroids are indicated in patients with latent tuberculosis or tuberculin reactivity, close observation is necessary as reactivation of the disease may occur. During prolonged corticosteroid therapy, these patients should receive chemoprophylaxis.

Children who are on immunosuppressant drugs are more susceptible to infections than healthy children. Chickenpox and measles, for example, can have a more serious or even fatal course in children on immunosuppressant corticosteroids. In such children, or in adults who have not had these diseases, particular care should be taken to avoid exposure. If exposed, therapy with varicella zoster immune globulin (VZIG) or pooled intravenous immunoglobin (IVIG), as appropriate, may be indicated. If chickenpox develops, treatment with antiviral agents may be considered.

PRECAUTIONS

GENERAL PRECAUTIONS

Drug-induced secondary adrenocortical insufficiency may be minimized by gradual reduction of dosage. This type of relative insufficiency may persist for months after discontinuation of therapy; therefore, in any situation of stress occurring during that period, hormone therapy should be reinstituted. Since mineralocorticoid secretion may be impaired, salt and/or a mineralocorticoid should be administered concurrently.

There is an enhanced effect of corticosteroids on patients with hypothyroidism and in those with cirrhosis.

Corticosteroids should be used cautiously in patients with ocular herpes simplex because of possible corneal perforation.

The lowest possible dose of corticosteroid should be used to control the condition under treatment, and when reduction in dosage is possible, the reduction should be gradual.

Psychic derangements may appear when corticosteroids are used, ranging from euphoria, insomnia, mood swings, personality changes, and severe depression, to frank psychotic manifestations. Also existing emotional instability or psychotic tendencies may be aggravated by corticosteroids.

Aspirin should be used cautiously in conjunction with corticosteroids in hypoprothrombinemia.

Steroids should be used with caution in nonspecific ulcerative colitis, if there is a probability of impending perforation, abscess or other pyogenic infection: diverticulitis; fresh intestinal anastomoses; active or latent peptic ulcer; renal insufficiency; hypertension; osteoporosis: and myasthenia gravis.

Growth and development of infants and children on prolonged corticosteroid therapy should be carefully observed.

Although controlled clinical trials have shown corticosteroids to be effective in speeding the resolution of acute exacerbations of multiple sclerosis, they do not show that corticosteroids affect the ultimate outcome or natural history of the disease. The studies do show that relatively high doses of corticosteroids are necessary to demonstrate a significant effect (See DOSAGE AND ADMINISTRATION).

Since complications of treatment with glucocorticoids are dependent on the size of the dose and the duration of treatment, a risk/benefit decision must be made in each individual case as to dose and duration of treatment and as to whether daily or intermittent therapy should be used.

Convulsions have been reported with concurrent use of methylprednisolone and cyclosporine. Since concurrent use of these agents results in a mutual inhibition of metabolism, it is possible that adverse events associated with the individual use of either drug may be more apt to occur.

INFORMATION FOR PATIENTS

Patients who are on immunosuppressant doses of corticosteroids should be warned to avoid exposure to chickenpox or measles and, if exposed, to obtain medical advice.

ADVERSE REACTIONS

ADVERSE REACTIONS

Fluid and Electrolyte Disturbances

Sodium retention

Fluid retention Congestive heart failure in susceptible patients

Potassium loss Hypokalemic alkalosis

Hypertension

Musculoskeletal

Muscle weakness Steroid myopathy Loss of muscle mass Osteoporosis Vertebral compression fractures Aseptic necrosis of femoral and humeral heads Pathologic fracture of long bones

Gastrointestinal

Peptic ulcer with possible perforation and hemorrhage Pancreatitis Abdominal distention

Ulcerative esophagitis

Dermatologic

Impaired wound healing Thin fragile skin Petechiae and ecchymoses Facial erythema Increased sweating May suppress reactions to skin tests

Metabolic

Negative nitrogen balance due to protein catabolism

Neurological

Increased intracranial pressure with papilledema (pseudo-tumor cerebri) usually after treatment Convulsions Vertigo Headache

Endocrine

Menstrual irregularities Development of Cushingoid state Secondary adrenocortical and pituitary unresponsiveness, particularly in times of stress, as in trauma, surgery or illness Suppression of growth in children Decreased carbohydrate tolerance Manifestations of latent diabetes mellitus Increased requirements for insulin or oral hypoglycemic agents in diabetics

Ophthalmic

Posterior subcapsular cataracts Increased intraocular pressure Glaucoma Exophthalmos

Additional Reactions

Urticaria and other allergic, anaphylactic or hypersensitivity reactions

DOSAGE & ADMINISTRATION

The initial dosage of prednisone may vary from 5 mg to 60 mg per day, depending on the specific disease entity being treated. In situations of less severity lower doses will generally suffice, while in selected patients higher initial doses may be required. The initial dosage should be maintained or adjusted until a satisfactory response is noted. If after a reasonable period of time there is a lack of satisfactory clinical response, prednisone should be discontinued and the patient transferred to other appropriate therapy. **IT SHOULD BE EMPHASIZED THAT DOSAGE REQUIREMENTS ARE VARIABLE AND MUST BE INDIVIDUALIZED ON THE BASIS OF THE DISEASE UNDER TREATMENT AND THE RESPONSE OF THE PATIENT**. After a favorable response is noted, the proper maintenance dosage should be determined by decreasing the initial drug dosage in small decrements at appropriate time intervals until the lowest dosage which will maintain an adequate clinical response is reached. It should be kept in mind that constant monitoring is needed in regard to drug dosage. Included in the situations which may make dosage adjustments necessary are changes in clinical status secondary to remissions or exacerbations in the disease process, the patient's individual drug responsiveness, and the effect of patient exposure to stressful situations not directly related to the disease entity under treatment; in this latter situation, it may be necessary to increase the dosage of prednisone for a period of time consistent with the patient's condition. If after long-term therapy the drug is to be stopped, it recommended that it be withdrawn gradually rather than abruptly.

Multiple Sclerosis

In the treatment of acute exacerbations of multiple sclerosis daily doses of 200 mg of prednisolone for a week followed by 80 mg every other day for 1 month have been shown to be effective. (Dosage range is the same for prednisone and prednisolone.)

Alternate Day Therapy

Alternate day therapy is a corticosteroid dosing regimen in which twice the usual daily dose of corticoid is administered every other morning. The purpose of this mode of therapy is to provide the patient requiring long-term pharmacologic dose treatment with the beneficial effects of corticoids while minimizing certain undesirable effects, including pituitary-adrenal suppression, the cushingoid state, corticoid withdrawal symptoms, and growth suppression in children.

The rationale for this treatment schedule is based on two major premises: (a) the antiinflammatory or therapeutic effect of corticoids persists longer than their physical presence and metabolic effects and (b) administration of the corticosteroid every other morning allows for re-establishment of more nearly normal hypothalamic-pituitaryadrenal (HPA) activity on the off-steroid day.

A brief review of the HPA physiology may be helpful in understanding this rationale. Acting primarily through the hypothalamus a fall in free cortisol stimulates the pituitary gland to produce increasing amounts of corticotropin (ACTH) while a rise in free cortisol inhibits ACTH secretion. Normally the HPA system is characterized by diurnal (circadian) rhythm. Serum levels of ACTH rise from a low point about 10 pm to a peak level about 6 am. Increasing levels of ACTH stimulate adrenocortical activity resulting in a rise in plasma cortisol with maximal levels occurring between 2 am and 8 am. This rise in cortisol dampens ACTH production and in turn adrenocortical activity. There is a gradual fall in plasma corticoids during the day with lowest levels occurring about midnight.

The diurnal rhythm of the HPA axis is lost in Cushing's disease, a syndrome of adrenocortical hyperfunction characterized by obesity with centripetal fat distribution, thinning of the skin with easy bruisability, muscle wasting with weakness, hypertension, latent diabetes, osteoporosis, electrolyte imbalance, etc. The same clinical findings of hyperadrenocorticism may be noted during long-term pharmacologic dose corticoid therapy administered in conventional daily divided doses. It would appear, then, that a disturbance in the diurnal cycle with maintenance of elevated corticoid values during the night may play a significant role in the development of undesirable corticoid effects. Escape from these constantly elevated plasma levels for even short periods of time may be instrumental in protecting against undesirable pharmacologic effects.

During conventional pharmacologic dose corticosteroid therapy, ACTH production is

inhibited with subsequent suppression of cortisol production by the adrenal cortex. Recovery time for normal HPA activity is variable depending upon the dose and duration of treatment. During this time the patient is vulnerable to any stressful situation. Although it has been shown that there is considerably less adrenal suppression following a single morning dose of prednisolone (10 mg) as opposed to a quarter of that dose administered every 6 hours, there is evidence that some suppressive effect on adrenal activity may be carried over into the following day when pharmacologic doses are used. Further, it has been shown that a single dose of certain corticosteroids will produce adrenocortical suppression for two or more days. Other corticoids, including methylprednisolone, hydrocortisone, prednisone, and prednisolone, are considered to be short acting (producing adrenocortical suppression for $1\frac{1}{4}$ to $1\frac{1}{2}$ days following a single dose) and thus are recommended for alternate day therapy.

The following should be kept in mind when considering alternate day therapy:

- 1. Basic principles and indications for corticosteroid therapy should apply. The benefits of alternate day therapy should not encourage the indiscriminate use of steroids.
- 2. Alternate day therapy is a therapeutic technique primarily designed for patients in whom long-term pharmacologic corticoid therapy is anticipated.
- 3. In less severe disease processes in which corticoid therapy is indicated, it may be possible to initiate treatment with alternate day therapy. More severe disease states usually will require daily divided high dose therapy for initial control of the disease process. The initial suppressive dose level should be continued until satisfactory clinical response is obtained, usually four to ten days in the case of many allergic and collagen diseases. It is important to keep the period of initial suppressive dose as brief as possible particularly when subsequent use of alternate day therapy is intended. Once control has been established, two courses are available: (a) change to alternate day therapy and then gradually reduce the amount of corticoid given every other day or (b) following control of the disease process reduce the daily dose of corticoid to the lowest effective level as rapidly as possible and then change over to an alternate day schedule. Theoretically, course (a) may be preferable.
- 4. Because of the advantages of alternate day therapy, it may be desirable to try patients on this form of therapy who have been on daily corticoids for long periods of time (e.g., patients with rheumatoid arthritis). Since these patients may already have a suppressed HPA axis, establishing them on alternate day therapy may be difficult and not always successful. However, it is recommended that regular attempts be made to change them over. It may be helpful to triple or even quadruple the daily maintenance dose and administer this every other day rather than just doubling the daily dose if difficulty is encountered. Once the patient is again controlled, an attempt should be made to reduce this dose to a minimum.
- 5. As indicated above, certain corticosteroids, because of their prolonged suppressive effect on adrenal activity, are not recommended for alternate day therapy (e.g., dexamethasone and betamethasone).
- 6. The maximal activity of the adrenal cortex is between 2 am and 8 am, and it is minimal between 4 pm and midnight. Exogenous corticosteroids suppress adrenocortical activity the least, when given at the time of maximal activity (am).
- 7. In using alternate day therapy it is important, as in all therapeutic situations to individualize and tailor the therapy to each patient. Complete control of symptoms will not be possible in all patients. An explanation of the benefits of alternate day therapy will help the patient to understand and tolerate the possible flare-up in symptoms which may occur in the latter part of the off-steroid day. Other symptomatic therapy

may be added or increased at this time if needed.

- 8. In the event of an acute flare-up of the disease process, it may be necessary to return to a full suppressive daily divided corticoid dose for control. Once control is again established alternate day therapy may be re-instituted.
- Although many of the undesirable features of corticosteroid therapy can be minimized by alternate day therapy, as in any therapeutic situation, the physician must carefully weigh the benefit-risk ratio for each patient in whom corticoid therapy is being considered.

HOW SUPPLIED

Prednisone Tablets, USP are available in the following strengths and package sizes:

Prednisone Tablets, USP 2.5 mg for oral administration are supplied as follows:

White to off white, round tablet, debossed with "057" on one side and bisect on the other side.

NDC 10135-0775-01 Bottles of 100 Tablets with child resistant caps

Prednisone Tablets, USP 5 mg for oral administration are supplied as follows:

White to off white, round tablet, debossed with "058" on one side and bisect on the other side.

NDC 10135-0776-01 Bottles of 100 Tablets with child resistant caps

NDC 10135-0776-10 Bottles of 1000 Tablets with child resistant caps

Prednisone tablets, USP 10 mg for oral administration are supplied as follows:

White to off white, round tablet, debossed with "059" on one side and bisect on the other side.

NDC 10135-0777-01 Bottles of 100 Tablets with child resistant caps

NDC 10135-0777-10 Bottles of 1000 Tablets with child resistant caps

Prednisone tablets, USP 20 mg for oral administration are supplied as follows:

White to off white, round tablet, debossed with "060" on one side and bisect on the other side.

NDC 10135-0778-01 Bottles of 100 Tablets with child resistant caps

NDC 10135-0778-05 Bottles of 500 Tablets with child resistant caps

NDC 10135-0778-10 Bottles of 1000 Tablets with child resistant caps

Prednisone tablets, USP 50 mg for oral administration are supplied as follows:

White to off white, round tablet, debossed with "061" on one side and bisect on the other side.

NDC 10135-0779-01 Bottles of 100 Tablets with child resistant cap.

Store at 20°C to 25°C (68°F to 77°F). [See USP Controlled Room Temperature.] Protect from moisture. Dispense in a tight, light-resistant container as defined in the USP. Manufactured for/ Distributed by: Marlex Pharmaceuticals, Inc. New castle, DE 19720 Rev. 02/23 NP

PACKAGE LABEL.PRINCIPAL DISPLAY PANEL

PredniSONE Tablets, USP 2.5 mg PredniSONE Tablets, USP 2.5 mg 100 Counts



Each tablet contains: 2.5 mg of Prednisone, USP. Usual Dosage: See accompanying package insert for complete prescribing information. Store at 20°C to 25°C (68°F to 77°F) [See USP Controlled Room Temperature]. Protect from moisture. Dispense in a tight, light-resistant container as defined in the USP. Keep container tightly closed. This package is child-resistant. Keep this and all medication out of the reach of children. Manufactured for / Distributed by:

Manufactured for / Distributed by: Marlex Pharmaceuticals, Inc. New Castle, DE 19720 Rev. 02/23 NP



PredniSONE Tablets, USP 5 mg

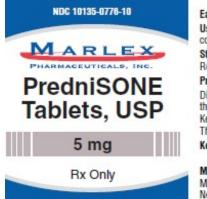
PredniSONE Tablets, USP 5 mg 100 counts







PredniSONE Tablets, USP 5 mg 1000 counts



1000 TABLETS

Each tablet contains: 5 mg of Prednisone, USP. Usual Dosage: See accompanying package insert for complete prescribing information. Store at 20°C to 25°C (68°F to 77°F) [See USP Controlled Room Temperature]. Protect from moisture. Dispense in a tight, light-resistant container as defined in the USP. Keep container tightly closed. This package is child-resistant. Keep this and all medication out of the reach of children.

Manufactured for / Distributed by:

Marlex Pharmaceuticals, Inc. New Castle, DE 19720 Rev. 02/23 NP



PredniSONE Tablets, USP 10 mg

PredniSONE Tablets, USP 10 mg 100 counts



Each tablet contains: 10 mg of Prednisone, USP. Usual Dosage: See accompanying package insert for complete prescribing information. Store at 20°C to 25°C (68°F to 77°F) [See USP Controlled Room Temperature]. Protect from moisture. Dispense in a tight, light-resistant container as defined in the USP. Keep container tightly closed. This package is child-resistant. Keep this and all medication out of the reach of children.

Manufactured for / Distributed by: Marlex Pharmaceuticals, Inc. New Castle, DE 19720 Rev. 02/23 NP



PredniSONE Tablets, USP 10 mg 1000 counts



Each tablet contains: 10 mg of Prednisone, USP. Usual Dosage: See accompanying package insert for complete prescribing information. Store at 20°C to 25°C (68°F to 77°F) [See USP Controlled Room Temperature]. Protect from moisture. Dispense in a tight, light-resistant container as defined in the USP. Keep container tightly closed. This package is child-resistant. Keep this and all medication out of the reach of children. Manufactured for / Distributed by: Marlex Pharmaceuticals, Inc.

of children.



PredniSONE Tablets, USP 20 mg PredniSONE Tablets, USP 20 mg 100 counts

New Castle, DE 19720

Rev. 02/23 NP







Each tablet contains: 20 mg of Prednisone, USP. Usual Dosage: See accompanying package insert for complete prescribing information. Store at 20°C to 25°C (68°F to 77°F) [See USP Controlled Room Temperature]. Protect from moisture. Dispense in a tight, light-resistant container as defined in the USP. Keep container tightly closed. This package is child-resistant. Keep this and all medication out of the reach of children. Manufactured for / Distributed by:

Marlex Pharmaceuticals, Inc. New Castle, DE 19720 Rev. 02/23 NP



0

0 8

5

c

0

PredniSONE Tablets, USP 20 mg 1000 counts

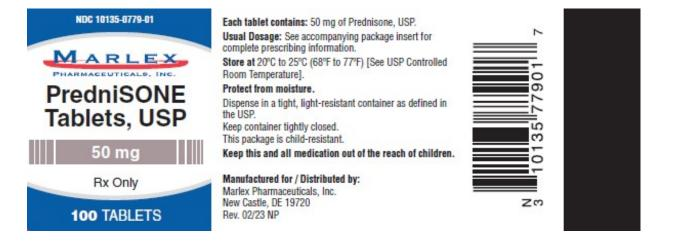


Each tablet contains: 20 mg of Prednisone, USP. Usual Dosage: See accompanying package insert for complete prescribing information. Store at 20°C to 25°C (68°F to 77°F) [See USP Controlled Room Temperature]. Protect from moisture. Dispense in a tight, light-resistant container as defined in the USP. Keep container tightly closed. This package is child-resistant. Keep this and all medication out of the reach of children. Manufactured for / Distributed by: Marlex Pharmaceuticals, Inc. New Castle, DE 19720



PredniSONE Tablets, USP 50 mg PredniSONE Tablets, USP 50 mg 100 counts

Rev. 02/23 NP



PRE	DNISON	E						
pred	nisone table	t						
Pro	duct Infor	mation						
Pro	duct Type		HUMAN PRESCR DRUG		tem Code NDC:10 Source) 057)			5(NDC:70954-
Rou	te of Admini	stration	ORAL					
Act	ivo Ingradi	ent/Active	Moiety					
ACL	ive myreui		-			Pacia a	f Strongth	Strongth
Ingredient Nan PREDNISONE (UNII: VB0R961HZT) (PREDNISON						PREDNISO	of Strengtl	1 Strength 2.5 mg
				0111.100(301				2.5 mg
Ina	ctive Ingre	dients						
	sense migre		Ingredien	nt Name				Strength
LACT	OSE MONOH	YDRATE (UNII: I	-					<u>-</u>
CELL	ULOSE, MICR	OCRYSTALLIN	E (UNII: OP1R32	D61U)				
STAF	RCH, CORN (UI	NII: 08232NY35)					
SOD	IUM LAURYL S	ULFATE (UNII:	368GB5141J)					
MAG	NESIUM STEA	RATE (UNII: 700)97M6I30)					
SOD	IUM STARCH O	GLYCOLATE TY	ΈΕ Α ΡΟΤΑΤΟ	(UNII: 5856J3	G2A2)			
Pro	duct Chara	acteristics						
Colo	r	whit	e	Score			2 piece	25
Sha	ре	ROU	IND	Size			5mm	
Flav	or			Imprint Co	ode		057	
Con	tains							
Pac	kaging							
# I	ltem Code	Pac	kage Descri	ption	Mark	eting Sta Date	rt Mar	keting End Date
	DC:10135-775-	100 in 1 BOTT	LE; Type 0: Not a	a Combinatio	n 02/01/20			

• 01	Product	02/01/2023	
магкетіпд	Information		
Marketing Category	Application Number or Monograph Citation	Marketing Start Date	Marketing End Date
ANDA	ANDA211575	02/01/2023	

PREDNISONE

prednisone tablet

Product Infor	mation								
Product Infor	mation								
Product Type		HUMAN PRESCR DRUG	IPTION	ltem Code (Source))135-776(1	5-776(NDC:70954-		
Route of Admini	stration	ORAL							
Active Ingredi	ent/Active	Moiety							
	Ingre	dient Name			Basis	of St	rength	Strength	
PREDNISONE (UNII	: VB0R961HZT)	JNII:VB0R961	HZT)	PREDNIS	ONE		5 mg		
Inactive Ingre	dionts								
mactive mgre	ulents	Ingredien	t Namo					Strength	
Ingredient Name LACTOSE MONOHYDRATE (UNII: EWQ57Q8I5X)									
CELLULOSE, MICR			C61U)						
STARCH, CORN (UI			5010)						
SODIUM LAURYL S		•							
MAGNESIUM STEA									
SODIUM STARCH ((UNII: 5856)3	G2A2)					
			-						
Product Chara	acteristics								
Color	whit	te	Score				2 pieces		
Shape	ROL	JND	Size				6mm		
Flavor			Imprint Co	ode			058		
Contains									
Packaging									
				Mark	eting S	tart	Marke	ting End	
# Item Code	Pao	ckage Descri	ption	Mark	Date	tart		Date	
1 NDC:10135-776- 01	100 in 1 BOTT Product	LE; Type 0: Not a	a Combinatio	n 02/01/20)23				
	1000 in 1 BOT	TLE; Type 0: Not	a Combinati	on 02/01/20	123				
2 NDC:10135-776- 10	Product	, .,,		02/01/20	125				

Marketing Category	Application Number or Monograph Citation				Marketing Start Date			Marketing End Date	
ANDA	ANDA21157	5			02/01/2	2023			
	_								
PREDNISON									
orednisone table									
Product Infor	mation								
Product Type		HUMAN PRESCR DRUG	IPTION	ltem (Sou	Code rce)		NDC:10 059))135-777(NDC:70954-
Route of Admini	stration	ORAL							
Active Ingredi	ent/Active	Moietv							
		dient Name				Basis	of St	rength	Strength
PREDNISONE (UNII		INII-VB0R96	1HZT)		PREDNIS		rengen	10 mg	
Inactive Ingre	dients								
		Ingredien	nt Name						Strength
LACTOSE MONOH	YDRATE (UNII:	EWQ57Q8I5X)							
CELLULOSE, MICR			D61U)						
		-							
SODIUM LAURYL S MAGNESIUM STEA									
SODIUM STARCH			(UNII: 585613	3G2A2)					
				, ,					
Product Chara	acteristics								
Color	whi	te	Score					2 pieces	
Shape	RO	JND	Size					6mm	
Flavor			Imprint C	ode				059	
Contains									
Packaging									
# Item Code	Pa	ckage Descri	ption		Mark	eting S Date	Start		eting End Date
- NDC:10135-777-	100 in 1 BOTT Product	LE; Type 0: Not a	a Combinatio	on	02/01/20	23			
1 01									

Marketing Category	tegory Citation				Marketing Start Date			Marketing End Date	
ANDA	ANDA21157	'5			02/01/2	2023			
PREDNISON	IE								
orednisone table	t								
Product Infor	mation								
Product mior	mation								
Product Type		HUMAN PRESCR DRUG		ltem ((Sour			NDC:10 060)	135-778(NDC:70954-
Route of Admin	istration	ORAL							
Activo Ingrad	iont/Activo	Moioty							
Active Ingred		-				Daala			Ctrenenth
PREDNISONE (UNI	-			U7T)		PREDNIS	S of Str	ength	Strength
	. • • • • • • • • • • • • • • • • • • •			1121)		TREDNIS	JONE		20 mg
Inactive Ingre	dients								<u>.</u>
LACTOSE MONOH			it Name						Strength
CELLULOSE, MICH			76111)						
SODIUM LAURYL			5010)						
MAGNESIUM STEA		-							
SODIUM STARCH			(UNII: 5856130	G2A2)					
STARCH, CORN (U			. ,						
Product Char	octoristics								
Color	wh	ite	Score					2 pieces	
Shape		UND	Size					8mm	
Flavor			Imprint Co	de				060	
Contains				ue					
Packaging									
# Item Code	Ра	ckage Descri	ption			eting S Date	start		eting End Date
1 NDC:10135-778- 01	100 in 1 BOTT Product	TLE; Type 0: Not a	a Combinatior	ר ^ר	2/01/20	23			
2 NDC:10135-778- 05	500 in 1 BOTT Product	LE; Type 0: Not a	a Combinatior	ר 0	2/01/20	23			
			a Combinatio	h					
3 NDC:10135-778-10	Product	TLE; Type U: Not		0	2/01/20	23			

Marketing Category		tion Number o Citation			keting Start Date	Marketing End Date		
ANDA	ANDA21157	5		02/01/	2023			
PREDNISON	E							
orednisone table	t							
Product Infor	mation							
Product Type		HUMAN PRESCR DRUG		em Code iource)	NDC:10 061)	0135-779(NDC:70954-	
Route of Admini	stration	ORAL						
Active Ingredi								
Ingredient Name					Basis of St	rength	Strength	
PREDNISONE (UNII	: VB0R961HZT)	(PREDNISONE - U	JNII:VB0R961H	ZT)	PREDNISONE		50 mg	
Inactive Ingre	dients							
		Ingredien	nt Name				Strength	
LACTOSE MONOH	YDRATE (UNII:	-					j	
CELLULOSE, MICR	OCRYSTALLIN	IE (UNII: OP1R320	D61U)					
SODIUM LAURYL S	ULFATE (UNII:	368GB5141J)						
MAGNESIUM STEA	RATE (UNII: 70	097M6I30)						
STARCH, CORN (U	NII: 08232NY35	J)						
SODIUM STARCH	GLYCOLATE T	ΥΡΕ Α ΡΟΤΑΤΟ	(UNII: 5856J3G2	2A2)				
Product Chara	octoristics							
Color	whi	te	Score			2 pieces		
Shape		JND	Size			10mm		
Flavor			Imprint Cod	<u>م</u>		061		
Contains			imprine cou			001		
contains								
Packaging			ntion	Mark	eting Start Date		eting End Date	
Packaging # Item Code	Pa	ckage Descri	ption		Date	-	Date	
Packaging # Item Code 1 NDC:10135-779- 01		-	-	02/01/20			Jale	
 # Item Code 1 NDC:10135-779- 	100 in 1 BOTT	-	-	02/01/20			Date	
 # Item Code 1 NDC:10135-779- 	100 in 1 BOTT	-	-	02/01/20			Jale	
 # Item Code 1 NDC:10135-779- 	100 in 1 BOTT Product	LE; Type 0: Not a	-	02/01/20			Jale	

02/01/2023

Labeler - Marlex Pharmaceuticals, Inc. (782540215)

Revised: 10/2024

Marlex Pharmaceuticals, Inc.