
CARBOPLATIN- carboplatin injection, solution

Package Insert

Rx only

WARNING

Carboplatin injection should be administered under the supervision of a qualified physician experienced in the use of cancer chemotherapeutic agents. Appropriate management of therapy and complications is possible only when adequate treatment facilities are readily available.

Bone marrow suppression is dose related and may be severe, resulting in infection and/or bleeding. Anemia may be cumulative and may require transfusion support. Vomiting is another frequent drug related side effect.

Anaphylactic-like reactions to carboplatin, USP have been reported and may occur within minutes of carboplatin injection administration. Epinephrine, corticosteroids, and antihistamines have been employed to alleviate symptoms.

DESCRIPTION

Carboplatin injection is supplied as a sterile, pyrogen-free, 10 mg/mL aqueous solution of carboplatin, USP. Each mL contains 10 mg carboplatin, USP, 10 mg mannitol and water for injection, USP. Carboplatin, USP is a platinum coordination compound. The chemical name for carboplatin, USP is platinum, diammine [1,1-cyclobutane-dicarboxylato (2-)-0,0']-, (SP-4-2), and carboplatin, USP has the following structural formula:

C₆H₁₂N₂O₄Pt M.W. 371.25

Carboplatin, USP is a crystalline powder. It is soluble in water at a rate of approximately 14 mg/mL, and the pH of a 1% solution is 5–7. It is virtually insoluble in ethanol, acetone, and dimethylacetamide.

CLINICAL PHARMACOLOGY

Carboplatin, USP, like cisplatin, produces predominantly interstrand DNA cross-links rather than DNA-protein cross-links. This effect is apparently cell-cycle nonspecific. The aquation of carboplatin, USP, which is thought to produce the active species, occurs at a slower rate than in the case of cisplatin. Despite this difference, it appears that both carboplatin, USP and cisplatin induce equal numbers of drug-DNA cross-links, causing equivalent lesions and biological effects. The differences in potencies for carboplatin, USP and cisplatin appear to be directly related to the difference in aquation rates.

In patients with creatinine clearances of about 60 mL/min or greater, plasma levels of intact carboplatin, USP decay in a biphasic manner after a 30-minute intravenous infusion of 300 mg/m² to 500 mg/m² of carboplatin, USP. The initial plasma half-life (alpha) was found to be 1.1 to 2 hours (N=6), and the post distribution plasma half-life (beta) was found to be 2.6 to 5.9 hours (N=6). The total body clearance, apparent volume of distribution and mean residence time for carboplatin, USP is 4.4 L/hour, 16 L and 3.5 hours, respectively. The $C_{\rm max}$ values and areas under the plasma concentration vs time curves from 0 to infinity (AUC inf) increase linearly with dose, although the increase was slightly more than dose proportional. Carboplatin, USP, therefore, exhibits linear pharmacokinetics over the dosing range studied (300 mg/m² to 500 mg/m²).

Carboplatin, USP is not bound to plasma proteins. No significant quantities of protein-free, ultrafilterable platinum-containing species other than carboplatin, USP are present in plasma. However, platinum from carboplatin, USP becomes irreversibly bound to plasma proteins and is slowly eliminated with a minimum half-life of 5 days.

The major route of elimination of carboplatin, USP is renal excretion. Patients with creatinine clearances of approximately 60 mL/min or greater excrete 65% of the dose in the urine within 12 hours and 71% of the dose within 24 hours. All of the platinum in the 24-hour urine is present as carboplatin, USP. Only 3 to 5% of the administered platinum is excreted in the urine between 24 and 96 hours. There are insufficient data to determine whether biliary excretion occurs.

In patients with creatinine clearances below 60 mL/min the total body and renal clearances of carboplatin, USP decrease as the creatinine clearance decreases. Carboplatin injection dosages should therefore be reduced in these patients (see **DOSAGE AND ADMINISTRATION**).

The primary determinant of carboplatin injection clearance is glomerular filtration rate (GFR) and this parameter of renal function is often decreased in elderly patients. Dosing formulas incorporating estimates of GFR (see **DOSAGE and ADMINISTRATION**) to provide predictable carboplatin injection plasma AUCs should be used in elderly patients to minimize the risk of toxicity.

CLINICAL STUDIES

Use with Cyclophosphamide for Initial Treatment of Ovarian Cancer

In two prospectively randomized, controlled studies conducted by the National Cancer Institute of Canada, Clinical Trials Group (NCIC) and the Southwest Oncology Group (SWOG), 789 chemotherapy naive patients with advanced ovarian cancer were treated with carboplatin, USP or cisplatin, both in combination with cyclophosphamide every 28 days for 6 courses before surgical reevaluation. The following results were obtained from both studies:

Comparative Efficacy

Overview of Pivotal Trials

	NCIC	SWOG
Number of patients randomized	447	342
Median age (years)	60	62
Dose of cisplatin	75 mg/m2	100 mg/m^2
Dose of carboplatin, USP	300 mg/m2	100 mg/m2
Dose of cyclophosphamide	600 mg/m2	100 mg/m2
Residual tumor <2 cm (number of patients)	39% (174/342)	14% (49/342)

Clinical Response in Measurable Disease Patients

	NCIC	SWOG
Carboplatin, USP (number of patients)	60% (48/80)	58% (48/83)
Cisplatin (number of patients)	58% (49/85)	43% (33/76)
95% C.I. of difference (Carboplatin, USP - Cisplatin)	(-13.9%, 18.6%)	(-2.3%, 31.1%)

Pathologic Complete Response*

	NCIC	SWOG
Carboplatin, USP (number of patients)	11%	10%
Carbopianis, OSP (number of patients)	(24/224)	(17/171)
Cisplatin (number of patients)	15%	10%
Cispiduii (number or padens)	(33/223)	(17/171)
95% C.I. of difference (Carboplatin, USP - Cisplatin)	(-10.7%,	(-6.9%,
	2.5%)	6.9%)

 ^{* 114} Carboplatin, USP and 109 Cisplatin patients did not undergo second look surgery in NCIC study

Progression-Free Survival (PFS)

	NCIC	SWOG
Median		
Carboplatin, USP	59 weeks	49 weeks
Cisplatin	61 weeks	47 weeks
2-year PFS*		
Carboplatin, USP	31%	21%
Cisplatin	31%	21%

 $^{90\} Carboplatin,\ USP$ and $106\ Cisplatin\ patients\ did\ not\ undergo\ second\ look\ surgery\ in\ SWOG\ study$

95% C.I. of difference (Carboplatin, USP -Cisplatin)	(-9.3, 8.7)	(-9.0, 9.4)
3-year PFS*		
Carboplatin, USP	19%	8%
Cisplatin	23%	14%
95% C.I. of difference (Carboplatin, USP-Cisplatin)	(-11.5, 4.5)	(-14.1, 0.3)
Hazard Ratio [†]	1.10	1.02
95% C.I. (Carboplatin, USP-Cisplatin)	(0.89, 1.35)	(0.81, 1.29)

^{*} Kaplan-Meier Estimates

Survival

NCIC	SWOG
110 weeks	86 weeks
99 weeks	79 weeks
51.90%	40.20%
48.40%	39.00%
(-6.2, 13.2)	(-9.8, 12.2)
34.60%	18.30%
33.10%	24.90%
(-7.7, 10.7)	(-15.9, 2.7)
0.98	1.01
(0.78, 1.23)	(0.78, 1.30)
	110 weeks 99 weeks 51.90% 48.40% (-6.2, 13.2) 34.60% 33.10% (-7.7, 10.7) 0.98

^{*} Kaplan-Meier Estimates

Comparative Toxicity

The pattern of toxicity exerted by the carboplatin, USP-containing regimen was significantly different from that of the cisplatin-containing combinations. Differences between the two studies may be explained by different cisplatin dosages and by different supportive care.

The carboplatin, USP-containing regimen induced significantly more thrombocytopenia and, in one study, significantly more leukopenia and more need for transfusional support. The cisplatincontaining regimen produced significantly more anemia in one study. However, no significant differences occurred in incidences of infections and hemorrhagic episodes.

Non-hematologic toxicities (emesis, neurotoxicity, ototoxicity, renal toxicity, hypomagnesemia, and alopecia) were significantly more frequent in the cisplatin-containing arms.

ADVERSE EXPERIENCES IN PATIENTS WITH OVARIAN CANCER NCIC STUDY

Bone Marrow		Carboplatin USP Arm Percent*	Cisplatin Arm Percent*	P- Values [†]
Thrombocytopenia	<100,000/mm ³	70	29	< 0.001
<50,000/mm ³	41	6	0.001	
Neutropenia	<2,000 cells/mm ³	97	96	ns
<1,000 cells/mm ³	81	79	ns	
Leukopenia	<4,000 cells/mm ³	98	97	ns
<2,000 cells/mm ³	68	52	0.001	
Anemia	<11 g/dL	91	91	ns
<18 g/dL	18	12	ns	
Infections		14	12	ns
Bleeding		10	4	ns
Transfusions		42	31	0.018
Castrointestinal				

Gas trointes tinal

Unrelated deaths occurring in the absence of progression were counted as events (progression) in this analysis.

[†] Analysis adjusted for factors found to be of prognostic significance were consistent with unadjusted analysis.

Unrelated deaths occurring in the absence of progression were counted as events (progression) in this analysis.

[†] Analysis adjusted for factors found to be of prognostic significance were consistent with unadjusted analysis.

Nausea and vomiting	93	98	0.010
Vomiting	84	97	< 0.001
Other GI side effects	50	62	0.013
Neurologic			
Peripheral neuropathies	16	42	< 0.001
Ototoxicity	13	33	< 0.001
Other sensory side effects	6	10	ns
Central neurotoxicity	28	40	0.009
Renal			
Serum creatinine elevations	5	13	< 0.001
Blood urea elevations	17	31	-
Hepatic			
Bilirubin elevations	5	3	0.006
SGOT elevations	17	13	< 0.001
Alkaline phosphatase elevations	-	-	
Electrolytes loss			
Sodium	10	20	0.005
Potassium	16	22	ns
Calcium	16	19	ns
Magnesium	63	88	< 0.001
Other side effects			
Pain	36	37	ns
Asthenia	40	33	ns
Cardiovascular	15	19	ns
Respiratory	8	9	ns
Allergic	12	9	ns
Genitourinary	10	10	ns
Alopecia [‡]	50	62	0.017
Mucositis	10	9	ns
* * 7 7 1 1 1 1 1 1 1 1 1 1 1 1 1 1 1 1			

ADVERSE EXPERIENCES IN PATIENTS WITH OVARIAN CANCER SWOG STUDY

Bone Marrow		Carboplatin USP Arm Percent *	Cisplatin Arm Percent*	P- Values †
Thrombocytopenia	<100,000/mm ³	59	35	< 0.001
<50,000/mm ³	22	110.006	0.006	
Neutropenia	<2,000 cells/mm ³	95	97	ns
<1,000 cells/mm ³	84	78	ns	
Leukopenia	<4,000 cells/mm ³	97	97	ns
<2,000 cells/mm ³	76	67	ns	
Anemia	<11 g/dL	88	87	ns
<18 g/dL	8	24	< 0.001	
Infections		18	21	ns
Bleeding		6	4	ns
Transfusions		25	33	ns
Gas trointes tinal				
Nausea and vomiting		94	96	ns
Vomiting		52	91	0.0007
Other GI side effects		40	48	
Neurologic				
Peripheral neuropathies		13	28	0.001
Ototoxicity		12	30	< 0.001
Other sensory side effects		4	6	ns

^{*} Values are in percent of evaluable patients

† ns=not significant, p>0.05

‡ May have been affected by
cyclophosphamide dosage delivered

Central neurotoxicity	23	29	ns
Renal			
Serum creatinine elevations	7	38	< 0.001
Blood urea elevations	-	-	-
Hepatic			
Bilirubin elevations	5	3	ns
SGOT elevations	23	16	ns
Alkaline phosphatase elevations	29	20	ns
Electrolytes loss			
Sodium	-	-	-
Potassium	-	-	-
Calcium	-	-	-
Magnesium	58	77	< 0.001
Other side effects			
Pain	54	52	ns
Asthenia	43	46	ns
Cardiovascular	23	30	ns
Respiratory	12	11	ns
Allergic	10	11	ns
Genitourinary	11	13	ns
Alopecia [‡]	43	57	0.009
Mucositis	6	11	ns

^{*} Values are in percent of evaluable patients

Use as a Single Agent for Secondary Treatment of Advanced Ovarian Cancer

In two prospective, randomized controlled studies in patients with advanced ovarian cancer previously treated with chemotherapy, carboplatin, USP achieved six clinical complete responses in 47 patients. The duration of these responses ranged from 45 to 71 + weeks.

INDICATIONS

Initial Treatment of Advanced Ovarian Carcinoma

Carboplatin injection is indicated for the initial treatment of advanced ovarian carcinoma in established combination with other approved chemotherapeutic agents. One established combination regimen consists of carboplatin injection and cyclophosphamide. Two randomized controlled studies conducted by the NCIC and SWOG with carboplatin, USP vs. cisplatin, both in combination with cyclophosphamide, have demonstrated equivalent overall survival between the two groups (see **CLINICAL STUDIES**).

There is limited statistical power to demonstrate equivalence in overall pathologic complete response rates and long term survival (\geq 3 years) because of the small number of patients with these outcomes: the small number of patients with residual tumor < 2 cm after initial surgery also limits the statistical power to demonstrate equivalence in this subgroup.

Secondary Treatment of Advanced Ovarian Carcinoma

Carboplatin injection is indicated for the palliative treatment of patients with ovarian carcinoma recurrent after prior chemotherapy, including patients who have been previously treated with cisplatin.

Within the group of patients previously treated with cisplatin, those who have developed progressive disease while receiving cisplatin therapy may have a decreased response rate.

CONTRAINDICATIONS

Carboplatin injection is contraindicated in patients with a history of severe allergic reactions to cisplatin or other platinum-containing compounds, or mannitol.

Carboplatin injection should not be employed in patients with severe bone marrow depression or significant bleeding.

WARNINGS

[†] ns=not significant, p>0.05

[‡] May have been affected by cyclophosphamide dosage delivered

Bone marrow suppression (leukopenia, neutropenia, and thrombocytopenia) is dose-dependent and is also the dose-limiting toxicity. Peripheral blood counts should be frequently monitored during carboplatin injection treatment and, when appropriate, until recovery is achieved. Median nadir occurs at day 21 in patients receiving single-agent carboplatin, USP. In general, single intermittent courses of carboplatin injection should not be repeated until leukocyte, neutrophil, and platelet counts have recovered.

Since anemia is cumulative, transfusions may be needed during treatment with carboplatin injection, particularly in patients receiving prolonged therapy.

Bone marrow suppression is increased in patients who have received prior therapy, especially regimens including cisplatin. Marrow suppression is also increased in patients with impaired kidney function. Initial carboplatin injection dosages in these patients should be appropriately reduced (see **DOSAGE AND ADMINISTRATION**) and blood counts should be carefully monitored between courses. The use of carboplatin injection in combination with other bone marrow suppressing therapies must be carefully managed with respect to dosage and timing in order to minimize additive effects.

Carboplatin, USP has limited nephrotoxic potential, but concomitant treatment with aminoglycosides has resulted in increased renal and/or audiologic toxicity, and caution must be exercised when a patient receives both drugs. Clinically significant hearing loss has been reported to occur in pediatric patients when carboplatin USP was administered at higher than recommended doses in combination with other ototoxic agents.

Carboplatin, USP can induce emesis, which can be more severe in patients previously receiving emetogenic therapy. The incidence and intensity of emesis have been reduced by using premedication with antiemetics. Although no conclusive efficacy data exist with the following schedules of Carboplatin injection, lengthening the duration of single intravenous administration to 24 hours or dividing the total dose over five consecutive daily pulse doses has resulted in reduced emesis.

Although peripheral neurotoxicity is infrequent, its incidence is increased in patients older than 65 years and in patients previously treated with cisplatin. Pre-existing cisplatin-induced neurotoxicity does not worsen in about 70% of the patients receiving carboplatin, USP as secondary treatment.

Loss of vision, which can be complete for light and colors, has been reported after the use of carboplatin, USP with doses higher than those recommended in the package insert. Vision appears to recover totally or to a significant extent within weeks of stopping these high doses.

As in the case of other platinum-coordination compounds, allergic reactions to carboplatin, USP have been reported. These may occur within minutes of administration and should be managed with appropriate supportive therapy. There is increased risk of allergic reactions including anaphylaxis in patients previously exposed to platinum therapy (see **CONTRAINDICATIONS** and **ADVERSE REACTIONS**: **Allergic Reactions**).

High dosages of carboplatin, USP (more than four times the recommended dose) have resulted in severe abnormalities of liver function tests.

Carboplatin injection may cause fetal harm when administered to a pregnant woman. Carboplatin, USP has been shown to be embryotoxic and teratogenic in rats. There are no adequate and well-controlled studies in pregnant women. If this drug is used during pregnancy, or if the patient becomes pregnant while receiving this drug, the patient should be apprised of the potential hazard to the fetus. Women of childbearing potential should be advised to avoid becoming pregnant.

PRECAUTIONS

General

Needles or intravenous administration sets containing aluminum parts that may come in contact with carboplatin injection should not be used for the preparation or administration of the drug. Aluminum can react with carboplatin, USP causing precipitate formation and loss of potency.

Pediatric Use

Safety and effectiveness in pediatric patients have not been established (see **WARNINGS**, "audiologic toxicity").

Geriatric Use

Of the 789 patients in initial treatment combination therapy studies (NCIC and SWOG), 395 patients were treated with carboplatin, USP in combination with cyclophosphamide. Of these, 141 were over 65 years of age and 22 were 75 years or older. In these trials, age was not a prognostic factor for survival. In terms of safety, elderly patients treated with carboplatin, USP were more likely to develop severe thrombocytopenia than younger patients. In a combined database of 1942 patients (414 were \geq 65 years of age) that received single agent carboplatin, USP for different tumor types, a similar incidence of adverse events was seen in patients 65 years and older and in patients less than 65. Other reported

clinical experience has not identified differences in responses between elderly and younger patients, but greater sensitivity of some older individuals cannot be ruled out. Because renal function is often decreased in the elderly, renal function should be considered in the selection of carboplatin injection dosage (see **DOSAGE AND ADMINISTRATION**).

Drug Interactions

The renal effects of nephrotoxic compounds may be potentiated by carboplatin injection.

Carcinogenesis, Mutagenesis, Impairment of Fertility

The carcinogenic potential of carboplatin, USP has not been studied, but compounds with similar mechanisms of action and mutagenicity profiles have been reported to be carcinogenic. Carboplatin, USP has been shown to be mutagenic both in vitro and in vivo. It has also been shown to be embryotoxic and teratogenic in rats receiving the drug during organogenesis. Secondary malignancies have been reported in association with multi-drug therapy.

Pregnancy

Pregnancy Category D see WARNINGS.

Nursing Mothers

It is not known whether carboplatin, USP is excreted in human milk. Because there is a possibility of toxicity in nursing infants secondary to carboplatin injection treatment of the mother, it is recommended that breastfeeding be discontinued if the mother is treated with carboplatin injection.

Pediatric Use

Safety and effectiveness in pediatric patients have not been established (see WARNINGS, "audiologic toxicity").

Geriatric Use

Of the 789 patients in initial treatment combination therapy studies (NCIC and SWOG), 395 patients were treated with carboplatin, USP in combination with cyclophosphamide. Of these, 141 were over 65 years of age and 22 were 75 years or older. In these trials, age was not a prognostic factor for survival. In terms of safety, elderly patients treated with carboplatin USP were more likely to develop severe thrombocytopenia than younger patients. In a combined database of 1942 patients (414 were ≥ 65 years of age) that received single agent carboplatin, USP for different tumor types, a similar incidence of adverse events was seen in patients 65 years and older and in patients less than 65. Other reported clinical experience has not identified differences in responses between elderly and younger patients, but greater sensitivity of some older individuals cannot be ruled out. Because renal function is often decreased in the elderly, renal function should be considered in the selection of carboplatin injection dosage (see **DOSAGE AND ADMINISTRATION**).

ADVERSE REACTIONS

For a comparison of toxicities when carboplatin, USP or cisplatin was given in combination with cyclophosphamide, see **CLINICAL STUDIES**, Use with Cyclophosphamide for Initial Treatment of Ovarian Cancer, Comparative Toxicity.

ADVERSE EXPERIENCES IN PATIENTS WITH OVARIAN CANCER

Bone Marrow		First Line Combination Therapy*	Second Line Single Agent Therapy [†] Percent
Thrombocytopenia	<100,000/mm ³	66	62
<50,000 /mm ³	33	35	
Neutropenia	<2,000 cells/mm ³	96	67
<1,000 cells/mm ³	82	21	
Leukopenia	<4,000 cells/mm ³	97	85

<2,000 cells/mm ³	71	26	
Anemia	<11 g/dL	90	90
<8 g/dL	14	21	
Infections		16	5
Bleeding		8	5
Transfusions		35	44
Gastrointestinal			
Nausea and vomiting		93	92
Vomiting		83	81
Other GI side effects		46	21
Neurologic			
Peripheral neuropathies		15	6
Ototoxicity		12	1
Other sensory side effects		5	1
Central neurotoxicity		26	5
Renal			
Serum creatinine elevations		6	10
Blood urea elevations		17	22
Hepatic			
Bilirubin elevations		5	5
SGOT elevations		20	19
Alkaline phosphatase			
elevations		29	37
Electrolytes loss			
Sodium		10	47
Potassium		16	28
Calcium		16	31
Magnesium		61	43
Other side effects			
Pain		44	23
Asthenia		41	11
Cardiovascular		19	6
Respiratory		10	6
Allergic		11	2
Genitourinary		10	2
Alopecia +		49	2
Mucositis		8	1

Guse with Cyclophosphamide for Initial Treatment of Ovarian Cancer: Data are based on the experience of 393 patients with ovarian cancer (regardless of baseline status) who received initial combination therapy with carboplatin, USP and cyclophosphamide in two randomized controlled studies conducted by SWOG and NCIC (see CLINICAL STUDIES).

Single Agent Use for the Secondary Treatment of Ovarian Cancer: Data are based on the experience of 553 patients with previously treated ovarian carcinoma (regardless of baseline status) who received single-agent carboplatin, USP.

Hematologic Toxicity

Bone marrow suppression is the dose-limiting toxicity of carboplatin injection. Thrombocytopenia with platelet counts below 50,000/mm³ occurs in 25% of the patients (35% of pretreated ovarian cancer

patients); neutropenia with granulocyte counts below 1,000/mm3 occurs in 16% of the patients (21% of pretreated ovarian cancer patients); leukopenia with WBC counts below 2,000/mm³ occurs in 15% of the patients (26% of pretreated ovarian cancer patients). The nadir usually occurs about day 21 in patients receiving single-agent therapy. By day 28, 90% of patients have platelet counts above 100,000/mm³; 74% have neutrophil counts above 2,000/mm³; 67% have leukocyte counts above 4,000/mm³.

Marrow suppression is usually more severe in patients with impaired kidney function. Patients with poor performance status have also experienced a higher incidence of severe leukopenia and thrombocytopenia.

The hematologic effects, although usually reversible, have resulted in infectious or hemorrhagic complications in 5% of the patients treated with carboplatin, USP, with drug related death occurring in less than 1% of the patients. Fever has also been reported in patients with neutropenia.

Anemia with hemoglobin less than 11 g/dL has been observed in 71% of the patients who started therapy with a baseline above that value. The incidence of anemia increases with increasing exposure to carboplatin injection. Transfusions have been administered to 26% of the patients treated with carboplatin, USP (44% of previously treated ovarian cancer patients).

Bone marrow depression may be more severe when carboplatin injection is combined with other bone marrow suppressing drugs or with radiotherapy.

Gas trointes tinal Toxicity

Vomiting occurs in 65% of the patients (81% of previously treated ovarian cancer patients) and in about one-third of these patients it is severe. Carboplatin, USP, as a single agent or in combination, is significantly less emetogenic than cisplatin; however, patients previously treated with emetogenic agents, especially cisplatin, appear to be more prone to vomiting. Nausea alone occurs in an additional 10% to 15% of patients. Both nausea and vomiting usually cease within 24 hours of treatment and are often responsive to antiemetic measures. Although no conclusive efficacy data exist with the following schedules, prolonged administration of carboplatin, USP, either by continuous 24-hour infusion or by daily pulse doses given for 5 consecutive days, was associated with less severe vomiting than the single-dose intermittent schedule. Emesis was increased when carboplatin, USP was used in combination with other emetogenic compounds. Other gastrointestinal effects observed frequently were pain, in 17% of the patients; diarrhea, in 6%; and constipation, also in 6%.

Neurologic Toxicity

Peripheral neuropathies have been observed in 4% of the patients receiving carboplatin, USP (6% of pretreated ovarian cancer patients) with mild paresthesias occurring most frequently. Carboplatin, USP therapy produces significantly fewer and less severe neurologic side effects than does therapy with cisplatin. However, patients older than 65 years and/or previously treated with cisplatin appear to have an increased risk (10%) for peripheral neuropathies. In 70% of the patients with pre-existing cisplatin-induced peripheral neurotoxicity, there was no worsening of symptoms during therapy with carboplatin, USP. Clinical ototoxicity and other sensory abnormalities such as visual disturbances and change in taste have been reported in only 1% of the patients. Central nervous system symptoms have been reported in 5% of the patients and appear to be most often related to the use of antiemetics.

Although the overall incidence of peripheral neurologic side effects induced by carboplatin, USP is low, prolonged treatment, particularly in cisplatin-pretreated patients, may result in cumulative neurotoxicity.

Nephrotoxicity

Development of abnormal renal function test results is uncommon, despite the fact that carboplatin, USP, unlike cisplatin, has usually been administered without high-volume fluid hydration and/or forced diuresis. The incidences of abnormal renal function tests reported are 6% for serum creatinine and 14% for blood urea nitrogen (10% and 22%, respectively, in pretreated ovarian cancer patients). Most of these reported abnormalities have been mild and about one-half of them were reversible.

Creatinine clearance has proven to be the most sensitive measure of kidney function in patients receiving carboplatin, USP, and it appears to be the most useful test for correlating drug clearance and bone marrow suppression. Twenty-seven percent of the patients who had a baseline value of 60 mL/min or more demonstrated a reduction below this value during carboplatin, USP therapy.

Hepatic Toxicity

The incidences of abnormal liver function tests in patients with normal baseline values were reported as follows: total bilirubin, 5%; SGOT, 15%; and alkaline phosphatase, 24%; (5%, 19%, and 37%, respectively, in pretreated ovarian cancer patients). These abnormalities have generally been mild and reversible in about one-half of the cases, although the role of metastatic tumor in the liver may complicate the assessment in many patients. In a limited series of patients receiving very high dosages of carboplatin, USP and autologous bone marrow transplantation, severe abnormalities of liver function

tests were reported.

Electrolyte Changes

The incidences of abnormally decreased serum electrolyte values reported were as follows: sodium, 29%; potassium, 20%; calcium, 22%; and magnesium, 29%; (47%, 28%, 31%, and 43%, respectively, in pretreated ovarian cancer patients). Electrolyte supplementation was not routinely administered concomitantly with carboplatin, USP, and these electrolyte abnormalities were rarely associated with symptoms.

Allergic Reactions

Hypersensitivity to carboplatin, USP has been reported in 2% of the patients. These allergic reactions have been similar in nature and severity to those reported with other platinum-containing compounds, i.e., rash, urticaria, erythema, pruritus, and rarely bronchospasm and hypotension. Anaphylactic reactions have been reported as part of postmarketing surveillance (see WARNINGS). These reactions have been successfully managed with standard epinephrine, corticosteroid, and antihistamine therapy.

Injection Site Reactions

Injection site reactions, including redness, swelling, and pain, have been reported during postmarketing surveillance. Necrosis associated with extravasation has also been reported.

Other Events

Pain and asthenia were the most frequently reported miscellaneous adverse effects; their relationship to the tumor and to anemia was likely. Alopecia was reported (3%). Cardiovascular, respiratory, genitourinary, and mucosal side effects have occurred in 6% or less of the patients. Cardiovascular events (cardiac failure, embolism, cerebrovascular accidents) were fatal in less than 1% of the patients and did not appear to be related to chemotherapy. Cancer-associated hemolytic uremic syndrome has been reported rarely.

Malaise, anorexia, hypertension, dehydration, and stomatitis have been reported as part of postmarketing surveillance.

OVERDOSAGE

There is no known antidote for carboplatin injection overdosage. The anticipated complications of overdosage would be secondary to bone marrow suppression and/or hepatic toxicity.

DOSAGE AND ADMINISTRATION

NOTE: Aluminum reacts with carboplatin, USP causing precipitate formation and loss of potency, therefore, needles or intravenous sets containing aluminum parts that may come in contact with the drug must not be used for the preparation or administration of carboplatin injection.

Single Agent Therapy

Carboplatin injection as a single agent, has been shown to be effective in patients with recurrent ovarian carcinoma at a dosage of 360 mg/m^2 IV on day 1 every 4 weeks (alternatively see FORMULA DOSING). In general, however, single intermittent courses of carboplatin injection should not be repeated until the neutrophil count is at least 2,000 and the platelet count is at least 100,000.

Combination Therapy with Cyclophosphamide

In the chemotherapy of advanced ovarian cancer, an effective combination for previously untreated patients consists of:

Carboplatin injection300 mg/m² IV on day 1 every 4 weeks for 6 cycles (alternatively see FORMULA DOSING).

Cyclophosphamide600 mg/m² IV on day 1 every 4 weeks for 6 cycles. For directions regarding the use and administration of cyclophosphamide, please refer to its package insert (see CLINICAL STUDIES).

Intermittent courses of carboplatin injection in combination with cyclophosphamide should not be repeated until the neutrophil count is at least 2,000 and the platelet count is at least 100,000.

Dose Adjustment Recommendations

Pretreatment platelet count and performance status are important prognostic factors for severity of myelosuppression in previously treated patients.

The suggested dose adjustments for single agent or combination therapy shown in the table below is modified from controlled trials in previously treated and untreated patients with ovarian carcinoma. Blood counts were done weekly, and the recommendations are based on the lowest post-treatment

platelet or neutrophil value.

Platelets		Adjusted Dose* (From Prior Course)
>100,000	>2,000	125%
50100,000 <50,000	5002,000 <500	No Adjustment 75%

Percentages apply to carboplatin injection as a single agent or to both carboplatin injection and cyclophosphamide in combination. In the controlled studies, dosages were also adjusted at a lower level (50% to 60%) for severe myelosuppression. Escalations above 125% were not recommended for these studies

Carboplatin injection is usually administered by an infusion lasting 15 minutes or longer. No pre- or post-treatment hydration or forced diuresis is required.

Patients with Impaired Kidney Function

Patients with creatinine clearance values below 60 mL/min are at increased risk of severe bone marrow suppression. In renally-impaired patients who received single-agent carboplatin, USP therapy, the incidence of severe leukopenia, neutropenia, or thrombocytopenia has been about 25% when the dosage modifications in the table below have been used

Baseline Creatinine Clearance	Recommended Dose on Day 1
4159 mL/min	250 mg/m ²
1640 mL/min	200 mg/m ²

The data available for patients with severely impaired kidney function (creatinine clearance below 15 mL/min) are too limited to permit a recommendation for treatment.

These dosing recommendations apply to the initial course of treatment. Subsequent dosages should be adjusted according to the patients tolerance based on the degree of bone marrow suppression.

Formula Dosing

Another approach for determining the initial dose of carboplatin injection is the use of mathematical formulae, which are based on a patient's pre-existing renal function or renal function and desired platelet nadir. Renal excretion is the major route of elimination for carboplatin, USP (see CLINICAL PHARMACOLOGY). The use of dosing formulae, as compared to empirical dose calculation based on body surface area, allows compensation for patient variations in pretreatment renal function that might otherwise result in either underdosing (in patients with above average renal function) or overdosing (in patients with impaired renal function).

A simple formula for calculating dosage, based upon a patient's glomerular filtration rate (GFR in mL/min) and carboplatin injection target area under the concentration versus time curve (AUC in mg/mL·min), has been proposed by Calvert. In these studies, GFR was measured by 51 Cr-EDTA clearance.

CALVERT FORMULA FOR CARBOPLATIN, USP DOSING

Total Dose (mg)= (target AUC) X (GFR + 25)

Note: With the Calvert formula, the total dose of carboplatin injection calculated in mg, not mg/m2.

The target AUC of 4 mg/mL·min to 6 mg/mL·min using single-agent carboplatin, USP appears to provide the most appropriate dose range in previously treated patients. This study also showed a trend between the AUC of single-agent carboplatin, USP administered to previously treated patients and the likelihood of developing toxicity.

	Treated Patients	Gr 3 or Gr 4 Leukopenia
4 to 5	16%	13%
6 to 7	33%	34%

Geriatric Dosing

Because renal function is often decreased in elderly patients, formula dosing of carboplatin injection based on estimates of GFR should be used in elderly patients to provide predictable plasma carboplatin injection AUCs and thereby minimize the risk of toxicity.

PREPARATION OF INTRAVENOUS SOLUTIONS

Carboplatin injection is a premixed aqueous solution of 10 mg/mL carboplatin.

Carboplatin aqueous solution can be further diluted to concentrations as low as 0.5 mg/mL with 5% Dextrose in Water (D5W) or 0.9% Sodium Chloride Injection, USP.

When prepared as directed, carboplatin aqueous solutions are stable for 8 hours at room temperature (25°C). Since no antibacterial preservative is contained in the formulation, it is recommended that carboplatin aqueous solutions be discarded 8 hours after dilution.

HOW SUPPLIED

Each mL of carboplatin injection contains 10 mg of carboplatin, USP in water for injection and is available as follows:

NDC 57277-105-05 50 mg/5 mL vials (with blue flip-off seals), individually cartoned.

NDC 57277-106-15 150 mg/15 mL vials (with royal blue flip-off seals), individually cartoned.

NDC 57277-107-45 450 mg/45 mL vials (with yellow flip-off seals), individually cartoned.

STORAGE

Unopened vials of carboplatin injection are stable to the date indicated on the package when stored at 20°-25° C (68°t o 77° F); [see USP Controlled Room Temperature].

PROTECT FROM LIGHT.

Carboplatin injection multidose vials maintain microbial, chemical, and physical stability for up to 14 days at 25°C following multiple needle entries.

Parenteral drug products should be inspected visually for particulate matter and discoloration prior to administration. Solutions for infusion should be discarded 8 hours after preparation.

HANDLING AND DISPOSAL

Caution should be exercised in handling and preparing carboplatin injection. Several guidelines on this subject have been published. 1-4

To minimize the risk of dermal exposure, always wear impervious gloves when handling vials containing carboplatin injection. If carboplatin injection contacts the skin, immediately wash the skin thoroughly with soap and water. If carboplatin injection contacts mucous membranes, the membranes should be flushed immediately and thoroughly with water. More information is available in the references listed below.

REFERENCES

1. NIOSH Alert: Preventing occupational exposures to antineoplastic and other hazardous drugs in healthcare settings. 2004. U.S. Department of Health and Human Services, Public Health Service, Centers for Disease Control and Prevention, National Institute for Occupational Safety and Health, DHHS (NIOSH) Publication No. 2004-165.

2. OSHA Technical Manual, TED 1-0.15A, Section VI: Chapter 2. Controlling occupational exposure

- 3. AmericanSocietyofHealth-SystemPharmacists. ASHPguidelinesonhandlinghazardousdrugs. Am J Health-Syst Pharm. 2006;63:1172-1193.
- 4. Polovich M, White JM, Kelleher LO, eds. 2005. Chemotherapy and biotherapy guidelines and recommendations for practice. 2nd ed. Pittsburgh, PA: Oncology Nursing Society.

Revision: 1st Revision, March 2016

Manufactured in India by: Alidac Pharmaceuticals Limited Ahmedabad, Gujurat Mfg. Lic. No. G/28/1304

Manufactured for: Sanja Pharmaceuticals Company Peachtree Corners, GA 30092, USA

PATIENT INFORMATION

Patient Information
CARBOplatin
(kar boe pla tin)

Injection Rx only

Dead distriction to Contract Caller

Read this entire leaflet carefully. Keep it for future reference.

This information will help you learn more about carboplatin. It cannot, however, cover all the possible warnings or side effects relating to carboplatin, and it does not list all of the benefits and risks of carboplatin. Your doctor should always be your first choice for detailed information about your medical condition and your treatment. Be sure to ask your doctor about any questions you may have.

What is cancer?

Under normal conditions, the cells in your body divide and grow in an orderly, controlled fashion. Cell division and growth are necessary for the human body to perform its functions and to repair itself. Cancer cells are different from normal cells because they are not able to control their own growth. The reasons for this abnormal growth are not yet fully understood.

A tumor is a mass of unhealthy cells that are dividing and growing fast and in an uncontrolled way. When a tumor invades surrounding healthy body tissue it is known as a malignant tumor. A malignant tumor can spread (metastasize) from its original location to other parts of the body.

What is carboplatin?

Carboplatin is a medicine that is used to treat cancer of the ovaries. It acts by interfering with the division of rapidly multiplying cells, particularly cancer cells.

Who should not take carboplatin?

Treatment with carboplatin is not recommended if you:

- are allergic to carboplatin or other platinum-containing products, or to mannitol;
- have a weakened blood-forming system (bone marrow depression) or significant bleeding;
- are pregnant, intend to become pregnant, or are breastfeeding a baby.

How is carboplatin used?

Only a professional experienced in the use of cancer drugs should give you this medication. Carboplatin is given by dripping the medicine slowly and directly into a vein (intravenous infusion) for 15 minutes or longer. Your doctor will determine the dose of carboplatin for you based on your weight, height, and kidney function. Carboplatin may be given alone or with other drugs. Treatment is usually repeated every four weeks for a number of cycles.

Before and after carboplatin treatment, your doctor may give you medication to lessen the nausea and vomiting associated with this cancer treatment

What should you tell your doctor before starting treatment with carboplatin?

Discuss the benefits and risks of carboplatin with your doctor before beginning treatment.

Be sure to inform your doctor:

- If you are allergic to carboplatin or other platinum-containing products, or to mannitol;
- If you are or intend to become pregnant, since carboplatin may harm the developing fetus. It

is important to use effective birth control while you are being treated with carboplatin.

- If you are breastfeeding, since nursing infants may be exposed to carboplatin in this way;
 - If you are taking other medicines, including all prescription and non-prescription (over-the counter) drugs, since carboplatin may affect the action of other medicines;
 - If you have any other medical problems, especially chicken pox (including recent exposure to adults or children with chicken pox), shingles, hearing problems, infection, or kidney disease, since treatment with carboplatin increases the risk and severity of these conditions.

What should I avoid while taking carboplatin?

If you are pregnant or think you might be pregnant, or if you are breastfeeding, let your doctor know right away. Carboplatin may harm your developing fetus or breastfeeding baby. If you are a woman of childbearing age, you should use birth control to avoid getting pregnant while you are taking carboplatin.

You should avoid contact with adults and children who have infections, and tell your doctor right away if you show signs of infection such as cough, fever, and/or chills. Also, while you are being treated with carboplatin or after you stop treatment, first check with your doctor **before** getting any immunizations (vaccinations). Avoid contact with adults or children who have received oral polio vaccine since they can pass the polio virus to you.

What are the possible side effects of carboplatin?

Carboplatin may cause unwanted effects, particularly because carboplatin interferes with the growth of normal cells as well as cancer cells. For example, the occurrence of another cancer (secondary malignancy) has been reported in patients receiving cancer chemotherapy with multiple drugs. It is not always possible to tell whether such effects are caused by carboplatin, another drug you may be taking, or your illness. Because some of these effects may be serious, you will need close medical supervision during treatment with carboplatin.

The most serious side effects of carboplatin are:

- bleeding and reduced blood cells, including reduced red blood cells (anemia) and platelets (needed for proper blood clotting), which may be severe enough to require blood transfusion. You should tell your doctor right away if you notice any unusual bruising or bleeding, including black tarry stools or blood in the urine.
- **infection** carboplatin can temporarily lower the number of white blood cells in your blood, increasing the risk of infection;
- **life-threatening allergic reaction** during and after treatment the doctor or nurse will observe you carefully for signs of allergic reaction;
- kidney and liver problems;
- loss of hearing or ringing in the ears;

Contact your doctor right away if you experience any of these effects, or notice effects that worry you or are troublesome.

Of the less serious side effects associated with carboplatin treatment, the most common are nausea, vomiting, diarrhea, loss of appetite, hair loss and numbness, tingling, burning, or pain in the hands and fact

This medicine was prescribed for your particular condition. It must be given under close medical supervision by a doctor trained in the use of drugs for the treatment of cancer.

This summary does not include everything there is to know about carboplatin. Medicines are sometimes prescribed for purposes other than those listed in patient leaflets. If you have questions or concerns, or want more information about carboplatin, your physician and pharmacist have the complete prescribing information upon which this information is based. You may want to read it and discuss it with your doctor. Remember, no written summary can replace careful discussion with your doctor.

Revision: 1st Revision, March 2016

Manufactured in India by:

Alidac Pharmaceuticals Limited

Ahmedabad, Gujurat

Mfg. Lic. No. G/28/1304

Manufactured for:

Sanja Pharmaceuticals Company Peachtree Corners, GA 30092, USA

PRINCIPAL DISPLAY PANEL

CARBOplatin Injection 50 mg/5 mL Multi-Dose Vial Carton Text NDC 57277-105-05

CARBOplatin Injection


50 mg/5 mL (10 mg/mL)

Sterile, Aqueous Solution For Intravenous Use 5 mL Multi-Dose Vial

Cytotoxic Agent Rx Only

PHARMACIST: PLEASE DISPENSE WITH ATTACHED PATIENT INFORMATION LEAFLET





PRINCIPAL DISPLAY PANEL

CARBOplatin Injection 150 mg/15 mL Multi-Dose Vial Carton Text NDC 57277-106-15

CARBOplatin Injection

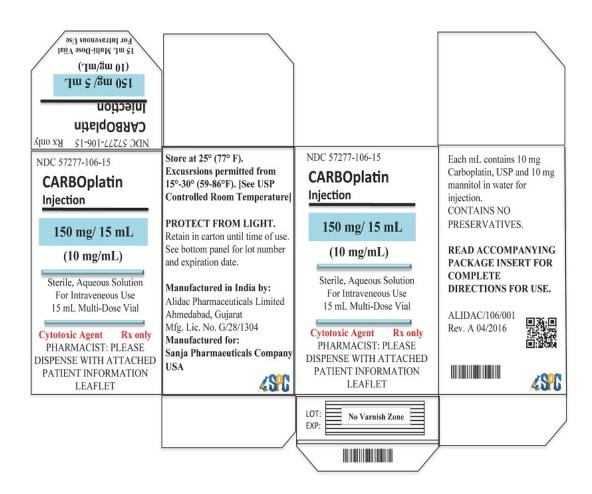
150 mg/15 mL (10 mg/mL)

Sterile, Aqueous Solution For Intravenous Use 15 mL Multi-Dose Vial

Cytotoxic Agent Rx Only

PHARMACIST: PLEASE DISPENSE WITH ATTACHED PATIENT INFORMATION LEAFLET





PRINCIPAL DISPLAY PANEL

CARBOplatin Injection 450 mg/45 mL Multi-Dose Vial Carton Text NDC 57277-107-45

CARBOplatin Injection


 $450~\text{mg}/45~\text{mL} \\ (10~\text{mg/mL})$

Sterile, Aqueous Solution For Intravenous Use 45 mL Multi-Dose Vial

Cytotoxic Agent Rx Only

PHARMACIST: PLEASE DISPENSE WITH ATTACHED PATIENT INFORMATION LEAFLET





CARBOPLATIN

carboplatin injection solution

Product Information

 Product Type
 HUMAN PRESCRIPTION DRUG
 Item Code (Source)
 NDC:57277-105

 Route of Administration
 INTRAVENOUS

Active Ingredient/Active Moiety

 Ingredient Name
 Basis of Strength
 Strength

 CARBO PLATIN (UNII: BG3F62OND5) (CARBOPLATIN - UNII:BG3F62OND5)
 CARBOPLATIN
 50 mg in 5 mL

Inactive Ingredients

Ingredient Name
Strength
MANNITOL (UNII: 30WL53L36A)
WATER (UNII: 059QF0K00R)

Packaging

# Item Code	Package Description	Marketing Start Date	Marketing End Date
1 NDC:57277-105- 05	1 in 1 CARTON	09/29/2016	
1	5~mL in $1~VIAL,~MULTI-DOSE;~Type~0:~Not~a~CombinationProduct$		

Marketing Information

Marketing Category	Application Number or Monograph Citation	Marketing Start Date	Marketing End Date
ANDA	ANDA205487	09/29/2016	

CARBOPLATIN

carboplatin injection solution

Product Information

 Product Type
 HUMAN PRESCRIPTION DRUG
 Item Code (Source)
 NDC:57277-106

Route of Administration INTRAVENOUS

Active Ingredient/Active Moiety

Ingredient Name
Basis of Strength
CARBO PLATIN (UNII: BG3F62OND5) (CARBOPLATIN - UNII:BG3F62OND5)
CARBOPLATIN (UNII: BG3F62OND5) (CARBOPLATIN - UNII:BG3F62OND5)

Inactive Ingredients

Ingredient Name Strength

MANNITOL (UNII: 30WL53L36A)

WATER (UNII: 059QF0KO0R)

Packaging

П						
	#	Item Code	Package Description	Marketing Start Date	Marketing End Date	
	1	NDC:57277-106- 15	1 in 1 CARTON	09/29/2016		
	1		5 mL in 1 VIAL, MULTI-DOSE; Type 0: Not a Combination Product			

Marketing Information

 Marketing Category
 Application Number or Monograph Citation
 Marketing Start Date
 Marketing End Date

 ANDA
 ANDA205487
 09/29/2016

CARBOPLATIN

carboplatin injection solution

D., a d., a4	T
Product	Information

 Product Type
 HUMAN PRESCRIPTION DRUG
 Item Code (Source)
 NDC:57277-107

 Route of Administration
 INTRAVENOUS

Active Ingredient/Active Moiety

Ingredient Name
Basis of Strength
CARBO PLATIN (UNII: BG3F62OND5) (CARBOPLATIN - UNII:BG3F62OND5)
CARBOPLATIN (UNII: BG3F62OND5) (CARBOPLATIN 450 mg in 5 mL

Inactive Ingredients

8	
Ingredient Name	Strength
MANNITOL (UNII: 3OWL53L36A)	
WATER (UNII: 059QF0KO0R)	

Packaging

#	Item Code	Package Description	Marketing Start Date	Marketing End Date	
1	NDC:57277-107- 45	1 in 1 CARTON	09/29/2016		
1		5 mL in 1 VIAL, MULTI-DOSE; Type 0: Not a Combination Product			
N	Marketing Information				
N	Marketing Catego	ry Application Number or Monograph Citation	Marketing Start Date	Marketing End Date	
A	NDA	ANDA205487	09/29/2016		

Labeler - Sanja Pharmaceuticals Company (078741518)

Registrant - Sanja Pharmaceuticals Company (078741518)

Establishment				
Name	Address	ID/FEI	Business Operations	
Alidac Pharmaceuticals Limited		650348852	manufacture(57277-105, 57277-106, 57277-107)	

Revised: 4/2016 Sanja Pharmaceuticals Company